

Steelers at Colts

Saturday, Dec. 16 4:30 p.m. ET Indianapolis, IN Lucas Oil Stadium



Steelers TABLE OF CONTENTS

PITTSBURGH STEELERS COMMUNICATIONS

Burt Lauten - Senior Director of Communications Michael Bertsch - Communications Manager Angela Tegnelia - Communications Coordinator MacKaiva Cherry - Communications Assistant/Social Media KeShawne Perkins - Communications Intern

Head Coach

Mike Tomlin

Shane Steichen

7-6 (1)

Burt Lauten

Michael Bertsch

Angela Tegnelia

MacKaiya Cherry

KeShawne

Perkins

COMMUNICATIONS STAFF

7-6 (1)

412-432-7821

412-432-7822

412-432-7820

412-432-7893

lautenb@steelers.nfl.com

bertschm@steelers.nfl.com

tegneliaa@steelers.nfl.com

cherrym@steelers.nfl.com

perkinsk@steelers.nfl.com

412-432-7800 x6019

0-0

Steelers

Senior Director of

Communications

Communications

Communications

Communications

Communications

Intern

Assistant/Social Media

Manager

Coordinator

Colts



UPMC ROONEY SPORTS COMPLEX

PITTSBURGH STEELERS

3400 South Water Street • Pittsburgh, PA 15203 412-432-7820

PITTSBURGH STEELERS GAME RELEASE WEEK 15

INDIANAPOLIS COLTS

	GAME INFO	ORMATION	5	023 REGU	LAR SEASON	SCHEDUI	.E (7-6)
U U	Saturday, Dec. 16	Lucas Oil Stadium	Day	Date	Opponent	TV	Time/Result
	4:30 p.m. ET	Indianapolis, IN	Sun.	Sept. 10	San Francisco	FOX	L, 7-30
		Capacity 67,000 // Field Turf	Mon.	Sept. 18	Cleveland	-	W, 26-22
	NFL Network	Rich Eisen (play-by-play)	Sun.	Sept. 24	at Las Vegas		W, 23-18
	Locally KDKA-TV	Kurt Warner (analysis) Jamie Erdahl (field reporter)	Sun.	0ct. 1	at Houston	•	L, 6-30
	Steelers Radio Network (48 affili		Sun.	0ct. 8	Baltimore	•	W, 17-10
	102.5 WDVE-FM (Pittsburgh)	Craig Wolfley (analysis)	3 4 7 7 1 77				
	970 WBGG-AM (Pittsburgh)	Max Starks (field reporter)	Sun.	Oct. 22	at L.A. Rams	FOX	W, 24-17
		Missi Matthews (field reporter)	Sun.	Oct. 29	Jacksonville	•	L, 10-20
		Bill Rosinski (play-by-play)	Thur.	Nov. 2	Tennessee		W, 20-16
		Mike Mayock (analysis)	Sun.	Nov. 12	Green Bay	•	W, 23-19
	THE S	ERIES	Sun.	Nov. 19	at Cleveland	•	L, 10-13
All-Tin	ne Steelers lead, 33-9 L	ast: Steelers Win, 24-17 (Nov. 28, 2022)	Sun.	Nov. 26	at Cincinnati	•	W, 16-10
Home	Steelers lead, 20-3 L	ast: Steelers Win, 28-24 (Dec. 27, 2020)	Sun.	Dec. 3	Arizona	•	L, 10-24
Away	Steelers lead, 13-6	ast: Steelers Win, 24-17 (Nov. 28, 2022)	Thur.	Dec. 7	New England		L, 18-21
Playof	ffs Steelers lead, 5-0 L	ast: Steelers Win, 21-18 (Jan. 15, 2006)	Sat.	Dec. 16	at Indianapolis	•	4:30 p.m.
	THE CO	DACHES	Sat.	Dec. 23	Cincinnati	1	4:30 p.m.

Dec. 31 FOX 4:05 p.m. At Franchise Overall Sun. at Seattle vs. Opp TBD TBD at Baltimore TBD 170-99-2 (17) 170-99-2 (17) 8-1

NOTE: All times are Eastern

Home games in **BOLD**

GUGJ PUSISEASUN SCHEDULE					
Day	Date	Game			
SatMon.	Jan. 13-15	Wildcard Playoff Games			
SatSun.	Jan. 20-21	Divisional Playoff Games			
Sun.	Jan. 28	Conference Championships			
Sun.	Feb. 11	Super Bowl LVIII (Allegiant Stadium; Las Vegas, NV)			
	_				

* *Times and TV network may change due to flexible schedulina

@STEELERSPRDEPT

The Steelers Communications Department X account is the primary platform for how the team disseminates news and information, including press releases, media advisories, practice/media availability times, in-game updates and more.

	412-432-7000 X0019				arisories, praetice, incaia arano		, 3 р
	WHAT'S INSIDE						
3	Covering The Steelers	57	NFL Standings	265	Big Returns/Opp. Big Returns	290-291	Turnover Chart
4-7	Series History	58	Steelers Record When	266-269	Drive Charts/Opening Drives	292	Ind. GBG (Passing)
8	Countdown to Kickoff	59-63	Roster Information	270-271	Drive Production/Opp. (GBG)	293	Ind. GBG (Rushing)
9	Steelers on Nine Days Rest	64	Depth Chart	272-273	Scoring Drives/Opp.	294	Ind. GBG (Receiving)
10-12	Steelers on Saturday	65-66	Transactions	274-275	Longest Drives/Opp.	295-297	Ind. GBG (Defense)
13-14	Steelers in Domes	67-252	Player Pages	276-277	Red-Zone Efficiency	298	Ind. GBG (Fumble Returns)
14-24	Team Notes	253-254	Results/Individual Statistics	278	Yards Gained by Down	299	Ind. GBG (Int. Returns)
24-32	Team Defense Notes	255	Special Teams Tackles	279	Third Down Efficiency/Opp.	300	Ind. GBG (Special Teams)
32-43	Individual Defense Notes	256	Game-by-Game Starters	280	Fourth Down Efficiency/Opp.	301	Ind. GBG (Punting)
43-44	Team Offense Notes	257	Participation	281-284	Defensive Summaries	302	Ind. GBG (Field Goals)
44-49	Individual Offense Notes	258-259	Individual Game Highs	285	Defensive Stats (GBG)	303	Ind. GBG (Kickoff Returns)
49-51	Special Teams Notes	260	Big Yardage Games	286	Team Rankings	304	Ind. GBG (Punt Returns)
51-55	Mike Tomlin Notes	261-262	Big Run/Pass Plays	287	NFL Rankings	305-317	Game Summaries
56	Mike Tomlin's Record When	263-264	Big Plays/Opp. (GBG)	288-289	Offense/Defense (GBG)	318-320	The Last Time

Steelers COVERING THE STEELERS

WEEKLY MEDIA SCHEDULE

The Steelers will make head coach Mike Tomlin available for a press conference at Noon on Monday, Dec. 11. Tomlin will be available in the media work room at the UPMC Rooney Sports Complex.

Monday, Dec. 11

- Mike Tomlin press conference: Noon
- No player availability: day off

Tuesday, Dec. 12

- Pre-practice open locker room: 10:45 11 a.m.
- Practice: 12:30 2:30 p.m.
- Mike Tomlin available upon request after practice on the field
- Post-practice open locker room: 2:30 3 p.m.

Wednesday, Dec. 13

- Pre-practice open locker room: 10:45 11 a.m.
- Eddie Faulkner, Teryl Austin available after walk thru on the field: approx. 11:45 a m FT
- Practice: 12:30 2:30 p.m.
- Post-practice open locker room: 2:30 3 p.m.

Thursday, Dec. 14

- Practice: 10:30 a.m. 12:30 p.m.
- · Mike Tomlin available upon request after practice on the field
- Post-practice open locker room: 12:30 1:15 p.m.

Friday, Dec. 15

· No media availability: day before game

Saturday, Dec. 16

 Pittsburgh Steelers at Indianapolis Colts: 4:30 p.m. (NFL Network, locally KDKA-TV)

*Schedule subject to change All times ET

PITTSBURGH STEELERS ON OMG

- The Steelers media website is www.NFLOMG.com. Please follow the link and click on the Steelers logo to access the team's page.
- For general access to the NFL OMG site, use the following user name (steelersmedia) and password (steelersmedia).
- For customized access to the NFL OMG site, please KeShawne Perkins at PerkinsK@steelers.nfl.com. An account will be setup that utilizes your email address as your username and "SteelersMedia" as your password.
- · The Steelers interactive site will contain the complete 2023 Media Guide, all weekly game releases, player bios and rosters, Steelers staff information and bios, weekly flip cards, a game tracker, all Steelers team and individual records and statistics. Steelers historical information, daily press releases and transcripts and much more.
- The game releases and media guide are updated weekly during the season and available in a PDF format. Team notes, player bios, team and individual records, miscellaneous stats and game summaries are updated following each game and nosted on the site
- On gamedays, the site will host live statistics, updated player notes, postgame quotes and more. It is an easy-to use, one-stop shop for all media needs and information regarding the Steelers.
- The Steelers Communications department will accept credential requests through https://www.nflomg.com/members/main/credentialing for all home games. The credential site will be available 24 hours a day, seven days a week. The site serves as the team's only media credentialing system. A credential must be requested by an editor through the website in order to cover Steelers' home games. Emailed requests will not be accepted.

STEELERS RADIO COVERAGE

For the 25th consecutive year, WDVE-FM (102.5) and WBGG-AM (970) are carrving all Steelers games.

Additionally, Steelers games can be heard on a 48-station network spanning Pennsylvania, West Virginia, Ohio, Maryland, New York and South Carolina. All Steelers games will be broadcast in both English and Spanish on Steelers.com.

For the 30th straight season, Bill Hillgrove serves as the "Voice of the Steelers" and handles play-by-play duties for the broadcast. Joining Hillgrove for his 22nd season is former Steelers offensive lineman Craig Wolfley, who provides analysis. In her fifth year, Missi Matthews will be on the sideline throughout the regular season. Former Steelers offensive lineman Max Starks will provide sideline analysis.

Fans in Mexico can listen to broadcasts on Grupo Imagen and games are heard on www.steelers.com/espanol. Stations on the Steelers Radio Network include:

FLAGSHIP STATIONS

WDVE-FM (102.5), WBGG-AM (970)

AFFILIATES

PENNSYLVANIA

Altoona-WVAM (1430) Altoona-WRKY (104.9) Beaver Falls-WBVP (1230) Beaver Falls-WMBA (1460)

Bedford-WBVE (107.5) Butler-WISR (680)

Chambersburg-WCHA (800) Clarendon-WKNB (104.3)

Clarion-WCCR (92.7) Cooperstown-WUUZ (107.7) DuBois-WIFT (102.1)

DuBois-WKFT (101.3) Erie-WRKT (104.9)

Johnstown-WNTJ (1490) Johnstown-WRKW (99.1) Latrobe-WCNS (1480)

Milton-WVLY (100.9) Saegertown-WUZZ (94.3)

Somerset-WNTI (990) Starview-WONN (92.7)

State College-WQWK (1450) Uniontown-WMBS (590) Washington-WJPA (1450)

Williamsport-WCXR (99.3) Williamsport-WZXR (103.7)

MARYLAND

Cumberland-WR0E (106.1) Hagerstown-WHAG (1410)

OHIO

Fremont-WOHF (92.1) Marietta-WJAW (630) Youngstown-WNIO (1390)

VIRGINIA

Vienna-WDMX (100.1)

WEST VIRGINIA

Fairmont-WRLF (94.3) Fairmont-WMMN (920) New Martinsville-WXCR (92.3)

NFLCOMMUNICATIONS.COM

 Journalists worldwide have access to the dedicated media website featuring news from the NFL and its teams. Daily releases, statistics, domestic and international NFL updates and other information about the NFL are available.

OFFICIAL STEELERS WEBSITE

Media and fans can read about the latest Steelers news on the official Steelers website. The site, www.steelers.com, features breaking news statistics, player biographies and much more.

STEELERS NATION HD RADIO

- Steelers Nation Radio is a 24-hour/day HD radio station dedicated specifically to the Pittsburgh Steelers. It can be heard on www.steelers.com, the official Steelers app or the iheart app on your smartphone, and at 102.5 WDVE HD2.
- · A daily schedule of what is on Steelers Nation HD Radio is available at www. facebook.com/steelersnationradio.

STEELERS-COLTS SERIES HISTORY

- Saturday's game will mark the 43rd overall and 38th regular-season meeting between the Steelers and Colts.
- The Steelers own a 24-game advantage in the overall series (33-9) and a 19game lead in the regular-season series (28-9).
- Saturday's game will be the 15th overall and 13th regular-season meeting between the two teams in either Indianapolis or Baltimore.
- The Steelers own a seven-game advantage in the overall series (13-6) and a fivegame lead in the regular-season series (11-6) in either Indianapolis or Baltimore.
- · Saturday's game will be the second meeting between the two teams on Saturday. The Steelers routed the Colts, 35-13, in Pittsburgh in Week 15 of 1978.
- Saturday's game will be the ninth overall and sixth regular-season meeting between the two teams in the month of December.
- The Steelers own an eight-game advantage in the overall series (8-0) and a fivegame lead in the regular-season series (5-0) in the month of December.
- Saturday's game will be the third overall and second regular-season meeting in either Indianapolis or Baltimore between the two teams in the month of
- The Steelers own a two-game advantage in the overall series (2-0) and onegame advantage in the regular-season series (1-0) in either Indianapolis or Baltimore in the month of December.
- Pittsburgh enters Saturday's game with an eight-game winning streak vs. Indianapolis, which is the longest active streak for the Steelers and tied for the sixth-longest streak in franchise history.

LONGEST STEELERS WINNING STREAK VS. OPPONENT

RANK	TEAM	VICTORIES
1.	Cleveland Browns (2003-09)	12
2.	Cincinnati Bengals (2015-20)	11
3.	Indianapolis Colts (1985-2002)	9
	N.Y. Jets (1970-86)	9
	Atlanta Falcons (1974-99)	9
6.	Indianapolis Colts (2011-current)	8
	Cincinnati Bengals (1991-94)	8
8.	Arizona Cardinals (1950-53)	7
	Cleveland Browns (1994-99)	7
	Kansas City Chiefs (1972-80)	7
	Washington Commanders (1960-63)	7

LONGEST STEELERS ACTIVE WINNING STREAK VS. OPPONENT

RANK	TEAM	VICTORIES
1.	Indianapolis Colts	8
2.	Carolina Panthers	6
3.	Baltimore Ravens	5
	L.A. Rams	5
	Tennessee Titans	5

Pittsburgh's .833 overall winning percentage vs. Indianapolis is tied for the third-highest over any NFL opponent since the 1970 AFL-NFL merger.

HIGHEST OVERALL WINNING PCT. VS. OPPONENT - SINCE 1970

RANK	TEAM	W	L	T	WIN PCT.
1.	Carolina Panthers	7	1	0	.875
2.	Atlanta Falcons	13	2	1	.844
3.	Indianapolis Colts	25		0	.833
	Tampa Bay Buccaneers	10	2	0	.833
5.	Detroit Lions	10	2	1	.808

Pittsburgh's .800 regular-season winning percentage vs. Indianapolis is the fifth-highest over any NFL opponent since the 1970 AFL-NFL merger.

HIGHEST REGULAR-SEASON WINNING PCT. VS. OPPONENT - SINCE 1970

RANK	TEAM	W	L	T	WIN PCT.
1.	Carolina Panthers	7	1	0	.875
2.	Atlanta Falcons	13	2	1	.844
3.	Tampa Bay Buccaneers	10	2	0	.833
4.	Detroit Lions	10	2	1	.808
5.	Indianapolis Colts	20	5	0	.800

Pittsburgh's .833 overall winning percentage vs. Indianapolis is the highest over any AFC opponent since the 1970 AFL-NFL merger.

HIGHEST OVERALL WINNING PCT. VS. AFC OPPONENT - SINCE 1970

RANK	TEAM	W	L	T	WIN PCT.
1.	Indianapolis Colts	25		0	.833
2.	N.Y. Jets	20	7	0	.741
3.	Cleveland Browns	72	32	1	.690
4.	L.A. Chargers	24	11	0	.686
5.	Cincinnati Bengals	69	39	0	.639

 Pittsburgh's .800 regular-season winning percentage vs. Indianapolis is the highest over any AFC opponent since the 1970 AFL-NFL merger.

HIGHEST REGULAR-SEASON WINNING PCT. VS. AFC OPPONENT - SINCE 1970

RANK	TEAM	W	L	T	WIN PCT.
1.	Indianapolis Colts	20		0	.800
2.	N.Y. Jets	18	7	0	.720
3.	L.A. Chargers	23	9	0	.719
4.	Cleveland Browns	70	31	1	.691
5.	Kansas City Chiefs	22	12	0	.647

· Pittsburgh's 25 overall victories vs. Indianapolis are the most over any nondivisional AFC opponent since the 1970 AFL-NFL merger.

MOST OVERALL VICTORIES VS. NON-DIVISIONAL AFC OPPONENT -**SINCE 1970**

RANK	TEAM	VICTORIES
1.	Indianapolis Colts	25
2.	L.A. Chargers	24
3.	Kansas City Chiefs	23
4.	N.Y. Jets	20
5.	Buffalo Bills	17

· Pittsburgh's 20 regular-season victories vs. Indianapolis are the third-most over any non-divisional AFC opponent since the 1970 AFL-NFL merger.

MOST REGULAR-SEASON VICTORIES VS. NON-DIVISIONAL AFC **OPPONENT - SINCE 1970**

RANK	TEAM	VICTORIES
1.	L.A. Chargers	23
2.	Kansas City Chiefs	22
3.	Indianapolis Colts	20
4.	N.Y. Jets	18
5.	Buffalo Bills	15
	New England Patriots	15

SERIES HISTORY Steelers

INSIDE THE SERIES

CATEGORY	RECORD
Series History	Started in 1945
Overall	Steelers lead, 33-9
In Pittsburgh	Steelers lead, 20-3
At Indianapolis/Baltimore	Steelers lead, 13-6
Neutral	n/a
Overall Regular Season	Steelers lead, 28-9
In Pittsburgh	Steelers lead, 17-3
At Indianapolis/Baltimore	Steelers lead, 11-6
Neutral	n/a
Streak	Pittsburgh won last eight meetings
Last Regular-Season Game	W, 24-17 (Nov. 28, 2022 in Indianapolis)
Postseason Series	Steelers lead, 5-0
In Pittsburgh	Steelers lead, 3-0
At Indianapolis/Baltimore	Steelers lead, 2-0
Last Postseason Game	W, 21-18 (Jan. 15, 2006 at Indianapolis)

	ALL-TIME SERIES RESULTS							
Steelers lead, 26-6 (H: 16-2, A: 10-4)								
Date	Site	Wk	Result					
11/28/2022	A	12	W, 24-17					
12/27/2020	Н	16	W, 28-24					
11/03/2019	Н	9	W, 26-24					
11/12/2017	A	10	W, 20-17					
11/24/2016	A	12	W, 28-7					
12/06/2015	Н	13	W, 45-10					
10/26/2014	Н	8	W, 51-34					
09/25/2011	A	3	W, 23-20					
11/09/2008	Н	10	L, 20-24					
01/15/2006	A	DIV	W, 21-18					
11/28/2005	A	12	L, 7-26					
10/21/2002	Н	7	W, 28-10					
10/12/1997	Н	7	W, 24-22					
12/29/1996	Н	WC	W, 42-14					
01/14/1996	Н	LC	W, 20-16					
09/18/1994	Н	3	W, 31-21					
11/22/1992	Н	12	W, 30-14					
10/06/1991	A	6	W, 21-3					
10/18/1987	Н	6	W, 21-7					
09/08/1985	Н	1	W, 45-3					
10/21/1984	A	8	L, 16-17					
11/13/1983	A	11	W, 24-13					
09/14/1980	A	2	W, 20-17					
09/23/1979	Н	4	W, 17-13					
12/09/1978	Н	15	W, 35-13					
10/30/1977	A	7	L, 21-31					
12/19/1976	Α	DIV	W, 40-14					
12/27/1975	Н	DIV	W, 28-10					
09/15/1974	Н	1	W, 30-0					
10/31/1971	A	7	L, 21-34					
09/29/1968	Н	-	L, 7-41					
11/03/1957	Н	-	W, 19-13					
indicates playoff game								

2023 STATS COMPARISON

2023 STATS COMPARISON		
	STEELERS	COLTS
Total Games	13	13
Total Drives	149	153
Total Drives per Game	11.5	11.8
First downs	217	248
Rushing 1st downs	81	81
Passing 1st downs	118	143
1st downs from penalties	18	24
3rd down eff. (Made-Att-Pct)	62-178-35%	64-179-36%
4th down eff. (Made-Att-Pct)	5-13-38%	13-25-52%
Total Net Yards	3,803	4,382
Avg. Yards per Game	292.5	337.1
Total Plays	784	846
Yards per play	4.9	5.2
Net Yards Rushing	1466	1436
Rush Attempts	348	354
Yards per rush	4.21	4.06
Net Yards Passing	2337	2946
Sacks-Yards lost	27-196	30-155
Gross Yards	2533	3101
Comp-Att-Pct	252-409-62%	289-462-63%
Yards per pass	5.71	6.38
Interceptions thrown	7	9
Punts (Num-Yds)	73-3264	56-2666
Punts blocked	0	0
Net Punting Avg Yds	40.6	44.0
Gross Punting Avg Yds	44.7	47.6
Total Return Yds (no Kickoffs)	318	417
Punt Returns (Num-Yds)	24-159	23-204
Kickoff Returns (Num-Yds)	20-444	7-171
Int. Returns (Num-Yds)	13-159	13-213
Penalties-Yards	70-602	81-580
Turnovers	11	20
Fumbles lost	4	11
Interceptions thrown	7	9
Total Net Yards	3,803	4,382
Touchdowns	20	35
Rushing	9	16
Passing	9	14
Interceptions	1	3
Kickoff Returns	0	0
Fumble Returns	1	1
Punt Returns	0	0
Defensive/Special Teams TDs	2	5
Extra Points (Made-Att)	18-20	32-34
Kicking (Made-Att)	17-17	29-30
2Pt Conversions (Made-Att)	1-3	3-4
Safeties	1	0
Kickoffs (Num-EZ-TB)	56-42-38	72-58-54
Field Goals (Made-Att)	23-25	23-28
FGs Blocked - PATs Blocked	0-0	1-0
Goal to Go (Made-Att-Pct)	9-14-64%	14-22-64%
Red Zone (Made-Att-Pct)	12-28-43%	23-43-53%
· · · · · · · · · · · · · · · · · · ·		

	OWERT EDG UG	or mo our		A 17777	TTC.
	STEELERS VS. (EKL	A I I V	E5
	T	ssing Yards			
	Name	Date	Site	Wk	Result
522	Ben Roethlisberger	10/26/2014	Н	8	W, 51-34
364	Ben Roethlisberger	12/06/2015	Н	13	W, 45-10
	Ben Roethlisberger	09/25/2011	Α	3	W, 23-20
40	T	Completions	lu.		W 51.24
40	Ben Roethlisberger	10/26/2014	Н	8	W, 51-34
34	Ben Roethlisberger	12/27/2020	Н	16	W, 28-24
29	Ben Roethlisberger	11/09/2008	Н	10	L, 20-24
40		12/27/2020	Н	16	W 20 24
49	Ben Roethlisberger Ben Roethlisberger	10/26/2014	Н	16 8	W, 28-24
41	-	_	+	-	W, 51-34
41	Ben Roethlisberger Neil O'Donnell	01/14/1996	Н	10	L, 20-24
		g Touchdown	1	LC	W, 20-16
6	T	7	т —	0	W E1 24
5	Ben Roethlisberger Mark Malone	10/26/2014 09/08/1985	Н	8	W, 51-34 W, 45-3
4	Ben Roethlisberger	12/06/2015	Н	13	W, 45-3 W, 45-10
4			п	13	W, 45-10
81	T	O9/25/2011	A	3	W 22 20
68	Ben Roethlisberger Ben Roethlisberger	12/06/2015	Н	13	W, 23-20 W, 45-10
62	Terry Bradshaw	12/09/1978	Н	15	W, 45-10 W, 35-13
02	David Woodley	10/21/1984	A	8	
	Completion Perc		1		L, 16-17
81.6	Ben Roethlisberger	10/26/2014	H H	8	W, 51-34
81.3	Bubby Brister	10/20/2014	A	6	W, 21-3
77.8	Terry Bradshaw	12/19/1976	A	DIV	W, 40-14
77.0		ng (min. 14 pa	1		W, 40-14
158.3	Terry Bradshaw	12/19/1976	A ALL.)	DIV	W, 40-14
150.6	Ben Roethlisberger	10/26/2014	Н	8	W, 51-34
146.0	Ben Roethlisberger	11/24/2016	A	12	W, 28-7
140.0		shing Yards	ΙΛ.	12	W, 20 7
179	Barry Foster	09/18/1994	Н	3	W, 31-21
168	Barry Foster	11/22/1992	Н.	12	W, 30-14
164	Jerome Bettis	10/12/1997	Н.	7	W, 24-22
104		ing Attempts	111	/	VV, Z4-ZZ
31	Barry Foster	09/18/1994	Н	3	W, 31-21
30	Jerome Bettis	10/12/1997	Н.	7	W, 24-22
28	Barry Foster	11/22/1992	Н.	12	W, 30-14
		ng Touchdowr	1		11,50 11
2	Nine times	19 10 11 11 11 11	Ī		
_	Last: Mewelde Moore	11/09/2008	Н	10	L, 20-24
	l	ong Rush			
75	Sidney Thornton	09/23/1979	Н	4	W, 17-13
51	Dwight Stone	10/18/1987	Н	6	W, 21-7
45	Trey Edmunds	11/03/2019	Н	9	W, 26-24
	· ′	eceptions			_ / - = -
13	Jaylen Samuels	11/03/2019	Н	9	W, 26-24
10	Antonio Brown	10/26/2014	Н	8	W, 51-34
9	Louis Lipps	09/08/1985	Н	1	W, 45-3
	JuJu Smith-Schuster	12/27/2020	Н	16	W, 28-24
		eiving Yards			, , . = .
154	Louis Lipps	09/08/1985	Н	1	W, 45-3
144	Mike Wallace	09/25/2011	A	3	W, 23-20
133	Antonio Brown	10/26/2014	Н	8	W, 51-34
	1			-	

	STEELERS VS. COLTS SUPERLATIVES									
		ng Touchdow								
3	Louis Lipps	09/08/1985	Н	1	W, 45-3					
	Antonio Brown	11/24/2016	Α	12	W, 28-7					
2	Five times									
	Last: Antonio Brown	12/06/2015	Н	13	W, 45-10					
	Long	Reception								
81	Mike Wallace	09/25/2011	Α	3	W, 23-20					
68	Martavis Bryant	12/06/2015	Н	13	W, 45-10					
62	Lynn Swann	12/09/1978	Н	15	W, 35-13					
	Louis Lipps	10/21/1984	Α	8	L, 16-17					
	Scrin	mage Yards								
210	Barry Foster	11/22/1992	Н	12	W, 30-14					
192	Barry Foster	09/18/1994	Н	3	W, 31-21					
178	Jerome Bettis	10/12/1997	Н	7	W, 24-22					
	1	urpose Yards								
210	Barry Foster	11/22/1992	Н	12	W, 30-14					
192	Barry Foster	09/18/1994	Н	3	W, 31-21					
	Antonio Brown	12/06/2015	Н	13	W, 45-10					
	1	Tackles								
14	Avery Williamson	12/27/2020	Н	16	W, 28-24					
12	James Harrison	11/09/2008	Н	10	L, 20-24					
10	James Farrior	01/15/2006	Α	DIV	W, 21-18					
	Lawrence Timmons	11/24/2016	Α	12	W, 28-7					
	T	Sacks	1.		I					
3.0	Mike Merriweather	10/21/1984	Α	8	L, 16-17					
	Chad Brown	12/29/1996	Н	WC	W, 42-14					
	James Harrison	12/06/2015	Н	13	W, 45-10					
	1	erceptions	T.,							
2	Darren Perry	11/22/1992	Н	12	W, 30-14					
	Brent Alexander	10/21/2002	Н	7	W, 28-10					
F1	1	Points Scored	_		W 51.24					
51 45	10/26/2014		H	8	W, 51-34					
45	12/06/2015 09/08/1985		Н	1	W, 45-10 W, 45-3					
		Points Score			W, 45-3					
7	09/29/1968	Politics acore	H	I -	L, 7-41					
	11/26/2005		A	12	L, 7-41					
16	10/21/1984		A	8	L, 16-17					
10		oints Allowe		10	L, 10-17					
41	09/29/1968	ollics Allowe	Н	Ι-	L, 7-41					
34	10/31/1971		A	7	L, 21-34					
-	10/26/2014		Н	8	W, 51-34					
		Points Allow		10	111/31 31					
0	09/15/1974		Н	1	W, 30-0					
3	09/08/1985		Н	1	W, 45-3					
	10/06/1991		Α	6	W, 21-3					
		in of Victory								
42	09/08/1985		Н	1	W, 45-3					
35	12/06/2015		Н	13	W, 45-10					
30	09/15/1974		Н	1	W, 30-0					
		jin of Defeat								
34	09/29/1968		Н	-	L, 7-41					
19	11/26/2005		Α	12	L, 7-26					
13	10/31/1971		Α	7	L, 21-34					



2022 WEEK 12

Pittsburgh Steelers 24, Indianapolis Colts 17 65,982 🏵 Lucas Oil Stadium 🟵 Nov 28, 2022



Pittsburgh Steelers	3	13	0	8 —	24
Indianapolis Colts	0	3	14	0 —	17

	SCORING DRIVES									
TEAM	QTR	TIME	SCORING PLAY	PIT	IND					
Steelers	1	09:27	M.Wright 45 yd. Field Goal (10-48, 5:33)	3	0					
Steelers	2	14:09	M.Wright 52 yd. Field Goal (8-27, 3:51)	6	0					
Steelers	2	07:46	N.Harris 6 yd. run (M.Wright kick) (10-79, 5:31)	13	0					
Colts	2	03:48	C.McLaughlin 51 yd. Field Goal (10-42, 3:58)	13	3					
Steelers	2	00:56	M.Wright 25 yd. Field Goal (12-68, 2:52)	16	3					
Colts	3	13:04	J.Taylor 2 yd. run (C.McLaughlin kick) (4-19, 1:56)	16	10					
Colts	3	00:16	M.Pittman 6 yd. pass from M.Ryan (C.McLaughlin kick) (6-55, 2:41)	16	17					
Steelers	4	09:55	B.Snell 2 yd. run (K.Pickett-G.Pickens pass) (11-75, 5:21)	24	17					

Kenny Pickett 28 20 174 3/23 0 35 0 87.5 Matt Ryan 34 22 199 3/19 1 28 1 77 TOTAL 28 20 174 3/23 0 35 0 87.5 TOTAL 34 22 199 3/19 1 28 1 77 TOTAL 28 20 174 3/23 0 35 0 87.5 TOTAL 34 22 199 3/19 1 28 1 77 TOTAL 28 20 174 3/23 0 35 0 87.5 TOTAL 34 22 199 3/19 1 28 1 77 TOTAL 28 20 174 3/23 0 3/25 0 87.5 TOTAL 34 22 199 3/19 1 28 1 77 TOTAL 20 36 4.3 13 13 13 13 13 13 13																		
Kenny Pickett 28		PITTSBI	JRGI	H STEE	LERS						INDIA	NAPO	OLIS C	OLTS				
TOTAL 28 20 174 3/23 0 35 0 87.5 RUSHING ATT YDS AVG LG TD Benny Snell Jr. 12 62 5.2 16 1 Benny Snell Jr. 10 35 3.5 8 1 Najee Harris 10 35 3.5 8 1 Arthony McFarland Jr. 6 30 5.0 14 0 TOTAL 36 172 4.8 16 2 RECEIVING NO YDS AVG LG TD Benny Snell Jr. 1 9 9.0 9 0 Derek Watt 1 1 4 4.0 4 0 TOTAL 36 172 4.8 16 2 RECEIVING NO YDS AVG LG TD Benny Snell Jr. 1 9 9.8 11 0 Diontae Johnson 5 49 9.8 11 0 Diontae Johnson 6 6.0 0 Diontae Johnson 5 49 9.8 11 0 Diontae Johnson 6 0 0 Diontae Johnson 6 0 0 Diontae Johnson 5 49 9.8 11 0 Diontae Johnson 6 0 0 Diontae Johnson 8 98 12.3 28 28 12.3 28 28 12.3 28 28 12.3 28 28 12.3 28 29 0 0 0 0 0 0 0 0 0 0 0 0 0 0 0 0 0 0 0	PASSING	ATT	CP	YDS	SK/YD	TD	LG	INT	RTG	PASSING	ATT	CP	YDS	SK/YD	TD	LG	INT	RTO
RUSHING	Kenny Pickett	28	20	174	3/23	0	35	0	87.5	Matt Ryan	34	22	199	3/19	1	28	1	77.9
Benny Snell Jr. 12 62 5.2 16 1 Jonathan Taylor 20 86 4.3 13 Najee Harris 10 35 3.5 8 1 Matt Ryan 4 22 5.5 14 Matt Ryan 4 22 10 Matt Ryan 4 22 Matt Ryan 4 22 2 2 2 2 2 2 2	TOTAL	28	20	174	3/23	0	35	0	87.5	TOTAL	34	22	199	3/19	1	28	1	77.9
Benny Snell Jr. 12 62 5.2 16 1 Jonathan Taylor 20 86 4.3 13 Najee Harris 10 35 3.5 8 1 Matt Ryan 4 22 5.5 14 Matt Ryan 4 22 10 Matt Ryan 4 22 Matt Ryan 4 25 Matt Ryan 4 22 Matt Ryan 4 22 Matt Ryan 4 23 Matt Ryan 4 22 Matt Ryan 4 22 Matt Ryan 4 23 Matt Ryan 4 22 Matt Ryan 4 22 Matt Ryan 4 24 Matt Ryan 4 22 Matt Ryan 4 M																		
Najee Harris 10 35 3.5 8 1 Matt Ryan 4 22 5.5 14 Kenny Pickett 6 32 5.3 9 0 Zack Moss 1 2 2 0.0 2 Anthony McFarland Jr. 6 30 5.0 14 0 TOTAL 25 110 4.4 14 Gunner Olszewski 1 9 9.0 9 0 Derek Watt 1 4 4.0 4 0 TOTAL 36 172 4.8 16 2 RECEIVING NO YDS AVG LG TD Diontae Johnson 5 49 9.8 11 0 Jelani Woods 8 98 12.3 28 George Pickens 3 57 19.0 35 0 Michael Pittman Jr. 7 61 8.7 28 Pat Freiermuth 3 39 13.0 17 0 Jonathan Taylor 3 12 4.0 9 Anthony McFarland Jr. 2 11 5.5 12 0 Mo Alie-Cox 2 14 7.0 11 Steven Sims 2 9 4.5 6 0 Parris Campbell 2 14 7.0 8 Benny Snell Jr. 1 6 6.0 6 0 TOTAL 22 199 9.0 28 Najee Harris 1 4 4.0 4 0 Cody White 1 2 2.0 2 0 Derek Watt 1 1 1.0 1 0 Zach Gentry 1 4 4.0 4 0 TOTAL 20 174 8.7 35 0 TOP DEFENSE TOT SOLO AST SCK YDS INT TOP DEFENSE TOT SOLO AST SCK YDS INT OP DEFENSE TOT SOLO AST SCK YDS INT OP DEFENSE TOT 5 2 0.0 0.0 0 Stephon Gilmore 7 4 3 0.0 0.0 Myles Jack 7 5 2 0.0 0.0 0 Stephon Gilmore 7 4 3 0.0 0.0 FIELD GOALS FGM/FGA PERCENT RESULTS HELD GOALS FGM/FGA PERCENT RESULTS Matthew Wright 3-3 100.0 (45, 52, 25)	RUSHING	,	ATT	YE	S	AVG		LG	TD	RUSHING		ATT	YE	S	AVG		LG	TI
Kenny Pickett 6 32 5.3 9 0 Zack Moss 1 2 2.0 2 Anthony McFarland Jr. 6 30 5.0 14 0 TOTAL 25 110 4.4 14 14 0 TOTAL 25 110 4.4 14 14 4.0 14 0 TOTAL 36 172 4.8 16 2 7 17 14 14 4.0 4 0 17 17 18 16 2 18 18 2 2 18 18 2 18 18 2 18 18 2 18 18 2 18 18 2 18 18 2 18 18 2 18 18 2 18 18 28 18 18 12 28 18 14 12 12 28 18 18 12 14 10 12 12 14	Benny Snell Jr.		12	6	52	5.2		16	1	Jonathan Taylor		20	8	36	4.3		13	
Anthony McFarland Jr. 6 30 5.0 14 0 TOTAL 25 110 4.4 14 Gunner Oiszewski 1 9 9.0 9 0 Derek Watt 1 4 4.0 4 0 TOTAL 36 172 4.8 16 2 RECEIVING NO YDS AVG LG TD RECEIVING NO YDS AVG LG TD Jelani Woods 8 98 12.3 28 George Pickens 3 57 19.0 35 0 Michael Pittman Jr. 7 61 8.7 28 Archivoly McFarland Jr. 2 11 5.5 12 0 Mo Alie-Cox 2 14 7.0 11 Steven Sims 2 9 4.5 6 0 Parris Campbell 2 14 7.0 11 Steven Sims 2 9 4.5 6 0 Parris Campbell 2 14 7.0 8 Remny Snell Jr. 1 6 6.0 6 0 TOTAL 22 199 9.0 28 Najee Harris 1 4 4.0 4 0 Cody White 1 2 2.0 2 0 Derek Watt 1 1 1.0 1 0 Zach Gentry 1 4 4.0 4 0 TOTAL 20 174 8.7 35 0 TOP DEFENSE TOT SOLO AST SCK YDS INT TOP DEFENSE TOT SOLO AST SCK YDS INT Devin Bush 8 2 6 0.0 0.0 0 Stephon Gilmore 7 4 3 0.0 0.0 Myles Jack 7 5 2 0.0 0.0 0 Stephon Gilmore 7 4 3 0.0 0.0 Myles Jack 7 5 2 0.0 0.0 0 Stephon Gilmore 7 4 3 0.0 0.0 Col Myles Jack 7 5 2 0.0 0.0 0 Stephon Gilmore 7 4 3 0.0 0.0 Col Myles Jack 7 5 5 2 0.0 0.0 0 Stephon Gilmore 7 4 3 0.0 0.0 Col Myles Jack 7 5 5 2 0.0 0.0 0 Stephon Gilmore 7 4 3 0.0 0.0 Col Myles Jack 7 5 5 2 0.0 0.0 0 Stephon Gilmore 7 4 3 0.0 0.0 Col Myles Jack 7 5 5 2 0.0 0.0 0 Stephon Gilmore 7 4 3 0.0 0.0 Col Myles Jack 7 5 5 2 0.0 0.0 0 Stephon Gilmore 7 4 3 0.0 0.0 Col Myles Jack 7 5 5 2 0.0 0.0 0 Stephon Gilmore 7 4 3 0.0 0.0 Col Myles Jack 7 5 5 2 0.0 0.0 0 Stephon Gilmore 7 4 7 5 0.0 Col (45, 52, 25) Chase McLaughlin 1-2 50.0 (51, 5	Najee Harris		10	3	35	3.5		8	1	Matt Ryan		4	2	22	5.5		14	
Gunner Olszewski 1 9 9.0 9 0 Derek Watt 1 4 4.0 4 0 TOTAL 36 172 4.8 16 2 RECEIVING NO YDS AVG LG TD Diontae Johnson 5 49 9.8 11 0 Jelani Woods 8 98 12.3 28 George Pickens 3 57 19.0 35 0 Michael Pittman Jr. 7 61 8.7 28 Pat Freiermuth 3 39 13.0 17 0 Jonathan Taylor 3 12 4.0 9 Anthony McFarland Jr. 2 11 5.5 12 0 Mo Alie-Cox 2 14 7.0 11 Steven Sims 2 9 4.5 6 0 Parris Campbell 2 14 7.0 8 Benny Snell Jr. 1 6 6.0 6 0 Parris Campbell 2 14 7.0 8 Benny Snell Jr. 1 4 4.0 4 0 Cody White 1 2 2.0 2 0 Derek Watt 1 1 1.0 1 0 Zach Gentry 1 4 4.0 4 0 TOTAL 20 174 8.7 35 0 TOP DEFENSE TOT SOLO AST SCK YDS INT TOP DEFENSE TOT SOLO AST SCK YDS INT Devin Bush 8 2 6 0.0 0.0 0 Zaire Franklin 11 5 6 0.0 0.0 Myles Jack 7 5 2 0.0 0.0 0 Stephon Gilmore 7 4 3 0.0 0.0 Myles Jack FGM/FGA PERCENT RESULTS FIELD GOALS FGM/FGA PERCENT RESULTS Matthew Wright 3-3 100.0 (45, 52, 25) Chase McLaughlin 1-2 50.0 (51, 5	Kenny Pickett		6	3	32	5.3		9	0	Zack Moss		1		2	2.0		2	
Derek Watt	Anthony McFarland Jr.		6	3	80	5.0		14	0	TOTAL		25	11	LO	4.4		14	
TOTAL 36 172 4.8 16 2 RECEIVING NO YDS AVG LG TD RECEIVING NO YDS AVG LG TD Jelani Woods 8 98 12.3 28 George Pickens 3 57 19.0 35 0 Michael Pittman Jr. 7 61 8.7 28 Anthony McFarland Jr. 2 11 5.5 12 0 Mo Alie-Cox 2 14 7.0 11 Steven Sims 2 9 4.5 6 0 Parris Campbell 2 14 7.0 8 Steven Sims 2 9 4.5 6 0 Parris Campbell 2 14 7.0 8 Benny Snell Jr. 1 6 6.0 6 0 TOTAL 22 199 9.0 28 Najee Harris 1 4 4.0 4 0 Cody White 1 2 2.0 2 0 Derek Watt 1 1 1.0 1 0 Zach Gentry 1 8.7 35 0 TOP DEFENSE TOT SOLO AST SCK YDS INT TOP DEFENSE TOT SOLO AST SCK YDS INT Devin Bush 8 2 6 0.0 0.0 0 Stephon Gilmore 7 4 3 0.0 0.0 Myles Jack 7 5 2 0.0 0.0 0 Stephon Gilmore 7 4 3 0.0 0.0 Myles Jack 8 FGM/FGA PERCENT RESULTS HELD GOALS FGM/FGA PERCENT RESULTS Matthew Wright 3-3 100.0 (45, 52, 25)	Gunner Olszewski		1		9	9.0		9	0									
RECEIVING NO YDS AVG LG TD RECEIVING NO YDS AVG LG TD	Derek Watt		1		4	4.0		4	0									
Diontae Johnson 5	TOTAL		36	17	2	4.8		16	2									
Diontae Johnson 5																		
George Pickens 3 57 19.0 35 0 Michael Pittman Jr. 7 61 8.7 28 Pat Freiermuth 3 39 13.0 17 0 Jonathan Taylor 3 12 4.0 9 Anthony McFarland Jr. 2 11 5.5 12 0 Mo Alie-Cox 2 14 7.0 11 Steven Sims 2 9 4.5 6 0 Parris Campbell 2 14 7.0 8 Benny Snell Jr. 1 4 4.0 4 0 Cody White 1 2 2.0 2 0 2 14 7.0 8 8 2 6 0 TOTAL 22 199 9.0 28 8 8 1 4 4 0 CTOTAL 20 17 8 7 5 8 7 8 9 9 9 9 9 9 9 9 9	RECEIVING	- 1			-					RECEIVING				-				T
Pat Freiermuth 3 39 13.0 17 0 Jonathan Taylor 3 12 4.0 9 Anthony McFarland Jr. 2 11 5.5 12 0 Mo Alie-Cox 2 14 7.0 11 Steven Sims 2 9 4.5 6 0 Parris Campbell 2 14 7.0 8 Benny Snell Jr. 1 6 6.0 6 0 TOTAL 22 199 9.0 28 Najee Harris 1 1 4 4.0 4 0 COdy White 1 2 2.0 2 0 Devin Bush 1 1 1.0 1 0 2 1 1 1.0 1 2 2.0 2 0 1 1 1.0 1 2 2.0 0 0 1 1 1 0 1 2 1.0 1 0 1 2 1 1 1	Diontae Johnson		5		-	9.8		11	0	Jelani Woods		8	9	8 1			28	
Anthony McFarland Jr. 2 11 5.5 12 0 Mo Alie-Cox 2 14 7.0 11 Steven Sims 2 9 4.5 6 0 Parris Campbell 2 14 7.0 8 Benny Snell Jr. 1 6 6.0 6 0 TOTAL 22 199 9.0 28 Najee Harris 1 4 4.0 4 0 COdy White 1 2 2.0 2 0 Dererk Watt 1 1 4.0 -4 0 0 7 2 1.0																		
Steven Sims 2 9 4.5 6 0 Parris Campbell 2 14 7.0 8																	-	
Benny Snell Jr. 1 6 6.0 6 0			2	1	1			12	0	Mo Alie-Cox		2					11	
Najeé Harris 1 4 4.0 4 0 Cody White 1 2 2.0 2 0 Derek Watt 1 1 1.0 1 0 Zach Gentry 1 4 -4.0 -4 0 TOTAL 20 174 8.7 35 0 TOP DEFENSE TOT SOLO AST SCK YDS INT TOP DEFENSE TOT SOLO AST SCK YDS INT Devin Bush 8 2 6 0.0 0.0 0 Zaire Franklin 11 5 6 0.0 0.0 Minkah Fitzpatrick 7 5 2 0.0 0.0 0 Kenny Moore II 10 7 3 0.0 0.0 Myles Jack 7 5 2 0.0 0.0 0 Stephon Gilmore 7 4 3 0.0 0.0 FIELD GOALS FGM/FGA PERCENT RESULTS FIELD GOALS FGM/FGA PERCENT RESULTS Matthew Wright 3-3 10.0 (45, 52, 25) Chase McLaughlin 1-2 50.0 (51, 5								-		Parris Campbell			1	4	7.0			
Cody White 1 2 2.0 2 0 Derek Watt 1 1 1.0 1 0 Zach Gentry 1 4 -4.0 -4 0 TOTAL 20 174 8.7 35 0 Devin Bush 8 2 6 0.0 0.0 0 Zaire Franklin 11 5 6 0.0 0.0 Minkah Fitzpatrick 7 5 2 0.0 0.0 Kenny Moore II 10 7 3 0.0 0.0 Myles Jack 7 5 2 0.0 0.0 Stephon Gilmore 7 4 3 0.0 0.0 FIELD GOALS FGM/FGA PERCENT RESULTS FIELD GOALS FGM/FGA PERCENT RESULTS Matthew Wright 3-3 100.0 (45, 52, 25) Chase McLaughlin 1-2 50.0 (51, 5										TOTAL		22	19	9	9.0		28	
Derick Watt	Najee Harris		1		4	4.0		4										
Zach Gentry 1 -4 -4.0 -4 0 TOTAL 20 174 8.7 35 0 TOP DEFENSE TOT SOLO AST SCK YDS INT TOP DEFENSE TOT SOLO AST SCK YDS II Devin Bush 8 2 6 0.0 0.0 0 2 aire Franklin 11 5 6 0.0 0.0 Minkah Fitzpatrick 7 5 2 0.0 0.0 0 Kenny Moore II 10 7 3 0.0 0.0 Myles Jack 7 5 2 0.0 0.0 0 Stephon Gilmore 7 4 3 0.0 0.0 FIELD GOALS FGM/FGA PERCENT RESULTS FIELD GOALS FGM/FGA PERCENT RESULT Matthew Wright 3-3 100.0 (45, 52, 25) Chase McLaughlin 1-2 50.0 (51, 5																		
TOTAL 20 174 8.7 35 0 TOP DEFENSE TOT SOLO AST SCK YDS INT TOP DEFENSE TOT SOLO AST SCK YDS INT Devin Bush 8 2 6 0.0 0.0 0 Zaire Franklin 11 5 6 0.0 0.0 Minkah Fitzpatrick 7 5 2 0.0 0.0 Kenny Moore II 10 7 3 0.0 0.0 Myles Jack 7 5 2 0.0 0.0 0 Stephon Gilmore 7 4 3 0.0 0.0 FIELD GOALS FGM/FGA PERCENT RESUL'S FIELD GOALS FGM/FGA PERCENT RESUL'S Matthew Wright 3-3 100.0 (45, 52, 25) Chase McLaughlin 1-2 50.0 (51, 5	Derek Watt				1													
TOP DEFENSE TOT SOLO AST SCK YDS INT TOP DEFENSE TOT SOLO AST SCK YDS INT	Zach Gentry		1		•				0									
Devin Bush 8 2 6 0.0 0.0 2 Zaire Franklin 11 5 6 0.0 0.0 Minkah Fitzpatrick 7 5 2 0.0 0.0 Kenny Moore II 10 7 3 0.0 0.0 Myles Jack 7 5 2 0.0 0.0 0 Stephon Gilmore 7 4 3 0.0 0.0 FIELD GOALS FGM/FGA PERCENT RESULTS FIELD GOALS FGM/FGA PERCENT RESULTS Matthew Wright 3-3 100.0 (45, 52, 25) Chase McLaughlin 1-2 50.0 (51, 5	TOTAL		20	17	4	8.7		35	0									
Minkah Fitzpatrick 7 5 2 0.0 0.0 Kenny Moore II 10 7 3 0.0 0.0 Myles Jack 7 5 2 0.0 0.0 0 Stephon Gilmore 7 4 3 0.0 0.0 FIELD GOALS FGM/FGA PERCENT RESULTS FIELD GOALS FGM/FGA PERCENT RESULTS Matthew Wright 3-3 100.0 (45, 52, 25) Chase McLaughlin 1-2 50.0 (51, 5	TOP DEFENSE	TO	Т	SOLO	AST	SC	K	YDS	INT	TOP DEFENSE	TO	T	SOLO	AST	SC	K	YDS	IN
Myles Jack 7 5 2 0.0 0.0 Stephon Gilmore 7 4 3 0.0 0.0 FIELD GOALS FGM/FGA PERCENT RESULTS FIELD GOALS FGM/FGA PERCENT RESULT Matthew Wright 3-3 100.0 (45, 52, 25) Chase McLaughlin 1-2 50.0 (51, 5	Devin Bush		8	2	6	0.	.0	0.0	0	Zaire Franklin	1	1	5	6	0.	0	0.0	
FIELD GOALS FGM/FGA PERCENT RESULTS FIELD GOALS FGM/FGA PERCENT RESULT Matthew Wright 3-3 100.0 (45, 52, 25) Chase McLaughlin 1-2 50.0 (51, 5	Minkah Fitzpatrick		7	5	2	0.	.0	0.0	0	Kenny Moore II	1	0	7	3	0.	0	0.0	
Matthew Wright 3-3 100.0 (45, 52, 25) Chase McLaughlin 1-2 50.0 (51, 5	Myles Jack		7	5	2	0.	.0	0.0	0	Stephon Gilmore		7	4	3	0.	0	0.0	
Matthew Wright 3-3 100.0 (45, 52, 25) Chase McLaughlin 1-2 50.0 (51, 5	FIELD GOALS	F	GM/	FGA	PER	CENT		RE	SULTS	FIELD GOALS		FGM	/FGA	PEI	RCEN	Т	RE	SULT
	Matthew Wright		,		1	0.00		(45, 5	2, 25)	Chase McLaughlin					50.	0	(5	1, 59
								, ., -	,,								,-	,
													_					

Team Statistics	Steelers	Colts
First Downs	22	19
3rd-Down Eff. (Made/Att/Pct)	7/14/50%	3/12/25%
4th-Down Eff. (Made/Att/Pct)	0/0/0%	2/3/67%
Total Net Yards	323	290
Total Plays	67	62
Yards Per Play	4.8	4.7
Rushes/Net Yards	36/172	25/110
Net Passing	151	180
Pass Attempts/Completions	28/20	34/22
Had Intercepted	0	1
Sacked/Yards Lost	3/23	3/19
Punts/Average	4/45.5	3/50.0
Penalties/Yards	3/19	2/20
Fumbles/Lost	0/0	3/1
Possession Time	34:22	25:38

	COUNTDOWN TO KICKOFF		COUNTDOWN TO KICKOFF
1000	The Steelers rank in the top three in sacks dating back to the start of every season since	20.4	Since the start of the 2019 season, Pittsburgh has allowed 20.4 points/game, which is
1982	1982 (except 2021, 2022 and 2023).	20.4	the fifth-fewest allowed in the NFL over that span.
908	Pittsburgh has rushed for 908 yards in its last six games (166 vs. Tennessee, 205 vs. Green Bay, 172 at Cleveland, 153 at Cincinnati, 130 vs. Arizona and 82 vs. New Eng-	19.0	Since the start of the 2019 season, Pittsburgh has allowed 19.0 first downs/game, which is the fourth-fewest in the NFL over that span.
	land). The 908 yards rushing is the most in six consecutive games since Weeks 4-9 of 2015 when the Steelers rushed for 921 yards. Pittsburgh has scored 461 points in the fourth quarter since the start of the 2020 sea-	18-9	Pittsburgh has played 27 games on nine days rest since 1940, which is tied for the fourth-most in the NFL. The Steelers have won nine of their last 10 such games dating back to Week 3 of 2014. Pittsburgh is 18-9 (.667) on nine days rest since 1940.
461	son, which is the sixth-most in the NFL.		The Steelers have won 15 games when trailing at the end of the third quarter since
422	Since the start of the 2019 season, Pittsburgh has registered 422 tackles for loss, which is the most in the NFL.	15	the start of the 2020 season, which is six more victories than any other team in the League and most in the NFL.
315	The Steelers have allowed 315 points in the fourth quarter since the start of the 2020 season, which is the fewest in the NFL.	14.0	TJ. Watt's 14.0 sacks are for the most in the NFL in 2023. His four seasons with at least 14.0 sacks are tied for the second-most in NFL history by a player in their first
212	Pittsburgh is 212-204-2 (510) in regular-season road games since the 1970 AFL-NFL merger. The Steelers' 212 regular-season road victories and 510 regular-season road winning percentage are tied for the second-most and second-highest, respectively, in the NFL since the 1970 AFL-NFL merger.	14.0	Seven seasons in the League. T.J. Watt and is the third player since 1982, when the individual sack became an official statistic, with at least 14.0 sacks in four of his first seven seasons, joining Pro Football Hall of Famer Reggie White (five seasons) and DeMarcus Ware (four seasons).
210.2	Since the start of the 2019 season, Pittsburgh opponents are averaging 210.2 passing yds/game, which is the fifth-fewest allowed in the NFL over that span.	13	Pittsburgh has won 13 games when trailing at halftime since the start of the 2020 season, which is tied for the most in the NFL.
172.0	T.J. Watt and Cameron Heyward have registered 91.5 and 80.5 career sacks, respectively. Watt and Heyward have combined for 172.0 sacks, 11 Pro Bowl selections, six All-Pro nods, 363 QB hits, 219 tackles for loss and 34 forced fumbles.	13-4	Mike Tomlin has guided the Steelers to a 13-4 (.765) record on nine days rest, including 6-2 (.750) on the road. Pittsburgh's 13 victories under Tomlin on nine days rest are the most in the NRL since 2007. The Steelers' .765 winning percentage under
146	Pittsburgh owns a 146-point scoring margin (461-315) in the fourth quarter since the start of the 2020 season, which is the second-best in the NFL.	TOD 11	Tomlin on nine days rest is the second-highest in the NFL since 2007. T.J. Watt ranks among the top 11 active players in sacks (8th), tackles for loss
131	Pittsburgh has registered 131 takeaways since the start of the 2019 season, which is the most in the NFL.	TOP II	(t-11th), QB hits (5th), forced fumbles (4th), fumble recoveries (t-9th) and strip sacks (2nd).
100	T.J. Watt played in his 100th NFL game in Week 14 vs. New England. Among players in their first 100 career games played, Watt ranks in the top five in sacks (2nd), tackles	9.3	Since the start of the 2019 season, Pittsburgh is averaging a sack 9.3% of the time, which is highest in the NFL over that span. Cameron Heyward was picked to serve as defensive captain for the ninth
93	for loss (5th), quarterback hits (2nd) and forced fumbles (t-4th). T.J. Watt is the first player since 1982, when the individual sack became an official statistic, to register 85.0+ sacks, 25+ forced fumbles and 7+ interceptions in his first	9	consecutive season. Only three players in franchise history have been selected captain more than Heyward — Ben Roethlisberger (13), Sam Davis (11) and Andy Russell (10).
- 33	Chris Boswell has made 70-of-76 field goal attempts in his NFL career in the fourth	8	Pittsburgh enters Saturday's game with an eight-game winning streak vs. Indianapolis, which is the longest active streak for the Steelers and tied for the sixth-
92.1	quarter and overtime, including 30 of 33 career field goals (90.9%) in the final five minutes of regulation and overtime.	-	longest streak in franchise history. Pittsburgh leads the NFL in rushes (184), rush yards (908) and 10+ yard rushes (27)
86.9	Since joining the Steelers in 2015, Chris Boswell is 225-of-259 on field goal attempts (86.9%), including 102-of-129 (79.1%) of 40 yards or longer. He ranks second in field goal percentage (86.9%) among all NFL kickers with at least 250 field goal attempts.	TOP 7	since Week 9. The Steelers also rank in the top seven in the NFL since Week 9 in rush yards/game (151.3, 2nd), longest rush (74t, 2nd), yards after contact/rush (3.94, 2nd), rushes/game (30.7, 4th), first downs by rush (45, 5th), yards/rush (4.9, t-4th),
85.0	Chris Boswell has made 17 of 20 career field goals (85.0%) in the final two minutes of regulation and overtime (including playoffs).		10+ yard rush pct. (15.3, 6th) and rush TDs (7, t-7th). Alex Highsmith's seven forced fumbles and six strip sacks are each tied for the most
84	Pittsburgh has registered 84 interceptions since the start of the 2019 season, which is	7/6	in the NFL since the start of the 2022 season.
7	the second-most in the NFL, including 33 since 2022 (second-most). Chris Boswell has made 29-of-36 (80.6%) career field goals of 50+ yards, including	6	T.J. Watt is one of six players in NFL history with at least 90.0 sacks, 100 tackles for loss, 180 quarterback hits, 25 forced fumbles, 10 fumble recoveries and 15 strip sacks.
80.6	21 of his last 25. His 80.6 career field goal percentage of 50+ yards is the highest in the NFL since the 1970 AFL-NFL merger (min. 30).	5.2	Since the start of the 2019 season, Pittsburgh has allowed 5.2 yards/play, which is tied for the fifth-fewest in the NFL over that span.
80.5	Cameron Heyward's 80.5 career sacks are the most by a Steelers' defensive lineman since 1982, second-most by an active NFL defensive tackle, tied for second-most in	4	Pittsburgh has already won four games when trailing at the end of the third quarter in 2023, which is the most in the NFL.
	franchise history and tied for second-most by a Steeler since 1982. Pittsburgh's 74 one-score games are the most in the NFL since the start of the 2017	3	Since 2020, only one team has had three players with at least 26.5 sacks, 55 QBH and 35 TFL Pittsburgh's T.J. Watt, Cameron Heyward and Alex Highsmith .
74	season. The Steelers' 49 victories and .676 winning percentage in one-score games are the most and highest since the start of the 2017 season (min. 50 games).	5	T.J. Watt, in his 98th career game (at Cincinnati), recorded his 20th career game with at least 2.0 sacks and became the sixth player since 1982, when the individual sack
72	The Steelers own a 40-32 (.556) regular-season mark in games played indoor since the 1970 AFL-NFL merger. Pittsburgh's .556 winning percentage in regular-season	6	became an official statistic, to record at least 2.0 sacks in 20-or-more of his first 100 NFL games.
	games played in a dome is the second-highest in the NFL among non-dome opponents since the 1970 AFL-NFL merger (min. 70 games played). Since Saturday football debuted in 1940, the Steelers have played in 64 games and	5	T.J. Watt and Hall of Famer Lawrence Taylor are the only players since 1982, when the individual sack became an official statistic, with 70.0+ sacks and 7+ interceptions over their first seven seasons in the NFL.
64	hold a 36-28 (.563) mark on Saturday. Pittsburgh's 64 appearances on Saturday are tied for the most in the NFL since 1940. The Steelers' 36 victories on nine days rest are	SND	T.J. Watt (91.5 sacks) has recorded the second-most sacks by a player in his first 100 career games since 1982.
	the most in the NFL since 1940. Pittsburgh's .563 winning percentage on nine days rest is the second-highest in the NFL since 1940.	IST	T.J. Watt is the first player since 1982, when the individual sack became an official statistic, to register 85.0+ sacks, 25+ forced fumbles and 7+ interceptions in his first
F0 F0	Pittsburgh is 58-50 (.537) in regular-season games when on an active two-game losing streak since the 1970 AFL-NFL merger. The Steelers' .537 regular-season		100 career games. T.J. Watt is off to a record-setting pace for sacks to open his NFL career. He has
58-50	winning percentage when on an active two-game losing streak is the second-highest in the League since the 1970 AFL-NFL merger.	0.92	averaged 0.92 sacks/game since entering the League back in 2017, which is the best in NFL history (min. 100 games).
39	Pittsburgh has limited 39 opponents at or below a 60.0 completion percentage since the start of the 2019 season, which is tied for the second-most in the NFL.	.833	Pittsburgh's .833 overall winning percentage vs. Indianapolis is tied for the third- highest over any NFL opponent since the 1970 AFL-NFL merger.
36	The Steelers have held 36 opponents under 200 passing yards since the start of the 2019 season, which is tied for the fifth-most in the NFL over the span.	662	Pittsburgh has a 16-8 (.667) record under head coach Mike Tomlin in regular-season games played in a dome since 2007. The Steelers' .667 winning percentage under
35	Since entering the league in 2011, Patrick Peterson has recorded 35 interceptions, which is the second-most in the NFL over the span. His 35 interceptions are the most	.667	Tomlin in regular-season games played in a dome is the highest in the NFL among non-dome opponents since 2007 (min. 15 games played).
24.5	among active players in the NFL. Alex Highsmith has recorded 24.5 sacks in his last 33 games, dating back to Week 16 of the 2021 season, which is the ninth-most in the NFL.	.620	Pittsburgh owns the NFL's best record following a loss with a 188-115 (.620) mark since the 1970 AFL-NFL merger.
21	of the ZULI season, which is the ninth-most in the NFL. The Seelers have limited nine opponents to 21 points or less in 2023, which is tied for the third-most in the NFL this season. Pittsburgh has limited 16 of its last 20 opponents to 21 points or less, which is tied for the most in the NFL since Week 12 of 2022.	.614	Mike Tomlin is 96-61-2 (.610) in regular-season games decided by one score (eight points or less). His 96 regular-season victories and .610 regular-season winning percentage are the sixth-most and third-highest in the NFL since the 1970 AFL-NFL merger (min. 100 games).

	NINE DAYS OFF REST (18-9)								
	Home: 11-6, Road: 7-3								
Date	Opponent	Site	Week	Result					
11/12/2023	vs. Green Bay Packers	Н	10	W, 23-19					
10/02/2022	vs. N.Y. Jets	Н	4	L, 20-24					
12/19/2021	vs. Tennessee Titans	Н	15	W, 19-13					
12/02/2020	vs. Baltimore Ravens	Н	12	W, 19-14					
11/24/2019	at Cincinnati Bengals	Α	12	W, 16-10					
11/18/2018	at Jacksonville Jaguars	Α	11	W, 20-16					
11/26/2017	vs. Green Bay Packers	Н	12	W, 31-28					
12/04/2016	vs. N.Y. Giants	Н	13	W, 24-14					
09/20/2015	vs. San Francisco 49ers	Н	2	W, 43-18					
09/21/2014	at Carolina Panthers	Α	3	W, 37-19					
12/08/2013	vs. Miami Dolphins	Н	14	L, 28-34					
10/21/2012	at Cincinnati Bengals	Α	7	W, 24-17					
01/02/2011	at Cleveland Browns	Α	17	W, 41-9					
12/20/2009	vs. Green Bay Packers	Н	15	W, 37-36					
09/20/2009	at Chicago Bears	Α	2	L, 14-17					
11/30/2008	at New England Patriots	Α	13	W, 33-10					
12/30/2007	at Baltimore Ravens	Α	17	L, 21-27					
12/17/2006	at Carolina Panthers	Α	15	W, 37-3					
12/12/1999	vs. Baltimore Ravens	Н	14	L, 24-31					
12/06/1998	vs. New England Patriots	Н	14	L, 9-23					
10/29/1995	vs. Jacksonville Jaguars	Н	9	W, 24-7					
12/08/1991	at Houston Oilers	Α	15	L, 6-31					
09/16/1984	vs. L.A. Rams	Н	3	W, 24-14					
12/04/1983	vs. Cincinnati Bengals	Н	14	L, 10-23					
09/20/1981	vs. N.Y. Jets	Н	3	W, 38-10					
12/14/1980	vs. Kansas Chiefs	Н	15	W, 21-16					
12/03/1950	vs. Washington Redskins	Н	-	L, 7-24					
*indicates road game									

STEELERS ON NINE DAYS REST

- · Pittsburgh has played 27 games on nine days rest since 1940, which is tied for the fourth-most in the NFL.
- · The Steelers have won nine of their last 10 games on nine days rest dating back to Week 3 of 2014.
- The Steelers are 18-9 (.667) on nine days rest since 1940.

MOST GAMES ON NINE DAYS REST - SINCE 1940

RANK	TEAM	GAMES
1.	Detroit Lions	82
2.	Dallas Cowboys	51
3.	Green Bay Packers	37
4.	Pittsburgh Steelers	27
	Chicago Bears	27

- Pittsburgh's 18 victories on nine days rest since 1940 are the fourth-most in the NFL.
 MOST VICTORIES ON NINE DAYS REST SINCE 2007
- The Steelers' .667 winning percentage on nine days rest since 1940 is the highest in the NFL (min. 20 games).

MOST VICTORIES ON NINE DAYS REST - SINCE 1940

RANK	TEAM	WINS
1.	Dallas Cowboys	32
2.	Detroit Lions	31
3.	Green Bay Packers	24
4.	Pittsburgh Steelers	18
5.	Three teams tied with	15

HIGHEST WINNING PCT. ON NINE DAYS REST - SINCE 1940 (MIN. 20)

RANK	TEAM	W	L	T	WIN PCT.
1.	Pittsburgh Steelers	18	9	0	.667
2.	Green Bay Packers	24	13	0	.649
3.	Dallas Cowboys	32	19	0	.627
4.	L.A. Rams	13	8	0	.619
	Arizona Cardinals	13	8	0	.619

- · Since Thursday Night Football debuted in 1980, the Steelers have played in 26 contests on nine days rest, which is the third-most in the League.
- Pittsburgh is 18-8 (.692) on nine days rest since 1980.

MOST GAMES ON NINE DAYS REST - SINCE 1980

RANK	TEAM	GAMES
1.	Detroit Lions	46
2.	Dallas Cowboys	40
3.	Pittsburgh Steelers	26
4.	Green Bay Packers	24
5.	Minnesota Vikings	23

- The Steelers' 18 victories on nine days rest since 1980 are the second-most in the NFL.
- · Pittsburgh's .692 winning percentage on nine days rest since 1980 is the secondhighest in the NFL (min. 20 games).

MOST VICTORIES ON NINE DAYS REST - SINCE 1980

RANK	TEAM	WINS
1.	Dallas Cowboys	23
2.	Pittsburgh Steelers	18
3.	Green Bay Packers	17
4.	Detroit Lions	14
5.	Minnesota Vikings	13

HIGHEST WINNING PCT. ON NINE DAYS REST - SINCE 1980 (MIN. 20)

RANK	TEAM	W	L	T	WIN PCT.
1.	Green Bay Packers	17	7	0	.708
2.	Pittsburgh Steelers	18	8	0	.692
3.	Dallas Cowboys	23	17	0	.575
4.	Minnesota Vikings	13	10	0	.565
5.	Chicago Bears	12	10	0	.545

- · Mike Tomlin has guided the Steelers to a 13-4 (.765) record on nine days rest, including 7-2 (.778) at home and 6-2 (.750) on the road.
- · The Steelers' 13 victories under Tomlin on nine days rest are the most in the NFL since 2007.
- · Pittsburgh's .765 winning percentage under Tomlin on nine days rest is the secondhighest in the NFL since 2007.

RANK	TEAM	WINS
1.	Pittsburgh Steelers	13
3.	Dallas Cowboys	11
2.	Green Bay Packers	12
4.	Four teams tied with	10

HIGHEST WINNING PERCENTAGE ON NINE DAYS REST - SINCE 2007

RANK	TEAM	W	L	T	WIN PCT.
1.	New England Patriots	10	2	0	.833
2.	Pittsburgh Steelers	13	4	0	.765
3.	Green Bay Packers	12	4	0	.750
4.	Three teams tied with	10	4	0	.714

SATURDAY FOOTBALL RESULTS (36-28)							
	Home: 25-9, Road: 11-19						
Date	Opponent	Site	Week	Result			
12/24/2022	Las Vegas Raiders	Н	16	W, 13-10			
01/09/2016	Cincinnati Bengals	Α	WC	W, 18-16			
01/03/2015	Baltimore Ravens	Н	WC	L, 17-30			
12/24/2011	L.A. Rams	Н	16	W, 27-0			
01/15/2011	Baltimore Ravens	Н	DIV	W, 31-24			
01/05/2008	Jacksonville Jaguars	Н	WC	L, 29-31			
12/24/2005	Cleveland Browns	Α	16	W, 41-0			
01/15/2005	N.Y. Jets	Н	DIV	W, 20-17			
12/18/2004	N.Y. Giants	Α	15	W, 33-30			
01/11/2003	Tennessee Titans	Α	DIV	L, 31-34			
12/16/2000	Washington Commanders	Н	16	W, 24-3			
12/18/1999	Kansas City Chiefs	Α	15	L, 19-35			
01/03/1998	New England Patriots	Н	DIV	W, 7-6			
12/13/1997	New England Patriots	Α	16	W, 24-21			
01/06/1996	Buffalo Bills	Н	DIV	W, 40-21			
12/16/1995	New England Patriots	Н	16	W, 41-27			
01/07/1995	Cleveland Browns	Н	DIV	W, 29-9			
12/24/1994	L.A. Chargers	Α	17	L, 34-37			
01/08/1994	Kansas City Chiefs	Α	WC	L, 24-27			
01/09/1993	Buffalo Bills	Н	DIV	L, 3-24			
12/26/1987	Cleveland Browns	Н	16	L, 13-19			
12/13/1986	N.Y. Jets	Α	15	W, 45-24			
12/21/1985	N.Y. Giants	Α	16	L, 10-28			
12/10/1983	N.Y. Jets	Α	15	W, 34-7			
12/30/1978	Denver Broncos	Н	DIV	W, 33-10			
12/16/1978	Denver Broncos	Α	16	W, 21-17			
12/09/1978	Indianapolis Colts	Н	15	W, 35-13			
12/24/1977	Denver Broncos	Α	DIV	L, 21-34			
12/10/1977	Cincinnati Bengals	Α	13	L, 10-17			
12/11/1976	Houston Oilers	Α	14	W, 21-0			
12/27/1975	Indianapolis Colts	Н	DIV	W, 28-10			
12/20/1975	L.A. Rams	Α	14	L, 3-10			
12/13/1975	Cincinnati Bengals	Н	13	W, 35-14			
STEELERS ON							

STEELERS ON SATURDAY

- Since Saturday football debuted in 1940, the Steelers have played in 64 games and hold a 36-28 (.563) mark on Saturday, including 25-9 (.735) at home and 11-19 (.367) on the road.
- Pittsburgh's 64 appearances on Saturday are tied for the most in the NFL since 1940

MOST SATURDAY FOOTBALL GAMES - SINCE 1940

RANK	TEAM	GAMES
1.	Pittsburgh Steelers	64
	N.Y. Jets	64
3.	Indianapolis Colts	63
4.	Buffalo Bills	60
5.	New England Patriots	58

• The Steelers' 36 victories on Saturday are the most in the NFL since 1940.

MOST SATURDAY WINS - SINCE 1940

RANK	TEAM	WINS
1.	Pittsburgh Steelers	36
2.	San Francisco 49ers	33
3.	New England Patriots	30
	Buffalo Bills	30
5.	Green Bay Packers	29

SATURDAY FOOTBALL RESULTS (36-28)					
Home: 25-9, Road: 11-19					
Date	Opponent	Site	Week	Result	
12/14/1974	Cincinnati Bengals	Н	14	W, 27-3	
12/22/1973	Oakland Raiders	Α	DIV	L, 14-33	
12/15/1973	San Francisco 49ers	Α	14	W, 37-14	
12/23/1972	Oakland Raiders	Н	DIV	W, 13-7	
10/03/1970	Cleveland Browns	Α	3	L, 7-15	
10/18/1969	Cleveland Browns	Α	-	L, 31-42	
10/05/1968	Cleveland Browns	Α	-	L, 24-31	
10/07/1967	Cleveland Browns	Α	-	L, 10-21	
10/08/1966	Cleveland Browns	Α	-	L, 10-41	
10/09/1965	Cleveland Browns	Α	-	L, 19-24	
10/10/1964	Cleveland Browns	Α	-	W, 23-7	
10/05/1963	Cleveland Browns	Α	-	L, 23-35	
10/06/1962	Philadelphia Eagles	Н	-	W, 13-7	
09/24/1960	Dallas Cowboys	Α	-	W, 35-28	
09/26/1959	Cleveland Browns	Н	-	W, 17-7	
12/13/1958	Chicago Cardinals	Н	-	W, 38-21	
12/07/1957	N.Y. Giants	Н	-	W, 21-10	
10/05/1957	Cleveland Browns	Н	-	L, 12-23	
10/06/1956	Cleveland Browns	Н	-	L, 10-14	
11/05/1955	Chicago Cardinals	Α	-	L, 13-27	
10/15/1955	Philadelphia Eagles	Н	-	W, 13-7	
11/20/1954	San Francisco 49ers	Н	-	L, 3-31	
10/23/1954	Philadelphia Eagles	Н	-	W, 17-7	
10/09/1954	Philadelphia Eagles	Α	-	L, 22-24	
10/02/1954	Washington Commanders	Н	-	W, 37-7	
10/24/1953	Green Bay Packers	Н	-	W, 31-14	
10/17/1953	Philadelphia Eagles	Α	-	L, 7-23	
10/03/1953	N.Y. Giants	Н	-	W, 24-14	
10/04/1952	Cleveland Browns	Н	-	L, 20-21	
10/07/1950	Cleveland Browns	Н	-	L, 17-30	
10/08/1949	Detroit Lions	Н	-	W, 14-7	
indicates playo	ff game				

 Pittsburgh's .563 winning percentage on Saturday is the second-highest in the NFL since 1940 (min. 50 games).

BEST SATURDAY WIN PERCENTAGE - SINCE 1940 (MIN. 50 GAMES)

RANK	TEAM	W	L	T	WIN PCT.
1.	San Francisco 49ers	33	21	0	.611
2.	Pittsburgh Steelers	36	28	0	.563
3.	New England Patriots	30	27	1	.526
4.	Buffalo Bills	30	28	2	.517
5.	N.Y.Giants	28	27	0	.509

- Pittsburgh's 34 home appearances on Saturday are tied for the third-most in the NFL since 1940.

MOST SATURDAY HOME GAMES - SINCE 1940

TEAM	GAMES
San Francisco 49ers	41
N.Y. Jets	40
Pittsburgh Steelers	34
Buffalo Bills	34
Philadelphia Eagles	30
	N.Y. Jets Pittsburgh Steelers Buffalo Bills

• The Steelers' 25 home victories on Saturday are the second-most in the NFL since MOST SATURDAY FOOTBALL GAMES – SINCE 1970

MOST SATURDAY HOME WINS - SINCE 1940

RANK	TEAM	WINS
1.	San Francisco 49ers	26
2.	Pittsburgh Steelers	25
3.	Buffalo Bills	20
4.	New England Patriots	18
5.	Indianapolis Colts	16
	Miami Dolphins	16

 Pittsburgh's .735 home winning percentage on Saturday is the highest in the NFL
 MOST SATURDAY WINS — SINCE 1970 since 1940 (min. 25 games).

BEST SATURDAY HOME WIN PERCENTAGE - SINCE 1940 (MIN. 25)

RANK	TEAM	W	L	T	WIN PCT.
1.	Pittsburgh Steelers	25	9	0	.735
2.	New England Patriots	18	7	0	.720
3.	Indianapolis Colts	16	9	0	.640
4.	San Francisco 49ers	26	15	0	.634
5.	Las Vegas Raiders	15	9	1	.625

• Pittsburgh's 30 road appearances on Saturday are tied for the sixth-most in the BEST SATURDAY WIN PERCENTAGE - SINCE 1970 (MIN. 30) NFL since 1940.

MOST SATURDAY ROAD GAMES - SINCE 1940

RANK	TEAM	GAMES
1.	Indianapolis Colts	38
2.	Washington Commanders	35
3.	New England Patriots	33
4.	Kansas City Chiefs	31
	Las Vegas Raiders	31
6.	Pittsburgh Steelers	30
	N.Y. Giants	30

· The Steelers' 11 road victories on Saturday are tied for the sixth-most in the NFL since 1940.

MOST SATURDAY ROAD WINS - SINCE 1940

RANK	TEAM	WINS
1.	Green Bay Packers	16
2.	Washington Commanders	15
3.	Kansas City Chiefs	14
4.	N.Y. Giants	13
5.	New England Patriots	12
6.	Pittsburgh Steelers	11
	Indianapolis Colts	11
	Minnesota Vikings	11

- The Steelers have played in 38 games and hold a 24-14 (.632) mark on Saturday since the 1970 AFL-NFL merger, including 15-4 (.789) at home and 9-10 (.474) on the road.
- Pittsburgh's 38 appearances on Saturday are tied for the fifth-most in the NFL since 1970.

RANK	TEAM	GAMES
1.	Washington Commanders	47
2.	San Francisco 49ers	43
	Minnesota Vikings	43
4.	Dallas Cowboys	39
5.	Pittsburgh Steelers	38
	Miami Dolphins	38

· The Steelers' 24 victories on Saturday are tied for the second-most in the NFL since 1970.

RANK	TEAM	WINS
1.	San Francisco 49ers	28
2.	Pittsburgh Steelers	24
	Minnesota Vikings	24
	Washington Commanders	24
5.	Dallas Cowboys	23

· Pittsburgh's .632 winning percentage on Saturday is the second-highest in the NFL since 1970 (min. 30 games).

RANK	TEAM	W	L	T	WIN PCT.
1.	San Francisco 49ers	28	15	0	.651
2.	Pittsburgh Steelers	24	14	0	.632
3.	New England Patriots	21	13	0	.618
4.	Dallas Cowboys	23	16	0	.590
5.	Minnesota Vikings	24	19	0	.558

• The Steelers' 15 home victories on Saturday are tied for the fourth-most in the NFL since 1970.

MOST SATURDAY HOME WINS - SINCE 1970

RANK	TEAM	WINS
1.	San Francisco 49ers	22
2.	New England Patriots	16
	Miami Dolphins	16
4.	Pittsburgh Steelers	15
	N.Y. Giants	15

· Pittsburgh's .789 home winning percentage on Saturday is the second-highest in the NFL since 1970 (min. 15 games).

BEST SATURDAY HOME WIN PERCENTAGE - SINCE 1940 (MIN. 15)

RANK	TEAM	W	L	T	WIN PCT.
1.	New England Patriots	16	4	0	.800
2.	Pittsburgh Steelers	15	4	0	.789
3.	Miami Dolphins	16	6	0	.727
4.	Minnesota Vikings	13	5	0	.722
5.	San Francisco 49ers	22	10	0	.688

 The Steelers' nine road victories on Saturday are tied for the fifth-most in the NFL since 1970.

MOST SATURDAY ROAD WINS - SINCE 1970

RANK	TEAM	WINS
1.	Washington Commanders	15
2.	Minnesota Vikings	11
	Dallas Cowboys	11
4.	N.Y. Jets	10
5.	Pittsburgh Steelers	9
	Tennessee Titans	9

• Pittsburgh's .474 road winning percentage on Saturday is the fourth-highest in the NFL since 1970 (min. 15 games).

BEST SATURDAY ROAD WIN PERCENTAGE - SINCE 1970 (MIN. 15)

RANK	TEAM	W	L	T	WIN PCT.
1.	Tennessee Titans	9	7	0	.563
2.	N.Y. Jets	10	8	0	.556
3.	Dallas Cowboys	11	10	0	.524
4.	Pittsburgh Steelers	9	10	0	.474
5.	Washington Commanders	13	16	0	.448

ASTROD	OME	KINGDOI	ME	SILVER	DOME	METRO	DOME	SUPERD	OME	LUCAS (
Year	Result	Year	Result	Year	Result	Year	Result	Year	Result	Year	Result
1970	W (7-3)	1981	L (24-21)	1983	L (45-3)	1986	L (31-7)	1981	W (20-6)	1984	L (17-16)
1971	L (29-3)	1982	L (16-0)	1989	W (22-3)	1993	W (45-17)	1984	L (27-24)	1991	W (21-3)
1972	W (9-3)	1983	W (27-21)	1998	L (19-16, OT)	2005	W (18-3)	1990	W (9-6)	2005	L (26-7)
1973	W (36-7)	1986	L (30-0)		Record: 1-2		Record: 2-1	2002	L (32-29)	^2005	W (21-18)
1974	W (13-7)	1993	L (16-6)					2010	L (20-10)	2011	W (23-20)
1975	W (32-9)		Record: 1-4					2018	L (31-28)	2016	W (28-7)
1976	W (21-0)								Record: 2-4	2017	W (20-17)
1977	L (27-10)									2022	W (24-17)
1978	W (13-3)										Record: 6-2
1979	L (20-17)										
1980	L (6-0)										
1981	L (21-20)										
1982	W (24-10)										
1983	W (40-28)										
1984	L (23-20, 0T)										
1985	W (30-7)										
1986	W (22-16, OT)										
1987	L (24-16)										
1988	W (37-24)										
1989	L (27-0)										
^1989	W (26-23, OT)										
1990	L (34-14)										
1991	L (31-6)										
1992	W (29-24)										
1993	L (23-3)										
1994	W (12-9, OT)										
1995	W (34-17)										
1996	L (23-13)										
	Record: 16-12										
GEORGI <i>I</i>	A DOME	EDWAR DOME**	D JONES	FORD F	IELD	NRG STADIU	M***	UNIV. O		AT&T S	TADIUM
Year	Result	Year	Result	Year	Result	Year	Result	Year	Result	Year	Result
1996	W (20-17)	2007	W (41-24)	+2005	W (21-10)	2005	W (27-7)	2007	L (21-14)	#2010	L (31-25)
2006	L (41-38, OT)	2015	W (12-6)	2009	W (28-20)	2011	L (17-10)	2011	W (32-20)	2012	L (27-24, 0T
2014	W (27-20)		Record: 2-0	2017	W (20-15)	2017	W (34-6)	2019	W (23-17)	2020	W (24-19)
	Record: 2-1				Record: 3-0	2023	L (6-30)		Record: 2-1		Record: 1-2
							Record: 2-2				
SOFI ST	ANIIM	U.S. BAI	1K	MERCEI	DES-BENZ	ALLEGI					
001101	IIDIOM	STADIU		STADIU		STADIU					
Year	Result	Year	Result	Year	Result	Year	Result				
2021	L (41-37)	2021	L (36-28)	2022	W (19-16)	2023	W, 23-18				
2021	H	2021	Record: 0-1	2022	Record: 1-0	2023	Record: 1-0				
2023	W (24-17)		necora: V- I		necora: 1-0		necora: 1-0				

^{*}The Colts formerly played at the RCA Dome (1984-2008), which was originally named the Hoosier Dome (switched names in 1994).

^{**}The Edward Jones Dome was formerly the TWA Dome and the Dome at America's Center (switched names in 2002).

^{**}NRG Stadium was formerly Reliant Stadium (switched names in 2014).

[^]Playoff Game

⁺Super Bowl XL

[#] Super Bowl XLV

Steelers **GAME NOTES**

STEELERS IN A DOME

- Since the 1970 AFL-NFL merger, the Steelers have played in 76 overall and 72 regular-season games in a dome.
- Pittsburgh owns a 43-33 (.566) overall mark in games played indoor since the 1970 AFL-NFL merger.
- The Steelers own a 40-32 (.556) regular-season mark in games played indoor since the 1970 AFL-NFL merger.
- Pittsburgh has played in 17 domes in franchise history, including first-time visits to SoFi Stadium (L.A. Chargers) and U.S. Bank Stadium (Minnesota Vikings) in 2021, Mercedes-Benz Stadium (Atlanta Falcons) in 2022 and Allegiant Stadium (Las Vegas Raiders) in 2023.
- The Steelers are playing in a dome for the fourth time this season (Week 3 at Las Vegas, Week 4 at Houston, Week 7 at L.A. Rams and Week 15 at Indianapolis).
- · Pittsburgh has played at least three regular-season games in a dome nine times in franchise history (2023, 2017, 2011, 2005, 1993, 1986, 1984, 1983 and 1981).
- Pittsburgh's .556 winning percentage in regular-season games played in a dome is the second-highest in the NFL among non-dome opponents since the 1970 AFL-NFL merger (min. 70 games played).

BEST REGULAR-SEASON WIN PCT. IN DOMES BY NON-DOME OPPONENT - SINCE 1970 (MIN. 70)

RANK	TEAM	W	L	T	WIN PCT.
1.	New England Patriots	43	30	0	.589
2.	Pittsburgh Steelers	40	32	0	.556
3.	Kansas City Chiefs	44	37	0	.543
4.	Philadelphia Eagles	38	36	1	.513
5.	San Francisco 49ers	69	66	0	.511

- Pittsburgh has a 16-8 (.667) record under head coach Mike Tomlin in regularseason games played in a dome since 2007.
- The Steelers' .667 winning percentage under head coach Mike Tomlin in regular-season games played in a dome is the highest in the NFL among nondome opponents since 2007 (min. 15 games played).

REST REGULAR-SEASON WIN PCT. IN DOMES BY NON-DOME OPPONENT - SINCE 2007 (MIN. 15)

RANK	TEAM	W	L	T	WIN PCT.
1.	Pittsburgh Steelers	16	8	0	.667
2.	Kansas City Chiefs	19	11	0	.633
3.	Baltimore Ravens	12	10	0	.545
4.	Buffalo Bills	13	11	0	.542
5.	New England Patriots	15	13	0	.536

STEELERS ON THE RISE

- Pittsburgh is 14-8 (.636) since Week 10 of 2022. Only San Francisco (19), Kansas City (16), Philadelphia (16), Detroit (16) and Dallas (16) have more victories in
- Pittsburgh is one of the 10 NFL teams with 14+ wins since Week 10 of 2022.
- · The Steelers' 14 victories since Week 10 of 2022 are tied for the sixth-most in the NFI

MOST VICTORIES - SINCE WEEK 12 OF 2022

RANK	TEAM	WINS
1.	San Francisco 49ers	19
2.	Kansas City Chiefs	16
	Philadelphia Eagles	16
	Detroit Lions	16
	Dallas Cowboys	16
6.	Pittsburgh Steelers	14
	Jacksonville Jaguars	14
	Buffalo Bills	14
	Baltimore Ravens	14
	Cincinnati Bengals	14

 Pittsburgh's .636 winning percentage since Week 10 of 2022 is the 10th-highest in the NFI

HIGHEST WINNING PCT. - SINCE WEEK 10 OF 2022

RANK	TEAM	W	L	T	WIN PCT.
1.	San Francisco 49ers	19	3	0	.864
2.	Kansas City Chiefs	16	6	0	.727
	Philadelphia Eagles	16	6	0	.727
	Detroit Lions	16	6	0	.727
	Dallas Cowboys	16	6	0	.727
6.	Cincinnati Bengals	14	6	0	.700
7.	Jacksonville Jaguars	14	7	0	.667
	Buffalo Bills	14	7	0	.667
	Baltimore Ravens	14	7	0	.667
10.	Pittsburgh Steelers	14	8	0	.636

STOPPING THE SLIDE

- Pittsburgh is 58-50 (.537) in regular-season games when on an active two-game losing streak since the 1970 AFL-NFL merger.
- The Steelers' .537 regular-season winning percentage when on an active twogame losing streak is the second-highest in the League since the 1970 AFL-NFL merger.

BEST RECORD WHEN ON 2+ GAME LOSING STREAK - SINCE 1970

RANK	TEAM	W	L	T	WIN PCT.
1.	Minnesota Vikings	86	56	0	.606
2.	Pittsburgh Steelers	58	50	0	.537
3.	Seattle Seahawks	79	69	0	.534
4.	Miami Dolphins	74	69	0	.517
5.	Dallas Cowboys	61	59	0	.508
6.	Denver Broncos	71	69	1	.507
7.	Baltimore Ravens	34	34	1	.500
8.	Green Bay Packers	75	81	4	.481
9.	Philadelphia Eagles	85	94	2	.475
10.	Chicago Bears	99	114	0	.465

- Pittsburgh is 17-15 (.531) in regular-season games when on an active two-game losing streak since 2007.
- The Steelers' .531 regular-season winning percentage when on an active twogame losing streak is the eighth-highest in the League since 2007.

BEST RECORD WHEN ON 2+ GAME LOSING STREAK - SINCE 2007

RANK	TEAM	W	L	T	WIN PCT.
1.	New England Patriots	17	7	0	.708
2.	Minnesota Vikings	34	16	0	.680
3.	Seattle Seahawks	27	15	0	.643
4.	New Orleans Saints	24	16	0	.600
5.	Dallas Cowboys	21	15	0	.583
6.	Buffalo Bills	32	25	0	.561
	Philadelphia Eagles	27	21	1	.561
8.	Pittsburgh Steelers	17	15	0	.531
9.	L.A. Chargers	31	29	0	.517
10.	Green Bay Packers	15	16	1	.484

FOLLOWING A LOSS

- · The Steelers are now 4-1 (.800) this season following a loss after their Week 14 defeat vs. New England (21-18).
- · Pittsburgh was one of seven teams in the League that had yet to lose consecutive games prior to its Week 14 loss vs. New England.
- The Steelers had won seven consecutive games following a loss -- a streak that dated back to Week 8 of 2022 (prior to their Week 14 loss vs. New England).

GAME NOTES

- active streak in the NFL at the time it ended.
- Pittsburgh has won eight of its last 10 games following a loss.

GAME-RY-GAME FOLLOWING A LOSS - LAST 10 SUCH GAMES

DEFEATS			NEXT GAME			
Date	Opp.	Result	Date	Opp.		
12/03/2023	vs. Cardinals	L, 10-24	12/07/2013	vs. Patriots	L, 18-21	
11/19/2023	at Browns	L, 10-13	11/26/2023	at Bengals	W, 16-10	
10/29/2023	vs. Jaguars	L, 10-20	11/02/2023	vs. Titans	W, 20-16	
10/01/2023	at Texans	L, 6-30	10/08/2023	vs. Ravens	W, 17-10	
09/10/2023	vs. 49ers	L, 7-30	09/18/2023	vs. Browns	W, 26-22	
12/11/2022	vs. Ravens	L, 14-16	12/18/2022	at Panthers	W, 24-16	
11/20/2022	vs. Bengals	L, 30-37	11/28/2022	at Colts	W, 24-17	
10/30/2022	at Eagles	L, 13-35	11/13/2022	vs. Saints	W, 20-10	
10/23/2022	at Dolphins	L, 10-16	10/30/2022	at Eagles	L, 13-35	
10/09/2022	at Bills	L, 3-38	10/16/2022	vs. Buccaneers	W, 20-18	

• The seven-game winning streak in games following a loss was tied for the fifthlongest streak by the Steelers since the 1970 AFL-NFL merger.

LONGEST WIN STREAK BY STEELERS IN GAMES FOLLOWING A LOSS -**SINCE 1970**

RANK	YEAR(S)	START	END	STREAK
1.	2009-12	Week 15, 2009	Week 7, 2012	12
2.	1977-80	Week 9, 1977	Week 4, 1980	9
3.	2013-15	Week 15, 2013	Week 5, 2015	8
	1997-98	Week 2, 1997	Week 12, 1998	8
5.	2022-23	Week 10, 2022	Week 14, 2023	7
	2003-05	Week 10, 2003	Week 7, 2005	7

- Pittsburgh owns the NFL's best record following a loss with a 188-115 (.620) mark since the 1970 AFL-NFL merger.
- The Steelers' 188 regular-season victories following a loss are the second-most since the 1970 AFL-NFL merger.

MOST REGILIAR-SEASON WINS FOLLOWING A LOSS - SINCE 1970

RANK	TEAM	WINS
1.	Atlanta Falcons	189
2.	Pittsburgh Steelers	188
3.	Buffalo Bills	187
4.	Seattle Seahawks	186
5.	Minnesota Vikings	185

The Steelers' .620 regular-season winning percentage following a loss is the highest since the 1970 AFL-NFL merger.

BEST REGULAR-SEASON WIN PCT. FOLLOWING A LOSS - SINCE 1970

RANK	TEAM	W	L	T	WIN PCT.
1.	Pittsburgh Steelers	188	115	0	.620
2.	Baltimore Ravens	105	75	1	.583
3.	Dallas Cowboys	181	134	0	.575
4.	Minnesota Vikings	185	155	2	.544
5.	Denver Broncos	181	153	2	.542

- Pittsburgh is 124-44 (.738) in regular-season home games following a loss since the 1970 AFL-NFL merger.
- The Steelers' 124 regular-season home victories following a loss are tied for the most since the 1970 AFL-NFL merger.

• The seven-game winning streak in games following a loss was the third-longest MOST REGULAR-SEASON HOME WINS FOLLOWING A LOSS — SINCE 1970

RANK	TEAM	WINS
1.	Pittsburgh Steelers	124
	Atlanta Falcons	124
3.	Minnesota Vikings	122
4.	Green Bay Packers	119
5.	Seattle Seahawks	118

• Pittsburgh's .738 regular-season home winning percentage following a loss is the highest since the 1970 AFL-NFL merger.

BEST REGULAR-SEASON HOME WIN PCT. FOLLOWING A LOSS - SINCE 1970

RANK	TEAM	W	L	T	WIN PCT.
1.	Pittsburgh Steelers	124	44	0	.738
2.	Baltimore Ravens	67	33	1	.668
3.	Minnesota Vikings	122	66	0	.649
4.	Green Bay Packers	119	68	4	.634
5.	Denver Broncos	114	66	2	.633

- · Pittsburgh is 64-71 (.474) in regular-season road games following a loss since the 1970 AFL-NFL merger.
- The Steelers' .474 regular-season road winning percentage following a loss is the third-highest since the 1970 AFL-NFL merger.

BEST REGULAR-SEASON ROAD WIN PCT. FOLLOWING A LOSS - SINCE

RANK	TEAM	W	L	T	WIN PCT.
1.	Dallas Cowboys	81	72	0	.529
2.	Baltimore Ravens	38	42	0	.475
3.	Pittsburgh Steelers	64	71	0	.474
4.	Las Vegas Raiders	80	93	1	.462
5.	Philadelphia Eagles	80	100	4	.446

HERE COMES THE RUN

- · Pittsburgh has rushed for 908 yards in its last six games (166 in Week 9 vs. Tennessee, 205 in Week 10 vs. Green Bay, 172 in Week 11 at Cleveland, 153 in Week 12 at Cincinnati, 130 in Week 13 vs. Arizona and 82 in Week 14 vs. New England).
- · The 908 yards rushing is the most in six consecutive games since Weeks 4-9 of 2015 when the Steelers rushed for 921 yards.
- The Steelers rushed for 130 yards or more in five straight weeks for the first time since Weeks 9-15 of 2001 when Pittsburgh registered a seven-game streak (247 at Cleveland, 145 vs. Jacksonville, 130 at Tennessee, 207 vs. Minnesota, 134 vs. N.Y. Jets, 158 at Baltimore and 215 vs. Detroit).
- · The streak ended in Week 14 vs. New England

LONGEST STREAK OF 130+ RUSH YARDS/GAME BY STEELERS -SINCE 1970 (SINGLE-SEASON)

RANK	YEAR(S)	START	END	STREAK
1.	1975	Week 3, 1975	Week 14, 1975	12
2.	1972	Week 3, 1972	Week 13, 1972	11
3.	1997	Week 2, 1997	Week 12, 1997	10
4.	1976	Week 6, 1976	Week 14, 1976	9
5.	2001	Week 9, 2001	Week 15, 2001	7
	1978	Week 1, 1978	Week 7, 1978	7
7.	1986	Week 11, 1986	Week 16, 1986	6
	1974	Week 6, 1974	Week 11, 1974	6
9.	2023	Week 9, 2023	Week 13, 2023	5
	2001	Week 3, 2001	Week 7, 2001	5
	1989	Week 12, 1989	Week 16, 1989	5
	1977	Week 1, 1977	Week 5, 1977	5

Steelers GAME NOTES

highest over any six-game under head coach Mike Tomlin (since 2007).

HIGHEST YARDS/RUSH OVER ANY SIX-GAME SPAN - SINCE 2007

RANK	OPP.	WEEKS	YEAR	YDS/RUSH
1.	vs. Baltimore	4,5,6,7,8,9	2015	5.6
	at San Diego		-	
	vs. Arizona			
	at Kansas City			
	vs. Cincinnati			
	vs. Oakland			
2.	at San Diego	5,6,7,8,9,10	2015	5.3
	vs. Arizona			
	at Kansas City			
	vs. Cincinnati			
	vs. Oakland			
2	vs. Cleveland	700101212	2015	5.2
3.	at Kansas City	7,8,9,10,12,13	2015	5.2
	vs. Cincinnati vs. Oakland			
	vs. Cleveland			
	at Seattle			
	vs. Indianapolis			
4.	vs. Jacksonville	8,9,10,11,12,13	2023	5.1
	vs. Tennessee	0,2,10,11,12,13	2023	5.1
	vs. Green Bay			
	at Cleveland			
	at Cincinnati			
	vs. Arizona			
	vs. Arizona	6,7,8,9,10,12	2015	5.1
	at Kansas City			
	vs. Cincinnati			
	vs. Oakland			
	vs. Cleveland			
	at Seattle			
6.	at St. Louis Rams	3,4,5,6,7,8	2015	5.0
	vs. Baltimore			
	at San Diego			
	vs. Arizona			
	at Kansas City			
	vs. Cincinnati at L.A. Rams	700101112	2023	5.0
	vs. Jacksonville	7,8,9,10,11,12	2023	5.0
	vs. Tennessee			
	vs. Green Bay			
	at Cleveland			
	at Cincinnati			
8.	vs. Tennessee	9,10,11,12,13,14	2023	4.9
	vs. Green Bay	,,,,,		
	at Cleveland			
	at Cincinnati			
	vs. Arizona			
	vs. New England			
	vs. Cleveland	1,2,3,4,5,6	2014	4.9
	at Baltimore			
	at Carolina			
	vs. Tampa Bay			
	vs. Jacksonville			
	at Cleveland			
	vs. Cleveland	11,12,13,14,15,16	2016	4.9
	at Baltimore			
	at Carolina			
	vs. Tampa Bay			
	vs. Jacksonville	1		1
	vs. sacksonvinc			

• Pittsburgh's 4.9 yards/rush as a team in the last six weeks is tied for the eighth• The 908 yards rushing by the Steelers since Week 9 is tied for the third-most in six consecutive games under head coach Mike Tomlin (since 2007).

MOST YARDS RUSHING OVER ANY SIX-GAME SPAN - SINCE 2007

RANK	OPP.	WEEKS	YEAR	YDS
1.	at Cleveland vs. Buffalo vs. San Francisco at Arizona vs. Seattle at Denver	1,2,3,4,5,7	2007	954
2.	vs. Baltimore at San Diego Chargers vs. Arizona at Kansas City vs. Cincinnati vs. Oakland	4, 5, 6, 7, 8, 9	2015	921
3.	vs. Tennessee vs. Green Bay at Cleveland at Cincinnati vs. Arizona vs. New England	9,10,11,12,13,14	2023	908
	vs. Buffalo vs. San Francisco at Arizona vs. Seattle at Denver at Cincinnati	2,3,4,5,6,8	2007	908
5.	vs. Jacksonville vs. Tennessee vs. Green Bay at Cleveland at Cincinnati vs. Arizona	8,9,10,11,12,13	2023	896

RUN GAME UPGRADE

- Pittsburgh leads the NFL in rushes (184), rush yards (908) and 10+ yard rushes (27) since Week 9.
- The Steelers also rank in the top seven in the NFL since Week 9 in rush yards/ game (151.3, 2nd), longest rush (74t, 2nd), yards after contact/rush (3.94, 2nd), rushes/game (30.7, 4th), first downs by rush (45, 5th), yards/rush (4.9, t-4th), 10+ yard rush pct. (15.3, 6th) and rush TDs (7, t-7th).

RUSHING WEEKS 1-8 VS. WEEK 9-14

WEEKS 1-8		WEEKS 9-14	
	Rushing Stats		
23.4	Rushes/Game	30.7	
79.7	Rush Yards/Game	151.3	
3.4	Yards/Rush	4.9	
0.43	Rush TDs/Game	1.0	
5.14	1st Downs by Rush/Game	7.5	
22.0	First Down Rush Pct.	24.5	
2.28	10+ Yard Rushes/Game	4.50	
9.8	10+ Yard Rush Pct.	15.3	

 Pittsburgh has rushed 184 times since Week 9, which is the most in the League
 MOST RUSHING YARDS AFTER CONTACT/RUSH — SINCE WEEK 9 over the span.

MOST RUSHES - SINCE WEEK 9

RANK	TEAM	RUSHES
1.	Pittsburgh Steelers	184
2.	Cleveland Browns	180
3.	Chicago Bears	173
4.	Carolina Panthers	172
5.	Atlanta Falcons	170

 Pittsburgh has rushed for 908 yards since Week 9, which is the most in the
 MOST FIRST DOWNS BY RUSH — SINCE WEEK 9 League over the span.

MOST RUSHING YARDS - SINCE WEEK 9

RANK	TEAM	RUSH YDS
1.	Pittsburgh Steelers	908
2.	Baltimore Ravens	897
3.	San Francisco 49ers	747
4.	Detroit Lions	737
5.	Chicago Bears	732

· Pittsburgh has registered 27 runs of 10 yards or more since Week 9, which is the most in the League over the span.

MOST 10+ RUSHES - SINCE WEEK 9

RANK	TEAM	10+ RUSHES
1.	Pittsburgh Steelers	27
2.	San Francisco 49ers	24
3.	Chicago Bears	23
4.	Houston Texans	22
5.	Buffalo Bills	21

· Pittsburgh has averaged 4.9 yards/rush since Week 9, which is tied for the fourth-best in the League over the span.

MOST YARDS/RUSH - SINCE WEEK 9

RANK	TEAM	YDS/RUSH
1.	Baltimore Ravens	5.7
2.	Detroit Lions	5.3
3.	San Francisco 49ers	5.2
4.	Pittsburgh Steelers	4.9
	Washington Commanders	4.9

• Pittsburgh has averaged 151.3 yards rushing/game since Week 9, which is the second-best in the League over the span.

MOST RUSHING YARDS/GAME - SINCE WEEK 9

RANK	TEAM	RUSH YDS/GM
1.	Baltimore Ravens	179.4
2.	Pittsburgh Steelers	151.3
3.	San Francisco 49ers	149.4
4.	Detroit Lions	147.4
5.	Chicago Bears	146.4

• The Steelers have averaged 3.94 yards after contact/rush since Week 9, which is the second-best in the League over the span.

RANK	TEAM	RUSH YAC/GM
1.	Baltimore Ravens	4.19
2.	Pittsburgh Steelers	3.94
3.	Tennessee Titans	3.45
4.	Carolina Panthers	3.26
5.	New England Patriots	3.24

· Pittsburgh has recorded 45 first downs by rush since Week 9, which is tied for the fifth-most in the League over the span.

RANK	TEAM	1ST DOWNS
1.	Buffalo Bills	51
2.	Cleveland Browns	46
	San Francisco 49ers	46
	Carolina Panthers	46
5.	Pittsburgh Steelers	45
	Baltimore Ravens	45

• Pittsburgh has registered a run of 10 yards or more on 15.3% of its running plays since Week 9, which is the sixth-highest in the League over the span.

HIGHEST PCT. OF 10+ RUSHES - SINCE WEEK 9

RANK	TEAM	10+ RUSHES PCT.
1.	N.Y. Giants	19.0
2.	San Francisco 49ers	18.2
	Houston Texans	18.2
4.	Washington Commanders	16.5
5.	Arizona Cardinals	15.9
6.	Pittsburgh Steelers	15.3

· Pittsburgh has averaged 30.1 rushes/game since Week 9, which is the fourthbest in the League over the span.

MOST RUSHES/GAME - SINCE WEEK 9

RANK	TEAM	RUSH/GM
1.	Chicago Bears	34.6
2.	Atlanta Falcons	34.0
3.	Baltimore Ravens	31.4
4.	Pittsburgh Steelers	30.1
5.	Denver Broncos	30.6

ON THE ROAD, AGAIN

- Pittsburgh owns an overall road record of 221-217-2 (.505) since the 1970 AFL-NFL merger.
- · The Steelers are 212-204-2 (.510) in regular-season road games since the 1970 AFL-NFL merger.
- · Pittsburgh's 212 regular-season road victories are tied for the second-most in the NFL since the 1970 AFL-NFL merger.

MOST REGULAR-SEASON ROAD WINS - SINCE 1970

RANK	TEAM	WINS
1.	Dallas Cowboys	216
2.	Pittsburgh Steelers	212
	San Francisco 49ers	212
4.	New England Patriots	208
5.	Miami Dolphins	204

• Pittsburgh's .510 regular-season road winning percentage is the second-highest BEST REGULAR-SEASON HOME WIN PCT. VS. AFC - SINCE 1970 in the NFL since the 1970 AFL-NFL merger.

HIGHEST REGULAR-SEASON ROAD WINNING PCT. - SINCE 1970

RANK	TEAM	W	L	T	WIN PCT.
1.	Dallas Cowboys	216	203	0	.516
2.	Pittsburgh Steelers	212	204	2	.510
3.	San Francisco 49ers	212	207	1	.506
4.	New England Patriots	208	211	0	.496
5.	Miami Dolphins	204	216	1	.486

KINGS OF THE AFC

- Pittsburgh owns the NFL's best overall record vs. AFC opponents with a 417-272-2 (.605) mark since the 1970 AFL-NFL merger.
- The Steelers are 387-248-2 (.609) in regular-season games vs. AFC opponents since the 1970 AFL-NFL merger.
- · The Steelers' 387 regular-season victories against the AFC since the 1970 AFL-NFL merger are the most in the League.
- Pittsburgh is the only team with at least 370 regular-season victories against the AFC since the 1970 AFL-NFL merger.

MOST REGULAR-SEASON WINS VS. AFC - SINCE 1970

RANK	TEAM	WINS
1.	Pittsburgh Steelers	387
2.	New England Patriots	369
3.	Miami Dolphins	357
4.	Denver Broncos	352
5.	Kansas City Chiefs	332

• The Steelers' .609 regular-season winning percentage against the AFC since the 1970 AFL-NFL merger is the highest among AFC teams.

BEST REGULAR-SEASON WIN PCT. VS. AFC - SINCE 1970

RANK	TEAM	W	L	T	WIN PCT.
1.	Pittsburgh Steelers	387	248	2	.609
2.	New England Patriots	369	269	0	.578
3.	Miami Dolphins	357	276	2	.564
4.	Denver Broncos	352	275	4	.561
5.	Baltimore Ravens	184	151	0	.549

- Pittsburgh is 225-93 (.708) in regular-season home games against the AFC since the 1970 AFL-NFL merger.
- The Steelers' 225 regular-season home victories against the AFC since the 1970 AFL-NFL merger are the most among AFC teams.

MOST REGULAR-SEASON HOME WINS VS. AFC - SINCE 1970

RANK	TEAM	WINS
1.	Pittsburgh Steelers	225
2.	New England Patriots	213
3.	Miami Dolphins	208
	Denver Broncos	208
5.	Kansas City Chiefs	192

• Pittsburgh's .708 regular-season home winning percentage against the AFC • The Steelers last rallied from seven-point deficits at the end of the third quarter since the 1970 AFL-NFL merger is the highest among AFC teams.

RANK	TEAM	W	L	T	WIN PCT.
1.	Pittsburgh Steelers	225	93	0	.708
2.	New England Patriots	213	106	0	.668
	Denver Broncos	208	103	4	.668
4.	Miami Dolphins	208	108	1	.658
5.	Baltimore Ravens	110	58	0	.655

- · Pittsburgh is 162-155-2 (.511) in regular-season road games against the AFC since the 1970 AFL-NFL merger.
- The Steelers' 162 regular-season road victories against the AFC since the 1970 AFL-NFL merger are the most among AFC teams.

MOST REGULAR-SEASON ROAD WINS VS. AFC - SINCE 1970

RANK	TEAM	WINS
1.	Pittsburgh Steelers	162
2.	New England Patriots	156
3.	Indianapolis Colts	152
4.	Miami Dolphins	149
5.	Denver Broncos	144

 Pittsburgh's .511 regular-season road winning percentage against the AFC since the 1970 AFL-NFL merger is the highest among AFC teams.

BEST REGULAR-SEASON ROAD WIN PCT. VS. AFC - SINCE 1970

RANK	TEAM	W	L	T	WIN PCT.
1.	Pittsburgh Steelers	162	155	2	.511
2.	New England Patriots	156	163	0	.489
3.	Indianapolis Colts	152	170		.472
4.	Miami Dolphins	149	168	1	.470
5.	Denver Broncos	144	172	0	.456

FOURTH QUARTER IS WINNING TIME

- · The Steelers rallied from seven-point deficits at the end of the third quarter in back-to-back games (Week 5 vs. Baltimore and Week 7 at L.A. Rams) and a three-point deficit at the end of the third guarter (Week 9 vs. Tennessee).
- Pittsburgh outscored the Ravens, Rams, Titans, Green Bay and Cincinnati, 44-3. in the fourth quarter.
- · Pittsburgh has won four games when trailing at the end of the third guarter in 2023, which is the most in the NFL.

MOST VICTORIES WHEN TRAILING AFTER 3RD QUARTER - 2023

RANK	TEAM	WINS
1.	Pittsburgh Steelers	4
	N.Y. Jets	3
3.	Washington Commanders	2
	Las Vegas Raiders	2
	Atlanta Falcons	2
	Seattle Seahawks	2
	Denver Broncos	2
	Detroit Lions	2
	Philadelphia Eagles	2

- in back-to-back games in 2022 (Week 16 vs. Las Vegas Raiders and Week 17 at
- · The Steelers have won 15 games when trailing at the end of the third quarter since the start of the 2020 season, which is six more victories than any other team in the League and most in the NFL over the span.

MOST VICTORIES WHEN TRAILING AFTER 3RD QUARTER - SINCE 2020

RANK	TEAM	WINS
1.	Pittsburgh Steelers	15
2.	Kansas City Chiefs	9
3.	Minnesota Vikings	8
4.	L.A. Chargers	7
	Washington Commanders	7
	Tampa Bay Buccaneers	7
	Detroit Lions	7
	Philadelphia Eagles	7

• Pittsburgh's .397 winning percentage when trailing at the end of the third quarter is the highest in the NFL since the start of the 2020 season (min. 20 games).

BEST WIN PCT. WHEN TRAILING AFTER 3RD QUARTER - SINCE 2020 (MIN. 20)

RANK	TEAM	W	L	T	WIN PCT.
1.	Pittsburgh Steelers	15	23	1	.397
2.	Philadelphia Eagles	7	20	1	.268
3.	L.A. Chargers	7	21	0	.250
4.	Minnesota Vikings	8	25	0	.242
5.	Tampa Bay Buccaneers	7	22	0	.241

FOURTH QUARTER EXPLOSION

Pittsburgh has scored 461 points in the fourth quarter since the start of the 2020 season, which is the sixth-most in the NFL.

MOST FOURTH-QUARTER POINTS - SINCE 2020

RANK	TEAM	PTS
1.	Dallas Cowboys	517
2.	Buffalo Bills	505
3.	Tampa Bay Buccaneers	474
4.	Minnesota Vikings	470
5.	New Orleans Saints	467
6.	Pittsburgh Steelers	461

• The Steelers have allowed 315 points in the fourth quarter since the start of the 2020 season, which is the fewest in the NFL.

FEWEST FOURTH-QUARTER POINTS ALLOWED - SINCE 2020

RANK	TEAM	PTS
1.	Pittsburgh Steelers	315
2.	New England Patriots	320
3.	Tampa Bay Buccaneers	330
4.	San Francisco 49ers	342
5.	Dallas Cowboys	349

• Pittsburgh owns a 146-point scoring margin (461-315) in the fourth guarter since the start of the 2020 season, which is the second-best in the NFL.

LARGEST FOURTH-QUARTER SCORING MARGIN - SINCE 2020

RANK	TEAM	MARGIN
1.	Dallas Cowboys	+168
2.	Pittsburgh Steelers	+146
3.	Tampa Bay Buccaneers	+144
4.	Buffalo Bills	+123
5.	San Francisco 49ers	+98

DON'T LEAVE EARLY

- Pittsburgh has won seven of its nine games decided by one score (eight points or less) in 2023.
- The Steelers' seven victories in one-score games are tied for the most in the NFL in 2023.

MOST VICTORIES IN ONE-SCORE GAMES - 2023

RANK	TEAM	WINS
1.	Pittsburgh Steelers	7
	Philadelphia Eagles	7
3.	Minnesota Vikings	6
4.	Indianapolis Colts	
	Houston Texans	5
	Cleveland Browns	5

• The Steelers' .778 winning percentage in one-score games in 2023 is the secondhighest in the NFL (min. five games).

HIGHEST WIN PCT. IN ONE-SCORE GAMES - 2023 (MIN. 5)

RANK	TEAM	W	L	T	WIN PCT.
1.	Philadelphia Eagles	7	1	0	.875
2.	Pittsburgh Steelers	7	2	0	.778
3.	Indianapolis Colts		2	0	.714
	Cleveland Browns	5	2	0	.714
5.	Detroit Lions	4	2	0	.667

· The Steelers have played 21 games decided by one score (eight points or less) since the start of the 2022 season, which is tied for the third-most in the League.

MOST ONE-SCORE GAMES - SINCE 2022

RANK	TEAM	GAMES
1.	Minnesota Vikings	23
2.	Atlanta Falcons	22
3.	Pittsburgh Steelers	21
	Las Vegas Raiders	21
5.	Denver Broncos	20
	L.A. Chargers	20

- · The Steelers are 14-7 (.667) in one-score games since the start of the 2022
- · Pittsburgh's 14 victories in one-score games are tied for the second-most in the NFL since the start of the 2022 season.

MOST VICTORIES IN ONE-SCORE GAMES - SINCE 2022

RANK	TEAM	WINS
1.	Minnesota Vikings	17
2.	Pittsburgh Steelers	14
	Philadelphia Eagles	14
4.	Kansas City Chiefs	11
	N.Y. Giants	11

• The Steelers' .667 winning percentage in one-score games since the start of the 2022 is the third-highest in the NFL (min. 15 games).

HIGHEST WIN PCT. IN ONE-SCORE GAMES - SINCE 2022 (MIN. 15)

RANK	TEAM	W	L	T	WIN PCT.
1.	Philadelphia Eagles	14	2	0	.875
2.	Minnesota Vikings	17	6	0	.739
3.	Pittsburgh Steelers	14	7	0	.667
4.	N.Y. Giants	11	6	1	.639
5.	Kansas City Chiefs	11	7	0	.611

of the 2021 season.

MOST ONE-SCORE GAMES - SINCE 2021

RANK	TEAM	GAMES
1.	Minnesota Vikings	37
2.	Pittsburgh Steelers	32
3.	Atlanta Falcons	31
4.	Las Vegas Raiders	30
	Baltimore Ravens	30

- The Steelers own a 22-9-1 (.703) record in one-score games since the start of Pittsburgh's 74 one-score games are the most in the NFL since the start of the
- · Pittsburgh's 22 victories in one-score games are the second-most in the NFL since the start of the 2021 season.

MOST VICTORIES IN ONE-SCORE GAMES - SINCE 2021

RANK	TEAM	WINS
1.	Minnesota Vikings	23
2.	Pittsburgh Steelers	22
3.	Kansas City Chiefs	16
	Philadelphia Eagles	16
	Atlanta Falcons	16
	Baltimore Ravens	16

• The Steelers' .703 winning percentage in one-score games is the second-highest MOST VICTORIES IN ONE-SCORE GAMES – SINCE 2017 in the NFL since the start of the 2021 season (min. 20 games).

HIGHEST WIN PCT. IN ONE-SCORE GAMES - SINCE 2021 (MIN. 20)

RANK	TEAM	W	L	T	WIN PCT.
1.	Philadelphia Eagles	16	6	0	.727
2.	Pittsburgh Steelers	22	9	1	.703
3.	Tampa Bay Buccaneers	15	8	0	.652
4.	Minnesota Vikings	23	14	0	.622
5.	Kansas City Chiefs	16	10	0	.615

• Pittsburgh's 41 one-score games are tied for the third-most in the NFL since the start of the 2020 season.

MOST ONE-SCORE GAMES - SINCE 2020

RANK	TEAM	GAMES
1.	Minnesota Vikings	47
2.	L.A. Chargers	42
3.	Pittsburgh Steelers	41
	Atlanta Falcons	41
5.	Las Vegas Raiders	39

- The Steelers own a 29-11-1 (.720) record in one-score games since the start of the 2020 season.
- Pittsburgh's 29 victories in one-score games are tied for the most in the NFL since NINE-GAME WINNING STREAK IN GAMES DECIDED BY ONE SCORE the start of the 2020 season.

MOST VICTORIES IN ONE-SCORE GAMES - SINCE 2020

RANK	TEAM	WINS
1.	Pittsburgh Steelers	29
	Minnesota Vikings	29
3.	Kansas City Chiefs	24
4.	Tennessee Titans	21
5.	Las Vegas Raiders	20
	L.A. Chargers	20

• Pittsburgh's 32 one-score games are the second-most in the NFL since the start • The Steelers' .720 winning percentage in one-score games is the highest in the NFL since the start of the 2020 season (min. 25 games).

HIGHEST WIN PCT. IN ONE-SCORE GAMES - SINCE 2020 (MIN. 25)

RANK	TEAM	W	L	T	WIN PCT.
1.	Pittsburgh Steelers	29	11	1	.720
2.	Kansas City Chiefs	24	11	0	.686
3.	Philadelphia Eagles	19	11	1	.629
4.	Tampa Bay Buccaneers	18	11	0	.621
5.	Minnesota Vikings	29	18	0	.617

2017 season.

MOST ONE-SCORE GAMES - SINCE 2017

RANK	TEAM	GAMES
1.	Pittsburgh Steelers	74
2.	L.A. Chargers	68
	Seattle Seahawks	68
4.	Atlanta Falcons	66
	Minnesota Vikings	66

· Pittsburgh's 49 victories in one-score games are the most in the NFL since the start of the 2017 season.

RANK	TEAM	WINS
1.	Pittsburgh Steelers	49
2.	Minnesota Vikings	39
3.	Kansas City Chiefs	37
	Seattle Seahawks	37
5.	Philadelphia Eagles	35
	Green Bay Packers	35

· The Steelers' .676 winning percentage in one-score games is the highest in the NFL since the start of the 2017 season (min. 50 games).

HIGHEST WIN PCT. IN ONE-SCORE GAMES - SINCE 2017 (MIN. 50)

RANK	TEAM	W	L	T	WIN PCT.
1.	Pittsburgh Steelers	49	23	2	.676
2.	Miami Dolphins	33	19	0	.635
3.	Kansas City Chiefs	37	24	0	.607
4.	Green Bay Packers	35	23	1	.602
5.	Minnesota Vikings	39	26	1	.598

WE'RE GOING STREAKING

· Pittsburgh had a nine-game winning streak in games decided by one score (eight points or less) that ended in Week 11 at Cleveland (L, 13-10).

YEAR	WEEK	DATE	OPP.	RESULT
2023	10	11/12/2023	vs. Green Bay Packers	W, 23-19
2023	9	11/02/2023	vs. Tennessee Titans	W, 20-16
2023	7	10/22/2023	at L.A. Rams	W, 24-17
2023	5	10/08/2023	vs. Baltimore Ravens	W, 17-10
2023	3	09/24/2023	at Las Vegas Raiders	W, 23-18
2023	2	09/18/2023	vs. Cleveland Browns	W, 26-22
2022	17	01/01/2023	at Baltimore Ravens	W, 16-13
2022	16	12/24/2022	vs. Las Vegas Raiders	W, 13-10
2022	15	12/18/2022	at Carolina Panthers	W, 24-16

- The Steelers did not allow more than 22 points in any of the nine games.
- Pittsburgh's nine-game winning streak in games decided by one score (eight points or less) was the longest in the NFL when it ended.
- Pittsburgh's nine-game winning streak in games decided by one score (eight points or less) is the longest in franchise history.
- Four of the six longest winning streaks in games decided by one score (eight points or less) in franchise history have come under head coach Mike Tomlin.

LONGEST WIN STREAK IN ONE-SCORE GAMES - FRANCHISE HISTORY

RANK	YEAR(S)	START	END	STREAK
1.	2022-23	Week 15, 2022	Week 11, 2023	9
2.	1993-94	Week 10, 1993	Week 8, 1994	7
3.	2020	Week 2, 2020	Week 12, 2020	6
	2019	Week 6, 2019	Week 14, 2019	6
	2017	Week 6, 2017	Week 14, 2017	6
	2004-05	Week 1, 2004	Week 17, 2004	6

 Pittsburgh's nine-game winning streak in games decided by one score (eight points or less) is tied for the 10th-longest since the 1970 AFL-NFL merger.

LONGEST WIN STREAK IN ONE-SCORE GAMES - SINCE 1970

RANK	TEAM	START	END	STREAK
1.	Indianapolis Colts	W5, 2008	W15, 2009	15
2.	Indianapolis Colts	W9, 2004	W10, 2006	14
3.	Buffalo Bills	W3, 1995	W8, 1996	12
	Miami Dolphins	W3, 2016	W7, 2017	12
5.	Minnesota Vikings	W3, 2022	W16, 2022	11
	New England Patriots	W5, 2003	W14, 2004	11
7.	Cleveland Browns	W12, 1971	W4, 1973	10
	Seattle Seahawks	W13, 1983	W6, 1985	10
	Arizona Cardinals	W6, 1975	W10, 1976	10
10.	Pittsburgh Steelers	W15, 2022	W11, 2023	9
	10 other teams			9

HALFTIME GOT YOU DOWN

 Pittsburgh has won 13 games when trailing at halftime since the start of the 2020 season, which is tied for the most in the NFL over the span.

MOST VICTORIES WHEN TRAILING AT HALF - SINCE 2020

RANK	TEAM	WINS
1.	Pittsburgh Steelers	13
	Kansas City Chiefs	13
3.	Tampa Bay Buccaneers	10
4.	Philadelphia Eagles	9
	Dallas Cowboys	9

 Pittsburgh has won four games in which it trailed by 10 or more points at halftime since the start of the 2020 season, which is the most in the League.

MOST VICTORIES WHEN TRAILING BY 10+ PTS AT HALF - SINCE 2020

RANK	TEAM	WINS
1.	Pittsburgh Steelers	4
2.	Tampa Bay Buccaneers	3
	Minnesota Vikings	3
	Cincinnati Bengals	3
	N.Y. Giants	3

Pittsburgh's .286 winning percentage in games in which it trailed by 10 or more
points at halftime is the highest in the NFL since the start of the 2020 season
(min. 10 games).

BEST WIN PCT. WHEN TRAILING BY 10+ POINTS AT HALF - SINCE 2020 (MIN. 10)

RANK	TEAM	W	L	T	WIN PCT.
1.	Pittsburgh Steelers	4	10	0	.286
2.	Tampa Bay Buccaneers	3	8	0	.273
3.	Arizona Cardinals	2	8	0	.200
	Minnesota Vikings	3	12	0	.200
5.	Cincinnati Bengals	3	13	0	.188

 Pittsburgh has won six games in which it trailed by 10 or more points in the second half since the start of the 2020 season, which is the third-most in the League.

MOST VICTORIES WHEN TRAILING BY 10+ PTS IN SECOND HALF - SINCE 2020

RANK	TEAM	WINS
1.	Minnesota Vikings	7
	Tampa Bay Buccaneers	7
3.	Pittsburgh Steelers	6
4.	N.Y. Giants	5
5.	Five different teams tied with	4

 Pittsburgh's .240 winning percentage in games in which it trailed by 10 or more points in the second half is the fourth-highest in the NFL since the start of the 2020 season (min. 10 games).

BEST WIN PCT. WHEN TRAILING BY 10+ POINTS IN SECOND HALF - SINCE 2020 (MIN. 10)

RANK	TEAM	W	L	T	WIN PCT.
1.	Kansas City Chiefs	4	7	0	.364
2.	Tampa Bay Buccaneers	7	18	0	.280
	Minnesota Vikings	7	18	0	.280
4.	Pittsburgh Steelers	6	19	0	.240
5.	Baltimore Ravens	3	10	0	.231

 The Steelers have won eight games in which they trailed by 10 or more points since the start of the 2020 season, which is tied for the fourth-most in the NFL over the span.

MOST VICTORIES WHEN TRAILING BY 10+ POINTS - SINCE 2020

RANK	TEAM	WINS
1.	Philadelphia Eagles	10
2.	Tampa Bay Buccaneers	9
	Minnesota Vikings	9
4.	Pittsburgh Steelers	8
	Kansas City Chiefs	8

STEELERS SCHEDULE

Pittsburgh is 376-291-6 (.563) in regular-season games against the opponents on its 2023 schedule.

STEFLERS VS. 2023 REGULAR-SEASON FOES

TEAM	RECORD	LAST TIME	DATE
San Francisco 49ers	10-13	L, 7-30	09/10/2023
Cleveland Browns	79-62-1	L, 10-13	11/19/2023
Las Vegas Raiders	12-14	W, 23-18	09/24/2023
Houston Texans	5-3	L, 6-30	10/01/2023
Baltimore Ravens	31-24	W, 17-10	10/08/2023
L.A. Rams	10-15-2	W, 24-17	10/22/2023
Jacksonville Jaguars	13-13	L, 10-20	10/29/2020
Tennessee Titans	46-31	W, 20-16	11/02/2023
Green Bay Packers	17-19	W, 23-19	11/12/2023
Cincinnati Bengals	67-39	W, 16-10	11/26/2023
Arizona Cardinals	34-24-3	L, 10-24	12/03/2023
New England Patriots	15-15	L, 18-21	12/07/2023
Indianapolis Colts	28-9	W, 24-17	11/28/2022
Seattle Seahawks	9-10	W, 23-20	10/17/2021
Total	376-291-6	L, 18-21 (vs. NE)	12/07/2023

LONGEST TENURED STEELERS

 There are currently three Steelers who have played at least 100 regular-season games for the franchise. DT Cameron Heyward leads the roster 190 regularseason games played and K Chris Boswell is next with 129 regular seasongames played in a Steelers uniform. LB T.J. Watt played in his 100th regularseason game in Week 14 vs. New England.

POS.	PLAYER	GP WITH STEELERS
DT	Cameron Heyward	190
K	Chris Boswell	129
LB OT	T.J. Watt	100
OT	Chukwuma Okorafor	75

INSIDE THE NFL SCHEDULE

- Pittsburgh (Weeks 8-10) is one of 11 teams that will have a three-game home stand at some point during the 2023 season: Baltimore (Weeks 9-11), Cleveland (Weeks 3-6), Dallas (Weeks 12-14), Houston (Weeks 11-13), Las Vegas (Weeks 12-15), L.A. Rams (Weeks 5-7), Miami (Weeks 14-16), New Orleans (Weeks 13-15), N.Y. Jets (Weeks 12-14) and San Francisco (Weeks 3-5).
- The Steelers are one of four teams that start the season with back-to-back home games: Atlanta, Denver and New England.
- Pittsburgh is one of four teams that finish the season with back-to-back road games: Atlanta, L.A. Rams and N.Y. Jets.

BREAKING DOWN THE STEELERS ROSTER

- There are 25 offensive players, 25 defensive players and three specialists.
- Of the 53 players on the roster, 21 of them (39.6 pct.) were drafted by the Steelers.
- Pittsburgh also has two undrafted college free agents on the roster that began their NFL careers with the Steelers, bringing the total to 23 of the 53 players (43.4 pct.) that began their NFL careers with Pittsburgh.
- Of the 53 players, 13 of them (24.5 pct.) were not selected in the NFL draft.
- A total of 25 of the 53 players (47.2 pct.) are in their third NFL season or less.
- A total of 50 of the 53 players (94.3 pct.) are 30 years old or younger.

BY DRAF	T ROUND	BY EXPE	RIENCE	BY AGE	
Round	No.	Years	No.	Age	No.
1st	8	Rookie - 1	9	21-24	15
2nd or 3rd	17	2-3	15	25-28	25
4th or 5th	10	4-5	9	29-32	11
6th or 7th	6	6-9	17	33+	2
Undrafted	12	10+	3		

STEELERS 2023 TEAM CAPTAINS

- The Steelers selected four players to serve as team captains for the 2023 season determined by a vote of their teammates.
- · QB Kenny Pickett was selected to serve as offensive captain, DT Cameron **Heyward** and LB **T.J. Watt** were picked to serve as defensive captains and S Miles Killebrew was chosen to serve as the special teams captain.
- Heyward was selected as a captain for the ninth consecutive year (2015-23).
- Only three players in franchise history have been selected captain more than Heyward -- Ben Roethlisberger (13), Sam Davis (11) and Andy Russell (10),
- Watt was named captain for the third time in his career (2020, 2022-23).
- Killebrew was named captain for the second time (2022-23).

OWNERSHIP OF 90+ YEARS

· The Steelers are one of only three current NFL franchises that have been owned by the same individual family for over 90 years.

OWNERSHIP	TEAM	YEARS
Halas Family	Chicago Bears	102
Bidwill Family	Arizona Cardinals	91
Rooney Family	Pittsburgh Steelers	90
Hunt Family	Kansas City Chiefs	64
Adams Family	Tennessee Titans	64

CLOCK TURNS TO DECEMBER

- Pittsburgh owns the NFL's third-best record in the month of December with a 122-83 (.595) mark since the 1970 AFL-NFL merger.
- The Steelers have been undefeated in December six times (1972, 1976, 1978, 2004, 2014 and 2016)
- Pittsburgh's 122 victories in the month of December are the third-most since the 1970 AFL-NFL merger.

MOST DECEMBER VICTORIES - SINCE 1970

RANK	TEAM	VICTORIES
1.	Green Bay Packers	128
2.	San Francisco 49ers	125
3.	Pittsburgh Steelers	122
4.	New England Patriots	118
5.	Miami Dolphins	116

The Steelers' .598 winning percentage in the month of December is the thirdhighest since the 1970 AFL-NFL merger.

HIGHEST DECEMBER WIN PCT. - SINCE 1970

RANK	TEAM	W	L	T	WIN PCT.
1.	Green Bay Packers	128	72	2	.639
2.	San Francisco 49ers	125	82	0	.604
3.	Pittsburgh Steelers	122	83	0	.595
4.	Baltimore Ravens	67	47	0	.588
5.	New England Patriots	118	85	0	.581

- Pittsburgh is 76-32 (.704) in December home games since the 1970 AFL-NFL merger.
- · The Steelers' 76 home victories in the month of December are the second-most since the 1970 AFL-NFL merger.

MOST DECEMBER HOME VICTORIES - SINCE 1970

RANK	TEAM	VICTORIES
1.	Miami Dolphins	80
2.	Pittsburgh Steelers	76
3.	San Francisco 49ers	74
4.	Kansas City Chiefs	71
5.	Green Bay Packers	70
	Cincinnati Bengals	70

• Pittsburgh's .704 home winning percentage in the month of December is the • Pittsburgh's .611 winning percentage in the month of December since 2007 is fourth-highest since the 1970 AFL-NFL merger.

HIGHEST DECEMBER HOME WIN PCT. - SINCE 1970

RANK	TEAM	W	L	T	WIN PCT.
1.	Green Bay Packers	70	21	0	.769
2.	Baltimore Ravens	47	17	0	.734
3.	Kansas City Chiefs	71	28	1	.715
4.	Pittsburgh Steelers	76	32	0	.704
5.	San Francisco 49ers	74	32	0	.698

- Pittsburgh is 46-51 (.474) in December road games since the 1970 AFL-NFL Pittsburgh owns a 15-15 (.500) road record in the month of December since
- most since the 1970 AFL-NFL merger.

MOST DECEMBER ROAD VICTORIES - SINCE 1970

RANK	TEAM	VICTORIES
1.	Green Bay Packers	58
2.	Washington Commanders	57
3.	Dallas Cowboys	56
4.	New England Patriots	55
5.	San Francisco 49ers	51
	Philadelphia Eagles	51
7.	Buffalo Bills	47
	Indianapolis Colts	47
	New Orleans Saints	47
10.	Pittsburgh Steelers	46
	L.A. Rams	46
	N.Y. Giants	46

ninth-highest since the 1970 AFL-NFL merger.

HIGHEST DECEMBER ROAD WIN PCT. - SINCE 1970

RANK	TEAM	W	L	T	WIN PCT.
1.	Washington Commanders	57	46	1	.553
2.	Green Bay Packers	58	51	2	.532
3.	Dallas Cowboys	56	51	0	.523
4.	San Francisco 49ers	51	50	0	.505
	Philadelphia Eagles	51	50	0	.505
6.	New England Patriots	55	55	0	.500
	Carolina Panthers	29	29	0	.500
8.	New Orleans Saints	47	48	0	.495
9.	Pittsburgh Steelers	46	51	0	.474
10.	N.Y. Giants	46	54	0	.460

- Pittsburgh owns a 44-28 (.611) record in the month of December since 2007.
- The Steelers' 44 victories in the month of December since 2007 are the fourthmost in the NFL over the span.

MOST DECEMBER VICTORIES - SINCE 2007

RANK	TEAM	WINS
1.	New England Patriots	50
2.	Green Bay Packers	49
3.	L.A. Chargers	45
4.	Pittsburgh Steelers	44
5.	Philadelphia Eagles	43
	Indianapolis Colts	43

the fifth-highest in the NFL over the span.

BEST DECEMBER WIN PCT. - SINCE 2007

RANK	TEAM	W	L	T	WIN PCT.
1.	Green Bay Packers	49	18	0	.731
2.	New England Patriots	50	21	0	.704
3.	L.A. Chargers	45	27	0	.625
4.	Indianapolis Colts	43	27	0	.614
5.	Pittsburgh Steelers	44	28	0	.611

- The Steelers' 46 road victories in the month of December are tied for the 10th• The Steelers' .500 road winning percentage in the month of December since 2007 is tied for the eighth-highest in the NFL over the span.

BEST DECEMBER ROAD WIN PCT. - SINCE 2007

RANK	TEAM	W	L	T	WIN PCT.
1.	New England Patriots	25	11	0	.694
2.	L.A. Chargers	22	12	0	.647
3.	New Orleans Saints	21	12	0	.636
4.	Green Bay Packers	19	13	0	.594
5.	Philadelphia Eagles	22	16	0	.579
	Dallas Cowboys	22	16	0	.579
7.	Indianapolis Colts	21	19	0	.525
8.	Pittsburgh Steelers	15	15	0	.500
	Seattle Seahawks	15	15	0	.500
	Atlanta Falcons	19	19	0	.500

- · Pittsburgh owns a 29-13 (.690) home record in the month of December since
- Pittsburgh's .474 road winning percentage in the month of December is the The Steelers' 29 home victories in the month of December since 2007 are the second-most in the NFL over the span.

MOST DECEMBER HOME VICTORIES - SINCE 2007

RANK	TEAM	WINS
1.	Green Bay Packers	30
2.	Pittsburgh Steelers	29
3.	Baltimore Ravens	28
4.	Seattle Seahawks	26
5.	New England Patriots	25
	San Francisco 49ers	25

· Pittsburgh's .690 home winning percentage in the month of December since 2007 is the sixth-highest in the NFL over the span.

BEST DECEMBER HOME WIN PCT. - SINCE 2007

RANK	TEAM	W	L	T	WIN PCT.
1.	Green Bay Packers	30	5	0	.857
2.	San Francisco 49ers	25	8	0	.758
3.	Indianapolis Colts	22	8	0	.733
4.	Baltimore Ravens	28	11	0	.718
5.	New England Patriots	25	10	0	.714
6.	Pittsburgh Steelers	29	13	0	.690

GAME NOTES Steelers

THE STANDARD IS THE STANDARD

 Pittsburgh has recorded 19 consecutive seasons with a .500 record or better, which is the longest active streak in the NFL and the longest streak in team history (previous record was 13. 1972-1984).

MOST ACTIVE CONSECUTIVE NON-LOSING SEASONS

RANK	TEAM	SEASONS	YEARS
1.	Pittsburgh Steelers	19	2004-22
2.	Kansas City Chiefs	10	2013-22
3.	Buffalo Bills	4	2019-22

MOST CONSECUTIVE NON-LOSING SEASONS - SINCE 1970

RANK	TEAM	SEASONS	YEARS
1.	Dallas Cowboys	21	1965-85
2.	Pittsburgh Steelers	19	2004-22
	New England Patriots	19	2001-19
4.	San Francisco 49ers	16	1983-98
	Dallas Cowboys	16	1970-85
6.	Miami Dolphins	15	1989-2003
7.	Pittsburgh Steelers	13	1972-84
	Green Bay Packers	13	1992-2004

ALL-TIME WINNING SEASONS

 Pittsburgh has a League-best 39 seasons since the 1970 AFL-NFL merger in which the team has finished above .500. The Steelers also have 19 consecutive winning seasons from 2004-22, the second longest streak in NFL history.

MOST WINNING SEASONS - SINCE 1970

RANK	TEAM	SEASONS
1.	Pittsburgh Steelers	39
2.	Dallas Cowboys	36
2.	New England Patriots	35
4.	Miami Dolphins	34
5.	Minnesota Vikings	32

OUT OF THE BLOCKS

- Pittsburgh LB Alex Highsmith's interception return for TD in Week 2 vs. Cleveland came nine seconds into the game. It was the fastest TD to open a game for the Steelers since the 1970 AFL-NFL merger.
- The previous franchise record was 12 seconds, and it came on Jan. 9, 1983 vs.
 San Diego (AFC Wildcard, Guy Ruff recovered a fumble on the opening kickoff).

FASTEST STEELERS OPENING TD - SINCE 1970 (REG & POST)

DATE	PLAYER	TIME	SCORE
09/18/2023	Alex Highsmith vs. Cleveland	0:11	30-yd Interception TD
01/09/1983	Guy Ruff vs. San Diego	0:12	0-yd Fumble Return TD
09/19/2010	Antonio Brown at Tennessee	0:14	89-yd Kick Return TD
11/17/2002	Hines Ward at Tennessee	0:15	72-yd Passing TD
12/23/2001	Jason Gildon vs. Detroit	0:27	27-yd Fumble Return TD
10/28/1984	Dwayne Woodruff vs. Atlanta	0:33	65-yd Fumble Return TD
12/20/2009	Mike Wallace vs. Green Bay	0:42	60-yd Passing TD
11/18/2012	Byron Leftwich vs. Baltimore	0:43	31-yd Rushing TD
01/02/2011	Mike Wallace at Cleveland	0:43	56-yd Passing TD
09/14/2003	Chad Scott at Kansas City	0:48	26-yd Interception TD
11/01/2020	Robert Spillane at Baltimore	0:54	33-yd Interception TD
09/08/1996	Rod Woodson vs. Baltimore	0:54	43-yd Interception TD

 Pittsburgh LB Alex Highsmith picked off Deshaun Watson on the Browns' first offensive play of the game and returned 30 yards for a TD. It marked the first interception return for TD since Week 1 of 2022 (Minkah Fitzpatrick at Cincinnati) and first interception return for TD by a linebacker since Week 8 of 2020 (Robert Spillane at Baltimore).

- Pittsburgh LB Alex Highsmith picked off Deshaun Watson on the Browns' first offensive play of the game and returned 30 yards for a TD. It marked the first interception return for TD at home since Week 12 of 2020 (Joe Haden vs. Baltimore) and first interception return for TD at home by a linebacker since Week 14 of 2010 (LaMarr Woodley vs. Cincinnati).
- Alex Highsmith is the first Steeler to record an interception on the first play from scrimmage in a game since William Gay in 2014, who picked off the Titans' Zach Mettenberger.
- · Since 1994, Highsmith and Gay are the only Steelers to do it.

RENEGADES

- In their victory in Week 2, Steelers LBs Alex Highsmith and T.J. Watt both recorded a sack and defensive TD.
- Highsmith and Watt became the first pair of teammates to each post a sack and TD in the same game since 1982, when the sack became an official statistic.
- Pittsburgh became the first team to record at least 6.0 sacks, four takeaways and two defensive TDs in the same game since New England in Week 2 of the 2019 season.

CIRCLE THE WAGONS

- Pittsburgh lost in Week 4 at Houston, 30-6. The Steelers have remarkable success of rebounding following losses of 20+ points.
- Pittsburgh was on the wrong side of a 30-7 defeat in Week 1 vs. San Francisco, but rebounded with a 26-22 victory in Week 2 vs. Cleveland.
- Pittsburgh owns a 12-2 record in games following losses of 20+ points since 2007, when Mike Tomlin took the reigns as head coach of the Steelers.
- Pittsburgh's .857 winning percentage in games following losses of 20+ points is the highest in the NFL since 2007.

BEST RECORDS AFTER 20+ POINT LOSS - SINCE 2007 (MIN. 10)

RANK	TEAM	W	L	T	WIN PCT.
1.	Pittsburgh Steelers	12	2	0	.857
2.	L.A. Chargers	7	3	0	.700
	New Orleans Saints	7	3	0	.700
4.	Green Bay Packers	8	4	0	.667
5.	Dallas Cowboys	12	7	0	.632

 Pittsburgh has won six straight games following a loss of 20+ points, including 12 of its last 14 such outings.

GAME-BY-GAME AFTER 20+ POINT LOSS - SINCE 2007

20+ DEFEATS			NEXT GAME			
Date	Орр.	Result	Date	Орр.	Result	
10/01/2023	at Texans	L, 6-30	10/08/2023	vs. Ravens	W, 17-10	
09/10/2023	vs. 49ers	L, 7-30	09/18/2023	vs. Browns	W, 26-22	
10/30/2022	at Eagles	L, 13-35	11/13/2022	vs. Saints	W, 20-10	
10/09/2022	at Bills	L, 3-38	10/16/2022	vs. Buccaneers	W, 20-18	
12/26/2021	at Chiefs	L, 10-36	01/03/2022	vs. Browns	W, 26-14	
11/28/2021	at Bengals	L, 10-41	12/05/2021	vs. Ravens	W, 20-19	
09/08/2019	at Patriots	L, 3-33	09/15/2019	vs. Seahawks	L, 26-28	
10/08/2017	vs. Jaguars	L, 9-30	10/15/2017	at Chiefs	W, 19-13	
09/25/2016	at Eagles	L, 3-34	10/02/2016	vs. Chiefs	W, 43-14	
10/12/2014	at Browns	L, 10-31	10/20/2014	vs. Texans	W, 30-23	
09/11/2014	at Ravens	L, 6-26	09/21/2014	at Panthers	W, 37-19	
11/03/2013	at Patriots	L, 31-55	11/10/2013	vs. Bills	W, 23-10	
09/11/2011	at Ravens	L, 7-35	09/18/2011	vs. Seahawks	W, 24-0	
12/09/2007	at Patriots	L, 13-34	12/16/2007	vs. Jaguars	L, 22-29	

- The Steelers are 10-2 (.833) in home games following a loss of 20+ points.
- Pittsburgh's .833 home winning percentage in games following losses of 20+ points is the highest in the NFL since 2007 (min. 10 games).

Steelers Steelers

BEST HOME RECORDS AFTER 20+ POINT LOSS - SINCE 2007 (MIN. 10)

GAME NOTES

RANK	TEAM	W	L	T	WIN PCT.
1.	Pittsburgh Steelers	10	2	0	.833
2.	Baltimore Ravens	7	4	0	.636
3.	Cincinnati Bengals	7	4	1	.625
	Carolina Panthers	10	6	0	.625
5.	Arizona Cardinals	11	7	0	.611

- Pittsburgh owns a 43-11 record in games following losses of 20+ points since the 1970 AFL-NFL merger.
- Pittsburgh's .796 winning percentage in games following losses of 20+ points is the highest in the NFL since the 1970 AFL-NFL merger (min. 50 games).

BEST RECORDS AFTER 20+ POINT LOSS - SINCE 1970 (MIN. 50)

RANK	TEAM	W	L	T	WIN PCT.
1.	Pittsburgh Steelers	43	11	0	.796
2.	Denver Broncos	36	27	0	.571
	Dallas Cowboys	32	24	0	.571
4.	Kansas City Chiefs	34	29	0	.540
5.	Seattle Seahawks	34	34	0	.500

- Pittsburgh owns a 33-7 home record in games following losses of 20+ points since the 1970 AFL-NFL merger.
- Pittsburgh's .825 home winning percentage in games following losses of 20+ points is the highest in the NFL since the 1970 AFL-NFL merger (min. 25 games).

BEST HOME RECORDS AFTER 20+ POINT LOSS - SINCE 1970 (MIN. 25)

RANK	TEAM	W	L	T	WIN PCT.	ı
1.	Pittsburgh Steelers	33	7	0	.825	1
2.	Denver Broncos	25	14	0	.641	1
3.	Kansas City Chiefs	24	15	0	.615	1
4.	Dallas Cowboys	18	12	0	.600	1
5.	Buffalo Bills	24	16	1	.598]

 Pittsburgh has only suffered 14 defeats of 20+ points since 2007, when Mike Tomlin took the reigns as head coach of the Steelers, which is the fifth-fewest in the NFL.

FEWEST 20+ POINT LOSSES - SINCE 2007

RANK	TEAM	GAMES
1.	L.A. Chargers	10
	New Orleans Saints	10
3.	New England Patriots	12
	Green Bay Packers	12
5.	Pittsburgh Steelers	14

- Pittsburgh owns a 8-1 record in games following losses of 23+ points since 2007, when Mike Tomlin took the reigns as head coach of the Steelers.
- Pittsburgh's .889 winning percentage in games following losses of 23+ points is the highest in the NFL since 2007.

BEST RECORDS AFTER 23+ POINT LOSS - SINCE 2007

RANK	TEAM	W	L	T	WIN PCT.
1.	Pittsburgh Steelers	8	1	0	.889
2.	Green Bay Packers	6	2	0	.750
3.	L.A. Chargers	7	3	0	.700
	Arizona Cardinals	14	6	0	.700
5.	Philadelphia Eagles	7	4	0	.636
	Dallas Cowboys	7	4	0	.636

 Pittsburgh has won five straight games following a loss of 23+ points, including 11 of its last 12 such outings.

GAME-BY-GAME AFTER 20+ POINT LOSS - SINCE 2007

23+ DEFI	EATS		NEXT GAME			
Date	Opp.	Result	Date	Орр.	Result	
10/01/2023	at Texans	L, 6-30	10/08/2023	vs. Ravens	W, 17-10	
09/10/2023	vs. 49ers	L, 7-30	09/18/2023	vs. Browns	W, 26-22	
10/09/2022	at Bills	L, 3-38	10/16/2022	vs. Buccaneers	W, 20-18	
12/26/2021	at Chiefs	L, 10-36	01/03/2022	vs. Browns	W, 26-14	
11/28/2021	at Bengals	L, 10-41	12/05/2021	vs. Ravens	W, 20-19	
09/08/2019	at Patriots	L, 3-33	09/15/2019	vs. Seahawks	L, 26-28	
09/25/2016	at Eagles	L, 3-34	10/02/2016	vs. Chiefs	W, 43-14	
11/03/2013	at Patriots	L, 31-55	11/10/2013	vs. Bills	W, 23-10	
09/11/2011	at Ravens	L, 7-35	09/18/2011	vs. Seahawks	W, 24-0	

- The Steelers are 8-1 in home games following a loss of 23+ points.
- Pittsburgh's .889 home winning percentage in games following losses of 20+ points is the highest in the NFL since 2007 (min. eight games).

BEST HOME RECORDS AFTER 23+ POINT LOSS - SINCE 2007 (MIN. 8)

RANK	TEAM	W	L	T	WIN PCT.
1.	Pittsburgh Steelers	8	1	0	.889
2.	Cincinnati Bengals	7	2	1	.750
3.	Carolina Panthers	7	3	0	.700
4.	Arizona Cardinals	8	5	0	.615
5.	Cleveland Browns	6	4	0	.600
	Tennessee Titans	9	6	0	.600

- Pittsburgh owns a 26-8 record in games following losses of 23+ points since the 1970 AFL-NFL merger.
- Pittsburgh's .765 winning percentage in games following losses of 23+ points is the highest in the NFL since the 1970 AFL-NFL merger (min. 25 games).

BEST RECORDS AFTER 23+ POINT LOSS - SINCE 1970 (MIN. 25)

RANK	TEAM	W	L	T	WIN PCT.
1.	Pittsburgh Steelers	26	8	0	.765
2.	Denver Broncos	29	19	0	.604
3.	Dallas Cowboys	20	18	0	.526
4.	Kansas City Chiefs	21	19	0	.525
5.	L.A. Chargers	26	27	1	.491

- Pittsburgh owns a 20-6 home record in games following losses of 23+ points since the 1970 AFL-NFL merger.
- Pittsburgh's .769 home winning percentage in games following losses of 23+ points is the highest in the NFL since the 1970 AFL-NFL merger (min. 25 games).

BEST HOME RECORDS AFTER 23+ POINT LOSS - SINCE 1970 (MIN. 25)

RANK	TEAM	W	L	T	WIN PCT.
1.	Pittsburgh Steelers	20	6	0	.769
2.	Denver Broncos	20	9	0	.690
3.	Chicago Bears	17	14	0	.548
4.	Tennessee Titans	22	19	0	.537
5.	Detroit Lions	20	18	1	.526

 Pittsburgh has only suffered nine defeats of 23+ points since 2007, when Mike Tomlin took the reigns as head coach of the Steelers, which is the fifth-fewest in the NFL.

FEWEST 23+ POINT LOSSES - SINCE 2007

RANK	TEAM	GAMES
1.	New Orleans Saints	7
2.	New England Patriots	8
	Baltimore Ravens	8
	Green Bay Packers	8
5.	Pittsburgh Steelers	9

- Pittsburgh's Week 5 game vs. Baltimore marked the fourth time since 2007, when Mike Tomlin took the reigns as head coach of the Steelers, that Pittsburgh, coming off a loss of 20+ points, played a team coming off a victory of 20+ points.
- The Steelers and head coach Mike Tomlin have won three of the four previous games when coming off a loss of 20+ points against a team coming off a victory of 20+ points.

GAME-BY-GAME AFTER OPPONENT 20+ POINT VICTORY, STEELERS 20+ POINT LOSS - SINCE 2007

OPP. PREVIOUS GAME		NEXT GAME			
Date	Opp.	Result	Date	Орр.	Result
10/01/2023	BLT vs. CLE	W, 28-4	10/08/2023	vs. Ravens	W, 17-10
09/10/2023	CLE vs. CIN	W, 24-3	09/18/2023	vs. Browns	W, 26-22
09/25/2016	KC vs. NYJ	W, 24-3	10/02/2016	vs. Chiefs	W, 43-14
12/09/2007	JAX vs. CAR	W, 37-6	12/16/2007	vs. Jaguars	L, 22-29

- Pittsburgh's Week 5 game vs. Baltimore marked the sixth time in franchise history that the Steelers, coming off a loss of 20+ points, played a team coming off a victory of 20+ points.
- Pittsburgh owns a 5-1 record in games coming off a loss of 20+ points vs. an opponent coming off a victory of 20+ points since the 1970 AFL-NFL merger.
- The Steelers' .833 winning percentage in games coming off a loss of 20+ points vs. an opponent coming off a victory of 20+ points is the highest in the NFL since the 1970 AFL-NFL merger (min. five games).

STEELERS DEFENSE BREAKS THE BROWNS

 Pittsburgh registered 6.0 sacks, four forced fumbles, three opponent fumbles recovered, an interception return TD and fumble return TD. The last NFL team to do all of that in one game was the Browns in a 51-0 win on September 10, 1989 - against the Steelers.

SLAM THE RUN

- The Steelers' run defense has rebounded from a difficult start to the 2023 season.
- DT Cameron Heyward returned to the lineup in Week 9 vs. Tennessee. He was
 placed on the Reserve/Injured List following Week 1 vs. San Francisco.

RUSHING WEEKS 1-8 VS. WEEK 9-14

WEEKS 1-8 (NFL)	WEEKS	9-14	(NFL RANK)	
	Rushin	g Stats		
137.1 (27th)	Rush Yar	ds/Game		95.5 (7th)
4.5 (27th)	Yards	/Rush		3.8 (t-6th)
62.9 (t-14th)	Def. Rush Success Pct.			71.6% (1st)
0.57 (t-6th)	Rush TC	s/Game		0.67 (9th)
7.0 (17th)	1st Downs by	/ Rush/Game		4.3 (5th)
23.1 (16th)	First Down	Rush Pct.		17.1% (1st)
3.3 (t-20th)	10+ Yard R	ushes/Game		1.8 (t-5th)
10.8 (18th)	10+ Yard	Rush Pct.		7.2 (3rd)
1.49 (22nd)	Yards Before	Contact/Rush		0.51 (1st)

Pittsburgh held Cincinnati to only 12 yards rushing in the first half in Week 12

 the fewest yards rushing in a first half by the Bengals since Week 8 of 2021
 at N.Y. Jets (11 yards).

- Pittsburgh did not allow Cincinnati a single rushing first down. The Steelers have not held an opponent without a first down by rush since since Week 15 of 2022 at Carolina
- Pittsburgh limited the Bengals to just 25 yards rushing on 11 carries (2.3 avg.).
 The 25 yards rushing for Cincinnati was its fewest in a game since Week 16 of 2012 at Pittsburgh (14 yards rushing). The 25 yards rushing for the Bengals was tied for their third-fewest in franchise history (dating back to 1970).

FEWEST RUSH YARDS BY CINCINNATI IN FRANCHISE HISTORY

RANK	OPP. (DATE)	RUSH YDS
1.	at Baltimore (09/24/2000)	4
2.	at Pittsburgh (12/23/2012)	14
3.	vs. Pittsburgh (11/26/2023)	25
	vs. San Francisco (09/15/2019)	25
5.	at Pittsburgh (09/26/1971)	28
	vs. Green Bay (09/20/1998)	28
	at Buffalo (11/04/2007)	28

NO FIRST DOWN FOR YOU

 Since the start of the 2019 season, Pittsburgh has allowed 19.0 first downs/ game, which is the fourth-fewest in the NFL over that span.

FEWEST FIRST DOWNS/GAME - SINCE 2019

RANK	TEAM	IST/GAME
1.	San Francisco 49ers	18.3
2.	New England Patriots	18.4
3.	New Orleans Saints	18.9
4.	Pittsburgh Steelers	19.0
5.	Buffalo Bills	19.1

Since the start of the 2019 season, Pittsburgh has allowed 5.2 yards/play, which
is tied for the fifth-fewest in the NFL over that span.

FEWEST YARDS/PLAY - SINCE 2019

RANK	TEAM	YDS/PLAY
1.	San Francisco 49ers	4.9
2.	Buffalo Bills	5.1
	New Orleans Saints	5.1
	New England Patriots	5.1
5.	Pittsburgh Steelers	5.2
	Four other teams tied with	5.2

KEEPING THE POINTS DOWN

- Prior to the Week 1 loss vs. San Francisco, Pittsburgh had limited seven straight opponents to 17 points or less dating back to the 2022 season. The seven-game streak was the longest active streak in the NFL.
- Pittsburgh's seven-game streak of holding its opponents to 17 points or less was tied for the sixth-longest in single-season franchise history and longest since an eight-game streak in the 2001 season.

LONGEST STREAK OF 17 PTS ALLOWED OR LESS – FRANCHISE HISTORY

RANK	YEAR	START	END	GAMES
1.	1946	Sept. 20	Dec. 1	11
2.	1976	Week 6	Week 14	9
	1974	Week 6	Week 14	9
4.	2001	Week 3	Week 10	8
	1942	0ct. 4	Nov. 29	8
6.	2022	Week 12	Week 1, 2023	7
	1994	Week 10	Week 16	7
	1978	Week 10	Week 16	7
	1978	Week 1	Week 7	7
	1975	Week 8	Week 14	7

Steelers **GAME NOTES**

• The Steelers have limited nine opponents to 21 points or less in 2023, which is tied for the third-most in the NFL this season.

MOST GAMES 21 PTS OR LESS ALLOWED - SINCE 2023

RANK	TEAM	GAMES
1.	Kansas City Chiefs	11
2.	San Francisco 49ers	10
3.	Pittsburgh Steelers	9
	Dallas Cowboys	9
	Minnesota Vikings	9
	Miami Dolphins	9

tied for the most in the NFL since Week 12 of 2022.

MOST GAMES 21 PTS OR LESS ALLOWED - SINCE WEEK 12 OF 2022

RANK	TEAM	GAMES
1.	Pittsburgh Steelers	16
	San Francisco 49ers	16
3.	Kansas City Chiefs	14
4.	Baltimore Ravens	13
	N.Y. Jets	13
	New Orleans Saints	13

• Since the start of the 2019 season, Pittsburgh has allowed 20.4 points/game, • Pittsburgh has recorded 33 interceptions since the start of the 2022 season, which is the fifth-fewest allowed in the NFL over that span.

FEWEST POINTS/GAME ALLOWED - SINCE 2019

RANK	TEAM	PTS/GAME
1.	Buffalo Bills	18.6
2.	New England Patriots	19.0
3.	Baltimore Ravens	19.1
4.	San Francisco 49ers	19.6
5.	Pittsburgh Steelers	20.4

• Since the start of the 2019 season. Pittsburgh has limited its opponents to 24 • Pittsburgh has recorded 84 interceptions since the start of the 2019 season. points or less in 59 different games, which is tied for the second-most in the NFL over that span.

MOST GAMES ALLOWING 24 POINTS OR LESS - SINCE 2019

RANK	TEAM	GAMES
1.	Buffalo Bills	61
2.	Pittsburgh Steelers	59
	Baltimore Ravens	59
4.	L.A. Rams	54
	San Francisco 49ers	54
	New England Patriots	54
	Green Bay Packers	54

MAKE A COMPLETE STOP IN THE RED ZONE

 Since the start of the 2019 season, Pittsburgh has allowed 52.1 percent red zone efficiency, which is the third-lowest in the NFL over that span.

LOWEST OPPONENT RED ZONE EFFICIENCY - SINCE 2019

RANK	TEAM	RZ EFF. %
1.	Denver Broncos	47.9
2.	Baltimore Ravens	50.4
3.	Pittsburgh Steelers	52.1
4.	Minnesota Vikings	53.4
5.	N.Y. Giants	53.6

NO FLY ZONE

 Since the start of the 2019 season, Pittsburgh opponents are averaging 210.2 passing vds/game, which is the fifth-fewest allowed in the NFL over that span.

FEWEST PASSING VARDS/GAME ALLOWED - SINCE 2019

RANK	TEAM	GAMES
1.	Buffalo Bills	202.0
2.	New England Patriots	204.4
3.	San Francisco 49ers	205.3
4.	Cleveland Browns	206.1
5.	Pittsburgh Steelers	210.2

• Pittsburgh has limited 16 of its last 20 opponents to 21 points or less, which is • Since the start of the 2019 season, Pittsburgh is averaging an interception 3.2% per pass attempted, which is the second-highest in the NFL over that span.

HIGHEST PCT. OF INTERCEPTIONS/OPP. PASS ATTEMPTS - SINCE 2019

RANK	TEAM	INT/ATT
1.	New England Patriots	3.5
2.	Pittsburgh Steelers	3.2
3.	Buffalo Bills	2.9
4.	Dallas Cowboys	2.7
	Green Bay Packers	2.7
	Indianapolis Colts	2.7

which is the second-most in the NFL.

NEL MOST INTERCEPTIONS - SINCE 2022

RANK	TEAM	INT
1.	San Francisco 49ers	37
2.	Pittsburgh Steelers	33
3.	Dallas Cowboys	29
	Buffalo Bills	29
	Chicago Bears	29

which is the second-most in the NFL over the span.

NFL MOST INTERCEPTIONS - SINCE 2019

RANK	TEAM	INT
1.	New England Patriots	92
2.	Pittsburgh Steelers	84
3.	Buffalo Bills	77
4.	Minnesota Vikings	73
5.	Dallas Cowboys	72
	Indianapolis Colts	72
	·	

STEELERS GROUND THE PASSING GAME

 Pittsburgh has limited 39 opponents at or below a 60.0 completion percentage since the start of the 2019 season, which is tied for the second-most in the NFL over the span.

MOST GAMES 60.0 OR LESS OPPONENT COMPLETION PCT. - SINCE 2019

RANK	TEAM	GAMES
1.	New Orleans Saints	40
2.	Pittsburgh Steelers	39
	Cleveland Browns	39
4.	Dallas Cowboys	32
5.	New England Patriots	31
	Cincinnati Bengals	31
	Buffalo Bills	31

Steelers **GAME NOTES**

• The Steelers have held 36 opponents under 200 passing yards since the start of the 2019 season, which is tied for the fifth-most in the NFL over the span.

MOST GAMES 200 OR LESS PASSING YARDS ALLOWED - SINCE 2019

RANK	TEAM	GAMES
1.	San Francisco 49ers	42
	Buffalo Bills	42
3.	New England Patriots	38
	Carolina Panthers	38
5.	Pittsburgh Steelers	36
	Denver Broncos	36
	Baltimore Ravens	36
	L.A. Chargers	36

 Pittsburgh has held 72 opponents under 300 passing yards since the start of the 2019 season, which is the second-most in the NFL over the span.

MOST GAMES 300 OR LESS PASSING YARDS ALLOWED - SINCE 2019

RANK	TEAM	GAMES
1.	New Orleans Saints	74
2.	Pittsburgh Steelers	72
3.	Green Bay Packers	71
	Cleveland Browns	71
5.	L.A. Rams	70
	San Francisco 49ers	70

· Pittsburgh has allowed 300 or more passing yards in a game just seven times since the start of the 2019 season, which is tied for the second-fewest in the NFL over the span. The teams to throw for 300 yards against the Steelers over their last 79 games include Houston (2023), Cincinnati (2022), Buffalo (2022), L.A. Chargers (2021), Las Vegas Raiders (2021), New England (2019) and L.A. Chargers (2019).

FEWEST 300-YARD+ PASSING YARDS ALLOWED - SINCE 2019

RANK	TEAM	GAMES
1.	New Orleans Saints	5
2.	Pittsburgh Steelers	7
	Green Bay Packers	7
4.	Cleveland Browns	8
5.	L.A. Rams	9
	San Francisco 49ers	9

LIVING IN THE BACKFIELD

Since the start of the 2019 season, Pittsburgh has registered 422 tackles for loss, which is the most in the NFL over that span.

MOST TACKLES FOR LOSS - SINCE 2019

RANK	TEAM	TFL
1.	Pittsburgh Steelers	422
2.	Buffalo Bills	419
3.	Tampa Bay Buccaneers	417
4.	Arizona Cardinals	407
5.	Philadelphia Eagles	396
	N.Y. Jets	396

STACKING UP SACKS

- The Steelers have registered a sack in 116 of their last 122 games, dating back to Nov. 6, 2016 at Baltimore (LB T.J. Watt did not play in four of those games without a sack).
- Pittsburgh has recorded a sack in 246 of Mike Tomlin's 271 career games as head coach.
- Pittsburgh has registered 32 strip sacks since the start of the 2019 season, which is the fifth-most in the NFL over the span.

MOST STRIP SACKS - SINCE 2019

RANK	TEAM	STRIP SACKS
1.	Tampa Bay Buccaneers	38
2.	Arizona Cardinals	34
	Philadelphia Eagles	34
4.	Baltimore Ravens	33
5.	Pittsburgh Steelers	32

· The Steelers have registered at least 1.0 sack in 73 games since the start of the 2019 season, which is tied for the second-most in the NFL over the span.

MOST GAMES WITH 1.0 SACK - SINCE 2019

RANK	TEAM	GAMES
1.	Tampa Bay Buccaneers	76
2.	Pittsburgh Steelers	73
	New Orleans Saints	73
	San Francisco 49ers	73
	Dallas Cowboys	73

· The Steelers have registered at least 2.0 sacks in 62 games since the start of the 2019 season, which is the second-most in the NFL over the span.

MOST GAMES WITH 2.0 SACKS - SINCE 2019

RANK	TEAM	GAMES
1.	L.A. Rams	63
2.	Pittsburgh Steelers	62
3.	San Francisco 49ers	61
4.	Tampa Bay Buccaneers	60
5.	New Orleans Saints	59

• The Steelers have registered at least 3.0 sacks in 44 games since the start of the 2019 season, which is the most in the NFL over the span.

MOST GAMES WITH 3.0 SACKS - SINCE 2019

RANK	TEAM	GAMES
1.	Pittsburgh Steelers	44
2.	L.A. Rams	42
	Tampa Bay Buccaneers	42
4.	Washington Commanders	40
	Philadelphia Eagles	40

· Pittsburgh has recorded at least 4.0 sacks in 31 games since the start of the 2019, which is the most in the NFL over the span.

MOST GAMES WITH 4.0 SACKS - SINCE 2019

RANK	TEAM	GAMES
1.	Pittsburgh Steelers	31
2.	Philadelphia Eagles	24
	Tampa Bay Buccaneers	24
4.	Washington Commanders	23
	Kansas City Chiefs	23

 The Steelers have registered 5.0 or more sacks in 15 games since the start of the 2019 season, which is tied for the second-most in the NFL over the span.

MOST GAMES WITH 5.0 SACKS - SINCE 2019

RANK	TEAM	GAMES
1.	Philadelphia Eagles	16
2.	Pittsburgh Steelers	15
	Tampa Bay Buccaneers	15
4.	L.A. Rams	13
	Baltimore Ravens	13
	Dallas Cowboys	13

The Steelers have registered 6.0 or more sacks in seven games since the start
of the 2019 season, which is tied for the second-most in the NFL over the span.

MOST GAMES WITH 6.0 SACKS - SINCE 2019

RANK	TEAM	GAMES
1.	Philadelphia Eagles	11
2.	Pittsburgh Steelers	7
	New Orleans Saints	7
	Tampa Bay Buccaneers	7
	Buffalo Bills	7

Pittsburgh has recorded 6.0 or more team sacks 62 times since sacks became an
official statistic in 1982. In those 62 games, the Steelers have a 51-10-1 (.831)
record and has outscored its opponents 1,541-826.

RECORD WHEN RECORDING 6.0+ SACKS

DATE	OPPONENT	SACKS	RESULT
09/18/2023	vs. Cleveland Browns	6.0	W, 26-22
01/08/2023	vs. Cleveland Browns	7.0	W, 28-14
09/11/2022	at Cincinnati Bengals	7.0	W, 23-20
01/03/2022	vs. Cleveland Browns	9.0	W, 26-14
12/05/2021	vs. Baltimore Ravens	7.0	W, 20-19
09/20/2020	vs. Denver Broncos	7.0	W, 26-21
09/30/2019	vs. Cincinnati Bengals	8.0	W, 27-3
11/18/2018	at Jacksonville Jaguars	6.0	W, 20-16
10/07/2018	vs. Atlanta Falcons	6.0	W, 41-17
09/09/2018	at Cleveland Browns	7.0	T, 21-21
12/31/2017	vs. Cleveland Browns	6.0	W, 28-24
12/25/2017	at Houston Texans	7.0	W, 34-6
09/10/2017	at Cleveland Browns	7.0	W, 21-18
11/20/2016	at Cleveland Browns	8.0	W, 24-9
01/03/2016	at Cleveland Browns	7.0	W, 28-12
11/15/2015	vs. Cleveland Browns	6.0	W, 30-9
12/21/2014	vs. Kansas City Chiefs	6.0	W, 20-12
12/23/2012	vs. Cincinnati Bengals	6.0	L, 10-13
11/21/2010	vs. Oakland Raiders	6.0	W, 35-3
10/17/2010	vs. Cleveland Browns	6.0	W, 28-10
10/11/2009	at Detroit Lions	7.0	W, 28-20
11/03/2008	at Washington Redskins	7.0	W, 23-6
10/19/2008	at Cincinnati Bengals	7.0	W, 38-10
11/05/2007	vs. Baltimore Ravens	6.0	W, 38-7
09/09/2007	at Cleveland Browns	6.0	W, 34-7
10/29/2006	at Oakland Raiders	6.0	L, 13-20
09/24/2006	vs. Cincinnati Bengals	6.0	L, 20-28
12/24/2005	at Cleveland Browns	8.0	W, 41-0
09/18/2005	at Houston Texans	8.0	W, 27-7
12/23/2002	at Tampa Bay Buccaneers	6.0	W, 17-7
12/15/2002	vs. Carolina Panthers	6.0	W, 30-14
12/23/2001	vs. Detroit Lions	6.0	W, 47-14

DATE	OPPONENT	SACKS	RESULT
11/11/2001	at Cleveland Browns	7.0	W, 15-12
10/21/2001	at Tampa Bay Buccaneers	10.0	W, 17-10
12/24/2000	at San Diego Chargers	6.0	W, 34-21
10/01/2000	at Jacksonville Jaguars	7.0	W, 24-13
11/14/1999	vs. Cleveland Browns	6.0	L, 15-16
10/25/1999	vs. Atlanta Falcons	7.0	W, 13-9
10/18/1998	vs. Baltimore Ravens	7.0	W, 16-6
11/30/1997	at Arizona Cardinals	10.0	W, 26-20
09/28/1997	vs. Houston Oilers	7.0	W, 37-24
11/17/1996	vs. Jacksonville Jaguars	6.0	W, 28-3
11/03/1996	vs. St. Louis Rams	6.0	W, 42-6
10/13/1996	vs. Cincinnati Bengals	10.0	W, 20-10
12/03/1995	vs. Houston Oilers	6.0	W, 21-7
10/29/1995	vs. Jacksonville Jaguars	7.0	W, 24-7
11/14/1994	vs. Buffalo Bills	7.0	W, 23-10
11/06/1994	at Houston Oilers	6.0	W, 12-9
10/03/1994	vs. Houston Oilers	6.0	W, 30-14
11/29/1992	at Cincinnati Bengals	10.0	W, 21-9
09/09/1990	at Cleveland Browns	7.0	L, 3-13
09/28/1986	at Houston Oilers	6.0	W, 22-16
10/20/1985	vs. St. Louis Cardinals	6.0	W, 23-10
09/16/1985	at Cleveland Browns	6.0	L, 7-17
11/19/1984	at New Orleans Saints	6.0	L, 24-27
10/21/1984	at Indianapolis Colts	6.0	L, 16-17
10/01/1984	vs. Cincinnati Bengals	6.0	W, 38-17
10/10/1983	at Cincinnati Bengals	9.0	W, 24-14
09/18/1983	at Houston Oilers	6.0	W, 40-28
09/04/1983	vs. Denver Broncos	7.0	L, 10-14
12/19/1982	at Cleveland Browns	6.0	L, 9-10
12/05/1982	vs. Kansas City Chiefs	8.0	W, 35-14

BLITZBURGH

The Steelers rank in the top three in sacks dating back to the start of every season since 1982 (except 2021, 2022 and 2023).

MOST SACKS DATING BACK

YEAR	SACKS	NFL RANK	SECOND IN NFL
2023	36	t-13th	Baltimore, 49 (1st)
2022	76	15th	Philadelphia, 107 (1st)
2021	131	t-4th	Philadelphia, 136 (1st)
2020	187	1st	Philadelphia, 185
2019	241	1st	Philadelphia, 228
2018	293	1st	Philadelphia, 272
2017	349	1st	Philadelphia, 310
2016	387	1st	Philadelphia, 344
2015	435	1st	L.A. Rams, 381
			Philadelphia, 381
2014	468	1st	Philadelphia, 430
2013	502	1st	L.A. Rams, 474
2012	539	1st	L.A. Rams, 526
2011	564	1st	L.A. Rams, 565
2010	622	1st	L.A. Rams, 608
2009	669	1st	L.A. Rams, 633
2008	720	1st	Philadelphia, 678
2007	756	1st	Philadelphia, 715
2006	795	1st	Philadelphia, 755
2005	842	1st	Philadelphia, 784
2004	883	1st	Philadelphia, 831
2003	918	1st	Philadelphia, 869
2002	968	1st	Philadelphia, 925
2001	1,023	1st	Philadelphia, 970

YEAR	SACKS	NFL RANK	SECOND IN NFL
2000	1,062	1st	Philadelphia, 1,020
1999	1,101	1st	Philadelphia, 1,057
1998	1,142	1st	Philadelphia, 1,099
1997	1,190	1st	Philadelphia, 1,142
1996	1,241	1st	Philadelphia, 1,182
1995	1,283	1st	Philadelphia, 1,230
1994	1,338	1st	Philadelphia, 1,272
1993	1,380	1st	Philadelphia, 1,308
1992	1,416	1st	Philadelphia, 1,363
1991	1,454	1st	Philadelphia, 1,418
1990	1,488	1st	Philadelphia, 1,463
1989	1,519	2nd	Philadelphia, 1,525 (1st)
1988	1,538	2nd	Philadelphia, 1,567 (1st)
1987	1,564	2nd	Philadelphia, 1,624 (1st)
1986	1,607	2nd	Philadelphia, 1,677 (1st)
1985	1,643	2nd	Philadelphia, 1,730 (1st)
1984	1,690	2nd	Philadelphia, 1,790 (1st)
1983	1,740	2nd	Philadelphia, 1,826 (1st)
1982	1,774	2nd	Philadelphia, 1,856 (1st)

- The Steelers have record 50 or more sacks in five of the last six seasons. In 2021, Pittsburgh became the first team in the NFL to record 50 or more sacks in five consecutive seasons since Washington, Chicago and Dallas (1983-87).
- The five-year streak with 50 or more sacks was tied for the longest in NFL history.

NFL MOST CONSECUTIVE 50-SACK SEASONS - SINCE 1982

RANK	TEAM	SEASONS
1.	Pittsburgh Steelers (2017-21)	5
	Washington (1983-87)	5
	Chicago Bears (1983-87)	5
	Dallas Cowboys (1983-87)	5
5.	N.Y. Giants (1985-88), San Francisco 49ers (1983-86)	4
	Philadelphia Eagles (1984-87), L.A. Raiders (1983-86)	4

The Steelers have eclipsed the 50-sack plateau 11 times since sacks became an
official statistic in 1982.

NFL MOST 50-SACK SEASONS - SINCE 1982

RANK	TEAM	SEASONS
1.	Pittsburgh Steelers	11
	Philadelphia Eagles	11
3.	L.A. Rams	10
4.	New Orleans Saints	9
5.	N.Y. Giants	7
	Kansas City Chiefs	7
	Dallas Cowboys	7

- Pittsburgh has led the League in sacks in five of the previous six seasons, including five straight seasons (2017-21). The Steelers were the first team in NFL history to lead the NFL in sacks in five straight seasons.
- Since the start of the 2019 season, Pittsburgh is averaging a sack 9.3% of the time, which is highest in the NFL over that span.

HIGHEST PCT. OF SACKS/OPPONENT PASS ATTEMPTS - SINCE 2019

RANK	TEAM	SK/ATT
1.	Pittsburgh Steelers	9.3
2.	Philadelphia Eagles	8.2
3.	L.A. Rams	8.0
	Washington Commanders	8.0
5.	New Orleans Saints	7.9

STEELERS DEFENSE NO STRANGER TO ENDZONE

 Below is a look at Pittsburgh's most recent defensive scores. The Steelers are 58-5 (.921) when producing a defensive score. Pittsburgh is 49-4 (.925) when scoring a defensive TD and 9-1 (.900) when recording a safety.

STEELERS DEFENSIVE SCORES - SINCE 2000

STEELERS DELENSINE STOKES - SINCE SOON				
DATE	DEFENSIVE SCORE	OPP.	RESULT	
09/18/2023	T.J. Watt 16-yard FR	vs. CLE	W, 26-22	
09/18/2023	Alex Highsmith 30-yard INT	vs. CLE	W, 26-22	
09/11/2022	Minkah Fitzpatrick 31-yard INT	at CIN	W, 23-20 (ot)	
12/02/2020	Joe Haden 14-yard INT	vs. BLT	W, 19-14	
11/01/2020	Robert Spillane 33-yard INT	at BLT	W, 28-24	
10/18/2020	Minkah Fitzpatrick 33-yard INT	vs. CLE	W, 38-7	
09/20/2020	Derek Watt safety (Sam Martin)	vs. DEN	W, 26-21	
11/10/2019	Minkah Fitzpatrick 43-yard FR	vs. LAR	W, 17-12	
11/03/2019	Minkah Fitzpatrick 96-yard INT	vs. IND	W, 26-24	
10/13/2019	Devin Bush 9-yard FR	at LAC	W, 24-17	
11/08/2018	Vince Williams 17-yard INT	vs. CAR	W, 52-21	
10/28/2018	Team safety	vs. CLE	W, 33-18	
10/07/2018	L.J. Fort 0-yard FR	vs. ATL	W, 41-17	
09/24/2018	Bud Dupree 10-yard INT	at TB	W, 30-27	
09/16/2018	Artie Burns safety (Kareem Hunt)	vs. KC	L, 42-37	
10/15/2017	Team safety	at KC	W, 19-13	
12/04/2016	Team safety	vs. NYG	W, 24-14	
11/20/2016	Javon Hargrave 0-yard FR	at CLE at CIN	W, 24-9	
12/13/2015 10/12/2015	William Gay 23-yard INT Valentino Blake 70-yard INT	at CIN	W, 33-20 W, 24-20	
12/14/2014	William Gay 52-yard INT	at ATL	W, 24-20 W, 27-20	
11/17/2014	William Gay 28-yard INT	at TEN	W, 27-20 W, 27-24	
10/26/2014	Team safety	vs. IND	W, 27-24 W, 51-34	
10/26/2014	William Gay 33-yard INT	vs. IND	W, 51-34 W, 51-34	
10/20/2014	Brice McCain 22-yard INT	at JAX	W, 17-9	
09/21/2014	Robert Golden 0-yard FR	at CAR	W, 37-19	
12/22/2013	Cortez Allen 40-yard INT	at GB	W, 38-31	
12/08/2013	Troy Polamalu 19-yard INT	vs. MIA	L, 34-28	
11/24/2013	William Gay 21-yard INT	at CLE	W, 27-11	
11/25/2012	Lawrence Timmons 53-yard INT	at CLE	L, 20-14	
10/23/2011	Team safety	at ATL	W, 32-20	
09/25/2011	Troy Polamalu 16-yard FR	at IND	W, 23-20	
12/12/2010	LaMarr Woodley 14-yard INT	vs. CIN	W, 23-7	
12/12/2010	Troy Polamalu 45-yard INT	vs. CIN	W, 23-7	
09/26/2010	Brett Keisel 79-yard INT	at TB	W, 38-13	
11/09/2009	Robert Ayers Jr. 54-yard FR	at DEN	W, 28-10	
10/25/2009	LaMarr Woodley 77-yard FR	vs. MIN	W, 27-17	
10/25/2009	Keyaron Fox 82-yard INT	vs. MIN	W, 27-17	
12/28/2008	Tyrone Carter 32-yard INT	vs. CLE	W, 31-0	
12/07/2008	Deshea Townsend 25-yard INT	vs. DAL	W, 20-13	
11/16/2008	James Harrison safety (Philip Rivers)	vs. SD	W, 11-10	
09/29/2008	LaMarr Woodley 7-yard FR	vs. BLT	W, 23-20 (ot)	
12/20/2007	Ike Taylor 51-yard INT	at STL	W, 41-24	
09/23/2007	Bryant McFadden 50-yard INT	vs. SF	W, 37-16	
10/15/2006	Rian Wallace 30-yard INT	vs. KC	W, 45-7	
09/07/2006	Joey Porter 42-yard INT	vs. MIA at MIN	W, 28-17	
12/18/2005	Larry Foote safety (Michael Bennett)		W, 18-3	
11/06/2005	Troy Polamalu 77-yard FR James Harrison 18-yard FR	at GB at BUF	W, 20-10 W, 29-24	
11/21/2004	James Harrison 18-yard FK James Farrior 14-yard INT	at CIN	W, 29-24 W, 19-14	
11/21/2004	Russell Stuvaints 24-yard FR	at CLE	W, 19-14 W, 24-10	
10/31/2004	Deshea Townsend 39-vard INT	vs. NE	W, 24-10 W, 34-20	
10/31/2004	Troy Polamalu 26-yard INT	vs. NE	W, 34-20 W, 28-17	
12/21/2003	Deshea Townsend 25-yard INT	vs. SD	W, 40-24	
09/14/2003	Chad Scott 26-yard INT	at KC	L, 41-20	
12/23/2002	Chad Scott 30-yard INT	at TB	W, 17-7	
.2,23,2002		u	1,,	

DATE	DEFENSIVE SCORE	OPP.	RESULT
01/06/2002	Troy Edwards 32-yard FR	vs. CLE	W, 28-7
12/23/2001	Jason Gildon 27-yard FR	vs. DET	W, 47-14
11/25/2001	Chad Scott 45-yard INT	at TEN	W, 34-24
10/14/2001	Chad Scott 61-yard INT	at KC	W, 20-17
09/30/2001	Dewayne Washington 63-yard FR	at BUF	W, 20-3
11/26/2000	Jason Gildon 22-yard FR	at CIN	W, 48-28
11/12/2000	Joey Porter 32-yard FR	vs. PHI	L, 26-23 (ot)
10/15/2000	Joey Porter safety (Scott Mitchell)	vs. CIN	W, 15-0

- · Pittsburgh recorded multiple defensive TDs in Week 2 vs. Cleveland, which was the first time since Week 14 of 2010 (vs. Cincinnati) when LaMarr Woodley (14 yards) and Troy Polamalu (45 yards) had interception returns for TD.
- The Steelers have had multiple defensive TDs in a game three times since 2000.

STEELERS GAME WITH MILLTIPLE DEFENSIVE SCORES - SINCE 2000

DATE	DEFENSIVE SCORE	OPP.	RESULT
09/18/2023	T.J. Watt 16-yard FR	vs. CLE	W, 26-22
09/18/2023	Alex Highsmith 30-yard INT	vs. CLE	W, 26-22
12/12/2010	LaMarr Woodley 14-yard INT	vs. CIN	W, 23-7
12/12/2010	Troy Polamalu 45-yard INT	vs. CIN	W, 23-7
10/25/2009	LaMarr Woodley 77-yard FR	vs. MIN	W, 27-17
10/25/2009	Keyaron Fox 82-yard INT	vs. MIN	W, 27-17

PITTSBURGH 311

 The Steelers have held 36 opponents to 311 total yards or less since the start of the 2019 season, which is tied for the fourth-most in the NFL over the span.

MOST GAMES OF 311 YARDS ALLOWED OR LESS - SINCE 2019

RANK	TEAM	GAMES
1.	San Francisco 49ers	47
2.	Buffalo Bills	41
3.	Baltimore Ravens	39
4.	Pittsburgh Steelers	36
	New England Patriots	36
	Cleveland Browns	36

STEELERS TAKEAWAYS

 Pittsburgh has registered 131 takeaways since the start of the 2019 season, which is the most in the NFL over the span.

NFL MOST TAKEAWAYS - SINCE 2019

RANK	TEAM	TAKEAWAYS
1.	Pittsburgh Steelers	131
2.	New England Patriots	130
3.	Buffalo Bills	129
4.	Dallas Cowboys	127
5.	Indianapolis Colts	123

• The Steelers have forced a turnover in 62 games since the start of the 2019 season, which is tied for the sixth-most in the NFL over the span.

NFL MOST GAMES WITH AT LEAST ONE TAKEAWAY - SINCE 2019

RANK	TEAM	GAMES
1.	Indianapolis Colts	66
2.	Tampa Bay Buccaneers	65
3.	New England Patriots	64
	Minnesota Vikings	64
5.	Baltimore Ravens	63
6.	Pittsburgh Steelers	62
	Kansas City Chiefs	62
	Seattle Seahawks	62
	Buffalo Bills	62

• The Steelers have forced multiple turnovers in 42 games since the start of the 2019 season, which leads the NFL over the span.

NFL MOST GAMES WITH MULTIPLE TAKEAWAYS - SINCE 2019

RANK	TEAM	GAMES
1.	Pittsburgh Steelers	42
2.	Indianapolis Colts	40
3.	Buffalo Bills	38
4.	Dallas Cowboys	37
5.	New England Patriots	36
	San Francisco 49ers	36
	Minnesota Vikings	36

· Pittsburgh has forced three or more turnovers in 17 games since the start of the 2019 season, which is the third-most in the NFL over the span.

MOST GAMES WITH THREE TAKEAWAYS - SINCE 2019

RANK	TEAM	GAMES
1.	Dallas Cowboys	20
2.	New England Patriots	18
3.	Pittsburgh Steelers	17
4.	New Orleans Saints	16
5.	Buffalo Bills	15
	Arizona Cardinals	15
	Minnesota Vikings	15

• Pittsburgh has forced four or more turnovers in eight games since the start of the 2019 season, which is the fifth-most in the NFL over the span.

MOST GAMES WITH FOUR TAKEAWAYS - SINCE 2019

RANK	TEAM	GAMES
1.	Dallas Cowboys	11
2.	Buffalo Bills	10
3.	New England Patriots	9
	San Francisco 49ers	9
5	Pittshurgh Steelers	8

 Pittsburgh has registered 375 points off turnovers since the start of the 2019
 TEAMS WITH MULTIPLE PLAYERS WITH 50+ CAREER SACKS season, which is the seventh-most in the NFL over the span.

NEL MOST POINTS OFF TURNOVERS - SINCE 2019

RANK	TEAM	PTS OFF TO
1.	Dallas Cowboys	453
2.	Tampa Bay Buccaneers	434
3.	New England Patriots	412
4.	Baltimore Ravens	400
5.	Green Bay Packers	397
6.	Indianapolis Colts	389
7.	Pittsburgh Steelers	375
8.	San Francisco 49ers	370
9.	Buffalo Bills	350
10.	Seattle Seahawks	345

HEYWARD, WATT DYNAMIC DUO

- LB T.J. Watt and DT Cameron Heyward have registered 91.5 and 80.5 career sacks, respectively. Both will likely surpass James Harrison's franchise record of 80.5 sacks this season (Watt did in Week 2 vs. Cleveland).
- · Watt (91.5) and Heyward (80.5) have combined for 172.0 sacks, 11 Pro Bowl selections, six All-Pro nods, 363 QB hits, 219 tackles for loss and 34 forced
- · With Watt and Heyward both staring down opposing offenses in 2023, the Steelers defense now features the most accomplished pass-rushing duo in the

WATT, HEYWARD HALL OF FAME TANDEM

STATISTIC	TOTAL
Total Seasons Played	20
Pro Bowls	11
All-Pro Selections	6
Games Played	290
Sacks	172.0
Quarterback Hits	363
Tackles For Loss	219
Forced Fumbles	34
Fumble Recoveries	17
Seasons of 12.0+ Sacks	6
Seasons of 10.0+ Sacks	8

- · Watt has 91.5 sacks in his career, while Heyward has 80.5 sacks. The Steelers became the first team to feature multiple players with 80.0+ career sacks since the Arizona Cardinals (J.J. Watt/Chandler Jones) in 2021.
- Heyward and Watt are the only current set of teammates in the NFL with 75.0+ career sacks.

TEAMS FEATURING MULTIPLE PLAYERS WITH 75+ CAREER SACKS

TEAM	NAME	SACKS
Pittsburgh Steelers	Cameron Heyward	80.5
	T.J. Watt	91.5

· Heyward and Watt are one of five current set of teammates in the NFL with 50.0+ career sacks.

TEAM	NAME	SACKS
Pittsburgh Steelers	T.J. Watt	91.5
	Cameron Heyward	80.5
	Markus Golden	50.0
Cleveland Browns	Myles Garrett	87.5
	Za'Darius Smith	58.0
L.A. Chargers	Khalil Mack	99.5
	Joey Bosa	67.0
Philadelphia Eagles	Brandon Graham	73.0
	Fletcher Cox	69.0
	Haason Reddick	58.0
Buffalo Bills	Von Miller	123.5
	Leonard Floyd	57.0

THREE OF A KIND

Since 2020, only one team has had three players with at least 26.5 sacks, 55 quarterback hits and 35 tackles for loss. Pittsburgh's T.J. Watt, Cameron Heyward and Alex Highsmith each meet the criteria above.

THREE TEAMMATES WITH 26.5 SACKS, 55 QBH, 35 TFL - SINCE 2020

TEAM	NAME	SACKS	QBH	TFL
Pittsburgh Steelers	T.J. Watt	57.0	119	65
	Cameron Heyward	25.5	60	40
	Alex Highsmith	28.5	57	39

TAKE DOWN FOR WATT

 LB T.J. Watt played in his 100th NFL game vs. New England in Week 14. Here's an interesting look where he ranks in sacks, tackles for loss, quarterback hits, strip sacks, forced fumbles and fumble recoveries among NFL players over their first 100 career games played.

NFL LEADERS - FIRST 100 GAMES PLAYED

CATEGORY	T.J. WATT (RANK)	LEADER
Sacks	91.5 (2nd)	105.0 (Reggie White)
Tackles for Loss	102 (t-4th)	150 (J.J. Watt)
Quarterback Hits	189 (2nd)	238 (J.J. Watt)
Forced Fumbles	26 (t-4th)	35 (Dwight Freeney)
Fumble Recoveries	10 (t-11th)	13 (J.J. Watt)
Strip Sacks	19 (t-7th)	31 (Robert Mathis)

· Watt ranks among the top 11 active players in sacks (8th), tackles for loss (t-11th), quarterback hits (5th), forced fumbles (4th), fumble recoveries (t-9th) and strip sacks (2nd).

ACTIVE NEL LEADERS

CATEGORY	T.J. WATT (RANK)	LEADER
Sacks	91.5 (8th)	123.5 (Von Miller)
Tackles for Loss	102 (t-11th)	173 (Aaron Donald)
Quarterback Hits	189 (5th)	257 (Aaron Donald)
Forced Fumbles	26 (4th)	30 (Khalil Mack)
Fumble Recoveries	10 (t-9th)	18 (Lavonte David)
Strip Sacks	19 (2nd)	23 (Khalil Mack)

 Watt is one of six players in NFL history with at least 91.5 sacks, 102 tackles for NFL SACK LEADERS – 2023 loss, 189 guarterback hits, 26 forced fumbles, 10 fumble recoveries and 19 strip sacks.

NAME	SACKS	TFL	QBH	FF	FR	STRIP SACKS
Julius Peppers	158.5	109	204	51	21	39
Terrell Suggs	139.0	142	215	39	15	35
Chandler Jones	112.0	121	210	34	13	30
Jared Allen	136.0	115	236	31	19	26
J.J. Watt	114.5	195	316	27	17	19
T.J. Watt	91.5	102	189	26	10	19

 Watt surpassed J.J. Watt (87.5 sacks) for the second-most by a player in his first 100 career games since 1982.

MOST SACKS IN FIRST 100 GAMES PLAYED - SINCE 1982

RANK	PLAYER. TEAM	SACKS
1.	Reggie White, Philadelphia Eagles	105.0
2.	T.J. Watt, Pittsburgh Steelers	91.5
3.	J.J. Watt, Houston Texans	87.5
	Myles Garrett, Cleveland Browns	87.5
5.	DeMarcus Ware, Dallas Cowboys	85.0

- · Watt has 14.0 sacks this season and is the third player since 1982, when the individual sack became an official statistic, with at least 14.0 sacks in four of his first seven seasons, joining Pro Football Hall of Famer Reggie White (five seasons) and DeMarcus Ware (four seasons).
- Watt's four seasons with at least 14.0 sacks are the most by a Steelers player in their first seven seasons in the League.

MOST 14.0+ SACK SEASONS BY STEELER IN FIRST SEVEN YEARS -**SINCE 1982**

RANK	PLAYER	SEASONS
1.	T.J. Watt	4
2.	Six players tied with	1

· His four seasons with at least 14.0 sacks are tied for the second-most in NFL history by a player in their first seven seasons in the League.

MOST 14.0+ SACK SEASONS IN FIRST SEVEN YEARS - SINCE 1982

RANK	PLAYER	SEASONS
1.	Reggie White	5
2.	T.J. Watt	4
	DeMarcus Ware	4
4.	Three players tied with	3

· His four seasons with at least 14.0 sacks are tied for the fourth-most in NFL history.

MOST 14.0+ SACK SEASONS - SINCE 1982

RANK	PLAYER	SEASONS
1.	Reggie White	7
2.	Bruce Smith	5
	Kevin Greene	5
4.	T.J. Watt	4
	Five other players tied with	4

· Watt's 14.0 sacks are the second-most in the NFL in 2023.

RANK	PLAYER, TEAM	SACKS
1.	Khalil Mack, L.A. Chargers	15.0
2.	T.J. Watt, Pittsburgh Steelers	14.0
3.	Danielle Hunter, Minnesota Vikings	13.5
	Josh Allen, Jacksonville Jaguars	13.5
	Maxx Crosby, Las Vegas Raiders	13.5
	Trey Hendrickson, Cincinnati Bengals	13.5

· Watt, in his 98th career game (Week 12 at Cincinnati), recorded his 20th career game with at least 2.0 sacks and became the sixth player since 1982, when the individual sack became an official statistic, to record at least 2.0 sacks in 20-ormore of his first 100 NFL games, joining Pro Football Hall of Famers Reggie White (29 games), Richard Dent (23), J.J. Watt (23), Bruce Smith (20) and Jared Allen (20).

MOST 2.0+ SACK GAMES IN FIRST 100 GAMES PLAYED - SINCE 1982

RANK	PLAYER, TEAM	GAMES
1.	Reggie White, Philadelphia Eagles	29
2.	J.J. Watt, Houston Texans	23
	Richard Dent, Chicago Bears	23
4.	T.J. Watt, Pittsburgh Steelers	20
	Bruce Smith, Buffalo Bills	20
	Jared Allen, Minnesota Vikings	20

· Watt has 1.0 sack in 57 career games, which is tied for the fifth-most career games with at least 1.0 sack in a player's first seven NFL seasons since 1982, when the individual sack became an official statistic. Only Pro Football Hall of Famers DeMarcus Ware (68 games) and Reggie White (63) as well as Von Miller (61) and Myles Garrett (59) have more.

MOST 1.0+ SACK GAMES IN FIRST SEVEN NFL SEASONS - SINCE 1982

RANK	PLAYER, TEAM	GAMES
1.	DeMarcus Ware, Dallas Cowboys	68
2.	Reggie White, Philadelphia Eagles	63
3.	Von Miller, Denver Broncos	61
4.	Myles Garrett, Cleveland Browns	59
5.	T.J. Watt, Pittsburgh Steelers	57
	Aaron Donald, L.A. Rams	57

- · Watt has recorded a sack in 10 of 13 games, including at least 2.0 sacks in four of those games, in 2023.
- Watt intercepted a pass from Rams OB Matthew Stafford at the Rams' 31-vard line and returned it 24 yards to setup a Steelers' touchdown that gave them a 10-9 third-quarter lead in Week 7.
- · Watt registered his first interception of the season and seventh of his career (2017-23).
- · Watt is the fourth player since 1982, when the individual sack became an official statistic, to register 85.0 or more sacks, 25 or more forced fumbles and seven or more interceptions.

NFL PLAYERS WITH 85-25-7 IN CAREER - SINCE 1982

RANK	PLAYER	SACKS	FF	INT
1.	T.J. Watt	91.5	26	7
2.	Julius Peppers	158.5	31	11
3.	Terrell Suggs	139.0	39	7
4.	Jason Taylor	139.5	42	8

· Watt is the first player since 1982, when the individual sack became an official statistic, to register 85.0 or more sacks, 25 or more forced fumbles and seven or more interceptions in his first 100 career games.

FEWEST GAMES TO 85-25-7 IN NFL CAREER - SINCE 1982

RANK	PLAYER	GAMES
1.	T.J. Watt	93
2.	Julius Peppers	123
3.	Terrell Suggs	150
4.	Jason Taylor	157

- Watt registered two sacks and a fumble recovery in the Steelers' 17-10 win over Baltimore in Week 5.
- Watt, who had three sacks and a fumble recovery in Week 1 and one sack with
 one fumble recovery in Week 2, is the first player since 1982, when the individual
 sack became an official statistic, with a sack and fumble recovery in three of his
 team's first five games of a season.
- Watt, who has 26 forced fumbles and 10 fumble recoveries in his first 100 career games, is the third player since 2000 with at least 25 forced fumbles and 10 fumble recoveries in his first 100 career games, joining Robert Mathis and Osi Umenyiora.
- Watt is the first player to record 6.0 sacks and have a defensive TD in a team's first three games of a season since individual sacks were first tracked in 1982.
- Watt has registered 17.0 sacks in 12 career games vs. Cleveland. Terrell Suggs (19.0) is the only player in NFL history with more sacks against the Browns and it took him 29 career games.

CAREER SACK LEADERS VS. CLEVELAND

RANK	PLAYER, GAMES PLAYED	SACKS
1.	Terrell Suggs, 29 GP	19.0
2.	T.J. Watt, 12 GP	17.0
3.	Carlos Dunlap, 19 GP	12.5
4.	Cameron Heyward, 21 GP	11.5
	Elvis Dumervil, 10 GP	11.5
	Lawrence Timmons, 20 GP	11.5

 The only other Steelers player with 16.0+ sacks against a single opponent is James Harrison (16.0 vs. Baltimore) and he accomplished in 25 career games.

FRANCHISE SACK LEADERS VS. SINGLE OPPONENT

RANK	PLAYER, OPPONENT (GP)	SACKS
1.	T.J. Watt vs. Cleveland (12)	17.0
2.	James Harrison vs. Baltimore (25)	16.0
3.	T.J. Watt vs. Baltimore (13)	14.0
4.	Cameron Heyward vs. Cincinnati (23)	13.5
5.	Jason Gildon vs. Cincinnati (20)	12.0

 The only other active NFL player with 17.0+ sacks against a single opponent is Cameron Jordan (23.0 vs. Atlanta; 17.0 vs. Tampa Bay) and he accomplished both in 24+ career games.

ACTIVE PLAYERS WITH 14.0+ SACKS VS. SINGLE OPPONENT

RANK	PLAYER, OPPONENT (GP)	SACKS
1.	Cameron Jordan vs. Atlanta (24)	23.0
2.	T.J. Watt vs. Cleveland (12)	17.0
	Cameron Jordan vs. Tampa Bay (25)	17.0
4.	Fletcher Cox vs. Washington (23)	16.5
	Justin Houston vs. Denver (15)	16.5
6.	Aaron Donald vs. Arizona (19)	16.0
	Von Miller vs. L.A. Chargers (17)	16.0
8.	Aaron Donald vs. Seattle (18)	15.5
9.	Von Miller vs. Kansas City (19)	15.0
10.	T.J. Watt vs. Baltimore (13)	14.0

 Watt registered a career-high 4.0 sacks vs. Cleveland in Week 17 of the 2021 season.

MOST SACKS IN SINGLE-GAME - FRANCHISE HISTORY

RANK	PLAYER (DATE, OPP.)	SACKS
1.	Joe Greene (12/10/72 at Houston)	5.0
2.	Chad Brown (10/13/96 vs. Cincinnati)	4.5
	L.C. Greenwood (11/25/79 vs. Cleveland)	4.5
4.	T.J. Watt (1/3/22 vs. Cleveland)	4.0
	Joey Porter (10/14/01 at Tampa Bay)	4.0
	Jerrol Williams (12/22/91 vs. Cleveland)	4.0
	Edmund Nelson (9/16/84 vs. L.A. Rams)	4.0
8.	T.J. Watt (12/5/21 vs. Baltimore)	3.5
	James Harrison (11/5/07 vs. Baltimore)	3.5
	Keith Willis (10/23/83 at Seattle)	3.5

- Watt has recorded 8.5 sacks in five career games at Cleveland Browns Stadium.
- His 8.5 sacks are the most by an opposing player in Cleveland Browns Stadium history (Terrell Suggs, 7.5).
- His 8.5 sacks at Cleveland Browns Stadium have come in five career games, while Suggs registered 7.5 in 15 career games.

MOST CAREER SACKS - CLEVELAND BROWNS STADIUM HISTORY

RANK	PLAYER, TEAM (GP)	SACKS
1.	T.J. Watt, Pittsburgh Steelers (5)	8.5
2.	Terrell Suggs, Baltimore Ravens (15)	7.5
3.	Jason Gildon, Pittsburgh Steelers (5)	5.5
4.	Stephon Tuitt, Pittsburgh Steelers (6)	5.0
	Cameron Wake, Miami Dolphins (3)	5.0
	Joey Porter, Pittsburgh Steelers (8)	5.0
	Aaron Smith, Pittsburgh Steelers (9)	5.0

 Below is a look at how many sacks that the 10 players to register at least 20.5 sacks in a season since 1982, when the individual sack became an official statistic, had through the 13 games of the year.

NFL SINGLE-SEASON SACK LEADERS AFTER 13 GAMES - SINCE 1982

RANK	PLAYER, YEAR	THRU 13 GP	SACKS
1.	T.J. Watt, 2021	16.0	22.5
	Michael Strahan, 2001	17.0	22.5
3.	Jared Allen, 2011	17.5	22.0
	Mark Gastineau, 1984	18.5	22.0
	Justin Houston, 2014	16.0	22.0
6.	Chris Doleman, 1989	14.0	21.0
	Reggie White, 1987	17.0	21.0
8.	Aaron Donald, 2018	16.5	20.5
	Lawrence Taylor, 1986	16.5	20.5
	J.J. Watt, 2012	16.5	20.5
	J.J. Watt, 2014	14.5	20.5
	T.J. Watt, 2023	14.0	

 Watt recorded two tackles (two solo), three quarterback hits, two tackles for loss and 2.0 sacks in Week 3 at Las Vegas.

MOST GAMES WITH 2+ QBH, 2+ TFL, 2.0+ SACKS - SINCE 2017

RANK	PLAYER, TEAM	GAMES
1.	Cameron Jordan, New Orleans Saints	15
2.	Aaron Donald, L.A. Rams	13
3.	T.J. Watt, Pittsburgh Steelers	12
4.	Three players tied with	10

 Watt registered four tackles (two solo), four quarterback hits, two tackles for loss, 1.0 sack, one pass defensed and one fumble recovery (returned for a TD) in Week 2 vs. Cleveland. GAME NOTES Steelers

- Watt registered five tackles (five solo), 3.0 sacks, two forced fumbles, one fumble recovery, one strip sack, one tackle for loss, one pass defensed and five quarterback hits in the Week 1 matchup with San Francisco.
- Watt is the first player since 1982, when the individual sack became an official statistic by the NFL, to register such a stat line.

ONLY NFL PLAYER TO DO THE FOLLOWING - SINCE 1982

	SACKS	FF	FR	STRIP SACK	TFL	PD	QBH
T.J. Watt	3.0	2	1	1.0	1	1	5

· Watt owns the franchise record with 91.5 career sacks.

STEFLERS CAREER SACK LEADERS - SINCE 1982

RANK	PLAYER. YEARS	SACKS
1.	T.J. Watt, 2017-23	91.5
2.	Cameron Heyward, 2011-23	80.5
	James Harrison, 2002, 2004-12, 2014-17	80.5
4.	Jason Gildon, 1994-2003	77.0
5.	L.C. Greenwood, 1969-81	73.5

 In Week 15 of 2022 at Carolina, Watt – appearing in his 84th career game – became the third-fastest player to reach 75.0 NFL sacks since 1982, when the individual sack became an official statistic, trailing only Pro Football Hall of Famer Reggie White (65 games) and his brother J.J. Watt (83 games).

FEWEST GAMES TO 75.0 SACKS IN NEL CAREER - SINCE 1982

RANK	PLAYER	GAMES
1.	Reggie White	65
2.	J.J. Watt	83
3.	T.J. Watt	84
4.	Bruce Smith	85
5.	Von Miller	90

- Watt is the only player since 1982 with 75.0 or more sacks and seven or more interceptions in his first seven NFL seasons.
- · Watt is the only player to accomplish the feat in their first 100 games since 1982.

75.0 SACKS, SIX INTERCEPTIONS IN FIRST 100 CAREER GAMES

PLAYER	SACKS	INT
T.J. Watt	91.5	7

 Watt is the only player since 1982 to register 80.0 or more sacks and 16 takeaways in their first 100 career games.

80.0 SACKS, 16 TAKEAWAYS IN FIRST 100 CAREER GAMES

PLAYER	SACKS	TAKEAWAYS
T.J. Watt	91.5	16

 Watt is off to a record-setting pace for sacks to open his NFL career. He has averaged 0.92 sacks/game since entering the League back in 2017, which is the best in NFL history (min. 99 games started).

SACKS PER GAME LEADERS IN NFL HISTORY (MIN. 99 GAMES STARTED)

RANK	PLAYER	SACKS/GM
1.	T.J. Watt	0.92
2.	Reggie White	0.85
3.	DeMarcus Ware	0.78
4.	J.J. Watt	0.76
5.	Derrick Thomas	0.75

 Watt (91.5) recently surpassed Aaron Donald (85.5 sacks) for the third-most sacks by a player in his first seven seasons since 1982.

MOST SACKS IN FIRST SEVEN SEASONS IN NFL HISTORY

RANK	PLAYER, YEARS	SACKS
1.	Reggie White, 1985-1991	110.0
2.	DeMarcus Ware, 2005-11	99.5
3.	T.J. Watt, 2017-23	91.5
4.	Aaron Donald, 2014-2020	85.5
5.	Derrick Thomas, 1989-95	85.0
6.	Von Miller, 2011-17	83.5
7.	Jared Allen, 2004-10	83.0
8.	Richard Dent, 1983-89	81.0
9.	Bruce Smith, 1985-1991	78.0
10.	Simeon Rice, 1996-2002	77.5

 Watt's 91.5 career sacks are the second-most over a player's first 100 career regular-season games in NFL history.

MOST SACKS IN NFL HISTORY OVER FIRST 100 REGULAR-SEASON GAMES

RANK	PLAYER	SACKS
1.	Reggie White	105.0
2.	T.J. Watt	91.5
3.	Richard Dent	90.0
4.	J.J. Watt	87.5
	Myles Garrett	87.5

- Watt led the NFL with 22.5 sacks, tied with Pro Football Hall of Famer Michael Strahan (22.5 sacks in 2001) for the most in a season since 1982, when the individual sack became an official statistic.
- Watt was the fifth player to reach 22.0 sacks in a single season since 1982, when the individual sack became an official NFL statistic.

NFL SINGLE-SEASON SACK LEADERS

RANK	PLAYER, YEAR	SACKS
1.	T.J. Watt, 2021	22.5
	Michael Strahan, 2001	22.5
3.	Jared Allen, 2011	22.0
	Mark Gastineau, 1984	22.0
	Justin Houston, 2014	22.0
6.	Chris Doleman, 1989	21.0
	Reggie White, 1987	21.0
8.	Aaron Donald, 2018	20.5
	Lawrence Taylor, 1986	20.5
	J.J. Watt, 2012	20.5
	J.J. Watt, 2014	20.5

- Watt was the 12th player (13th season) to reach 20.0 sacks in a single season since 1982, when the individual sack became an official NFL statistic.
- Watt's 22.5 sacks in 2021, not only led the NFL but are the most in single-season franchise history (James Harrison, 16.0, 2008). His previous single-season high in sacks was 15.0 in 2020.
- Watt's 15.0 sacks in 2020 rank tied for third in single-season franchise history.
 His 14.5 sacks in 2019 rank fifth, his 14.0sacks in 2023 rank tied for seventh and his 13.0 sacks in 2018 rank tied for 10th in a season by a Steelers' defender since the statistic became official in 1982.
- Watt is the only player in franchise history with 13.0 or more sacks in multiple seasons.

STEELERS SINGLE-SEASON SACK LEADERS

RANK	PLAYER, YEAR	SACKS
1.	T.J. Watt, 2021	22.5
2.	James Harrison, 2008	16.0
3.	T.J. Watt, 2020	15.0
	Mike Merriweather, 1984	15.0
5.	T.J. Watt, 2019	14.5
	Alex Highsmith, 2022	14.5
7.	T.J. Watt, 2023	14.0
	Kevin Greene, 1994	14.0
	Keith Willis, 1983	14.0
10.	LaMarr Woodley, 2009	13.5
	Jason Gildon, 2000	13.5

 Watt, who has registered at least 13.0 sacks in five of his seven seasons in the NFL, is already recorded the fourth-most 13.0 or more sack seasons in League history.

MOST SEASONS WITH 13.0+ SACKS - SINCE 1982

RANK	PLAYER	SEASONS
1.	Reggie White	9
2.	Bruce Smith	7
3.	Kevin Greene	6
4.	T.J. Watt	5
5.	Nine other players tied with	4

 Watt's 91.5 career sacks are the most in the NFL since the start of the 2017 season.

NFL SACK LEADERS - SINCE 2017

RANK	PLAYER	SACKS
1.	T.J. Watt	91.5
2.	Myles Garrett	87.5
3.	Aaron Donald	81.0
4.	Cameron Jordan	71.0
5.	Chris Jones	70.5

- Watt has registered at least half a sack against 27 different teams, at least 1.0 sack against 24 teams and multiple sacks against 17 teams.
- Below is a look at his career regular-season sacks by opponent:

SACKS	TEAM	MOST RECENT
17.0	Cleveland Browns	vs. Cleveland, Jan. 8, 2023
14.0	Baltimore Ravens	vs. Baltimore, Dec. 11, 2022
11.0	Cincinnati Bengals	at Cincinnati, Nov. 26, 2023
4.0	Green Bay Packers	vs. Green Bay, Nov. 12, 2023
3.5	Tennessee Titans	vs. Tennessee. Dec. 19, 2021
3.5	Indianapolis Colts	vs. Indianapolis, Dec. 27, 2020
3.5	Jacksonville Jaguars	vs. Jacksonville, Oct. 29, 2023
3.0	Las Vegas Raiders	vs. Las Vegas, Sept. 19, 2021
3.0	San Francisco 49ers	vs. San Francisco, Sept. 10, 2023
3.0	Seattle Seahawks	vs. Seattle, Oct. 17, 2021
3.0	Atlanta Falcons	vs. Atlanta, Oct. 7, 2018
3.0	Chicago Bears	vs. Chicago, Nov. 8, 2021
2.5	Carolina Panthers	at Carolina, Dec. 18, 2020
2.5	Denver Broncos	vs. Denver, Sept. 20, 2020
2.5	Buffalo Bills	at Buffalo, Sept. 12, 2022
2.0	Miami Dolphins	vs. Miami, Oct. 28, 2019
2.0	L.A. Rams	vs. L.A. Rams, Nov. 10, 2019
1.0	Houston Texans	vs. Houston, Sept. 27, 2020
1.0	Philadelphia Eagles	vs. Philadelphia, Oct. 11, 2020
1.0	Washington Commanders	vs. Washington, Dec. 7, 2020

SACKS	TEAM	MOST RECENT
1.0	New England Patriots	vs. New England, Dec. 16, 2018
1.0	N.Y. Jets	at N.Y. Jets, Dec. 22, 2019
1.0	New Orleans Saints	at New Orleans, Dec. 23, 2018
1.0	Detroit Lions	vs. Detroit, Nov. 14, 2021
0.5	Arizona Cardinals	vs. Arizona, Dec. 3, 2023
0.5	Dallas Cowboys	at Dallas, Nov. 8, 2020
0.5	L.A. Chargers	at L.A. Chargers, Oct. 13, 2019
0.0	New York Giants	-
0.0	Kansas City Chiefs	-
0.0	Tampa Bay Buccaneers	-
0.0	Minnesota Vikings	-

- Watt has sacked QB Baker Mayfield 8.5 times in his career, more than he's sacked any other quarterback. Watt has brought down 42 different passers in his career, including 26 more than once.
- Below is a look at his career regular-season sacks by quarterback:

DI AVED

SAUKS	PLAYER	MUST RECENT
8.5	Baker Mayfield	vs. Cleveland, Jan. 3, 2022
7.5	Lamar Jackson	vs. Baltimore, Dec. 5, 2021
3.5	Jeff Driskel	vs. Denver, Sept. 20, 2020
3.5	Joe Burrow	vs. Cincinnati, Nov. 20, 2022
3.0	Brock Purdy	vs. San Francisco, Sept. 10, 2023
3.0	Jared Goff	vs. Detroit, Nov. 14, 2021
3.0	Justin Fields	vs. Chicago, Nov. 8, 2021
3.0	Philip Rivers	vs. Indianapolis, Dec. 27, 2020
3.0	Blake Bortles	at Jacksonville, Nov. 18, 2018
3.0	Matt Ryan	vs. Atlanta, Oct. 7, 2018
3.0	Tyrod Taylor	at Cleveland, Sept. 9, 2018
3.0	DeShone Kizer	vs. Cleveland, Dec. 31, 2017
2.5	Sam Darnold	at N.Y. Jets, Dec. 22, 2019
2.5	Josh Allen	at Buffalo, Sept. 12, 2022
2.5	Ryan Tannehill	vs. Tennessee, Dec. 19, 2021
2.5	Robert Griffin III	vs. Baltimore, Dec. 2, 2020
2.5	Andy Dalton	vs. Cincinnati, Sept. 30, 2019
2.5	Deshaun Watson	vs. Cleveland, Jan. 8, 2023
2.0	Jake Browning	at Cincinnati, Nov. 26, 2023
2.0	Jimmy Garropolo	at Las Vegas, Sept. 24, 2023
2.0	Tyler Huntley	at Baltimore, Jan. 9, 2021
2.0	Geno Smith	vs. Seattle, Oct. 17, 2021
2.0	Aaron Rodgers	at Green Bay, Oct. 3, 2021
2.0	Ryan Finley	at Cincinnati, Dec. 21, 2020
2.0	Ryan Fitzpatrick	vs. Miami, Oct. 28, 2019
1.5	Brian Hoyer	vs. Indianapolis, Nov. 3, 2019
1.0	Dorian Thompson-Robinson	at Cleveland, Nov. 19, 2023
1.0	Jordan Love	vs. Green Bay, Nov. 12, 2023
1.0	Will Levis	vs. Tennessee, Nov. 2, 2023
1.0		
	Anthony Brown	vs. Baltimore, Dec. 11, 2022
1.0	Anthony Brown Derek Carr	
1.0	'	vs. Baltimore, Dec. 11, 2022 vs. Las Vegas, Sept. 19, 2021 vs. Washington, Dec. 7, 2020
	Derek Carr	vs. Las Vegas, Sept. 19, 2021 vs. Washington, Dec. 7, 2020
1.0	Derek Carr Alex Smith	vs. Las Vegas, Sept. 19, 2021 vs. Washington, Dec. 7, 2020 vs. Philadelphia, Oct. 11, 2020
1.0	Derek Carr Alex Smith Carson Wentz	vs. Las Vegas, Sept. 19, 2021 vs. Washington, Dec. 7, 2020 vs. Philadelphia, Oct. 11, 2020 vs. Seattle, Sept. 15, 2019
1.0 1.0 1.0	Derek Carr Alex Smith Carson Wentz Russell Wilson	vs. Las Vegas, Sept. 19, 2021 vs. Washington, Dec. 7, 2020 vs. Philadelphia, Oct. 11, 2020 vs. Seattle, Sept. 15, 2019 at New Orleans, Dec. 23, 2018
1.0 1.0 1.0 1.0	Derek Carr Alex Smith Carson Wentz Russell Wilson Drew Brees	vs. Las Vegas, Sept. 19, 2021 vs. Washington, Dec. 7, 2020 vs. Philadelphia, Oct. 11, 2020 vs. Seattle, Sept. 15, 2019
1.0 1.0 1.0 1.0 1.0	Derek Carr Alex Smith Carson Wentz Russell Wilson Drew Brees Tom Brady Cam Newton	vs. Las Vegas, Sept. 19, 2021 vs. Washington, Dec. 7, 2020 vs. Philadelphia, Oct. 11, 2020 vs. Seattle, Sept. 15, 2019 at New Orleans, Dec. 23, 2018 vs. New England, Dec. 16, 2018 at Carolina, Nov. 8, 2018
1.0 1.0 1.0 1.0 1.0 1.0	Derek Carr Alex Smith Carson Wentz Russell Wilson Drew Brees Tom Brady Cam Newton Joe Flacco	vs. Las Vegas, Sept. 19, 2021 vs. Washington, Dec. 7, 2020 vs. Philadelphia, Oct. 11, 2020 vs. Seattle, Sept. 15, 2019 at New Orleans, Dec. 23, 2018 vs. New England, Dec. 16, 2018 at Carolina, Nov. 8, 2018 vs. Baltimore, Dec. 10, 2017
1.0 1.0 1.0 1.0 1.0 1.0 1.0	Derek Carr Alex Smith Carson Wentz Russell Wilson Drew Brees Tom Brady Cam Newton Joe Flacco Brett Hundley	vs. Las Vegas, Sept. 19, 2021 vs. Washington, Dec. 7, 2020 vs. Philadelphia, Oct. 11, 2020 vs. Seattle, Sept. 15, 2019 at New Orleans, Dec. 23, 2018 vs. New England, Dec. 16, 2018 at Carolina, Nov. 8, 2018 vs. Baltimore, Dec. 10, 2017 vs. Green Bay, Nov. 26, 2017
1.0 1.0 1.0 1.0 1.0 1.0 1.0 1.0	Derek Carr Alex Smith Carson Wentz Russell Wilson Drew Brees Tom Brady Cam Newton Joe Flacco	vs. Las Vegas, Sept. 19, 2021 vs. Washington, Dec. 7, 2020 vs. Philadelphia, Oct. 11, 2020 vs. Seattle, Sept. 15, 2019 at New Orleans, Dec. 23, 2018 vs. New England, Dec. 16, 2018 at Carolina, Nov. 8, 2018 vs. Baltimore, Dec. 10, 2017

 Watt recorded 61.0 sacks in 53 career games at Acrisure Stadium. He has

NFL QUARTERBACK HIT LEADERS — SINCE 2017 collected at least half a sack in 37 of the last 43 home games. No player has registered more sacks over the first 53 career home games in NFL history.

MOST SACKS IN NEI HISTORY OVER FIRST 53 CAREER HOME GAMES

RANK	PLAYER	SACKS
1.	T.J. Watt	61.0
2.	Derrick Thomas	54.5
3.	Reggie White	50.0
4.	J.J. Watt	48.0
5.	Jared Allen	43.0

• Watt has recorded at least 1.5 sacks in 25 career games, which is the most by a MOST TFL IN FIRST SEVEN SEASONS IN NFL HISTORY Steeler since 1982, when the individual sack became an official statistic.

MOST GAMES WITH AT LEAST 1.5 SACKS IN FRANCHISE HISTORY

RANK	PLAYER	GAMES
1.	T.J. Watt	25
2.	James Harrison	19
3.	Jason Gildon	17
4.	LaMarr Woodley	16
5.	Joey Porter	14
	Cameron Heyward	14

• Watt has recorded at least 2.0 sacks in 20 career games, which is the most by a Steeler since 1982, when the individual sack became an official statistic.

MOST GAMES WITH AT LEAST 2.0 SACKS IN FRANCHISE HISTORY

RANK	PLAYER	GAMES
1.	T.J. Watt	20
2.	James Harrison	17
3.	Jason Gildon	15
4.	LaMarr Woodley	13
	Joey Porter	13

• Watt has recorded at least 3.0 sacks in six career games, which is tied for the most by a Steeler since 1982, when the individual sack became an official statistic.

MOST GAMES WITH AT LEAST 3.0 SACKS IN FRANCHISE HISTORY

RANK	PLAYER	GAMES
1.	T.J. Watt	6
	James Harrison	6
3.	Joey Porter	5
4.	Mike Merriweather	3
	Chad Brown	3

T.J. (S)WATT THE QUARTERBACK

· LB T.J. Watt's 189 QB hits are the third-most over a player's first seven seasons in NFL history.

MOST OB HITS IN FIRST SEVEN SEASONS IN NFL HISTORY

RANK	PLAYER	QB HITS
1.	J.J. Watt	218
2.	Aaron Donald	200
3.	T.J. Watt	189
4.	Von Miller	171
5.	Myles Garrett	168

· Watt's 189 QB hits lead the NFL since entering the League in 2017.

RANK	PLAYER	QB HITS
1.	T.J. Watt	189
2.	Aaron Donald	177
3.	Myles Garrett	168
4.	Chris Jones	156
5.	Matt Judon	155

T.J. WATT KNOWS THE TFL

 LB T.J. Watt's 102 tackles for loss are the fifth-most over a player's first seven seasons in NFL history.

RANK	PLAYER	TFL
1.	J.J. Watt	136
2.	Aaron Donald	131
3.	Von Miller	111
4.	Lavonte David	106
5.	T.J. Watt	102

· Watt's 102 tackles for loss are the second-most in the NFL since entering the League in 2017.

NFL TFL LEADERS - SINCE 2017

RANK	PLAYER	TFL
1.	Aaron Donald	116
2.	T.J. Watt	102
3.	Cameron Jordan	90
	Myles Garrett	90
5.	Matt Judon	83
	Danielle Hunter	83
	Maxx Crosby	83

WATT WRESTLES AWAY THE FOOTBALL

• LB T.J. Watt's 26 forced fumbles are the fourth-most over a player's first seven seasons in NFL history.

MOST FORCED FUMBLES IN FIRST SEVEN SEASONS IN NEL HISTORY

RANK	PLAYER	FF
1.	Dwight Freeney	35
2.	Robert Mathis	33
3.	DeMarcus Ware	27
4.	T.J. Watt	26
5.	Julius Peppers	25

· Watt's 26 forced fumbles are the most in the NFL since entering the League in 2017.

NFL FORCED FUMBLE LEADERS - SINCE 2017

RANK	PLAYER	FF
1.	T.J. Watt	26
2.	Khalil Mack	22
3.	Aaron Donald	20
	Chandler Jones	20
5.	Shaquille Leonard	17
	Yannick Ngakoue	17
	Demarcus Lawrence	17
	Myles Garrett	17
	Haason Reddick	17

Watt's 26 career forced fumbles are the second-most by a Steelers player since
 MOST GAMES PLAYED – FRANCHISE HISTORY

STEELERS FORCED FUMBLE LEADERS - SINCE 1994

RANK	PLAYER	GP	FF
1.	James Harrison	177	32
2.	T.J. Watt	100	26
3.	Joey Porter	122	18
	Jason Gildon	158	18
5.	Levon Kirkland	144	14

· Watt's 10 fumble recoveries are tied for the second-most in the NFL since the start of the 2017 season.

NFL FUMBLE RECOVERIES LEADERS - SINCE 2017

RANK	PLAYER	FR
1.	Lavonte David	12
2.	T.J. Watt	10
	Vonn Bell	10
	Justin Houston	10
5.	Six different players tied with	9

· Watt's 35 combined interceptions, forced fumbles and fumble recoveries are the most in the NFL since the start of the 2019 season.

NFL COMBINED (INT, FF, FR) LEADERS - SINCE 2019

RANK	PLAYER	INT.	FF	FR	TOT.
1.	T.J. Watt	6	19	10	35
2.	Justin Simmons	23	4	3	30
3.	Shaquille Leonard	10	13	5	28
4.	Minkah Fitzpatrick	17	4	5	26
	J.C. Jackson	23	1	2	26
	Vonn Bell	7	10	9	26

LET MY CAMERON GO

- DT Cameron Heyward returned to the lineup in Week 9 vs. Tennessee. He was placed on the Reserve/Injured List following Week 1 vs. San Francisco.
- The Steelers' run defense has rebounded following Heyward's return.

RUSHING WEEKS 1-8 VS. WEEK 9-14

WEEKS 1-8 (NFL RANK)		WEEKS	9-14 (NFL RANK)		
	Rushing Stats				
137.1 (27th)	Rush Yar	ds/Game	95.5 (7th)		
4.5 (27th)	Yards	/Rush	3.8 (t-6th)		
62.9 (t-14th)	Def. Rush Success Pct.		71.6% (1st)		
0.57 (t-6th)	Rush TDs/Game		0.67 (9th)		
7.0 (17th)	1st Downs by Rush/Game		4.3 (5th)		
23.1 (16th)	First Dowr	n Rush Pct.	17.1% (1st)		
3.3 (t-20th)	10+ Yard Rushes/Game		1.8 (t-5th)		
10.8 (18th)	10+ Yard Rush Pct.		7.2 (3rd)		
1.49 (22nd)	Yards Before	Contact/Rush	0.51 (1st)		

 Heyward has played in 190 regular-season games for the Steelers, which ranks seventh in franchise history and third among defensive players (Donnie Shell, 201; Mel Blount 200).

RANK	PLAYER	GAMES
1.	Ben Roethlisberger (2004-21)	249
2.	Mike Webster (1974-88)	220
3.	Hines Ward (1998-2011)	217
4.	Donnie Shell (1974-87)	201
5.	Mel Blount (1970-83)	200
6.	Gary Anderson (1982-94)	197
7.	Cameron Heyward (2011-)	190
8.	Dermontti Dawson (1988-2000)	184
9.	Deshea Townsend (1998-2009)	183
10.	Ray Mansfield (1964-76)	182

· Heyward has played in 190 regular-season games, which ranks 25th in NFL history among defensive tackles.

MOST GAMES PLAYED BY DEFENSIVE TACKLE - NFL HISTORY

RANK	PLAYER	GAMES
1.	Ted Washington (1991-2007)	236
2.	Keith Traylor (1991-2007)	229
3.	Justin Smith (2001-14)	217
4.	John Randle (1990-2003)	219
	Jeff Zgonina (1993-2009)	219
6.	Alan Page (1967-81)	218
7.	Dave Butz (1973-88)	216
8.	Domata Peko Sr. (2006-20)	214
9.	Steve McMichael (1980-94)	213
	Henry Thomas (1987-2000)	213
25.	Cameron Heyward (2011-)	190

· Heyward has registered 13.5 sacks in 24 career games vs. Cincinnati, which is the most by a player against the Bengals in League history (Terrell Suggs, 12.5, had the previous record and it took him 29 career games).

CAREER SACK LEADERS VS. CINCINNATI

RANK	PLAYER, GAMES PLAYED	SACKS
1.	Cameron Heyward, 24 GP	13.5
2.	Terrell Suggs, 29 GP	12.5
3.	Jason Gildon, 20 GP	12.0
	Myles Garrett, 10 GP	12.0
5.	T.J. Watt, 12 GP	11.0
	Greg Lloyd, 17 GP	11.0

· The only other Steelers players with 13.5+ sacks against a single opponent is T.J. Watt (17.0 vs. Cleveland, 14.0 vs. Baltimore) and James Harrison (16.0 vs. Baltimore).

FRANCHISE SACK LEADERS VS. SINGLE OPPONENT

RANK	PLAYER, OPPONENT (GP)	SACKS
1.	T.J. Watt vs. Cleveland (12)	17.0
2.	James Harrison vs. Baltimore (25)	16.0
3.	T.J. Watt vs. Baltimore (13)	14.0
4.	Cameron Heyward vs. Cincinnati (23)	13.5
5.	Jason Gildon vs. Cincinnati (20)	12.0

- · Heyward is the only defensive lineman in franchise history with 9.0 or more sacks in at least five seasons.
- · Heyward is the only defensive lineman in franchise history with 10.0 or more sacks in at least three seasons.

STEELERS DEFENSIVE LINEMAN SINGLE-SEASON SACK LEADERS

RANK	PLAYER, YEAR	SACKS
1.	Keith Willis, 1983	14.0
2.	Cameron Heyward, 2017	12.0
	Keith Willis, 1986	12.0
4.	Stephon Tuitt, 2020	11.0
5.	Cameron Heyward, 2022	10.5
6.	Cameron Heyward, 2021	10.0
7.	Cameron Heyward, 2019	9.0
8.	Ray Seals, 1995	8.5
9.	Cameron Heyward, 2018	8.0
	Aaron Smith, 2004	8.0
	Kimo von Oelhoffen, 2003	8.0
	Aaron Smith, 2001	8.0

- · Heyward is the lone defensive tackle in the NFL with 10.0 or more sacks in each of the last two seasons (2021, 2022).
- Heyward's streak of two straight seasons with 10.0 or more sacks is tied for the
 NFL CAREER SACK LEADERS BY DEFENSIVE TACKLE fifth-longest by a defensive tackle since 1982.
- · Heyward is the 10th defensive tackle since 1982 to have 10.0 or more sacks in consecutive seasons.

MOST CONSECUTIVE 10.0+ SACK SEASONS BY DEFENSIVE TACKLE -**SINCE 1982**

RANK	PLAYER	SEASONS
1.	John Randle	8 (1992-99)
2.	Aaron Donald	5 (2017-21)
3.	Bill Pickel	3 (1984-86)
	Randy White	3 (1983-85)
5.	Cameron Heyward	2 (2021-22)
	Keith Millard	2 (1985-86)
	Kevin Williams	2 (2003-04)
	Rod Coleman	2 (2004-05)
	Trevor Pryce	2 (1999-2000)
	Warren Sapp	2 (1999-2000)

· Heyward's three seasons of 10.0 or more sacks are tied for the fourth-most by a defensive tackle since 1982.

MOST 10.0+ SACK SEASONS BY DEFENSIVE TACKLE - SINCE 1982

RANK	PLAYER, YEARS	SEASONS
1.	John Randle	9
2.	Aaron Donald	6
3.	Warren Sapp	4
4.	Cameron Heyward	3
	Bill Pickel	3
	Geno Atkins	3
	Keith Millard	3
	Randy White	3
	Rod Coleman	3
	Steve McMichael	3
	Trevor Pryce	3

· Heyward's seven seasons of 7.0 or more sacks are tied for the fourth-most by a defensive tackle since 1982.

MOST 7.0+ SACK SEASONS BY DEFENSIVE TACKLE - SINCE 1982

RANK	PLAYER. YEARS	SEASONS
1.	John Randle	12
2.	Steve McMichael	9
3.	Aaron Donald	8
4.	Cameron Heyward	7
	Calais Campbell	7
	Warren Sapp	7
	Henry Thomas	7
	Trevor Pryce	7
9.	Geno Atkins	6
	Ray Childress	6
	Justin Smith	6

· Heyward's 80.5 career sacks are the ninth-most by a defensive tackle in NFL history.

RANK	PLAYER, YEARS	SACKS	
1.	John Randle, 1990-2003	137.5	
2.	Aaron Donald, 2014-23	109.0	
3.	Warren Sapp, 1995-2007	96.5	
4.	Steve McMichael, 1980-94	95.0*	
5.	Henry Thomas, 1987-2000	93.5	
6.	Trevor Pryce, 1997-2010	92.0	
7.	Justin Smith, 2001-14	87.0	
8.	La'Roi Glover, 1996-2008	83.5	
9.	Cameron Heyward, 2011-23	80.5	
10.	Ray Childress, 1985-1996	76.5*	
*indicates s	*indicates stat was not tracked during some included years		

· Heyward's 80.5 career sacks are the most by a Steelers' defensive lineman since 1982, second-most by an active NFL defensive tackle, tied for second-most in franchise history and tied for second-most by a Steeler since 1982.

STEELERS DEFENSIVE LINEMAN CAREER SACK LEADERS - SINCE 1982

RANK	PLAYER, YEARS	SACKS
1.	Cameron Heyward, 2011-23	80.5
2.	Keith Willis, 1982-91	59.0
3.	Aaron Smith, 1999-2011	44.0
4.	Stephon Tuitt, 2014-20	34.5
5.	Brett Keisel, 2002-14	30.0

STEELERS CAREER SACK LEADERS

RANK	PLAYER, YEARS	SACKS
1.	T.J. Watt, 2017-23	91.5
2.	Cameron Heyward, 2011-22	80.5
	James Harrison, 2002, 2004-12, 2014-17	80.5
4.	Jason Gildon, 1994-2003	77.0
5.	L.C. Greenwood, 1969-81	73.5
6.	Joe Greene, 1969-81	66.0
7.	Joey Porter, 1999-2006	60.0
8.	Keith Willis, 1982-91	59.0
9.	LaMarr Woodley, 2007-13	57.0
10.	Grea Llovd, 1998-97	53.5

39

ACTIVE NFL SACK LEADERS BY DEFENSIVE TACKLES

RANK	PLAYER	SACKS
1.	Aaron Donald	109.0
2.	Cameron Heyward	80.5
3.	Chris Jones	72.5
4.	Fletcher Cox	69.0
5.	DeForest Buckner	58.5

· Heyward's 117 tackles for loss are the second-most by an active NFL defensive tackle.

ACTIVE NFL TFL LEADERS BY DEFENSIVE TACKLES

RANK	PLAYER	TFL
1.	Aaron Donald	173
2.	Cameron Heyward	117
3.	Fletcher Cox	87
4.	DeForest Buckner	77
5.	Chris Jones	74

• Heyward's 639 tackles are the second-most by an active NFL defensive tackle.

ACTIVE NFL TACKLE LEADERS BY DEFENSIVE TACKLES

RANK	PLAYER	TACKLES
1.	Linval Joseph	671
2.	Cameron Heyward	639
3.	Aaron Donald	533
4.	DeForest Buckner	526
5.	Fletcher Cox	510

Heyward's 46 passes defended are the most among active NFL defensive tackles.

ACTIVE NEL PASSES DEFENDED LEADERS BY DEFENSIVE TACKLES

RANK	PLAYER	PDS
1.	Cameron Heyward	46
2.	Chris Jones	36
3.	Shelby Harris	33
4.	DeForest Buckner	26
5.	Jordan Phillips	23

- The Steelers are now 13-0-1 when he has a multi-sack game and 10-0-1 when NFL TAKEAWAY (INT AND FR) LEADERS SINCE 2019 he has at least 2.0 sacks.
- Heyward's 325 tackles are tied for the second-most among defensive tackles in the NFL since the start of the 2019 season.

NFL TACKLE LEADERS BY DEFENSIVE TACKLES - SINCE 2019

RANK	PLAYER	TACKLES
1.	Christian Wilkins	335
2.	Cameron Heyward	325
	DeForest Buckner	325
4.	Jonathan Allen	298
5.	Daron Payne	276

· Heyward's 22 passes defended are the second-most among defensive tackles in the NFL since the start of the 2019 season.

NFL PASSES DEFENDED LEADERS BY DEFENSIVE TACKLES - SINCE 2019

RANK	PLAYER	PDS
1.	Shelby Harris	26
2.	Cameron Heyward	22
3.	Chris Jones	20
	Jeffrey Simmons	20
5.	Christian Wilkins	19
	Shy Tuttle	19
	Derrick Brown	19

 Heyward's 35.5 sacks are the fourth-most among defensive tackles in the NFL since the start of the 2019 season.

NEL SACK LEADERS BY DEFENSIVE TACKLES - SINCE 2019

RANK	PLAYER	SACKS
1.	Aaron Donald	49.5
2.	Chris Jones	48.5
3.	DeForest Buckner	37.5
4.	Cameron Heyward	35.5
5.	Jayon Hargraye	33.0

 Heyward's 52 tackles for loss are the second-most among defensive tackles in the NFL since the start of the 2019 season.

NEL TACKLES FOR LOSS LEADERS BY DEFENSIVE TACKLES - SINCE 2019

RANK	PLAYER	TFLS
1.	Aaron Donald	76
2.	Cameron Heyward	52
3.	DeForest Buckner	48
4.	Jonathan Allen	45
	Chris Jones	45

FITZPATRICK DOES IT AGAIN

- · S Minkah Fitzpatrick, three-time Associated Press First Team All-Pro (2019, 2020, 2022), led the Steelers with 54 tackles (37 solo) when he suffered an injury in Week 8 vs. Jacksonville. He missed the next four games before returning in Week 13 vs. Arizona.
- · Fitzpatrick's 22 total takeaways (17 interceptions and five fumble recoveries) are tied for the fourth-most in the NFL since the start of the 2019 season.

RANK	PLAYER	INT.	FR	TOT.
1.	Justin Simmons	23	3	26
2.	J.C. Jackson	23	2	25
3.	Tyrann Mathieu	19	5	23
4.	Minkah Fitzpatrick	17	5	22
	Xavien Howard	18	4	22

· Fitzpatrick's 17 interceptions are the seventh-most in the NFL since the start of the 2019 season.

NFL INTERCEPTION LEADERS - SINCE 2019

RANK	PLAYER	INTS
1.	J.C. Jackson	23
	Justin Simmons	23
3.	Tyrann Mathieu	19
4.	Trevon Diggs	18
	Xavien Howard	18
	Quandre Diggs	18
7.	Minkah Fitzpatrick	17

 Fitzpatrick's 26 combined interceptions (17), forced fumbles (four) and fumble
 MOST OB HITS IN A GAME – 2023 recoveries (five) are tied for the fourth-most in the NFL since the start of the 2019 ceason

NFL COMBINED (INT, FF, FR) LEADERS - SINCE 2019

RANK	PLAYER	INT.	FF	FR	TOT.
1.	T.J. Watt	6	19	10	35
2.	Justin Simmons	23	4	3	30
3.	Shaquille Leonard	10	13	5	28
4.	Minkah Fitzpatrick	17	4	5	26
	J.C. Jackson	23	1	2	26
	Vonn Bell	7	10	9	26

• Fitzpatrick's five defensive TDs are tied for the second-most in the NFL among active players.

NEL ACTIVE DEFENSIVE TOUCHDOWN LEADERS

RANK	PLAYER	TDS
1.	Eddie Jackson	6
2.	Minkah Fitzpatrick	5
	Darius Slay	5
	Deion Jones	5
	Daron Bland	5

• Fitzpatrick's five defensive TDs are tied for the NFL since he entered the League in 2018.

NFL DEFENSIVE TOUCHDOWN LEADERS - SINCE 2018

RANK	PLAYER	TDS
1.	Minkah Fitzpatrick	5
	Darius Slay	5
	Marcus Peters	5
	Daron Bland	5
5.	Eddie Jackson	4
	Denzel Ward	4
	Troy Hill	4

- Fitzpatrick became the fourth player in NFL history with an interception return for TD in four of his first five seasons, joining Nate Clements, Pro Football Hall of Famer Ken Houston and Deion Jones.
- · Fitzpatrick has two career multi-interception games (2018-22).

FITZPATRICK BLOCK PARTY

 Minkah Fitzpatrick returned an interception for a TD and blocked an extra-point at Cincinnati in Week 1 of 2022 at Cincinnati. He is one of five players to have a pick-6 and a blocked kick in the same game since 2000 and the only to have a blocked extra-point and a pick-6 in the same game over the span.

PLAYERS WITH INT TD AND BLOCKED KICK IN SAME GAME SINCE 2000

PLAYER, TEAM	OPPONENT
Minkah Fitzpatrick, Pittsburgh Steelers	at CIN (09/11/2022) — PAT
Jonathan Jones, New England Patriots	vs. IND (11/06/2022) – Punt
Patrick Chung, New England Patriots	at MIA (10/04/2010) - Punt & FG
Julius Peppers, Carolina Panthers	at TB (11/28/2004) - FG
Chad Williams, Baltimore Ravens	at CIN (12/01/2002) - Punt

ALEX(ANDER) THE GREAT

- · LB Alex Highsmith recorded four tackles (two solo), 2.0 sacks, two tackles for loss and a career-high five QB hits in Week 9 vs. Tennessee.
- · His five QB hits are tied for the most in a game in the NFL this season.

RANK	PLAYER VS. OPP. (WEEK)	QBH
1.	Alex Highsmith vs. Tennessee (Week 9)	5
	T.J. Watt vs. San Francisco (Week 1)	5
	Myles Garrett vs. Tennessee (Week 3)	5
	Josh Sweat vs. Minnesota (Week 2)	5
	Dexter Lawrence vs. N.Y. Jets (Week 8)	5
	Sam Hubbard vs. Seattle (Week 6)	5

· His five QB hits are tied for the sixth-most in a game by a Steelers player since

MOST OB HITS BY STEELERS PLAYER IN A GAME - SINCE 2001

RANK	PLAYER VS. OPP. (WEEK, YEAR)	QBH
1.	James Harrison vs. Baltimore (Week 9, 2011)	7
2.	Jason Worilds at Cleveland (Week 12, 2013)	6
	T.J. Watt vs. Atlanta (Week 5, 2018)	6
	James Harrison vs. Baltimore (Week 9, 2007)	6
	T.J. Watt vs. Baltimore (Week 13, 2021)	6
6.	Alex Highsmith vs. Tennessee (Week 9, 2023)	5
	T.J. Watt vs. San Francisco (Week 1, 2023)	5
	T.J. Watt at Baltimore (Week 8, 2020)	5
	Cameron Heyward at Cincinnati (Week 12, 2019)	5
	T.J. Watt at Buffalo (Week 1, 2021)	5
	T.J. Watt vs. Cleveland (Week 17, 2021)	5

· Highsmith is one of two players this season to register 2.0 sacks, two tackles for loss and five QB hits in the same game.

NFL PLAYERS WITH 2.0 SACKS, 2 TFL AND 5 QBH IN A GAME - 2023

	SACKS	TFL	QBH
Alex Highsmith vs. Tennessee (Week 9)	2.0	2	5
Myles Garrett vs. Tennessee (Week 3)	3.5	3	5

- · Highsmith registered two tackles (two solo), 1.0 sack, one forced fumble and one strip sack in Week 5 vs. Baltimore.
- He recorded seven tackles (five solo), 1.0 sack, one strip sack, one forced fumble, two quarterback hits, one tackle for loss, one interception and one pass defensed in Week 2 vs. Cleveland.
- · His interception return for TD came nine seconds into game against the Browns. It was the fastest TD to open a game for the Steelers since the 1970 AFL-NFL merger.
- The previous mark was 12 seconds into the game, and it came on Jan. 9, 1983 vs. San Diego (AFC Wildcard, Guy Ruff recovered a fumble on the opening kickoff).
- Highsmith picked off Deshaun Watson on the Browns' first offensive play of the game and returned 30 yards for a TD. It marked the first interception return for TD since Week 1 of 2022 (Minkah Fitzpatrick at Cincinnati) and first interception return for TD by a linebacker since Week 8 of 2020 (Robert Spillane at Baltimore).
- It also marked the first interception return for TD at home since Week 12 of 2020 (Joe Haden vs. Baltimore) and first interception return for TD at home by a linebacker since Week 14 of 2010 (LaMarr Woodley vs. Cincinnati).
- · Highsmith finished with eight tackles (five solo), two quarterback hits, two tackles for loss and 1.0 sack, bringing his sack total to 6.0 on the season and 28.5 in his career (2020-23).
- · Highsmith's 21.5 sacks are tied for the 10th-most in the NFL since the start of the 2022 season.

NFL SACK LEADERS - SINCE 2022

RANK	PLAYER	SACKS
1.	Myles Garrett	29.0
2.	Nick Bosa	28.0
3.	Haason Reddick	27.0
4.	Micah Parsons	26.0
	Maxx Crosby	26.0
6.	Danielle Hunter	24.0
7.	Chris Jones	23.0
	Khalil Mack	23.0
9.	Trey Hendrickson	21.5
10.	Alex Highsmith	20.5
	Josh Allen	20.5

· Highsmith's 14.5 sacks in 2022 were tied for the fifth-most in single-season franchise history.

STEELERS SINGLE-SEASON SACK LEADERS

RANK	PLAYER, YEAR	SACKS
1.	T.J. Watt, 2021	22.5
2.	James Harrison, 2008	16.0
3.	T.J. Watt, 2020	15.0
	Mike Merriweather, 1984	15.0
5.	T.J. Watt, 2019	14.5
	Alex Highsmith, 2022	14.5
7.	T.J. Watt, 2023	14.0
	Kevin Greene, 1994	14.0
	Keith Willis, 1983	14.0
10.	LaMarr Woodley, 2009	13.5
	Jason Gildon, 2000	13.5

· Highsmith's seven forced fumbles are the most in the NFL since the start of the 2022 season.

NFL FORCED FUMBLE LEADERS - SINCE 2022

RANK	PLAYER	FF
1.	Alex Highsmith	7
	Bradley Chubb	7
	Khalil Mack	7
4.	Josh Allen	6
	Haason Reddick	6
	Myles Garrett	6
	Bobby Okereke	6
	Haason Reddick	6

• Highsmith six strip sacks are tied for the most in the NFL since the start of the 2022 season

NFL STRIP SACKS LEADER - SINCE 2022

RANK	PLAYER	STRIP SACKS
1.	Alex Highsmith	6
	Haason Reddick	6
	Myles Garrett	6
	Bradley Chubb	6
5.	Josh Allen	5
	Trey Hendrickson	5
	Darrell Taylor	5
	Khalil Mack	5

• Highsmith has recorded 24.5 sacks in his last 33 games, dating back to Week 16 • His 25 passes defensed are tied for the sixth-most in the NFL since the start of of the 2021 season, which is the ninth-most in the NFL over the span.

NFL SACK LEADERS SINCE WEEK 16 OF 2021

PLAYER	SACKS
Myles Garrett	30.0
Maxx Crosby	29.0
Nick Bosa	28.5
Micah Parsons	27.0
Haason Reddick	27.0
Chris Jones	25.0
T.J. Watt	24.5
Danielle Hunter	24.0
Alex Highsmith	23.5
Khalil Mack	23.0
	Myles Garrett Maxx Crosby Nick Bosa Micah Parsons Haason Reddick Chris Jones T.J. Watt Danielle Hunter Alex Highsmith

· Highsmith has recorded seven strip sacks in his last 33 games, dating back to Week 16 of the 2021 season, which is the most in the NFL over the span.

NFL STRIP SACK LEADERS SINCE WEEK 16 OF 2021

RANK	PLAYER	STRIP SACKS
1.	Alex Highsmith	7
2.	Hasson Reddick	6
	Myles Garrett	6
	Bradley Chubb	6
5.	Josh Allen	5
	Trey Hendrickson	5
	Darrell Taylor	5
	Khalil Mack	5

· Highsmith has registered eight forced fumbles in his last 33 games, dating back to Week 16 of the 2021 season, which is the most in the NFL over the span.

NFL FORCED FUMBLES LEADERS SINCE WEEK 16 OF 2021

RANK	PLAYER	FF
1.	Alex Highsmith	8
2.	Bradley Chubb	7
	Khalil Mack	7
4.	Josh Allen	6
	Hasson Reddick	6
	Myles Garrett	6
	Bobby Okereke	6
	Trent McDuffie	6

ALL THINGS COVERED

· Three-time NFL All-Pro CB Patrick Peterson has registered six interceptions since the start of the 2022 season, which is tied for the eighth-most in the NFL.

NFL INTERCEPTION LEADERS - SINCE 2022

RANK	PLAYER	INT
1.	Daron Bland	13
2.	Justin Simmons	9
	Jessie Bates	9
4.	Tariq Woolen	8
5.	Talanoa Hufanga	7
	Rasul Douglas	7
	Jalen Ramsey	7
8.	Patrick Peterson	6
	Minkah Fitzpatrick	6
	Levi Wallace	6
	Eight other players tied	6

the 2022 season.

NEL PASSES DEFENSED LEADERS - SINCE 2022

RANK	PLAYER	PD
1.	Darious Williams	35
2.	Charvarius Ward	31
3.	Sauce Gardner	30
5.	James Bradberry	28
4.	Darius Slay	29
6.	Patrick Peterson	25
	Denzel Ward	25
	Tariq Woolen	25
	Martin Emerson	25
10.	Rasul Douglas	24

 Since entering the league in 2011, Peterson has recorded 35 interceptions, which is the second-most in the NFL over the span.

NFL INTERCEPTION LEADERS - SINCE 2011

RANK	PLAYER	INT
1.	Richard Sherman	37
2.	Patrick Peterson	35
3.	Harrison Smith	34
4.	Tashaun Gipson	33
	Marcus Peters	33

• Since entering the league in 2011, Peterson has recorded 121 passes defensed. which is the sixth-most in the NFL over the span.

NFL PASSES DEFENSED LEADERS - SINCE 2011

RANK	PLAYER	PDS
1.	Darius Slay	148
2.	Stephon Gilmore	138
3.	Joe Haden	137
4.	Janoris Jenkins	125
5.	Johnathan Joseph	124
6.	Patrick Peterson	121

• His 35 interceptions are the most among active players in the NFL.

NFL ACTIVE INTERCEPTION LEADERS

RANK	PLAYER	INT
1.	Patrick Peterson	35
2.	Harrison Smith	34
3.	Tashaun Gipson	33
4.	Tyrann Mathieu	32
5.	Stephon Gilmore	31

• His 121 passes defensed are the third-most among active players in the NFL.

NFL ACTIVE PASSES DEFENSED LEADERS

RANK	PLAYER	PDS
1.	Darius Slay	148
2.	Stephon Gilmore	138
3.	Patrick Peterson	121
4.	Kareem Jackson	110
	James Bradberry	110

· Peterson, who was chosen with the fifth overall pick in the 2011 NFL Draft and eight-time Pro Bowl selection, has at least one interception in each of his 13 NFL seasons, which is the league's longest active streak.

NEL ACTIVE STREAK OF CONSECUTIVE SEASONS WITH INTERCEPTION

RANK	PLAYER	SEASONS
1.	Patrick Peterson	13
2.	Tashaun Gipson	11
	Stephon Gilmore	11
4.	Tyrann Mathieu	10
	Duron Harmon	10

FROM THE OPENING KICK

- Pittsburgh took the opening kickoff and marched 75 yards on nine plays (4:59), capped off by a four-vard TD run from Naiee Harris in Week 10 vs. Green Bay. The TD was the Steelers second of the season on their opening drive (second consecutive week).
- The Steelers registered TDs on their opening drives in back-to-back games for the first time since Week 9 and 10 of 2021 (vs. Chicago and vs. Detroit).
- · Pittsburgh registered TDs on its first two offensive drives of the game in Week 10 vs. Green Bay. The Steelers have not posted TDs on their first two drives of a game since Week 15 of 2022 (at Carolina).
- · The Steelers scored on its opening three drives of a game in Week 10 vs. Green Bay for the first time since Week 13 of 2022 (at Atlanta).

CONVERTING WHEN IT MATTERS

- The Steelers have converted on 16 of 28 fourth-down attempts since the start of the 2022 season, which ranks seventh in the NFL in fourth down-conversion percentage (57.1%).
- · Pittsburgh has improved significantly since 2021, when they ranked 24th (47.6%).

HIGHEST FOURTH-DOWN CONVERSION PCT. - SINCE 2022

RANK	TEAM	4TH%
1.	L.A. Rams	70.6
2.	Philadelphia Eagles	69.8
3.	Tampa Bay Buccaneers	58.5
	Minnesota Vikings	58.5
5.	Kansas City Chiefs	58.3
6.	Buffalo Bills	57.7
7	Pittshurah Steelers	57.1

PROTECTING THE OB

- Pittsburgh did not allow a sack in Week 13 vs. Arizona.
- · Pittsburgh did not allow a sack in the Week 9 victory over Tennessee. It marked the first time that the Steelers held their opponent without a sack since Week 16 of 2022 vs. Las Vegas Raiders.
- It also marked the first time that the Titans did not record a sack since Week 14 of 2022 vs. Jacksonville Jaguars.
- · Since the start of the 2019 season, Pittsburgh ranks eight in most games without allowing multiple sacks (34).

MOST GAMES WITHOUT ALLOWING MULTIPLE SACKS - SINCE 2019

RANK	TEAM	GAMES
1.	Kansas City Chiefs	45
2.	Buffalo Bills	40
	Green Bay Packers	40
4.	Tampa Bay Buccaneers	39
5.	L.A. Rams	37
	Dallas Cowboys	37
7.	New Orleans Saints	36
8.	Pittsburgh Steelers	34
9.	Indianapolis Colts	33
10.	Cleveland Browns	30
	San Francisco 49ers	30
	Las Vegas Raiders	30

 Since the start of the 2019 season, Pittsburgh ranks fourth in sacks allowed per
 TRUBISKY ON THIRD DOWN VS. TAMPA BAY IN 2022 pass attempt (5.0%).

NFL FEWEST SACKS ALLOWED PER PASS ATTEMPT - SINCE 2019

RANK	TEAM	SACKS ALLOWED PCT.
1.	Kansas City Chiefs	3.8
2.	Tampa Bay Buccaneers	4.3
3.	Buffalo Bills	4.9
4.	Pittsburgh Steelers	5.0
5.	Dallas Cowboys	5.1

 Pittsburgh has allowed 149 sacks since the start of the 2019 season, which is the fifth-fewest in the NFL over the span.

NFL FEWEST SACKS ALLOWED - SINCE 2019

RANK	TEAM	SACKS ALLOWED
1.	Kansas City Chiefs	121
2.	Tampa Bay Buccaneers	142
3.	Buffalo Bills	145
4.	Green Bay Packers	146
5.	Pittsburgh Steelers	149

MITCH EXCELS IN A PINCH

- OB Mitch Trubisky started in Week 14 vs. New England, He completed 22-of-35 passes (62.9 percent) for 190 yards, one TD, one interception and a 74.7 rating.
- Trubisky threw a 25-yard TD pass to WR **Diontae Johnson** with 2:50 left in the second guarter that cut the Patriots lead to 21-10.
- Trubisky registered a one-yard TD run with 11:44 remaining in the fourth quarter that cut the Patriots lead to 21-16 (added a two-point pass play to TE Pat Freiermuth that made the score, 21-18).
- The TD pass was his third of the season, seventh with the Steelers (2022-23) and 71st of his career (2017-23).
- · The rushing TD was his first of the season, third with the Steelers (2022-23) and 12th of his career (2017-23).
- Trubisky has played in four games in 2023 (Week 4 at Houston, Week 8 vs. Jacksonville, Week 13 vs. Arizona and Week 14 vs. New England). He has completed 51-of-84 passes for 463 yards and three TDs.
- · Trubisky played in seven games (five starts) for the Steelers in 2022. He completed 117-of-180 passes for 1,252 yards and four TDs.
- · Trubisky, who started the first four games of last season, made three additional appearances for an injured QB Kenny Pickett.
- Trubisky completed 17-of-22 passes for 179 yards with no interceptions and helped convert a season-high 12-of-16 third-down conversions in Week 15 of 2022 at Carolina.
- · Trubisky completed 22-of-30 passes for 276 yards and a TD in Week 14 of 2022 vs. Baltimore.
- In duty vs. Carolina, Baltimore and Tampa Bay in 2022, Trubisky completed 48of-64 passes for 599 yards, two TDs and three interceptions. His passer rating
- Trubisky completed 9-of-12 passes (75.0 percent) for 144 yards, one TD and a 142.4 rating in Week 6 of 2022 vs. Tampa Bay after entering the game following a third-quarter injury to QB Kenny Pickett.
- Trubisky was lights out on third down against the Buccaneers in Week 6 of 2022. He completed 5-of-7 passes (71.4 percent) for 118 yards on third down, including five completions that netted a first down.

QTR	LOS	DIST.	PLAY
3	PIT 20	3rd-15	Pass to Chase Claypool to PIT 36 for 16 yards
3	PIT 41	3rd-5	Pass incomplete to Diontae Johnson
3	TB 47	3rd-5	Pass incomplete to Jaylen Warren
4	PIT 26	3rd-13	Pass to George Pickens to PIT 40 for 14 yards
4	PIT 44	3rd-6	Pass to Co. Heyward to TB 11 for 45 yards
4	PIT 20	3rd-15	Pass to Chase Claypool to PIT 37 for 17 yards
4	PIT 36	3rd-11	Pass to Chase Claypool to TB 38 for 26 yards

- Trubisky converted a guartet of third down plays of longer than 11 yards in the second half vs. Tampa Bay in Week 6 of 2022.
- · The four such third-down conversions (11+ yards) are the most by a Steelers guarterback since Ben Roethlisberger had four at Denver in Week 1 of 2012.

MOST THIRD-DOWN PASS CONVERSIONS OF 11+ YARDS BY STEELERS **QB - SINCE 2000**

RK	PLAYER, OPP.	YEAR	3RD 11+ YDS
1.	Mitch Trubisky vs. Tampa Bay	2022, Wk 6	4
	Ben Roethlisberger at Denver	2012, Wk 1	4
3.	Ben Roethlisberger vs. Tennessee	2020, Wk 7	3
	Mason Rudolph vs. Miami	2019, Wk 8	3
	Ben Roethlisberger vs. New England	2011, Wk 8	3
	Tommy Maddox vs. Cincinnati	2003, Wk 13	3

- Trubisky is 31-25 (.554) in his career as a starter, including a 27-17 (.614) mark since the start of 2018.
- His .554 career winning percentage is tied for the 10th-highest by an active QB in the League (min. 50 starts).

HIGHEST CAREER WIN PCT. (ACTIVE OB. MIN. 50 STARTS)

RANK	PLAYER	W	L	T	WIN PCT.
1.	Patrick Mahomes	72	21	0	.774
2.	Lamar Jackson	55	19	0	.743
3.	Jimmy Garoppolo	43	20	0	.683
4.	Aaron Rodgers	148	75	1	.663
	Josh Allen	59	30	0	.663
6.	Dak Prescott	71	39	0	.645
7.	Russell Wilson	115	70	1	.621
8.	Joe Burrow	29	22	1	.567
9.	Jared Goff	63	49	1	.562
10.	Mitch Trubisky	31	25	0	.554
	Deshaun Watson	36	29	0	.554

NAJEE HARRIS (ING) OPPOSING DEFENSES

- RB Najee Harris led the Steelers with 15 carries for 99 yards (6.6 avg.) and a TD run in Week 12 at Cincinnati. He registered a five-yard TD run with 1:34 remaining in the third quarter that gave the Steelers a 10-7 lead.
- Harris registered his fourth rushing TD of the season and 18th of his career (2021-23). It also marked his fourth scrimmage TD of the season and 24th of his career

GAME NOTES Steelers

• Harris has been much more efficient on the ground over the last six weeks.

RUSHING WEEKS 1-8 VS. WEEK 9-14

WEEKS 1-8		WEEKS 9-14
	Rushing Stats	
12.0	Rushes/Game	14.5
44.7	Rush Yards/Game	62.8
3.7	Yards/Rush	4.3
0.14	Rush TDs/Game	0.50
2.3	1st Downs by Rush/Game	2.7
19.0	First Down Rush Pct.	18.4
1.0	10+ Yard Rushes/Game	1.7
11.1	10+ Yard Rush Pct.	18.4

 Harris has rushed for 377 yards since Week 9, which is the seventh-most in the League over the span.

MOST RUSHING YARDS - SINCE WEEK 9

RANK	PLAYER, TEAM	RUSH YDS
1.	Christian McCaffrey, San Francisco 49ers	525
2.	Rachaad White, Tampa Bay Buccaneers	440
3.	Jaylen Warren, Pittsburgh Steelers	437
4.	Devin Singletary, Houston Texans	407
5.	Josh Jacobs, Las Vegas Raiders	397
6.	David Montgomery, Detroit Lions	385
7.	Najee Harris, Pittsburgh Steelers	377

 Harris has registered 10 runs of 10 yards or more since Week 9, which is tied for the sixth-most in the League over the span.

MOST 10+ RUSHES - SINCE WEEK 9

RANK	PLAYER, TEAM	10+ RUSHES
1.	Christian McCaffrey, San Francisco 49ers	16
2.	Jaylen Warren, Pittsburgh Steelers	14
	Devin Singletary, Houston Texans	14
4.	James Cook, Buffalo Bills	11
	Rachaad White, Tampa Bay Buccaneers	11
6.	Najee Harris, Pittsburgh Steelers	10
	Saquon Barkley, N.Y. Giants	10
	Tony Pollard, Dallas Cowboys	10

- Harris led the team with 16 carries for 82 yards (5.1 avg.) while adding 14
 receiving yards on three receptions (4.7 avg.) in Week 10 vs. Green Bay. He
 registered a four-yard TD run with 10:01 remaining in the first quarter that gave
 the Steelers a 7-0 lead.
- Harris can become the fourth player since 2000 with at least 1,000 rushing yards and 10 scrimmage TDs in each of his first three career seasons, joining Chris Johnson, Adrian Peterson and LaDainian Tomlinson.
- Harris went 430 scrimmage touches (347 rushes and 83 receptions) to open his career without a fumble, which was tied for the seventh-most scrimmage touches (sixth among running backs) without a fumble to open an NFL career.
- Harris had 428 career rushes before his first fumble on a rush, which is the fifthmost rushes without a fumble to open an NFL career.
- Harris registered 16 carries for 69 yards (4.3 avg.) while adding seven receiving
 yards on two receptions (3.5 avg.) in Week 9 vs. Tennessee. He recorded a 10yard TD run with 10:11 remaining in the first quarter that gave the Steelers a
 7-0 lead.
- Harris led the Steelers with 14 carries for 53 yards (3.8 avg.) while adding 15
 receiving yards on three receptions (5.0 avg.) in Week 7 at L.A. Rams. He
 registered a three-yard TD run with 7:20 remaining in the fourth quarter that
 gave the Steelers a 24-17 lead.
- Harris led Pittsburgh with 14 carries for 71 yards (5.1 avg.) while adding 32 receiving yards on one reception (32.0 avg.) in Week 4 at Houston.

 Harris is one of two players in the NFL with 2,900 or more rushing yards and 800 or more receiving yards since the start of the 2021 season.

PLAYERS WITH 2,900+ RUSH YARDS, 800+ REC, YARDS - SINCE 2021

PLAYER, TEAM	RUSH YDS	REC YDS
Najee Harris, Pittsburgh Steelers	2,924	845
Josh Jacobs, Las Vegas Raiders	3,330	1,044

 Harris' 2,924 rush yards are the fifth-most in the NFL since the start of the 2021 season.

MOST RUSH YARDS - SINCE 2021

RANK	PLAYER. TEAM	YDS
1.	Josh Jacobs, Las Vegas Raiders	3,330
2.	Derek Henry, Tennessee Titans	3,316
3.	Jonathan Taylor, Indianapolis Colts	3,086
4.	Nick Chubb, Cleveland Browns	2,954
5.	Najee Harris, Pittsburgh Steelers	2,924
6.	Joe Mixon, Cincinnati Bengals	2,787
7.	Christian McCaffrey, San Francisco 49ers	2,758
8.	Saquon Barkley, N.Y. Giants	2,602
9.	Dalvin Cook, N.Y. Jets	2,542
10.	Tony Pollard, Dallas Cowboys	2,522

 Harris' 3,769 scrimmage yards are the sixth-most by a running back in the NFL since the start of the 2021 season.

MOST SCRIMMAGE YARDS BY RUNNING BACK - SINCE 2021

RANK	PLAYER, TEAM	YDS
1.	Josh Jacobs, Las Vegas Raiders	4,374
2.	Christian McCaffrey, San Francisco 49ers	4,279
3.	Derrick Henry, Tennessee Titans	4,053
4.	Austin Ekeler, L.A. Chargers	4,036
5.	Joe Mixon, Cincinnati Bengals	3,869
6.	Najee Harris, Pittsburgh Steelers	3,769
7.	Jonathan Taylor, Indianapolis Colts	3,726
8.	Alvin Kamara, New Orleans Saints	3,690
9.	Tony Pollard, Dallas Cowboys	3,515
10.	Nick Chubb, Cleveland Browns	3,388

RUMBLE, YOUNG MAN, RUMBLE

- RB Jaylen Warren led the team with 129 yards on nine carries (14.3 avg.) while adding 16 receiving yards on three receptions (5.3 avg.) in Week 11 at Cleveland.
- Warren registered a 74-yard TD run with 14:10 remaining in the third quarter that cut the Browns lead to 10-7.
- The 74-yard TD run is the longest by the Steelers since Le'Veon Bell had an 81vard TD run in Week 3 of 2014 (at Carolina).
- The 74-yard TD run is the second-longest by the Steelers in the series history with Cleveland (Willie Parker had an 80-yard TD run in Week 16 of 2005).
- Warren recorded his second 100-yard rushing game of the season and second of his career (2022-23).
- He is the first Steelers player to rush for 100 or more yards in consecutive games since James Conner in Weeks 2-3 of 2020.
- Warren registered his third rushing TD of the season and fourth of his career (2022-23).
- He registered his third scrimmage TD of the season and fourth of his career
 - Warren is the first undrafted running back to register back-to-back 100-yard rushing games since C.J. Anderson (L.A. Rams) in Weeks 16 and 17 of 2018.
 - He is the second undrafted running back in franchise history to register back-toback 100-yard rushing games. Willie Parker is the only other undrafted running back in franchise history to accomplish the feat (had streaks of four games, three games, three games, two games, and two games).

• Warren has rushed for 437 yards since Week 9, which is the third-most in the MOST RECEIVING YARDS BY TE - GAME - 2023 League over the span.

MOST RUSHING YARDS - SINCE WEEK 9

RANK	PLAYER, TEAM	RUSH YDS
1.	Christian McCaffrey, San Francisco 49ers	525
2.	Rachaad White, Tampa Bay Buccaneers	440
3.	Jaylen Warren, Pittsburgh Steelers	437
4.	Devin Singletary, Houston Texans	407
5.	Josh Jacobs, Las Vegas Raiders	397
6.	David Montgomery, Detroit Lions	385
7.	Najee Harris, Pittsburgh Steelers	377

RIISHING WEEKS 1-8 VS. WEEK 9-14

WEEKS 1-8		WEEKS 9-14		
Rushing Stats				
6.4	Rushes/Game	10.7		
25.0	Rush Yards/Game	72.8		
3.89	Yards/Rush	6.8		
0.14	Rush TDs/Game	0.50		
1.3	1st Downs by Rush/Game	3.2		
20.0	First Down Rush Pct.	29.7		
0.71	10+ Yard Rushes/Game	2.33		
11.1	10+ Yard Rush Pct.	29.7		

· Warren has registered 14 runs of 10 yards or more since Week 9, which is tied for the second-most in the League over the span.

MOST 10+ RUSHES - SINCE WEEK 9

RANK	PLAYER, TEAM	10+ RUSHES
1.	Christian McCaffrey, San Francisco 49ers	16
2.	Jaylen Warren, Pittsburgh Steelers	14
	Devin Singletary, Houston Texans	14
4.	James Cook, Buffalo Bills	11
	Rachaad White, Tampa Bay Buccaneers	11
6.	Najee Harris, Pittsburgh Steelers	10
	Saquon Barkley, N.Y. Giants	10
	Tony Pollard, Dallas Cowboys	10

· Warren has averaged 6.8 yards/rush since Week 9, which is the best in the League over the span (min. 50 carries).

MOST YARDS/RUSH - SINCE WEEK 9 (MIN. 50)

RANK	PLAYER. TEAM	YDS/RUSH
1.	Jaylen Warren, Pittsburgh Steelers	6.8
2.	Christian McCaffrey, San Francisco 49ers	5.9
3.	David Montgomery, Detroit Lions	5.7
4.	Jahmyr Gibbs, Detroit Lions	5.6
	Kyren Williams, L.A. Rams	5.6

FREIERMUTH, FLYING HIGH

- TE Pat Freiermuth returned to the lineup in Week 11 at Cleveland. He was placed on the Reserve/Injured List following Week 4 at Houston.
- After just one catch for seven yards in his return against the Browns, Freiermuth His previous career-best receptions game was eight yards in Week 7 of 2022 (at recorded the first 100-yard receiving game of his career, finishing with nine receptions for 120 yards (both career highs) in Week 12 at Cincinnati.
- · His 120 yards receiving are the seventh-most by a tight end in the NFL this season.

RANK	PLAYER, OPP.	YDS
1.	Travis Kelce, Kansas City vs. L.A. Chargers, Week 7	179
2.	George Kittle, San Francisco vs. Cincinnati, Week 8	149
3.	T.J. Hockenson, Minnesota vs. New Orleans, Week 10	134
4.	Trey McBride, Arizona vs. Atlanta, Week 10	131
5.	Dalton Schultz, Houston vs. Tampa Bay, Week 9	130
6.	Travis Kelce, Kansas City vs. Denver, Week 6	124
7.	Pat Freiermuth, Pittsburgh at Cincinnati, Week 12	120
8.	Dallas Goedert, Philadelphia at L.A. Rams, Week 5	117
9.	George Kittle, San Francisco at Jacksonville, Week 10	116
10.	Jonnu Smith, Atlanta vs. Minnesota, Week 9	100

· His 120 yards receiving are the third-most by a tight end in franchise history.

MOST RECEIVING YARDS BY TE - GAME - FRANCHISE HISTORY

RANK	PLAYER. OPP.	YDS
1.	Eric Green at Philadelphia, Week 4 of 1991	158
2.	Jesse James vs. Kansas City, Week 2 of 2018	138
3.	Pat Freiermuth at Cincinnati, Week 12 of 2023	120
4.	Eric Green at Seattle, Week 17 of 1993	119
5.	Heath Miller vs. Green Bay, Week 15 of 2009	118

· His nine receptions are tied for the ninth-most by a tight end in the NFL this

MOST RECEPTIONS BY TE - GAME - 2023

RANK	PLAYER, OPP.	REC.
1.	Travis Kelce, Kansas City vs. L.A. Chargers, Week 7	12
2.	T.J. Hockenson, Minnesota vs. New Orleans, Week 10	11
	T.J. Hockenson, Minnesota vs. San Francisco, Week 7	11
4.	Travis Kelce, Kansas City at Minnesota, Week 5	10
	Dalton Schultz, Houston vs. Tampa Bay, Week 9	10
	Cole Kmet, Chicago at L.A. Chargers, Week 8	10
	Evan Engram, Jacksonville at Pittsburgh, Week 8	10
	Trey McBride, Arizona vs. Baltimore, Week 8	10
	Dalton Kincaid, Buffalo at Cincinnati, Week 9	10
10.	Pat Freiermuth, Pittsburgh at Cincinnati, Week 12	10
	Four other players tied with	10

• His nine receptions are tied for the fifth-most by a tight end in franchise history.

MOST RECEPTIONS BY TE - GAME - FRANCHISE HISTORY

RANK	PLAYER, OPP.	REC.
1.	Heath Miller vs. Tampa Bay, Week 4 of 2014	10
	Heath Miller vs. Cincinnati, Week 8 of 2015	10
	Heath Miller at Cincinnati, Week 15 of 2015	10
	Heath Miller va. Baltimore, Week 14 of 2017	10
5.	Pat Freiermuth at Cincinnati, Week 12 of 2023	9
	Randy Grossman vs. Houston Oilers, Week 8 of 1978	9

- His previous career-best receiving-yard game was 85 yards in Week 4 of 2022 (vs. N.Y. Jets).
- Miami).
- · His 63 receptions in 2022 were tied for the fourth-most in a season by a tight end in franchise history.

GAME NOTES Steelers

MOST RECEPTIONS BY TE - SEASON - FRANCHISE HISTORY

RANK	PLAYER. YEAR	REC.
1.	Heath Miller, 2009	76
2.	Heath Miller, 2012	71
3.	Heath Miller, 2014	66
4.	Pat Freiermuth, 2022	63
	Eric Green, 1993	63
6.	Pat Freiermuth, 2021	60
	Heath Miller, 2015	60
8.	Heath Miller, 2013	58
9.	Eric Ebron, 2020	56
10.	Heath Miller, 2011	51

 His 732 receiving yards in 2022 were the fifth-most in a season by a tight end in franchise history.

MOST RECEIVING YARDS BY TE - SEASON - FRANCHISE HISTORY

RANK	PLAYER. YEAR	YDS
1.	Eric Green, 1993	942
2.	Heath Miller, 2012	816
3.	Heath Miller, 2009	789
4.	Heath Miller, 2014	761
5.	Pat Freiermuth, 2022	732
6.	Heath Miller, 2011	631
7.	Eric Green, 1994	618
8.	Vance McDonald, 2018	610
9.	Heath Miller, 2013	593
10.	Eric Green, 1991	582

His 11 TD receptions are tied for the 11th-most among tight ends since the start
of the 2021 season.

MOST TD RECEPTIONS BY TE - SINCE 2021

RANK	PLAYER	TDS
1.	Travis Kelce, Kansas City Chiefs	26
2.	George Kittle, San Francisco 49ers	23
3.	Mark Andrews, Baltimore Ravens	20
4.	Dalton Schultz, Houston Texans	18
5.	Dawson Knox, Buffalo Bills	16
	Hunter Henry, New England Patriots	16
7.	T.J. Hockenson, Minnesota Vikings	15
8.	Juwan Johnson, New Orleans Saints	12
	Cole Kmet, Chicago Bears	12
	David Njoku, Cleveland Browns	12
11.	Pat Freiermuth, Pittsburgh Steelers	11
	Gerald Everett, L.A. Chargers	11

- Freiermuth registered a career-long 57-yard reception in Week 13 of 2022 at Atlanta. His 57-yard catch was the longest reception by a Pittsburgh tight end since Vance McDonald's 75-yard reception against the Buccaneers in 2018. It was the second-longest reception by a Steelers' tight end in the Mike Tomlin era.
- His 57-yard catch was the second-longest reception by a Pittsburgh tight end since 2000.

LONGEST RECEPTION BY STEELERS TE - SINCE 2000

RANK	PLAYER	YDS
1.	Heath Miller at Miami, 09/07/2006	87
2.	Vance McDonald at Tampa Bay, 09/24/2018	75
3.	Pat Freiermuth at Atlanta, 12/04/2022	57
4.	Jesse James at Baltimore, 11/04/2018	51
5.	Heath Miller at Minnesota, 12/18/2005	50

 His 147 receptions are the most by a tight end in franchise history over their first three years in the NFL.

MOST RECEPTIONS BY TE IN FIRST THREE YEARS - FRANCHISE HISTORY

RANK	PLAYER	REC.
1.	Pat Freiermuth	147
2.	Heath Miller	120
3.	Jesse James	90
4.	Eric Green	89
5.	Mark Bruener	56

- Freiermuth was the 10th tight end in NFL history to reach 100 career receptions in 25 games or less.
- Freiermuth reached 100 career receptions in his 25th game in the NFL, which is the 10th-fewest games needed to reach 100 receptions in NFL history.
- Freiermuth reached 1,000 receiving yards in his 26th career games, which is tied for the fastest by a tight end in franchise history (Eric Green).
- His 1,456 receiving yards are the most by a tight end in franchise history over their first three years in the NFL.

MOST RECEIVING YARDS BY TE IN FIRST THREE YEARS - FRANCHISE HISTORY

RANK	PLAYER	YDS
1.	Pat Freiermuth	1,456
2.	Heath Miller	1,418
3.	Eric Green	1,121
4.	Jesse James	766
5.	Bennie Cunningham	717

 His 11 TD catches are the third-most by a tight end in franchise history over their first three years in the NFL.

MOST TO RECEPTIONS BY TE IN FIRST THREE YEARS - FRANCHISE HISTORY

RANK	PLAYER	TDS
1.	Heath Miller	18
2.	Eric Green	15
3.	Pat Freiermuth	11
4.	Mark Bruener	9
5.	Jesse James	7

PICK(ENS) OF THE LITTER

- WR George Pickens caught three passes for 58 yards, including a 43-yard reception, in Week 12 at Cincinnati.
- Pickens caught five passes for 107 yards, including a 31-yard reception, in Week 7 at L.A. Rams.
- Pickens connected with QB Mitch Trubisky for a 22-yard TD pass in Week 8 vs.
 Jacksonville. It was his third TD reception of the season and seventh of his career.
- Pickens has registered three 100-yard receiving games in 2023 and four in his career
- Pickens recorded 100-yard receiving games in consecutive games (Week 5 vs. Baltimore and Week 7 at L.A. Rams).
- Pickens was the first Steelers wideout with 100-yard receiving games in consecutive outings since **Diontae Johnson** in 2020 (Week 10 vs. Cincinnati and Week 11 at Jacksonville).
- Pickens connected with QB Kenny Pickett for a 41-yard TD pass that gave the Steelers a 14-10 lead with 1:17 left in the fourth guarter in Week 5 vs. Baltimore.
- He caught career-high tying six passes for a career-best 130 yards (21.7 avg.) and one TD.
- He caught four passes for a career-high 127 yards (31.8 avg.) and one TD in the Week 2 victory over Cleveland. He connected with QB Kenny Pickett for a 71yard TD pass that gave the Steelers a 16-11 lead with 6:16 left in the second quarter.

- the Steelers since Chase Claypool had an 84-yard TD catch in Week 2 of 2020 (vs. Denver).
- Pickens caught a 14-yard TD reception with 46 seconds remaining in the fourth guarter that gave the Steelers a 13-10 victory in Week 16 of 2022 vs. Las Vegas.

JOHNSON LEADS WIDE RECEIVER CORP

• WR **Diontae Johnson** eclipsed 4.000 career receiving yards in his 71st game in the NFL, which was the fifth-fewest games needed to reach 4,000 vards in franchise history.

FEWEST GAMES TO 4,000 RECEIVING YARDS IN FRANCHISE HISTORY

RANK	PLAYER	GP
1.	Antonio Brown	59
2.	Mike Wallace	62
3.	Louis Lipps	67
4.	Plaxico Burris	69
5.	Diontae Johnson	71

· Johnson's 4,121 receiving yards are the third-most by a player in franchise history over their first five years in the NFL.

MOST RECEIVING YARDS IN FIRST FIVE YEARS IN FRANCHISE HISTORY

RANK	PLAYER	YDS
1.	Antonio Brown	5,259
2.	Plaxico Burress	4,174
3.	Diontae Johnson	4,121
4.	Mike Wallace	4,042
5.	Hines Ward	3,888

- · Johnson has registered at least 85 receptions in each of the last three seasons (2020-22). His streak of three straight seasons with at least 85 receptions is tied for the second-longest in the NFL.
- Johnson needs 85 receptions to become the fourth player ever to reach the mark in four of his first five seasons, joining Jimmy Graham (four seasons), Brandon Marshall (four) and Michael Thomas (four).

ACTIVE STREAK OF CONSECUTIVE SEASONS WITH 85+ RECEPTIONS

RANK	PLAYER	STK.
1.	Travis Kelce, Kansas City Chiefs	5
2.	Diontae Johnson, Pittsburgh Steelers	3
	Stefon Diggs, Buffalo Bills	3
	Tyreek Hill, Miami Dolphins	3
	Davante Adams, Las Vegas Raiders	3
	Justin Jefferson, Minnesota Vikings	3

- Johnson has now played in 73 career games for the Steelers and registered 377
 MOST 5+ RECEPTION, 50+ RECEIVING YARD GAMES SINCE 2019 catches for 4,121 yards and 23 TDs.
- Johnson's 377 receptions are the second-most by a player in franchise history over their first five years in the NFL.

MOST RECEPTIONS IN FIRST FIVE YEARS IN FRANCHISE HISTORY

RANK	PLAYER	REC.
1.	Antonio Brown	390
2.	Diontae Johnson	377
3.	Hines Ward	330
4.	JuJu Smith-Schuster	323
5.	Le'Veon Bell	312

· Johnson eclipsed 3,000 career receiving yards in his 52nd game in the NFL, which was tied for the sixth-fewest games needed to reach 3,000 yards in franchise history.

The 71-vard reception was the longest of his career and longest reception by FEWEST GAMES TO 3,000 RECEIVING YARDS IN FRANCHISE HISTORY

RANK	PLAYER	GP
1.	JuJu Smith-Schuster	44
2.	Mike Wallace	45
3.	Antonio Brown	48
4.	Plaxico Burris	50
5.	Santonio Holmes	51
6.	Diontae Johnson	52

- · Johnson caught three passes for 57 yards (19.0 avg.), including a TD vs. New England in Week 14. He connected with OB Mitch Trubisky for a 25-vard TD pass with 2:50 left in the second quarter that cut the Patriots lead to 21-10.
- · Johnson registered his third receiving TD of the season and 23rd of his career (2019-23).
- · Johnson connected with QB Mitch Trubisky for a two-yard TD pass that cut the Steelers deficit to 24-10 with 4:25 left in the fourth guarter in Week 13 vs.
- Johnson connected with QB **Kenny Pickett** for a three-yard TD pass that gave the Steelers a 20-16 lead with 4:02 left in the fourth quarter in Week 9 vs. Tennessee
- Johnson caught seven passes for 90 yards, including a 32-yard grab on a critical third-down conversion on the go-ahead TD drive against the Titans.
- Johnson returned from the Reserve/Injured List in Week 7 at L.A. Rams and caught five passes for 79 yards, including a 39-yard reception on 3rd and 8 from the Steelers' 43-yard line that led to a Jalen Warren 13-yard TD run that tied the score, 17-17.
- Johnson caught eight passes for 85 yards vs. Jacksonville in Week 8.
- Johnson's 46 games with five or more receptions are the eighth-most in the NFL since he entered the NFL in 2019.

MOST 5+ RECEPTION GAMES - SINCE 2019

RANK	PLAYER	GAMES
1.	Travis Kelce, Kansas City Chiefs	57
	Davante Adams, Las Vegas Raiders	57
3.	Stefon Diggs, Buffalo Bills	55
4.	Keenan Allen, L.A. Chargers	53
5.	Tyreek Hill, Miami Dolphins	51
	Chris Godwin, Tampa Bay Buccaneers	51
	Cooper Kupp, L.A. Rams	51
8.	Diontae Johnson, Pittsburgh Steelers	46
9.	D.J. Moore, Chicago Bears	44
10.	DeAndre Hopkins, Tennessee Titans	41
	CeeDee Lamb, Dallas Cowboys	41

 His 37 games with five or more receptions and 50 or more receiving yards are tied for the 10th-most in the NFL since he entered the NFL in 2019.

RANK	PLAYER	GAMES
1.	Stefon Diggs, Buffalo Bills	51
	Travis Kelce, Kansas City Chiefs	51
3.	Davante Adams, Las Vegas Raiders	50
4.	Keenan Allen, L.A. Chargers	48
5.	Tyreek Hill, Miami Dolphins	45
	Chris Godwin, Tampa Bay Buccaneers	45
7.	Cooper Kupp, L.A. Rams	44
8.	D.J. Moore, Chicago Bears	40
9.	Tyler Lockett, Seattle Seahawks	38
10.	Diontae Johnson, Pittsburgh Steelers	37

Johnson registered his 300th career reception in the 56th game of his career, which was the fewest games in franchise history and tied for the 11th-fewest games in NFL history to reach 300 career receptions.

FEWEST GAMES TO 300 CAREER RECEPTIONS IN NEI HISTORY

RANK	PLAYER	GP
1.	Michael Thomas	45
	Odell Beckham Jr.	45
3.	Anquan Boldin	47
4.	Christian McCaffrey	48
5.	Jarvis Landry	49
6.	Keenan Allen	51
	Julio Jones	51
8.	Alvin Kamara	53
9.	Stefon Diggs	55
	A.J. Green	55
11.	Diontae Johnson	56
	Two other players tied with	56

 Johnson's 377 receptions are the 10th-most in the NFL since he entered the League in 2019.

MOST RECEPTIONS - SINCE 2019

RANK	PLAYER	REC.
1.	Davante Adams, Las Vegas Raiders	497
2.	Stefon Diggs, Buffalo Bills	488
3.	Travis Kelce, Kansas City Chiefs	484
	Keenan Allen, L.A. Chargers	484
5.	Tyreek Hill, Miami Dolphins	468
6.	Cooper Kupp, L.A. Rams	447
7.	Chris Godwin, Tampa Bay Buccaneers	411
8.	Tyler Lockett, Seattle Seahawks	404
9.	D.J. Moore, Chicago Bears	385
10.	Diontae Johnson, Pittsburgh Steelers	377

MR. ROBINSON'S NEIGHBORHOOD

- WR Allen Robinson has played in 123 career games (118 starts) over 10 seasons with Jacksonville (2014-17), Chicago (2018-21), L.A. Rams (2022) and Pittsburgh (2023).
- Robinson has recorded 555 career receptions for 6,973 yards (12.6 avg.), 43 TDs and has at least one reception in 121 career games.
- Among active players, Robinson ranks 18th in the NFL in receiving yards, 19th in receptions and 18th in TDs.
- Robinson failed to catch a pass in a game for the first time in his career in Week 8 vs. Jacksonville (had caught a pass in all 116 regular-season games of his 10year NFL career).
- His 116 consecutive games with at least one reception was the third-longest active streak to open an NFL career.
- His 116 consecutive games with at least one reception was the sixth-longest active streak in the NFL.
- Robinson reached 500 career receptions in Week 2 of 2022 against Atlanta. He became the 160th member of the 500 catch club.

WIZARD OF BOZ

- Since joining the Steelers in 2015, K Chris Boswell is 225-of-259 on field goal attempts (86.9%), including 102-of-129 (79.1%) on attempts of 40 yards or longer.
- Boswell ranks second in field goal percentage (86.9%) among all NFL kickers with at least 250 field goal attempts since the start of the 2015 season.

FG PCT. LEADERS - SINCE 2015 (MIN. 250 FG ATT.)

RANK	KICKER	M-A	FG%
1.	Justin Tucker	290-322	90.1
2.	Chris Boswell	225-259	86.9
3.	Dustin Hopkins	221-258	85.7
4.	Jason Myers	221-260	85.0
5.	Matt Prater	230-271	84.9

 Boswell's 86.9 field goal percentage is the highest in Steelers history among kickers with at least 200 field goal attempts.

STEELERS ALL-TIME FG PCT. LEADERS (MIN. 200 ATTEMPTS)

RANK	KICKER, YEARS	FGM-FGA	FG%
1.	Chris Boswell, 2015-current	225-259	86.9
2.	Jeff Reed, 2002-10	204-249	81.9
3.	Gary Anderson, 1982-94	309-395	78.2
4.	Roy Gerela, 1971-78	146-227	64.3

· Boswell is one of three players in team history with at least 200 career field goals.

STEELERS ALL-TIME FG MADE LEADERS

RANK	KICKER, YEARS	FGM
1.	Gary Anderson, 1982-94	309
2.	Chris Boswell, 2015-current	225
3.	Jeff Reed, 2002-10	204
4.	Roy Gerela, 1971-78	146
5.	Shaun Suisham, 2010-14	124

- · Boswell has registered 37 career games with three or more field goals made.
- Boswell has connected on four or more field goals in a single game 12 times in his career.
- Boswell made a franchise record 25 consecutive field goals, which was the longest active streak in the NFL when it ended in Week 11 of 2020 at Jacksonville.

MOST CONSECUTIVE FG IN STEELERS HISTORY

RANK	KICKER, YEARS	CONSECUTIVE FGS
1.	Chris Boswell, 2019-20	25
2.	Shaun Suisham, 2013-14	24
3.	Jeff Reed, 2004-05	22
4.	Chris Boswell, 2021	20
5.	Gary Anderson, 1994	19
	Jeff Reed, 2007-08	19
7.	Gary Anderson, 1985	18
8.	Chris Boswell, 2016-17	17
	Norm Johnson, 1997	17
10.	Chris Boswell, 2022-23	16
	Chris Boswell, 2017	16
	Shaun Suisham, 2012-13	16

BOZ IN THE CLUTCH

- K Chris Boswell has made 70-of-76 field goal attempts in his NFL career in the fourth quarter and overtime.
- Boswell ranks third in field goal percentage (92.1%) in the fourth quarter and overtime among all NFL kickers with at least 50 such field goal attempts since 2000.

FOURTH QUARTER/OVERTIME FG PCT. - SINCE 2000 (MIN. 50)

RANK	KICKER	M-A	FG%
1.	Stephen Gostkowski	115-123	93.5
2.	Justin Tucker	125-135	92.6
3.	Chris Boswell	70-76	92.1
4.	Matt Stover	65-72	90.3
5.	Josh Brown	92-102	90.2

- Boswell has made 30 of 33 career field goals (90.9%) in the final five minutes of regulation and overtime.
- Boswell ranks fourth in field goal percentage (90.9%) in the final five minutes
 of regulation and overtime among all NFL kickers with at least 30 such field goal
 attempts since 2000.

Steelers GAME NOTES

FINAL FIVE MINUTES/OVERTIME FG PCT. - SINCE 2000 (MIN. 30)

RANK	KICKER	M-A	FG%
1.	Nick Novak	29-31	93.5
2.	Ryan Longwell	39-42	92.9
3.	Justin Tucker	58-63	92.1
4.	Chris Boswell	30-33	90.9
5.	John Carney	29-32	90.6

· Boswell has registered a franchise-record 10 career game-winning field goals (last five min. of the fourth quarter or overtime).

MOST GAME-WINNING FG IN LAST 5 MINUTES OF 4TH QUARTER OR **OVERTIME (REGULAR AND POSTSEASON) IN FRANCHISE HISTORY**

RANK	KICKER, YEARS	FGM
1.	Chris Boswell, 2015-current	10
2.	Jeff Reed, 2002-10	9
3.	Gary Anderson, 1982-94	8
4.	Shaun Suisham, 2010-14	7
5.	Norm Johnson, 1995-98	4

BOSWELL GAME-WINNING FG IN LAST 5 MINUTES OF 4TH OUARTER OR **OVERTIME (REGULAR AND POSTSEASON)**

YD	DATE	OPP	Q	TIME	PRE	POST	FINAL
18	11/08/2015	vs. OAK	4	0:02	35-35	38-35	W, 38-35
35	01/09/2016	at CIN	4	0:14	15-16	18-16	W, 18-16
33	11/12/2017	at IND	4	0:00	17-17	20-17	W, 20-17
53	11/26/2017	vs. GB	4	0:00	28-28	31-28	W, 31-28
38	12/04/2017	at CIN	4	0:00	20-20	23-20	W, 23-20
46	12/10/2017	vs. BAL	4	0:42	36-38	39-38	W, 39-38
37	10/17/2021	vs. SEA	0T		20-20	23-20	W, 23-20 (ot)
40	11/08/2021	vs. CHI	4	0:26	26-27	29-27	W, 29-27
36	01/09/2022	at BAL	0T		13-13	16-13	W, 16-13 (ot)
53	09/11/2022	at CIN	OT		20-20	23-20	W, 23-20 (ot)

· Boswell has made 17 of 20 career field goals (85.0%) in the final two minutes of regulation and overtime (including playoffs).

BOSWELL FG IN LAST 2 MINUTES OF 4TH QUARTER OR OVERTIME (REGULAR AND POSTSEASON)

ΥD	DATE	OPP	Q	TIME	PRE	POST	FINAL
18	11/08/2015	vs. OAK	4th	0:02	35-35	38-35	W, 38-35
35	01/09/2016	at CIN	4th	0:14	15-16	18-16	W, 18-16
47	01/17/2016	at DEN	4th	0:19	13-23	16-23	L, 16-23
43	09/17/2017	vs. MIN	4th	1:53	23-9	26-9	W, 26-9
33	11/12/2017	at IND	4th	0:00	17-17	20-17	W, 20-17
53	11/26/2017	vs. GB	4th	0:00	28-28	31-28	W, 31-28
38	12/04/2017	at CIN	4th	0:00	20-20	23-20	W, 23-20
46	12/10/2017	vs. BAL	4th	0:42	36-38	39-38	W, 39-38
*42	09/09/2018	at CLE	0T		21-21	21-21	T, 21-21 (ot)
*40	12/09/2018	at OAK	4th	0:00	21-24	21-24	L, 21-24
25	12/08/2019	at ARI	4th	1:42	20-17	23-17	W, 23-17
52	10/17/2021	vs. SEA	4th	1:30	17-17	20-17	W, 23-20 (ot)
37	10/17/2021	vs. SEA	0T		20-20	23-20	W, 23-20 (ot)
40	11/08/2021	vs. CHI	4th	0:26	26-27	29-27	W, 29-27
36	01/09/2022	at BAL	0T		13-13	16-13	W, 16-13 (ot)
*55	09/11/2022	at CIN	0T		20-20	20-20	W, 23-20 (ot)
53	09/11/2022	at CIN	0T		20-20	23-20	W, 23-20 (ot)
34	09/22/2022	at CLE	4th	1:48	14-23	17-23	L, 17-29
50	12/18/2022	at CAR	4th	1:04	21-13	24-13	W, 24-16
42	10/08/2023	vs. BAL	4th	0:49	14-10	17-10	W, 17-10
*indi	*indicates missed field goal						

BOZ FROM 50-PLUS

- K Chris Boswell has made 29-of-36 field goal attempts in his NFL career from 50+ vards, including 22 of his last 26.
- Boswell made five consecutive field goals from 50+ yards (streak ended in Week 8 vs. Jacksonville), which was tied for the second-longest streak in franchise history (he holds the record with nine straight field goals from 50+ yards).
- Boswell actually connected on a 55-yard field goal at the end of the first half vs. Jacksonville, but an offensive offsides negated and Boswell missed from 61 vards.

MOST CONSECUTIVE FG MADE FROM 50+ YARDS IN STEELERS HISTORY

RANK	KICKER. SPAN	STREAK
1.	Chris Boswell, 11/03/2019 - 12/5/2021	9
2.	Chris Boswell, 11/16/2017 - 11/08/2018	5
	Chris Boswell, 01/01/2023 - 10/29/2023	5
4.	Jeff Reed, 12/01/2002 - 10/17/2004	4
5.	Kris Brown, 11/12/2000 - 10/14/2001	3

· Boswell's nine straight made field goals of 50+ yards was tied for the 10thlongest such streak in the NFL since the start of the 1983 season.

MOST CONSECUTIVE FG MADE FROM 50+ YARDS - SINCE 1983

RANK	KICKER, TEAM (SPAN)	STREAK
1.	Stephen Hauschka, SEA-BUF (9/20/2015-11/19/2017)	13
2.	Robbie Gould, CHI (11/18/2010 - 10/10/2013)	12
	Blair Walsh, MIN (09/09/2012 - 09/29/2013)	12
	Justin Tucker, BAL (12/27/2015 - 12/18/2016)	12
	Matt Prater, DET (01/03/2016 - 09/24/2017)	12
5.	Younghoe Koo, ATL (12/08/2019 - 10/31/2021)	11
	Tony Zendejas, HOU-LAN (11/13/1988 - 10/31/1993)	11
7.	Jason Hanson, DET (11/22/2007 - 11/08/2009)	10
	Jason Sanders, MIA (10 12/01/2019 - 11/29/2020)	10
	Ryan Longwell, MIN (09/14/2008 - 10/23/2011)	10
10.	Chris Boswell, PIT (11/03/2019 - 12/5/2021)	9
	Adam Vinatieri, IND (10/04/2015 - 10/09/2016)	9
	Justin Tucker, BAL (10/15/2017 - 11/18/2018)	9
	Matt Bryant, ATL (11/11/2010 - 11/10/2013)	9
	Matt Bryant, ATL (11/05/2017 - 11/18/2018)	9

- · Boswell has made 29-of-36 (80.6%) field goal attempts in his NFL career from 50 yards or further, including franchise-best 59-yards in Week 9 of 2020 at AT&T Stadium against Dallas and Week 4 of 2022 at Acrisure Stadium against N.Y. Jets.
- No kicker made a field goal of at least 50 yards in the first nine seasons of Acrisure Stadium (2001-09). Prior to Boswell joining the Steelers in 2015, Acrisure Stadium witnessed just four field goals of at least 50 yards.
- Boswell has 22 field goals of at least 50 yards at Acrisure Stadium in his career.
- Boswell's 29 field goals made from 50-plus yards are the most in Steelers history (Gary Anderson and Jeff Reed shared the previous franchise record with eight).

HIGHEST 50+ YARD FG PCT. FRANCHISE HISTORY (MIN. 15 ATT.)

RANK	PLAYER	FG-FGA	PCT.
1.	Chris Boswell	29-36	80.6
2.	Jeff Reed	8-17	47.1
3.	Gary Anderson	8-27	29.6

· Boswell's 80.6 field goal percentage on field goal attempts of 50 yards is the highest in the NFL since the 1970 AFL-NFL merger (min. 30 field goal attempts of 50 yards).

HIGHEST 50+ YARD FG PCT. - SINCE 1970 (MIN. 30 ATT.)

RANK	PLAYER	FG-FGA	PCT.
1.	Chris Boswell	29-36	80.6
2.	Daniel Carlson	25-32	78.1
3.	Younghoe Koo	23-30	76.7
4.	Matt Prater	78-104	75.0
5.	Stephen Gostkowski	32-43	74.4

- Boswell connected on a 56-yard field goal with 6:39 remaining in the first quarter that cut the Patriots lead to 7-3 in Week 14.
- Boswell connected on a 57-yard field goal with 9:33 remaining in the third quarter that gave the Steelers a 16-7 lead over Las Vegas in Week 3.
- Boswell connected on a 53-yard field goal with 14:51 remaining in the second quarter that gave the Steelers a 3-0 lead over L.A. Rams in Week 7.
- He now has converted on the six longest field goals in franchise history and 11 of the 18 longest.

LONGEST FG IN FRANCHISE HISTORY

RANK	PLAYER (DATE, OPP.)	FG
1.	Chris Boswell (10/2/22 vs. N.Y. Jets)	59
	Chris Boswell (11/8/20 at Dallas)	59
3.	Chris Boswell (9/26/23 at Las Vegas)	57
4.	Chris Boswell (12/07/23 vs. New England)	56
	Chris Boswell (9/19/21 vs. Las Vegas)	56
6.	Chris Boswell (10/16/22 vs. Tampa Bay)	55
	Gary Anderson (11/25/84 vs. San Diego)	55
	Kris Brown (10/14/01 at Kansas City)	55
9.	Chris Boswell (11/8/21 vs. Chicago)	54
	Gary Anderson (12/8/91 at Houston)	54

LONGEST FG IN ACRISURE STADIUM HISTORY

RANK	PLAYER, TEAM (DATE, OPP.)	FG
1.	Chris Boswell, Pittsburgh (10/2/22 vs. N.Y. Jets)	59
2.	Chris Boswell, Pittsburgh (12/07/23 vs. New England)	56
	Chris Boswell, Pittsburgh (9/19/21 vs. Las Vegas)	56
4.	Chris Boswell, Pittsburgh (10/16/22 vs. Tampa Bay)	55
5.	Chris Boswell, Pittsburgh (11/8/21 vs. Chicago)	54
6.	Chris Boswell, Pittsburgh (12/5/21 vs. Baltimore)	53
	Chris Boswell, Pittsburgh (11/26/17 vs. Green Bay)	53
	Dan Bailey, Dallas (11/13/16 at Pittsburgh)	53
9.	Chris Boswell, Pittsburgh (9/18/23 vs. Cleveland)	52
	Chris Boswell, Pittsburgh (9/18/22 vs. New England)	52
	Chris Boswell, Pittsburgh (11/8/21 vs. Chicago)	52
	Chris Boswell, Pittsburgh (10/17/21 vs. Seattle)	52
	Chris Boswell, Pittsburgh (12/10/17 vs. Baltimore)	52
	Jeff Reed, Pittsburgh (9/12/10 vs. Atlanta)	52
	Justin Tucker, Baltimore (10/1/15 at Pittsburgh)	52

 Boswell has made 20 field goals of 50 yards or longer since the start of the 2021 season, which is the second-most in the NFL over the span.

MOST 50+ YARD FIELD GOALS - SINCE 2021

RANK	KICKER	FGM
1.	Evan McPherson	21
2.	Chris Boswell	20
3.	Matt Prater	19
4.	Matt Gay	18
	Graham Gano	18
	Daniel Carlson	18
	Brandon McManus	18
	Chase McLaughlin	18

BLOCK LEADER BY MILES

- Miles Killebrew blocked a Baltimore punt with 11:12 remaining in the fourth quarter that resulted in a safety and cut the Steelers deficit to 10-5 in Week 5.
- It was the first blocked punt for Pittsburgh since Week 11 at L.A. Chargers (Nov. 21, 2021). Killebrew registered that blocked punt as well.
 Killebrew "blocked" a New England punt early in the fourth quarter that set up
- a Pittsburgh scoring drive that cut the Patriots deficit to 21-18 in Week 14 (the punt went past the line of scrimmage so not officially a blocked punt).
- In fact, Killebrew signed with the Steelers in 2021, and his three blocked punts are tied for the most by any team in the League, let alone individual player.
- Killebrew leads the NFL with three punts blocked since the start of the 2021 season.
- His four career blocked punts are tied for the most by any active player in the League.

RACE TO 170

- With victory in Week 12 at Cincinnati, Mike Tomlin became the 16th head coach in NFL history to reach 170 career wins.
- Tomlin registered 170 victories in 269 games coached, which was the fifthfewest games coached in League history to reach 170 wins.

FEWEST GAMES COACHED TO 170 CAREER VICTORIES

RANK	COACH	GAMES
1.	Don Shula	233
2.	George Halas	248
3.	Curly Lambeau	256
4.	Bill Belichick	267
5.	Mike Tomlin	269

WINNING RECORD IN FIRST 16 SEASONS

- Mike Tomlin secured his 16th straight non-losing season with the Steelers' ninth win in 2022, a 28-14 win vs. Cleveland in Week 18, a streak dating back to his first season as the team's head coach in 2007.
- Tomlin is the only head coach in NFL history to begin a head coaching tenure with at least 16 consecutive non-losing seasons.

MOST CONSECUTIVE NON-LOSING SEASONS TO BEGIN CAREER

RANK	HEAD COACH	YEARS	SEASONS
1.	Mike Tomlin	2007-22	16
2.	Marty Schottenheimer	1984-97	14
3.	Don Shula	1963-75	13
4.	George Allen	1966-77	12
	Curly Lambeau	1921-32	12

 Tomlin has led the Steelers to a .500-or-better record in each of his 16 seasons as head coach. That is tied with George Halas for the third-longest streak of .500-orbetter seasons by a head coach in NFL history.

MOST CONSECUTIVE NON-LOSING SEASONS IN NFL HISTORY

RANK	HEAD COACH	YEARS	SEASONS
1.	Tom Landry	1965-85	21
2.	Bill Belichick	2001-19	19
3.	Mike Tomlin	2007-22	16
	George Halas	1933-51	16

TOMLIN GETS TO 31

- Mike Tomlin is one of three active NFL head coaches with over 170 victories and one of six active NFL head coaches to defeat at least 31 current NFL franchises.
- Tomlin has registered victories against 31 of the 32 NFL teams (lone exception is Pittsburgh).
- Tomlin became the 14th head coach in NFL history to accomplish that feat.
- · Four of the 15 head coaches to defeat 31 of the current NFL franchises, Tomlin, Bill Cowher, Marvin Lewis and Sean Payton, only coached with one team.

MOST DIFFERENT CURRENT FRANCHISES DEFEATED				
Regular Season Only				
Coach	Teams Defeated	Teams Missing		
Bill Belichick	32			
Tony Dungy	32			
John Fox	32			
Bill Parcells	32			
Andy Reid	32			
Mike Shanahan	32			
Mike Tomlin	31	Steelers		
Bruce Arians	31	Steelers		
Pete Carroll	31	Seahawks		
Bill Cowher	31	Steelers		
John Harbaugh	31	Ravens		
Mike Holmgren	31	Washington		
Marvin Lewis	31	Bengals		
Sean Payton	31	Saints		
Marty Schottenheimer	31	Ravens		
Ron Rivera	31	Chiefs		
Tom Coughlin	30	Chargers, Colts		
Jeff Fisher	30	Chargers, Titans		
Joe Gibbs	30	Ravens, Washington		
Mike McCarthy	30	Packers, Steelers		
Wade Phillips	30	Broncos, Cowboys		
George Seifert	30	Jaguars, Texans		
Dick Vermeil	30	Chiefs, Eagles		
indicates active coach				

TOMLIN AMONG THE BEST

- Mike Tomlin has led Pittsburgh to a 170-99-2 (.631) record in the regular season since becoming the team's head coach in 2007.
- Tomlin ranks ninth in NFL history with a regular-season record of 71 games over

MOST GAMES ABOVE .500 BY HEAD COACH IN NFL HISTORY

RANK	COACH	GAMES > .500
5.	Paul Brown, 1946-1975	109
6.	Curly Lambeau, 1921-1953	94
7.	Tom Landry, 1960-88	88
8.	Marty Schottenheimer, 1984-2006	74
9.	Mike Tomlin, 2007-2023	71

- · Tomlin, Bill Belichick, Andy Reid and Marty Schottenheimer are the only coaches in NFL history with career records of 70 or more games over .500 not in the Pro Football Hall of Fame.
- Tomlin's 170 regular-season victories are the third-most in the NFL since 2007.

NFL HEAD COACH RECORDS - SINCE 2007

RANK	COACH	RECORD		SUPER BOWL APPS.
1.	Bill Belichick	190-81	13	6
2.	Andy Reid	175-95-1	13	2
3.	Mike Tomlin	170-99-2	10	2
4.	John Harbaugh	157-98	11	1
5.	Mike McCarthy	157-92-2	12	1

· His 170 regular-season victories are the third-most among active coaches in the

MOST REGULAR-SEASON WINS BY AN ACTIVE NFL HEAD COACH

RANK	COACH	WINS
1.	Bill Belichick	301
2.	Andy Reid	255
3.	Mike Tomlin	170
4.	Pete Carroll	167
5.	Mike McCarthy	165

Tomlin's 170 regular-season victories are tied for the 13th-most in NFL history.

MOST REGILI AR-SEASON WINS BY HEAD COACH IN NEI HISTORY

RANK	COACH	WINS
13.	Mike Tomlin	170
	Tom Coughlin	170
	Mike Shanahan	170
16.	Pete Carroll	167
17.	Paul Brown	166
18.	Mike McCarthy	165

· Tomlin's .631 regular-season win percentage is tied for the eighth-highest in NFL history (min. 150 games).

HEAD COACH WIN PCT. IN NFL HISTORY (MIN. 150)

RANK	COACH	W	L	T	WIN PCT.
1.	George Allen	116	47	5	.712
2.	George Halas	318	148	31	.682
3.	Don Shula	328	156	6	.677
4.	Tony Dungy	139	69	0	.668
5.	Bill Belichick	301	162	0	.650
6.	George Seifert	114	62	0	.648
7.	Andy Reid	255	143	1	.640
8.	Mike Tomlin	170	99	2	.631
	Curly Lambeau	226	132	22	.631
10.	Sean Payton	159	95	0	.626

· Tomlin's .631 regular-season win percentage is the third-highest among active NFL head coaches (min. 150 games).

ACTIVE HEAD COACH WINNING PCT. (MIN. 150)

R	ANK	COACH	W	L	T	WIN PCT.
1.		Bill Belichick	301	162	0	.650
2.		Andy Reid	255	143	1	.640
3.		Mike Tomlin	170	99	2	.631
4.		Sean Payton	159	95	0	.626
5.		Mike McCarthy	165	100	2	.622

Steelers

TOMLIN IN ONE-SCORE GAMES

- Mike Tomlin has guided Pittsburgh to a 96-61-2 (.610) regular-season games decided by one score (eight points or less).
- Tomlin's 96 regular-season victories in games decided by one score (eight points Tomlin earned his 70th regular-season road win in Week 15 of 2022 at Carolina or less) are the sixth-most in the League since the 1970 AFL-NFL merger.

MOST REGULAR-SEASON WINS IN ONE-SCORE GAMES - SINCE 1970

RANK	COACH	WINS
1.	Bill Belichick	119
2.	Andy Reid	108
3.	Don Shula	106
4.	Dan Reeves	105
5.	Marty Schottenheimer	98
6.	Mike Tomlin	96
7.	Bill Parcells	89
8.	Jeff Fisher	83
	Chuck Knox	83
10.	Joe Gibbs	79
	Pete Carroll	79

· Tomlin's .610 regular-season winning percentage in games decided by one score (eight points or less) is the third-highest in the NFL since the 1970 AFL-NFL merger (min. 100 games).

REST REGILIAR-SEASON WIN PCT. IN ONE-SCORE GAMES - SINCE 1970 (MIN. 100)

RANK	COACH	W	L	T	WIN PCT.
1.	Tony Dungy	67	42	0	.615
2.	Don Shula	106	67	2	.612
3.	Mike Tomlin	96	61	2	.610
4.	Marty Schottenheimer	98	66	1	.597
5.	Bud Grant	67	45	2	.596

 Tomlin's 96 regular-season victories in games decided by one score (eight points) or less) are the most in the NFL since 2007.

MOST REGULAR-SEASON WINS IN ONE-SCORE GAMES - SINCE 2007

RANK	COACH	WINS
1.	Mike Tomlin	96
2.	Andy Reid	76
3.	John Harbaugh	71
4.	Bill Belichick	68
5.	Mike McCarthy	65

• Tomlin's .610 regular-season winning percentage in games decided by one score (eight points or less) is the highest in the NFL since 2007 (min. 75 games).

BEST REGULAR-SEASON WIN PCT. IN ONE-SCORE GAMES - SINCE 2007 (MIN. 75)

RANK	COACH	W	L	T	WIN PCT.
1.	Mike Tomlin	96	61	2	.610
2.	Bill Belichick	68	49	0	.581
3.	Mike McCarthy	65	51	2	.559
4.	Sean Payton	62	51	0	.549
5.	Andy Reid	76	66	1	.535

TOMLIN AWAY FROM ACRISURE STADIUM

- Mike Tomlin has guided Pittsburgh to a 74-59-1 (.556) regular-season road record
- and joined Chuck Noll (74) as the only head coaches in Steelers' history with 70 or more regular-season road victories.
- Tomlin has led Pittsburgh to at least four road wins in 10 of his first 16 seasons as the team's head coach and five home wins in eight of his 16 at the helm.
- Tomlin's 74 regular-season road victories are tied for the 11th-most in the NFL since 1950.

MOST REGULAR-SEASON ROAD WINS - SINCE 1950

RANK	COACH	WINS
8.	Sean Payton	76
9.	Bill Parcells	75
	Dan Reeves	75
11.	Mike Tomlin	74
	Chuck Noll	74
	Paul Brown	74
14.	Chuck Knox	73

· Tomlin's .556 regular-season road winning percentage is the eighth-highest in the NFL since 1950 (min. 100 games).

BEST REGULAR-SEASON ROAD WIN PCT. - SINCE 1950 (MIN. 100)

RANK	COACH	W	L	T	WIN PCT.
1.	Andy Reid	125	73	1	.631
2.	Don Shula	145	97		.599
3.	Sean Payton	76	51	0	.598
4.	Bill Belichick	137	94	0	.593
5.	Tony Dungy	61	43	0	.587
6.	Paul Brown	74	57	5	.565
7.	Bud Grant	71	56	2	.559
8.	Mike Tomlin	74	59	1	.556
9.	Joe Gibbs	69	56	0	.552
10.	Tom Landry	112	95	2	.541

 Tomlin's 74 regular-season road victories are the fourth-most among active head coaches.

MOST REGULAR-SEASON ROAD WINS - ACTIVE HEAD COACH

RANK	COACH	WINS
1.	Bill Belichick	137
2.	Andy Reid	125
3.	Sean Payton	76
4.	Mike Tomlin	74
5.	Pete Carroll	70

· Tomlin's .556 regular-season road winning percentage is the fourth-highest among active head coaches (min. 100 games).

BEST REGULAR-SEASON ROAD WIN PCT. - ACTIVE HEAD COACH (MIN. 100)

RANK	COACH	W	L	T	WIN PCT.
1.	Andy Reid	125	73	1	.631
2.	Bill Belichick	137	94	0	.593
3.	Sean Payton	76	51	0	.598
4.	Mike Tomlin	74	59	1	.556
5.	John Harbaugh	65	62	0	.512

GAME NOTES

• Tomlin's 74 regular-season road victories are the third-most in the NFL since the • Tomlin's 125 regular-season victories against the AFC are the second-most in the start of the 2007 season.

MOST REGULAR-SEASON ROAD WINS - SINCE 2007

RANK	COACH	WINS
1.	Bill Belichick	86
	Andy Reid	86
3.	Mike Tomlin	74
4.	Sean Payton	70
5.	John Harbaugh	65

• Tomlin's .556 regular-season road winning percentage is the fourth-highest in • Tomlin's .624 regular-season winning percentage against the AFC is the thirdthe NFL since the start of the 2007 season (min. 100 games).

BEST REGULAR-SEASON ROAD WIN PCT. - SINCE 2007 (MIN. 100)

RANK	COACH	W	L	T	WIN PCT.
1.	Andy Reid	86	48	1	.641
2.	Bill Belichick	86	49	0	.637
3.	Sean Payton	70	49	0	.588
4.	Mike Tomlin	74	59	1	.556
5.	Pete Carroll	58	53	1	.522

 Including the postseason, Tomlin has a .546 road winning percentage (76-63-1)
 Tomlin's regular-season home record against the AFC is 70-31 (.693). during his 16 years.

TOMLIN VS. AFC

- During his career, Mike Tomlin's regular-season record against the AFC is 125-75-1 (.624).
- · Tomlin's 125 regular-season victories against the AFC are the fifth-most in the League since the 1970 AFL-NFL merger.

MOST REGULAR-SEASON WINS VS. AFC - SINCE 1970

RANK	COACH	WINS
1.	Bill Belichick	226
2.	Don Shula	190
3.	Chuck Noll	147
4.	Marty Schottenheimer	142
5.	Mike Tomlin	125
6.	Andy Reid	123
7.	Mike Shanahan	116
8.	Bill Cowher	115
9.	John Harbaugh	113
10.	Marv Levy	112

seventh-highest in the League since the 1970 AFL-NFL merger (min. 100 games).

BEST REGULAR-SEASON WIN PCT. VS. AFC - SINCE 1970 (MIN. 100)

RANK	COACH	W	L	T	WIN PCT.
1.	Tony Dungy	79	29	0	.731
2.	John Madden	70	26	5	.724
3.	Andy Reid	123	60	1	.671
4.	Bill Belichick	226	118	0	.657
5.	Don Shula	190	111	2	.631
6.	Bill Cowher	115	68	0	.628
7.	Mike Tomlin	125	75	1	.624
8.	Marty Schottenheimer	142	95	1	.599
9.	John Harbaugh	113	76	0	.598
10.	Chuck Noll	147	105	1	.583

NFL since 2007.

MOST REGULAR-SEASON WINS VS. AFC - SINCE 2007

RANK	COACH	WINS
1.	Bill Belichick	144
2.	Mike Tomlin	125
3.	John Harbaugh	113
4.	Andy Reid	106
5.	Marvin Lewis	71

highest since 2007.

BEST REGULAR-SEASON WIN PCT. VS. AFC - SINCE 2007 (MIN. 75)

RANK	COACH	W	L	T	WIN PCT.
1.	Bill Belichick	144	56	0	.720
2.	Andy Reid	106	45	1	.701
3.	Mike Tomlin	125	75	1	.624
4.	John Fox	46	30	0	.605
5.	Sean McDermott	48	32	0	.600

- Tomlin's 70 regular-season home victories against the AFC are the fifth-most in the League since the 1970 AFL-NFL merger.

MOST REGULAR-SEASON HOME WINS VS. AFC - SINCE 1970

RANK	COACH	WINS
1.	Bill Belichick	126
2.	Don Shula	110
3.	Chuck Noll	91
4.	Marty Schottenheimer	84
5.	Mike Tomlin	70
6.	Mike Shanahan	68
7.	Chuck Knox	67
8.	John Harbaugh	65
9.	Andy Reid	64
	Bill Cowher	64
	Dan Reeves	64
	Marv Levy	64

• Tomlin's .693 regular-season home winning percentage against the AFC is the ninth-highest in the League since the 1970 AFL-NFL merger (min. 75 games).

• Tomlin's .624 regular-season winning percentage against the AFC is the BEST REGULAR-SEASON ROAD WIN PCT. VS. AFC - SINCE 1970 (MIN. 75)

RANK	COACH	W	L	T	WIN PCT.
1.	Bill Belichick	126	46	0	.733
2.	Don Shula	110	41	1	.727
3.	Chuck Noll	91	36	0	.717
4.	Chuck Knox	67	27	0	.713
5.	Marty Schottenheimer	84	34	0	.712
6.	Bill Cowher	64	26	0	.711
7.	Andy Reid	64	28	0	.696
	Dan Reeves	64	28	0	.696
9.	Mike Tomlin	70	31	0	.693
10.	John Harbaugh	65	29	0	.691

· Including the postseason, Tomlin has a .613 winning percentage (132-83-1) against the AFC during his 17 years.

TOMLIN IN HIS FIRST 260 CAREER NFL GAMES COACHED

 Mike Tomlin became the 20th, fourth active and 15th since the 1970 AFL-NFL merger, head coach in NFL history to coach in 270 regular-season games.

MOST REGILI AR-SEASON GAMES COACHED - SINCE 1970

RANK	COACH	GAMES
14.	Mike Holmgren	272
15.	Mike Tomlin	271
16.	Mike McCarthy	266
17.	John Fox	256
	Marvin Lewis	256

 Tomlin also became the fourth head coach to coach in 270 regular-season games with one franchise since the 1970 AFL-NFL merger.

MOST REGULAR-SEASON GAMES COACHED WITH ONE NFL FRANCHISE — SINCE 1970

RANK	COACH, TEAM	GAMES
1.	Bill Belichick, New England Patriots	382
2.	Chuck Noll, Pittsburgh Steelers	342
3.	Tom Landry, Dallas Cowboys	280
4.	Mike Tomlin, Pittsburgh Steelers	271
5.	Jeff Fisher, Tennessee Titans	262

 Tomlin's 170 regular-season victories in his first 270 games are the fifth-most in NFL history.

MOST REGULAR-SEASON VICTORIES IN FIRST 270 CAREER GAMES COACHED - NFL HISTORY

RANK	COACH, TEAM	WINS
1.	Don Shula	190
2.	George Halas	186
3.	Curly Lambeau	181
4.	Bill Belichick	173
5.	Mike Tomlin	170

 Tomlin's 170 regular-season victories in his first 270 games are the second-most since the 1970 AFL-NFL merger.

MOST REGULAR-SEASON VICTORIES IN FIRST 270 CAREER GAMES COACHED – SINCE 1970

RANK	COACH. TEAM	WINS
1.	Bill Belichick	173
2.	Mike Tomlin	170
3.	Mike McCarthy	164
	Chuck Knox	164
5.	Marty Schottenheimer	162

AMONG COACHES IN FIRST 16 YEARS

- Mike Tomlin earned his 163rd regular-season victory in Week 18 of 2022 vs. Cleveland, and accumulated a 163-93-2 regular-season record in his first 16 seasons as a head coach in the NFL (2007-22).
- Tomlin's 163 regular-season victories are the second-most, behind only Pro Football Hall of Famer Don Shula (165, 1963-78), in a coach's first 16 career seasons.

MOST WINS AMONG NFL HEAD COACHES DURING FIRST 16 SEASONS

COACH	YEARS	WINS
Don Shula	1963-78	165
Mike Tomlin	2007-22	163
Bill Belichick	1991-95, 2000-10	162
Mike Holmgren	1992-2008	157
Mike McCarthy	2006-18, 2020-22	155
Joe Gibbs	1981-92, 2004-07	154
Marty Schottenheimer	1984-98, 2001-06	153
Pete Carroll	1994, 1997-99, 2010-22	152
Sean Payton	2006-21	152
Andy Reid	1999-2012, 2013-22	150
	Mike Tomlin Bill Belichick Mike Holmgren Mike McCarthy Joe Gibbs Marty Schottenheimer Pete Carroll Sean Payton Andy Reid	Mike Tomlin 2007-22 Bill Belichick 1991-95, 2000-10 Mike Holmgren 1992-2008 Mike McCarthy 2006-18, 2020-22 Joe Gibbs 1981-92, 2004-07 Marty Schottenheimer 1984-98, 2001-06 Pete Carroll 1994, 1997-99, 2010-22 Sean Payton 2006-21

 Tomlin's .636 regular-season winning percentage is the seventh-highest by a head coach in his first 16 career seasons.

BEST WIN PCT. AMONG NEL HEAD COACHES DURING FIRST 16 SEASONS

RANK	COACH	YEARS	WIN PCT.
1.	George Halas	1920-29, 1933-38	.749
2.	Don Shula	1963-78	.747
3.	Curly Lambeau	1921-36	.707
4.	Steve Owen	1930-45	.648
5.	Paul Brown	1946-60, 1970	.643
	Bud Grant	1967-82	.643
7.	Mike Tomlin	2007-22	.636
8.	Bill Belichick	1991-95, 2000-10	.633
9.	Chuck Knox	1973-88	.624
10.	Marty Schottenheimer	1984-98, 2001-06	.621

TOMLIN IN 16

- In his first 16 seasons as the head coach of the Steelers, Mike Tomlin has an
 extensive list of accomplishments.
- Tomlin's 163 regular-season wins in his first 16 seasons rank as the most wins in team history for any coach in his first 16 campaigns, and his two Super Bowl appearances rank second in the franchise for a coach in his first 16 seasons.
- Tomlin's 10 postseason berths rank tied for first in a coach's first 16 seasons with the Steelers and his seven division titles rank tied for second.

STEELERS HEAD COACHES RECORD THROUGH 16 SEASONS

RANK	COACH	RECORD	YEARS
1.	Mike Tomlin	163-93-1 (.643)	2007-22
2.	Chuck Noll	142-88-1 (.617)	1969-1984
RANK	COACH	SUPER BOWL APP.	TITLES
1.	Chuck Noll	4 (1974, '75, '78, '79)	4 (1974, '75, '78, '79)
2.	Mike Tomlin	2 (2008, '10)	1 (2008)
RANK	COACH	PLAYOFF APP.	YEARS
1.	Mike Tomlin	10	2007-08, '10-11, '14-17, '20-'21
	Chuck Noll	10	1972-79, 1982-83
RANK	COACH	DIVISION TITLES	YEARS
1.	Mike Tomlin	7 (AFC North)	2007-08, ′10, ′14, ′16-17, ′20
	Chuck Noll	7 (AFC Central)	1972, '74-79
	Bill Cowher	8 (AFC Central/North)	1992, '94-97, 2001, '02, '04
*Cowher o	coached just 15 s	easons	

TOMLIN'S RECOR		_	-
Overall	170	99	2
Home	96	40	1
Away	74	59	1
In overtime	9	7	2
Grass	133	73	2
Turf	37	26	0
Indoors	15	7	0
Outdoors AFC	155	92 75	1
AFC North	68	31	1
AFC Fast	15	20	0
AFC South	25	9	0
AFC West	17	15	0
NFC	45	24	1
NFC North	10	6	1
NFC East	10	7	0
NFC South	12	4	0
NFC West	13	7	0
Playoffs	8	9	0
Wild Card	2	5	0
Divisional	3	2	0
Title Game	2	1	0
Super Bowl	1	1	0
On Sunday Night Football	20	14	0
On Monday Night Football	20	3	0
On Thursday Night Football	9	10	0
On Saturday	2	0	0
On Sunday at 1 p.m. ET	91	43	2
On Sunday at 4:25 p.m. ET	27	27	1
In September	30	26	1
In October	43	21	0
In November	44	23	1
In December	44	28	0
In January	9	1	0
Coming off a loss	60	34	0
Coming off a win	100	57	1
Coming off a tie	0	2	0
Opponent Coming off a loss	74	49	1
Opponent Coming off a win	85	43	0
Opponent Coming off a tie	1	0	0
Coming off a Bye	13	4	0
Opponent coming off a Bye	9	7	1
Scoring first	105	35	2
Opponent scores first	65	64	0
Leading at any point	168	56	2
Trailing at any point	102	98	1
Leading at halftime	116	22	1
Tied at halftime	13	9	1
Trailing at halftime	40	68	0
Decided by 3 points or fewer	37	31	2
Decided by 7 points or fewer	88	59	2
Decided by 8 pts or fewer	96	60	2
*Opp. Missed Playoffs	102	55	2
*Opp. Lost Wild Card	26	15	0
*Opp. Lost Divisional Playoff	27	12	0
*Opp. Lost Title Game	9	8	0
*Opp. Lost Super Bowl	4	3	0
*Opp. Won Super Bowl	2	6	0

TOMLIN'S RECOR	SD MI	IEN	
Leading after three quarters	126	17	1
Tied after three quarters	11	8	(
Trailing after three quarters	33	74	1
Scoring 40+ points	11	0	(
Scoring 30-39 points	37	9	(
Scoring 20-29 points	89	28	1
Scoring 0-19 points	33	62	1
Allowing 40+ points	0	5	(
Allowing 30-39 points	5	27	(
	47	49	1
Allowing 20-29 points	_	-	+
Allowing 0-19 Points	119	9	1
3 days rest	8	i -	(
4 days rest	1	1	(
5 days rest	15	8	1
6 days rest	92	64	(
7 days rest	18	2	(
9 days rest	14	4	(
10 days rest	1	1	(
12 days rest	0	1	(
13 days rest	9	3	(
14 days rest	2	0	(
Opp. 3 days rest	8	9	(
Opp. 5 days rest	10	8	(
Opp. 6 days rest	108	60	(
Opp. 7 days rest	16	3	(
Opp. 8 days rest	1	0	(
Opp. 9 days rest	6	5	(
Opp. 10 days rest	2	1	(
Opp. 13 days rest	8	7	1
Opp. 14 days rest	1	0	(
Outrushing opponent	119	26	(
Getting outrushed	50	73	2
Rushing Yards tied	1	0	(
	_	-	+
Passing for more yards	53	39	(
Passing for fewer yards	117	60	2
Outgaining opponent	128	42	2
Outgained by opponent	42	57	(
Clear	146	87	1
Rain	20	9	1
Snow	4	3	(
Below 32-degrees	15	7	(
Above 32-degrees	155	92	2
Winning time of possession	126	41	2
Losing time of possession	44	58	(
Scoring a defensive TD	30	2	(
Allowing a defensive TD	7	13	(
Scoring a special teams TD	11	0	(
Allowing a special teams TD	6	7	(
Fewer penalty yards	92	54	1
More penalty yards	78	45	1
Winning turnover battle	99	16	(
Losing turnover battle	26	63	2
Tied turnover battled	45	20	(
-1 Turnovers	20	28	(
	3	14	(
-2 Turnovers	_	_	+
-3 Turnovers -4 Turnovers	0	10	1
	1.0	8	10

1-7 Turnovers	TOMLIN'S RECORD	WE	EN	
+1 Turnovers			_	0
+3 Turnovers +3 Turnovers 13 1 0 +4 Turnovers 6 0 0 0 +5 Turnovers 1 0 0 0 100-yard rusher 100-yard receiver 100-yard receiver 1200-yard receiver 200-yard receiver 200-yard receiver 2 1 0 200-yard passer 38 27 1 400-yard passer 4 7 0 500-yard passer 99 63 0 0pp. 100-yard rusher 0pp. 200-yard rusher 0pp. 200-yard receiver 2 0 0 0pp. 200-yard rusher 0pp. 200-yard rusher 0 2 0 0pp. 200-yard receiver 2 0 0 0pp. 200-yard passer 99 63 0 0pp. 200-yard rusher 0 2 0 0pp. 200-yard rusher 0 2 0 0pp. 200-yard receiver 0 0 0 0pp. 300-yard passer 0 0 0 0pp. 300-yard passer 0 0 0 0pp. 400-yard passer 0 0 0 0pp. 500-yard passer 0 0 0 0 Rookie Starting QB 9 8 0 Vs. Rookie Starting QB 9 8 0 Vs. Rookie Starting QB 9 8 0 Carolina Panthers 18 15 0 Buffalo Bills 5 3 0 Carolina Panthers 19 0 0 Circinantai Bengals 19 0 0 Circinantai Bengals 10 0 0 Circinantai Bengals 10 0 0 Circinantai Bengals 11 0 0 Circinantai Bengals 12 0 0 Circinantai Bengals 14 0 0 Circinantai Bengals 15 0 Circinantai Bengals 16 7 1 Dallas Cowboys 17 0 0 Detroit Lions 18 1 0 Detroit Lions 18 1 0 Detroit Lions 19 0 0 Detroit Lions 10 0 0 Detroit Lions 10 0 0 Detroit Lions 11 0 0 Detroit Lions 12 0 0 Detroit Lions 13 0 0 Detroit Lions 14 0 0 Detroit Lions 15 0 0 Detroit Lions 16 0 0 Detroit Lions 17 0 0 Detroit Lions 18 1 0 Detroit Lions 19 0 0 Detroit Lions 10 0 0 Detroit Lions 10 0 0 Detroit Lions 11 0 0 Detroit Lions 11 0 0 Detroit Lions 12 0 0 Detroit Lions 13 0 0 Detroit Lions 14 0 0 Detroit Lions 15 0 0 Detroit Lions 16 0 0 Detroit Lions 17 0 0 Detroit Lions 18 1 0 Detroit Lions 19 0 0 Detroit Lions 10 0 0 Detroit Lions 10 0 0 Detroit Lions 11 0 0 Detroit Lions 11 0 0 Detroit Lions 11 0 0 Detroit Lions 12 0 0 Detroit Lions 13 0 0 Detroit Lions 14 0 0 Detroit Lions 15 0 0 Detroit Lions 16 0 0 Detroit Lions 17 0 0 Detroit Lions 18 1 0 Detroit Lions 19 0 0 Detroit Lions 10 0 0 Detroit	+1 Turnovers	43	13	0
+3 Turnovers	+2 Turnovers	35	2	0
#5 Turnovers	+3 Turnovers	13	1	0
#6 Turnovers	+4 Turnovers	6	0	0
#6 Turnovers	+5 Turnovers	1	0	0
100-yard receiver 65 41 1 200-yard passer 125 69 2 200-yard passer 2 0 0 200-yard receiver 2 1 0 300-yard passer 38 27 1 400-yard passer 4 7 0 500-yard passer 3 0 0 0pp. 100-yard rusher 15 26 2 0pp. 100-yard passer 99 63 0 0pp. 200-yard passer 99 63 0 0pp. 200-yard passer 2 0 0 0pp. 300-yard passer 2 2 1 0 0pp. 300-yard passer 4 1 0	+6 Turnovers	1	0	0
100-yard receiver 65 41 1 200-yard passer 125 69 2 200-yard rusher 2 0 0 200-yard receiver 2 1 0 300-yard passer 38 27 1 400-yard passer 4 7 0 500-yard passer 3 0 0 0pp. 100-yard rusher 15 26 2 0pp. 100-yard passer 99 63 0 0pp. 200-yard passer 99 63 0 0pp. 200-yard passer 2 0 0 0pp. 300-yard passer 2 2 1 0 0pp. 300-yard passer 4 1 0	100-yard rusher	55	9	2
200-yard passer 125 69 2 200-yard rusher 2 0 0 200-yard receiver 2 1 0 300-yard passer 38 27 1 400-yard passer 4 7 0 500-yard passer 3 0 0 0pp. 100-yard rusher 15 26 2 0pp. 100-yard passer 99 63 0 0pp. 200-yard passer 99 63 0 0pp. 200-yard passer 99 63 0 0pp. 200-yard passer 2 0 0 0pp. 300-yard passer 0 0 0 0pp. 500-yard passer 0 0 0 0pp. 500-yard passer 0 0 0 0pp. 500-yard passer 0 0 0 Rookie Starting QB 9 8 0 Vs. Rookie Starting QB 24 6 0 Arizona Cardinals 3 2 0		65	41	1
200-yard rusher 2 0 0 200-yard receiver 2 1 0 300-yard passer 38 27 1 400-yard passer 4 7 0 500-yard passer 3 0 0 500-yard passer 15 26 2 0pp. 100-yard rusher 15 26 2 0pp. 200-yard passer 99 63 0 0pp. 200-yard passer 99 63 0 0pp. 200-yard passer 2 0 0 0pp. 300-yard passer 0 0 0 0pp. 500-yard passer 0 0 0 0pp. 400-yard passer 0 0 0 0pp. 500-yard passer 0 0 0		125	69	2
200-yard receiver 2 1 0 300-yard passer 38 27 1 400-yard passer 4 7 0 500-yard passer 3 0 0 500-yard passer 15 26 2 Opp. 100-yard rusher 15 26 2 Opp. 200-yard receiver 44 36 1 Opp. 200-yard reseiver 2 0 0 Opp. 200-yard passer 2 0 0 Opp. 300-yard passer 2 2 1 0 Opp. 500-yard passer 0 0 0 0 0 Rookie Starting QB 9 8 0 </td <td></td> <td>2</td> <td>0</td> <td>0</td>		2	0	0
300-yard passer 38 27 1 400-yard passer 4 7 0 500-yard passer 3 0 0 500-yard passer 3 0 0 Opp. 100-yard rusher 15 26 2 Opp. 100-yard receiver 44 36 1 Opp. 200-yard passer 99 63 0 Opp. 200-yard passer 2 0 0 Opp. 200-yard passer 2 0 0 Opp. 300-yard passer 4 1 0 Opp. 500-yard passer 0 0 0 Rookie Starting QB 9 8 0 Vs. Rookie Starting QB 24 6 0 Arizona Cardinals 3 2 0 Atlanta Falcons 4 0 0 Baltimore Ravens 18 15 0 Buffalo Bills 5 3 0 Carolina Panthers 4 0 0		2	1	0
4400-yard passer 4 7 0 500-yard passer 3 0 0 500-yard passer 3 0 0 0pp. 100-yard receiver 44 36 1 0pp. 200-yard passer 99 63 0 0pp. 200-yard passer 9 0 0 0pp. 200-yard passer 2 0 0 0pp. 300-yard passer 4 1 0 0pp. 500-yard passer 0 0 0 0pp. 400-yard passer 0 0 0 0pp. 500-yard passer 0 0 0 0pp. 400-yard passer 0 0 0 0pp. 400-yard passer 0 0 0	· ·	38	27	1
500-yard passer 3 0 0 Opp. 100-yard rusher 15 26 2 Opp. 100-yard receiver 44 36 1 Opp. 200-yard passer 99 63 0 Opp. 200-yard rusher 0 2 0 Opp. 200-yard receiver 2 0 0 Opp. 200-yard passer 22 21 0 Opp. 400-yard passer 0 0 0 Opp. 500-yard passer 0 0 0 A colopy 2 4 0 0 A colopy 3 2 0		4	7	0
Opp. 100-yard rusher 15 26 2 Opp. 100-yard receiver 44 36 1 Opp. 200-yard passer 99 63 0 Opp. 200-yard rusher 0 2 0 Opp. 200-yard receiver 2 0 0 Opp. 300-yard passer 22 21 0 Opp. 400-yard passer 0 0 0 Opp. 500-yard passer 0 0 0 ORookie Starting QB 9 8 0 Vs. Rookie Starting QB 24 6 0 Arizona Cardinals 3 2 0 Atlanta Falcons 4 0 0 Baltimore Ravens 18 15 0 Buffalo Bills 5 3 0 Carolina Panthers 4 0 0 Chicago Bears 1 3 0 Cleveland Browns 26 7 1 Dallas Cowboys 2 2 0		3	0	0
Opp. 100-yard receiver 44 36 1 Opp. 200-yard passer 99 63 0 Opp. 200-yard rusher 0 2 0 Opp. 200-yard receiver 2 0 0 Opp. 300-yard passer 22 21 0 Opp. 400-yard passer 0 0 0 Opp. 500-yard passer 0 0 0 Opp. 500-yard passer 0 0 0 ORookie Starting QB 9 8 0 Vs. Rookie Starting QB 24 6 0 Arizona Cardinals 3 2 0 Atlanta Falcons 4 0 0 Baltimore Ravens 18 15 0 Buffalo Bills 5 3 0 Carolina Panthers 4 0 0 Chicago Bears 1 3 0 Cleveland Browns 26 7 1 Dallas Cowboys 2 2 0	, ,	_		-
Opp. 200-yard passer 99 63 0 Opp. 200-yard rusher 0 2 0 Opp. 200-yard receiver 2 0 0 Opp. 300-yard passer 22 21 0 Opp. 300-yard passer 4 1 0 Opp. 500-yard passer 0 0 0 Rookie Starting QB 9 8 0 Vs. Rookie Starting QB 24 6 0 Arizona Cardinals 3 2 0 Arizona Cardinals 3 2 0 Atlanta Falcons 4 0 0 Baltimore Ravens 18 15 0 Buffalo Bills 5 3 0 Carolina Panthers 4 0 0 Chicago Bears 1 3 0 Cincinnati Bengals 24 9 0 Cincinnati Bengals 24 9 0 Cincinnati Bengals 24 9 0 <				
Opp. 200-yard rusher 0 2 0 Opp. 200-yard receiver 2 0 0 Opp. 300-yard passer 22 21 0 Opp. 400-yard passer 4 1 0 Opp. 500-yard passer 0 0 0 Rookie Starting QB 9 8 0 Vs. Rookie Starting QB 24 6 0 Vs. Rookie Starting QB 24 6 0 Artizona Cardinals 3 2 0 Attanta Falcons 4 0 0 Baltimore Ravens 18 15 0 Baltimore Ravens 18 15 0 Carolina Panthers 4 0 0 0 Chicago Bears 1 3 0 0 Clincinnati Bengals 24 9 0 Cleveland Browns 26 7 1 Dallas Cowboys 2 2 0 Denver Broncos 4 3 <td< td=""><td></td><td></td><td></td><td></td></td<>				
Opp. 200-yard receiver 2 0 0 Opp. 300-yard passer 22 21 0 Opp. 400-yard passer 4 1 0 Opp. 500-yard passer 0 0 0 Rookie Starting QB 9 8 0 VS. Rookie Starting QB 24 6 0 Arizona Cardinals 3 2 0 Atlanta Falcons 4 0 0 Baltimore Ravens 18 15 0 Buffalo Bills 5 3 0 Carolina Panthers 4 0 0 Chicago Bears 1 3 0 Cincinnati Bengals 24 9 0 Cleveland Browns 26 7 1 Dallas Cowboys 2 2 0 Denver Broncos 4 3 0 Derver Broncos 4 3 0 Bouts of Texas 4 1 0 Houston Texans				-
Opp. 300-yard passer 22 21 0 Opp. 400-yard passer 4 1 0 Opp. 500-yard passer 0 0 0 Rookie Starting QB 9 8 0 Vs. Rookie Starting QB 24 6 0 Arizona Cardinals 3 2 0 Atlanta Falcons 4 0 0 Baltimore Ravens 18 15 0 Baltimore Ravens 18 15 0 Garolina Panthers 4 0 0 Chicago Bears 1 3 0 Cincinnati Bengals 24 9 0 Cleveland Browns 26 7 1 Dallas Cowboys 2 2 0 Dervorit Lions 3 0 1 Green Bay Packers 4 1 0 Houston Texans 4 2 0 Houston Texans 4 2 0 Kansas City Chiefs <td></td> <td></td> <td></td> <td></td>				
Opp. 400-yard passer 4 1 0 Opp. 500-yard passer 0 0 0 Rookie Starting QB 9 8 0 Vs. Rookie Starting QB 24 6 0 Arizona Cardinals 3 2 0 Atlanta Falcons 4 0 0 Baltimore Ravens 18 15 0 Baltimore Ravens 18 15 0 Baltimore Ravens 4 0 0 Carolina Panthers 4 0 0 Chicago Bears 1 3 0 Cincinnati Bengals 24 9 0 Cleveland Browns 26 7 1 Dallas Cowboys 2 2 0 Derver Broncos 4 3 0 Detroit Lions 3 0 1 Green Bay Packers 4 1 0 Houston Texans 4 2 0 Houston Texans			_	_
Opp. 500-yard passer 0 0 0 Rookie Starting QB 9 8 0 Vs. Rookie Starting QB 24 6 0 Arizona Cardinals 3 2 0 Atlanta Falcons 4 0 0 Baltimore Ravens 18 15 0 Baltimore Ravens 18 15 0 Carolina Panthers 4 0 0 Chicago Bears 1 3 0 Cincinnati Bengals 24 9 0 Cleveland Browns 26 7 1 Dallas Cowboys 2 2 0 Derroit Lions 3 0 1 Green Bay Packers 4 1 0 Houston Texans 4 2 0 Houston Texans 4 2 0 Jacksonville Jaguars 5 3 0 Kansas City Chiefs 5 4 0 L.A. Chargers		_		-
Rookie Starting QB 9 8 0 Vs. Rookie Starting QB 24 6 0 Arizona Cardinals 3 2 0 Atlanta Falcons 4 0 0 Baltimore Ravens 18 15 0 Buffalo Bills 5 3 0 Carolina Panthers 4 0 0 Chicago Bears 1 3 0 Clincinnati Bengals 24 9 0 Cleveland Browns 26 7 1 Dallas Cowboys 2 2 0 Denver Broncos 4 3 0 Detroit Lions 3 0 1 Green Bay Packers 4 1 0 Houston Texans 4 2 0 Indianapolis Colts 8 1 0 Jacksonville Jaguars 5 3 0 Kansas City Chiefs 5 4 0 Las Vegas Raiders <				
VS. Rookie Starting QB 24 6 0 Arizona Cardinals 3 2 0 Atlanta Falcons 4 0 0 Baltimore Ravens 18 15 0 Buffalo Bills 5 3 0 Carolina Panthers 4 0 0 Chicago Bears 1 3 0 Cincinnati Bengals 24 9 0 Cleveland Browns 26 7 1 Dallas Cowboys 2 2 0 Denver Broncos 4 3 0 Detroit Lions 3 0 1 Green Bay Packers 4 1 0 Houston Texans 4 2 0 Indianapolis Colts 8 1 0 Jacksonville Jaguars 5 3 0 Kansas City Chiefs 5 4 0 Las Vegas Raiders 3 5 0 L.A. Chargers 4 3 0 L.A. Rams 5 0 0 <			-	_
Arizona Cardinals 3 2 0 Atlanta Falcons 4 0 0 Baltimore Ravens 18 15 0 Buffalo Bills 5 3 0 Carolina Panthers 4 0 0 Chicago Bears 1 3 0 Cincinnati Bengals 24 9 0 Cleveland Browns 26 7 1 Dallas Cowboys 2 2 0 Denver Broncos 4 3 0 Detroit Lions 3 0 1 Green Bay Packers 4 1 0 Houston Texans 4 2 0 Indianapolis Colts 8 1 0 Jacksonville Jaguars 5 3 0 Kansas City Chiefs 5 4 0 Lax Vegas Raiders 3 5 0 L.A. Chargers 4 3 0 L.A. Rams 5 0 0 Miami Dolphins 4 3 0 Mimnesota Vikings 2 2 0 New Orleans Saints 1 3 0 N.Y. Giants 3 5 0	_	_		
Atlanta Falcons				
Baltimore Ravens 18 15 0 Buffalo Bills 5 3 0 Carolina Panthers 4 0 0 0 Chicago Bears 1 3 0 Cincinnati Bengals 24 9 0 Cleveland Browns 26 7 1 Dallas Cowboys 2 2 0 Denver Broncos 4 3 0 Detroit Lions 3 0 1 Green Bay Packers 4 1 0 Houston Texans 4 2 0 Indianapolis Colts 8 1 0 Jacksonville Jaguars 5 3 0 LA. Chargers 4 0 L.A. Chargers 4 0 L.A. Chargers 4 3 0 L.A. Chargers 4 3 0 L.A. Rams 5 0 0 Miami Dolphins 4 3 0 Minnesota Vikings 2 2 0 New England Patriots 3 9 0 New Orleans Saints 1 3 0 N.Y. Jets 3 5 0 N.Y. Jets 3 5 0 Philadelphia Eagles 2 3 0 San Francisco 49ers 2 3 0 Seattle Seahawks 3 2 0 Tennessee Titans 8 3 0				_
Buffalo Bills 5 3 0 Carolina Panthers 4 0 0 Chicago Bears 1 3 0 Cincinnati Bengals 24 9 0 Cleveland Browns 26 7 1 Dallas Cowboys 2 2 0 Denver Broncos 4 3 0 Detroit Lions 3 0 1 Green Bay Packers 4 1 0 Houston Texans 4 2 0 Indianapolis Colts 8 1 0 Jacksonville Jaguars 5 3 0 Kansas City Chiefs 5 4 0 Las Vegas Raiders 3 5 0 L.A. Chargers 4 3 0 L.A. Rams 5 0 0 Milami Dolphins 4 3 0 New England Patriots 3 9 0 New Orleans Saints 1		_	-	_
Carolina Panthers 4 0 0 Chicago Bears 1 3 0 Cincinnati Bengals 24 9 0 Cleveland Browns 26 7 1 Dallas Cowboys 2 2 0 Denver Broncos 4 3 0 Detroit Lions 3 0 1 Green Bay Packers 4 1 0 Houston Texans 4 2 0 Indianapolis Colts 8 1 0 Jacksonville Jaguars 5 3 0 Kansas City Chiefs 5 4 0 Las Vegas Raiders 3 5 0 L.A. Chargers 4 3 0 L.A. Rams 5 0 0 Miami Dolphins 4 3 0 Mew England Patriots 3 9 0 New England Patriots 3 9 0 New Orleans Saints 1		_		_
Chicago Bears 1 3 0 Cincinnati Bengals 24 9 0 Cleveland Browns 26 7 1 Dallas Cowboys 2 2 0 Denver Broncos 4 3 0 Detroit Lions 3 0 1 Green Bay Packers 4 1 0 Houston Texans 4 2 0 Indianapolis Colts 8 1 0 Jacksonville Jaguars 5 3 0 Kansas City Chiefs 5 4 0 Las Vegas Raiders 3 5 0 L.A. Chargers 4 3 0 L.A. Rams 5 0 0 Minnesota Vikings 2 2 0 New England Patriots 3 9 0 New Orleans Saints 1 3 0 N.Y. Jeits 3 5 0 San Francisco 49ers 2		_	_	_
Cincinnati Bengals 24 9 0 Cleveland Browns 26 7 1 Dallas Cowboys 2 2 0 Denver Broncos 4 3 0 Detroit Lions 3 0 1 Green Bay Packers 4 1 0 Houston Texans 4 2 0 Indianapolis Colts 8 1 0 Jacksonville Jaguars 5 3 0 Kansas City Chiefs 5 4 0 Las Vegas Raiders 3 5 0 L.A. Chargers 4 3 0 L.A. Rams 5 0 0 Minnesota Vikings 2 2 0 New Grleans Saints 1 3 0 New Orleans Saints 1 3 0 N.Y. Jets 3 5 0 San Francisco 49ers 2 3 0 Seattle Seahawks 3 2 0 Tennessee Titans 8 3 0		_	-	
Cleveland Browns 26 7 1 Dallas Cowboys 2 2 0 Denver Broncos 4 3 0 Detroit Lions 3 0 1 Green Bay Packers 4 1 0 Houston Texans 4 2 0 Houston Texans 4 2 0 Indianapolis Colts 8 1 0 Jacksonville Jaguars 5 3 0 Kansas City Chiefs 5 4 0 Las Vegas Raiders 3 5 0 L.A. Chargers 4 3 0 L.A. Rams 5 0 0 Minnesota Vikings 2 2 0 New Grleans Vikings 2 2 0 New Orleans Saints 1 3 0 N.Y. Jeints 3 5 0 N.Y. Jets 3 5 0 San Francisco 49ers 2 3 </td <td></td> <td>_</td> <td></td> <td>_</td>		_		_
Dallas Cowboys 2 2 0 Denver Broncos 4 3 0 Detroit Lions 3 0 1 Green Bay Packers 4 1 0 Houston Texans 4 2 0 Indianapolis Colts 8 1 0 Jacksonville Jaguars 5 3 0 Kansas City Chiefs 5 4 0 Las Vegas Raiders 3 5 0 L.A. Chargers 4 3 0 L.A. Rams 5 0 0 Miami Dolphins 4 3 0 Mew England Patriots 3 9 0 New Orleans Saints 1 3 0 N.Y. Giants 3 1 0 N.Y. Jets 3 5 0 Philadelphia Eagles 2 3 0 San Francisco 49ers 2 3 0 Seattle Seahawks 3 2 0 Tampa Bay Buccaneers 3 1 0 Tennessee Titans 8 3 0			-	_
Denver Broncos 4 3 0 Detroit Lions 3 0 1 Green Bay Packers 4 1 0 Houston Texans 4 2 0 Indianapolis Colts 8 1 0 Jacksonville Jaguars 5 3 0 Kansas City Chiefs 5 4 0 Las Vegas Raiders 3 5 0 L.A. Chargers 4 3 0 L.A. Rams 5 0 0 Miami Dolphins 4 3 0 Minnesota Vikings 2 2 0 New England Patriots 3 9 0 New Orleans Saints 1 3 0 N.Y. Giants 3 1 0 N.Y. Jets 3 5 0 Philadelphia Eagles 2 3 0 Seattle Seahawks 3 2 0 Tampa Bay Buccaneers 3 <				
Detroit Lions 3 0 1 Green Bay Packers 4 1 0 Houston Texans 4 2 0 Indianapolis Colts 8 1 0 Jacksonville Jaguars 5 3 0 Kansas City Chiefs 5 4 0 Las Vegas Raiders 3 5 0 L.A. Chargers 4 3 0 L.A. Rams 5 0 0 Miamri Dolphins 4 3 0 Minnesota Vikings 2 2 0 New England Patriots 3 9 0 New Orleans Saints 1 3 0 N.Y. Giants 3 1 0 N.Y. Jets 3 5 0 San Francisco 49ers 2 3 0 Seattle Seahawks 3 2 0 Tampa Bay Buccaneers 3 1 0 Tennessee Titans 3	,			_
Green Bay Packers 4 1 0 Houston Texans 4 2 0 Indianapolis Colts 8 1 0 Jacksonville Jaguars 5 3 0 Kansas City Chiefs 5 4 0 Las Vegas Raiders 3 5 0 L.A. Chargers 4 3 0 L.A. Rams 5 0 0 Miami Dolphins 4 3 0 Minnesota Vikings 2 2 0 New England Patriots 3 9 0 New Orleans Saints 1 3 0 N.Y. Giants 3 1 0 N.Y. Jets 3 5 0 Philadelphia Eagles 2 3 0 San Francisco 49ers 2 3 0 Seattle Seahawks 3 2 0 Tampa Bay Buccaneers 3 1 0 Tennessee Titans 8			_	_
Houston Texans		_		
Indianapolis Colts 8 1 0 Jacksonville Jaguars 5 3 0 Kansas City Chiefs 5 4 0 Las Vegas Raiders 3 5 0 LA. Chargers 4 3 0 L.A. Rams 5 0 0 Miami Dolphins 4 3 0 Minnesota Vikings 2 2 0 New England Patriots 3 9 0 New Orleans Saints 1 3 0 N.Y. Giants 3 1 0 N.Y. Jets 3 5 0 Philadelphia Eagles 2 3 0 San Francisco 49ers 2 3 0 Seattle Seahawks 3 2 0 Tampa Bay Buccaneers 3 1 0 Tennessee Titans 8 3 0		_		_
Jacksonville Jaguars 5 3 0 Kansas City Chiefs 5 4 0 Las Vegas Raiders 3 5 0 L.A. Chargers 4 3 0 L.A. Rams 5 0 0 Miami Dolphins 4 3 0 Minnesota Vikings 2 2 0 New England Patriots 3 9 0 New Orleans Saints 1 3 0 N.Y. Jets 3 1 0 N.Y. Jets 3 5 0 Philadelphia Eagles 2 3 0 San Francisco 49ers 2 3 0 Seattle Seahawks 3 2 0 Tampa Bay Buccaneers 3 1 0 Tennessee Titans 8 3 0		_		
Kansas City Chiefs 5 4 0 Las Vegas Raiders 3 5 0 L.A. Chargers 4 3 0 L.A. Rams 5 0 0 Milami Dolphins 4 3 0 Minnesota Vikings 2 2 0 New England Patriots 3 9 0 New Orleans Saints 1 3 0 N.Y. Giants 3 1 0 N.Y. Jets 3 5 0 Philadelphia Eagles 2 3 0 San Francisco 49ers 2 3 0 Seattle Seahawks 3 2 0 Tampa Bay Buccaneers 3 1 0 Tennessee Titans 8 3 0	·			
Las Vegas Raiders 3 5 0 L.A. Chargers 4 3 0 L.A. Rams 5 0 0 Miami Dolphins 4 3 0 Minnesota Vikings 2 2 0 New England Patriots 3 9 0 New Orleans Saints 1 3 0 N.Y. Giants 3 1 0 N.Y. Jets 3 5 0 Philadelphia Eagles 2 3 0 San Francisco 49ers 2 3 0 Seattle Seahawks 3 2 0 Tampa Bay Buccaneers 3 1 0 Tennessee Titans 8 3 0	*	_		_
L.A. Chargers 4 3 0 L.A. Rams 5 0 0 Miami Dolphins 4 3 0 Minnesota Vikings 2 2 0 New England Patriots 3 9 0 New Orleans Saints 1 3 0 N.Y. Giants 3 1 0 N.Y. Jets 3 5 0 Philadelphia Eagles 2 3 0 San Francisco 49ers 2 3 0 Seattle Seahawks 3 2 0 Tampa Bay Buccaneers 3 1 0 Tennessee Titans 8 3 0	· · · · · · · · · · · · · · · · · · ·			_
L.A. Rams 5 0 0 Miami Dolphins 4 3 0 Minnesota Vikings 2 2 0 New England Patriots 3 9 0 New Orleans Saints 1 3 0 N.Y. Giants 3 1 0 N.Y. Jets 3 5 0 Philadelphia Eagles 2 3 0 San Francisco 49ers 2 3 0 Seattle Seahawks 3 2 0 Tampa Bay Buccaneers 3 1 0 Tennessee Titans 8 3 0		_		_
Miami Dolphins 4 3 0 Minnesota Vikings 2 2 0 New England Patriots 3 9 0 New Orleans Saints 1 3 0 N.Y. Giants 3 1 0 N.Y. Jets 3 5 0 Philadelphia Eagles 2 3 0 San Francisco 49ers 2 3 0 Seattle Seahawks 3 2 0 Tampa Bay Buccaneers 3 1 0 Tennessee Titans 8 3 0		_		_
Minnesota Vikings 2 2 0 New England Patriots 3 9 0 New Orleans Saints 1 3 0 N.Y. Giants 3 1 0 N.Y. Jets 3 5 0 Philadelphia Eagles 2 3 0 San Francisco 49ers 2 3 0 Seattle Seahawks 3 2 0 Tampa Bay Buccaneers 3 1 0 Tennessee Titans 8 3 0			-	_
New England Patriots 3 9 0 New Orleans Saints 1 3 0 N.Y. Giants 3 1 0 N.Y. Jets 3 5 0 Philadelphia Eagles 2 3 0 San Francisco 49ers 2 3 0 Seattle Seahawks 3 2 0 Tampa Bay Buccaneers 3 1 0 Tennessee Titans 8 3 0			-	_
New Orleans Saints 1 3 0 N.Y. Giants 3 1 0 N.Y. Jets 3 5 0 Philadelphia Eagles 2 3 0 San Francisco 49ers 2 3 0 Seattle Seahawks 3 2 0 Tampa Bay Buccaneers 3 1 0 Tennessee Titans 8 3 0				
N.Y. Giants 3 1 0 N.Y. Jets 3 5 0 Philadelphia Eagles 2 3 0 San Francisco 49ers 2 3 0 Seattle Seahawks 3 2 0 Tampa Bay Buccaneers 3 1 0 Tennessee Titans 8 3 0		_	-	
N.Y. Jets 3 5 0 Philadelphia Eagles 2 3 0 San Francisco 49ers 2 3 0 Seattle Seahawks 3 2 0 Tampa Bay Buccaneers 3 1 0 Tennessee Titans 8 3 0				
Philadelphia Eagles 2 3 0 San Francisco 49ers 2 3 0 Seattle Seahawks 3 2 0 Tampa Bay Buccaneers 3 1 0 Tennessee Titans 8 3 0		_		-
San Francisco 49ers 2 3 0 Seattle Seahawks 3 2 0 Tampa Bay Buccaneers 3 1 0 Tennessee Titans 8 3 0				
Seattle Seahawks 3 2 0 Tampa Bay Buccaneers 3 1 0 Tennessee Titans 8 3 0				
Tampa Bay Buccaneers310Tennessee Titans830				
Tennessee Titans 8 3 0				
Washington Football Team 3 1 0	Tennessee Titans			-
	Washington Football Team	3	1	0

AMERICAN FOOTBALL CONFERENCE												
EAST DIVISION												
TEAM	W	L	Т	PCT	PF	PA	NET PTS	HOME	AWAY	CONF	DIV	STREAK
Miami Dolphins	9	4	0	.692	411	294	117	5-1-0	4-3-0	6-3-0	3-1-0	Lost 1
Buffalo Bills	7	6	0	.538	348	244	104	5-2-0	2-4-0	4-5-0	2-2-0	Won 1
New York Jets	5	8	0	.385	201	257	-56	3-5-0	2-3-0	3-6-0	1-3-0	Won 1
New England Patriots	3	10	0	.231	169	272	-103	1-6-0	2-4-0	3-5-0	2-2-0	Won 1
NORTH DIVISION												
TEAM	W	L	Т	PCT	PF	PA	NET PTS	HOME	AWAY	CONF	DIV	STREAK
Baltimore Ravens	10	3	0	.769	361	218	143	5-2-0	5-1-0	6-3-0	3-2-0	Won 3
Cleveland Browns	8	5	0	.615	289	272	17	6-1-0	2-4-0	6-3-0	3-2-0	Won 1
Pittsburgh Steelers	7	6	0	.538	210	250	-40	4-4-0	3-2-0	5-4-0	3-1-0	Lost 2
Cincinnati Bengals	7	6	0	.538	280	287	-7	4-3-0	3-3-0	3-6-0	0-4-0	Won 2
SOUTH DIVISION		_	_									
TEAM	w		-	DOT	DE	DA	MET DTO	ПОМЕ	AWAW	OONE	DIV	OTDEAK
Jacksonville Jaguars	W	L 5	T	.615	PF 312	PA 290	NET PTS	HOME 3-4-0	5-1-0	CONF 6-4-0	DIV 4-1-0	STREAK Lost 2
Indianapolis Colts	7	6	0	.538	314	330	-16	2-4-0	5-2-0	5-4-0	3-2-0	Lost 2
Houston Texans	7	6	0	.538	287	279	-16	5-2-0	2-4-0	3-4-0 4-4-0	1-2-0	Lost 1
Tennessee Titans	5	8	0	.385	241	282	-41	4-2-0	1-6-0	3-6-0	0-3-0	Won 1
	J		U	.303	241	202	-41	4-Z-U	1-0-0	3-0-0	0-3-0	WOII I
WEST DIVISION												
TEAM	W	L	T	PCT	PF	PA	NET PTS	HOME	AWAY	CONF	DIV	STREAK
Kansas City Chiefs	8	5	0	.615	292	228	64	4-3-0	4-2-0	6-2-0	3-1-0	Lost 2
Denver Broncos	7	6	0	.538	287	309	-22	4-3-0	3-3-0	4-5-0	2-2-0	Won 1
Los Angeles Chargers	5	8	0	.385	282	282	0	2-5-0	3-3-0	3-5-0	1-2-0	Lost 1
Las Vegas Raiders	5	8	0	.385	202	259	-57	4-3-0	1-5-0	3-5-0	1-2-0	Lost 3
					NATIONAL I	FOOTBALL	CONFEREN	CE				
EAST DIVISION												
TEAM	W	L	Т	PCT	PF	PA	NET PTS	HOME	AWAY	CONF	DIV	STREAK
Dallas Cowboys	10	3	0	.769	421	233	188	7-0-0	3-3-0	7-3-0	4-1-0	Won 5
Philadelphia Eagles	10	3	0	.769	342	321	21	5-1-0	5-2-0	6-2-0	3-1-0	Lost 2
New York Giants	5	8	0	.385	183	314	-131	3-3-0	2-5-0	4-4-0	2-2-0	Won 3
Washington Commanders	4	9	0	.308	261	395	-134	1-5-0	3-4-0	2-7-0	0-5-0	Lost 4
NORTH DIVISION												
TEAM	W	L	Т	PCT	PF	PA	NET PTS	HOME	AWAY	CONF	DIV	STREAK
Detroit Lions	9	4	0	.692	340	314	26	4-2-0	5-2-0	6-3-0	2-2-0	Lost 1
Minnesota Vikings	7	6	0	.538	266	242	24	2-4-0	5-2-0	6-3-0	2-1-0	Won 1
Green Bay Packers	6	7	0	.462	280	267	13	4-2-0	2-5-0	4-4-0	2-2-0	Lost 1
Chicago Bears	5	8	0	.385	270	309	-39	3-3-0	2-5-0	4-5-0	2-3-0	Won 2
SOUTH DIVISION												
TEAM	W	L	Т	PCT	PF	PA	NET PTS	HOME	AWAY	CONF	DIV	STREAK
Tampa Bay Buccaneers	6	7	0	.462	262	270	-8	3-3-0	3-4-0	5-4-0	3-1-0	Won 2
Atlanta Falcons	6	7	0	.462	251	269	-18	4-3-0	2-4-0	4-5-0	3-1-0	Lost 1
New Orleans Saints	6	7	0	.462	285	261	24	3-3-0	3-4-0	3-5-0	2-2-0	Won 1
Carolina Panthers	1	12	0	.077	197	341	-144	1-4-0	0-8-0	0-9-0	0-4-0	Lost 6
WEST DIVISION												
TEAM	W	L	Т	PCT	PF	PA	NET PTS	HOME	AWAY	CONF	DIV	STREAK
San Francisco 49ers	10	3	0	.769	380	205	175	5-1-0	5-2-0	8-1-0	4-0-0	Won 5
Los Angeles Rams	6	7	0	.462	299	290	9	3-3-0	3-4-0	4-4-0	4-1-0	Lost 1
Seattle Seahawks	6	7	0	.462	280	318	-38	4-2-0	2-5-0	5-5-0	1-4-0	Lost 4
Seattle Scallawks	1		U	.402	200	310	30	720	200	330	170	LUSI 4
Arizona Cardinals	3	10	0	.231	230	331	-101	2-4-0	1-6-0	2-6-0	0-4-0	Won 1

STEELERS 2	2023 REGULAR SEA	SON RECORD WHEN	
	2023 SEASON		2023 SEASON
CATEGORY	W-L	CATEGORY	W-L
STEELERS AT ACRISURE STADIUM	4-4	IN SEPTEMBER	2-1
STEELERS ON THE ROAD	3-2	IN OCTOBER	2-2
STEELERS ON GRASS	5-5	IN NOVEMBER	3-1
STEELERS ON ARTIFICIAL TURF	2-1	IN DECEMBER	0-2
STEELERS IN DOMES	0-0	IN JANUARY	0-0
STEELERS IN RETRACTABLE ROOF STADIUMS	0-0		
STEELERS OUTDOORS	2-0	ON SUNDAY NIGHT	1-0
STEELERS INDOORS	0-0	ON THURSDAY NIGHT	1-1
		ON MONDAY NIGHT	1-0
STEELERS SCORE FIRST	4-1	ON SATURDAY	0-0
OPPONENT SCORES FIRST	3-5		
STEELERS SCORE ON FIRST POSSESSION	2-2	DAY GAMES	4-5
STEELERS SCORE 20 OR MORE POINTS	5-0	KICKOFF AT 12:00 EST	0-0
STEELERS SCORE 19 OR LESS POINTS	2-6	KICKOFF AT 3:00/3:05/3:15/3:35 EST	0-0
STEELERS ALLOW 20 OR MORE	1-5	NIGHT GAMES	3-1
STEELERS ALLOW 19 OR LESS POINTS	6-1		
		VS. AFC NORTH OVERALL	3-1
STEELERS LEAD AFTER 1ST QUARTER	2-0	VS. AFC NORTH AT HOME	2-0
STEELERS TRAIL AFTER 1ST QUARTER	1-5	VS. AFC NORTH ON THE ROAD	1-1
SCORE TIED AFTER 1ST QUARTER	4-1		
STEELERS LEAD AT HALFTIME	3-0	VS. AFC	5-4
STEELERS TRAIL AT HALFTIME	4-6	VS. AFC EAST	0-1
SCORE TIED AT HALFTIME	0-0	VS. AFC SOUTH	1-2
STEELERS LEAD AFTER 3RD QUARTER	3-0	VS. AFC WEST	1-0
STEELERS TRAIL AFTER 3RD QUARTER	4-6		
SCORE TIED AFTER 3RD QUARTER	0-0	VS. NFC	2-2
GAME GOES TO OVERTIME	0-0	VS. NFC EAST	0-0
		VS. NFC SOUTH	0-0
STEELERS HAVE + TURNOVER RATIO	6-2	VS. NFC NORTH	1-0
STEELERS HAVE - TURNOVER RATIO	0-3	VS. NFC WEST	1-2
TURNOVER RATIO EVEN	1-1		
STEELERS HAVE 30:00+TOP	3-2		
STEELERS HAVE LESS THAN 30:00 TOP	4-4		
STEELERS HAVE 100-YARD RUSHER	1-1		
STEELERS HAVE 300 NET PASSING YARDS	0-0		
STEELERS HAVE 1 100-YARD RECEIVER	4-0		
STEELERS HAVE 2 100-YARD RECEIVERS	0-0		
STEELERS WIN COIN TOSS	4-4		
STEELERS LOSE COIN TOSS	3-2		

10.	NAME	POS	HT	WT	DOB	EXP	COLLEGE	HOMETOWN	HOW ACC
1	Adams Sr., Montravius	DT	6-4	304	7/24/1995	7	Auburn	Vienna, GA	FA '21
,	Anderson, Spencer Austin III, Calvin	OL WR	6-5 5-9	305 162	6/7/2000 3/24/1999	R 2	Maryland Memphis	Bowie, MD Memphis, TN	D7b '23 D4 '22
	Benton, Keeanu	DT	6-4	309	7/17/2001	R	Wisconsin	Janesville, WI	D2b '23
'	Boswell, Chris	K	6-2	185	3/16/1991	9	Rice	Fort Worth, TX	FA '15
	Boykin, Miles	WR	6-4	220	10/12/1996	5	Notre Dame	New Lenox, IL	W '22 (BAL)
	Cole, Mason	0L	6-5	298	3/28/1996	6	Michigan	Tarpon Springs, FL	FA '22`
)	Cook, Dylan	OT	6-5	280	1/11/1998	1	Montana	Butte, MT	FA '23
В	Daniels, James	0L	6-4	327	9/13/1997	6	lowa	Warren, OH	FA '22
9	Fitzpatrick, Minkah	S	6-1	207	11/17/1996	6	Alabama	Old Bridge, NJ	TR '19 (MIA
8	Freiermuth, Pat	TE	6-5	258	10/25/1998	3	Penn State	Merrimac, MA	D2 '21 FA '23
4 2	Golden, Markus Harris, Najee	LB RB	6-3 6-1	260 242	3/13/1991 3/9/1998	9	Missouri Alabama	St. Louis, MO Antioch, CA	D1 '21
	Harris, Najee Harvin III, Pressley	RB P	6-0	255	9/17/1998	3	Georgia Tech	Alcolu, SC	D7b '21
1	Herbig, Nate	OL.	6-4	334	7/10/1998	5	Stanford	Honolulu, HI	FA '23
1	Herbig, Nick	LB	6-2	240	11/21/2001	R	Wisconsin	Kauai, HI	D4 '23
7	Heyward, Cameron	DT	6-5	295	5/6/1989	13	Ohio State	Pittsburgh, PA	D1 '11
3	Heyward, Connor	TE/FB	6-0	230	1/22/1999	2	Michigan State	Duluth, GA	D6 '22
6	Highsmith, Alex	LB	6-4	242	8/7/1997	4	Charlotte	Wilmington, NC	D3 '20
8	Igwebuike, Godwin	RB	6-0	213	9/10/1994	4	Northwestern	Columbus, OH	FA '23
8	Johnson, Diontae	WR	5-10	183	7/5/1996	5	Toledo	Ruskin, FL	D3a '19
7	Jones, Broderick	OT	6-5	311	5/16/2001	R	Georgia	Lithonia, GA	D1 '23
3	Kazee, Damontae	S	5-11	174	6/5/1993	7	San Diego State	San Bernardino, CA	FA '22
3	Killebrew, Miles	S	6-2	222	5/10/1993	8	Southern Utah	Henderson, NV	FA '22
6	Kuntz, Christian	LS	6-1	228	4/13/1994	3	Duquesne	Pittsburgh, PA	FA '20
В	Leal, DeMarvin	DE	6-4	290	7/1/2000	2 3	Texas A&M	San Antonio, TX	D3 '22
2	Loudermilk, Isaiahh	DT	6-7	293	10/10/1997	3	Wisconsin	Howard, KS	D5 '21
0	Martinez, Blake	LB	6-2	237	1/9/1994	8	Stanford	Tucson, AZ	FA '23
6	McFarland Jr., Anthony	RB	5-8	193	3/4/1999	4	Maryland Toyon ASM	Hyattsville, MD	D4a '20
5	Moore Jr., Dan	OT DT	6-5	315 305	9/28/1998 6/3/1994	3 7	Texas A&M	Beaumont, TX	D4a '21 FA '22
9 6	Ogunjobi, Larry Okorafor, Chukwuma	OL.	6-3 6-6	305	6/3/1994 8/8/1997	7 6	Charlotte Western Michigan	Greensboro, NC Southfield, MI	FA '22 D3b '18
0	Peterson, Patrick	CB	6-1	203	7/11/1990	13	LSU	Pompano Beach, FL	FA '23
4	Pickens, George	WR	6-3	200	3/4/2001	2	Georgia	Hoover, AL	D2 '22
7	Pickett, Kenny	QB	6-3	220	6/6/1998	2	Pittsburgh	Oakhurst, NJ	D1 '22
2	Pierre, James	CB	6-2	185	9/16/1996	4	Florida Atlantic	Deerfield Beach, FL	UDFA '20
4	Porter Jr., Joey	CB	6-2	193	7/26/2000	Ŕ	Penn State	Bakersfield, CA	D2a '23
0	Roberts, Elandon	LB	6-1	238	4/22/1994	8	Houston	Port Arthur, TX	FA '23
3	Robinson, Mark	LB	5-11	235	8/14/1999	2	Mississippi	Leesburg, GA	D7a '22
1	Robinson II, Allen	WR	6-2	220	8/24/1993	10	Penn State	Detroit, MI	TR '23 (LAR
!	Rudolph, Mason	QB	6-5	235	6/17/1995	6 R	Oklahoma State	Rock Hill, SC	D3a '18 FA '23
21	Rush, Darius	CB	6-2	198	2/22/2000	R	South Carolina	Kingstree, SC	FA '23
'3	Seumalo, Isaac	0L	6-4	303	10/29/1993	8	Oregon State	Corvallis, OR	FA '23
14	Sullivan, Chandon	CB	5-11	189	8/7/1996	6	Georgia State	Winder, GA	FA '23
7	Thompson, Trenton	S	6-1	196	12/18/1997	1	San Diego State	Palm Springs, CA	FA '23
0	Trubisky, Mitch	QB	6-2	220	8/20/1994	7	North Carolina	Mentor, OH	FA '22
18	Walker, Mykal	LB	6-3	232 179	8/28/1997	4	Fresno State	Sacramento, CA	FA '23 FA '22
19	Wallace, Levi	CB RB	6-0 5-8	215	6/12/1995 11/1/1998	6	Alabama	Tucson, AZ	UDFA '22
10 10	Warren, Jaylen Washington, Darnell	TE	6-7	264	8/17/2001	2 R	Oklahoma State Georgia	Cottonwoods Heights, UT Las Vegas, NV	D3 '23
10	Watt, T.J.	LB	6-4	252	10/11/1994	7	Wisconsin	Pewaukee, WI	D3 23 D1 '17
14	Watts, Armon	DL	6-5	307	7/22/1996	5	Arkansas	St. Louis. MO	FA '23
7	Williams, Rodney	TE	6-4	235	4/10/2000	1	UT Martin	Memphis, TN	FA '22
	•			200	1, 10, 2000		-	mempino, m	171.22
i4	Reserve (6) Alexander, Kwon	LB	6-1	227	8/3/1994	9	LSU	Oxford, AL	FA '23
5	Holcomb, Cole	LB	6-1	240	7/30/1996	5	North Carolina	New Smyrna Beach, FL	FA '23
1	Neal, Keanu	S	6-0	211	7/26/1995	8	Florida	Bushnell, FL	FA '23
7	Riley, Elijah	S	6-0	205	6/12/1998	3	Army	Port Jefferson, NY	W '22 (NYJ)
7	Trice Jr., Cory	DB	6-3	206	5/30/2000	R	Purdue	Hopkinsville, KY	D7a '23 ´
9	Wren, Renell	DT	6-5	315	10/23/1995	3	Arizona State	St. Louis, MO	FA '22
ractice	Squad (16)								E. 100
5	Barcoo, Luq	CB	6-1	180	7/27/1998	2	San Diego State	San Diego, CA	FA '23
•	Black, Henry	S	6-0	204	1/3/1997	3	Baylor	Shreveport, LA	FA '23
.9 .5	Carpenter, Tariq	LB FB	6-3 6-3	230	12/28/1998 11/19/1998	2 R	Georgia Tech	Ludowici, GA	FA '23 FA '23
	Colletto, Jack Diesch, Kellen	OF FR		300	8/23/1997	1 1	Oregon State Arizona State	Camas, WA Trophy Club, TX	FA 23
6	Fehoko, Breiden	DL	6-7	300	10/15/1996	3	I SU	Honolulu, HI	FA '23 FA '23
2	Fitzpatrick, Dez	WR	6-2	208	12/17/1997	2	Louisville	Farmington Hills, MI	FA 23 FA '23
6	Jack, Myles	LB	6-1	255	9/3/1995	2	UCLA	Scottsdale, AZ	FA 23 FA 22
3	Johnson, Kyron	LB	6-0	235	7/24/1998	2	Kansas	Arlington, TX	FA '23
1	Marshall, Jonathan	DL	6-3	310	9/16/1997	2	Arkansas	Shepherd, TX	W '22 (NYJ)
2	McCollum, Ryan	C	6-5	300	3/4/1998	2	Texas A&M	Spring, TX	W '22 (NT3)
_	McSorley, Trace	OB	6-0	210	8/23/1995	5	Penn State	Ashburn, VA	FA '23
5	Mims, Denzel	WR	6-3	207	10/10/1997	4	Baylor	Daingerfield, TX	FA '23
3	Perales, David	LB	6-3	255	4/9/1999	R	Fresno State	Merced, CA	UDFA '23
5	Rowe, Eric	S	6-1	210	10/3/1992	8	Utah	Spring, Texas	UFA, '19 (NI
35	Watts, Duece	WR	6-1	196	12/23/1999	R	Tulane	Petal, MS	FA '23
eserve	/Retired (1)						-		
100	Pottebaum, Monte	FB	6-1	244	1/7/2000	R	lowa	Larchwood, IA	UDFA '23

400 Potteba COACHING STAFF

EQUACHING STAFF
HEAD COACH: Mike Tomlin
ASSISTANTS: Teryl Austin (Defensive Coordinator); Danny Smith (Special Teams Coordinator); Eddie Faulkner (Interim Offensive Coordinator/Running Backs); Grady Brown
(Secondary); Aaron Curry (Inside Linebackers); Karl Dunbar (Defensive Line); Frisman Jackson (Wide Receivers); Denzel Martin (Outside Linebackers); Pat Meyer (Offensive
Line); Alfredo Roberts (Tight Ends); Mike Sullivan (Quarterbacks); Gerald Alexander (Assistant Defensive Backs); David Corley (Assistant Quarterbacks); Isaac Williams
(Assistant Offensive Line); Jason Brooks (Defensive Quality Control); Glann Thomas (Offensive Assistant); Marcel Pastoor (Head Strength & Conditioning Coach); Rodain Delus (Strength & Conditioning Assistant)

2 Rudolph, Mason QB 6 Harvin III, Pressley P 8 Pickett, Kenny QB 9 Boswell, Chris K 10 Trubisky, Mitch QB 11 Robinson II, Allen WR 13 Boykin, Miles WR 14 Pickens, George WR 17 Thompson, Trenton S 18 Johnson, Diontae WR 19 Austin III, Calvin WR 20 Peterson, Patrick CB 21 Rush, Darius CB	6-5 6-0 6-3 6-2 6-2 6-2 6-4 6-3	235 255 220 185 220 220	6/17/1995 9/17/1998 6/6/1998 3/16/1991	6 3 2 9	Oklahoma State Georgia Tech Pittsburgh	Rock Hill, SC Alcolu, SC Oakhurst, NJ	D3a '18 D7b '21 D1 '22
8 Pickett, Kenny QB 9 Boswell, Chris K 10 Trubisky, Mitch QB 11 Robinson II, Allen WR 13 Boykin, Miles WR 14 Pickens, George WR 17 Thompson, Trenton S 18 Johnson, Diontae WR 19 Austin III, Calvin WR 20 Peterson, Patrick CB	6-3 6-2 6-2 6-2 6-4	220 185 220	6/6/1998 3/16/1991	2	Pittsburgh	Oakhurst, NJ	D1 '22
9 Boswell, Chris K 10 Trubisky, Mitch QB 11 Robinson II, Allen WR 13 Boykin, Miles WR 14 Pickens, George WR 17 Thompson, Trenton S 18 Johnson, Diontae WR 19 Austin III, Calvin WR 20 Peterson, Patrick CB	6-2 6-2 6-4	185 220	3/16/1991	2 0	Pittsburgn	Uaknurst, NJ	
10	6-2 6-4	220	3/10/1991				
11	6-2 6-4		8/20/1994	ź	Rice North Carolina	Fort Worth, TX Mentor, OH	FA '15 FA '22
13 Boykin, Miles WR 14 Pickens, George WR 17 Thompson, Trenton S 18 Johnson, Diontae WR 19 Austin III, Calvin WR 20 Peterson, Patrick CB	6-4		8/24/1993	10	Penn State	Detroit, MI	TR '23 (LAR)
14 Pickens, George WR 17 Thompson, Trenton S 18 Johnson, Diontae WR 19 Austin III, Calvin WR 20 Peterson, Patrick CB	6-3	220	10/12/1996	5	Notre Dame	New Lenox. IL	W '22 (BAL)
18 Johnson, Diontae WR 19 Austin III, Calvin WR 20 Peterson, Patrick CB		200	3/4/2001	2	Georgia	Hoover, AL	D2 '22`
9 Austin III, Calvin WR 20 Peterson, Patrick CB	6-1	196	12/18/1997	1	San Diego State	Palm Springs, CA	FA '23
20 Peterson, Patrick CB	5-10	183	7/5/1996	5	Toledo	Ruskin, FL	D3a '19
20 Peterson, Patrick CB 21 Rush, Darius CB	5-9	162	3/24/1999	2	Memphis	Memphis, TN	D4 '22
/I RUSD DATIUS CB	6-1	203	7/11/1990	13	LSU	Pompano Beach, FL	FA '23
22 Harris, Naiee RB	6-2 6-1	198 242	2/22/2000 3/9/1998	R	South Carolina	Kingstree, SC	FA '23 D1 '21
22 Harris, Najee RB 23 Kazee, Damontae S	5-11	174	6/5/1998	3 7		Antioch, CA San Bernardino, CA	FA '22
24 Porter Jr., Joey CB	6-2	193	7/26/2000	R	San Diego State Penn State	Bakersfield, CA	D2a '23
26 McFarland Jr., Anthony RB	5-8	193	3/4/1999	4	Maryland	Hyattsville, MD	D4a '20
28 Killebrew Miles S	6-2	222	5/10/1993	8	Southern Utah	Henderson, NV	FA '22
9 Wallace, Levi CB	6-0	179	6/12/1995	6	Alabama	Tucson, AZ	FA '22
10 Warren, Jaylen RB	5-8	215	11/1/1998	2	Oklahoma State	Cottonwoods Heights, UT	UDFA '22
14 Sullivan, Chandon CB	5-11	189	8/7/1996	6	Georgia State	Winder, GA	FA '23
18 Walker, Mykal LB	6-3	232	8/28/1997	4	Fresno State	Sacramento, CA	FA '23
9 Fitzpatrick, Minkah S	6-1	207	11/17/1996	6	Alabama	Old Bridge, NJ	TR '19 (MIA)
10 Martinez, Blake LB	6-2	237	1/9/1994	8	Stanford	Tucson, AZ	FA '23
12 Pierre, James CB	6-2	185	9/16/1996	4	Florida Atlantic	Deerfield Beach, FL	UDFA '20
4 Golden, Markus LB	6-3	260	3/13/1991	9	Missouri	St. Louis, MO	FA '23
16 Kuntz, Christian LS	6-1	228	4/13/1994	3	Duquesne	Pittsburgh, PA	FA '20
8 Igwebuike, Godwin RB	6-0	213	9/10/1994	4	Northwestern	Columbus, OH	FA '23
60 Roberts, Elandon LB 51 Herbig, Nick LB	6-1 6-2	238 240	4/22/1994 11/21/2001	8 R	Houston Wisconsin	Port Arthur, TX	FA '23 D4 '23
	6-4	240	8/7/1997		Charlotte	Kauai, HI Wilmington, NC	D4 23 D3 '20
6 Highsmith, Alex LB 7 Adams Sr., Montravius DT	6-4	304	7/24/1995	4 7	Auburn	Wilmington, NC Vienna, GA	FA '21
iO Cook, Dylan OT	6-5	280	1/11/1998	1	Montana	Butte, MT	FA '23
1 Cole, Mason OL	6-5	298	3/28/1996	6	Michigan	Tarpon Springs, FL	FA '22
5 Moore Jr., Dan OT	6-5	315	9/28/1998	3	Texas A&M	Beaumont, TX	D4a '21
1 Herbig, Nate OL	6-4	334	7/10/1998	5	Stanford	Honolulu, HI	FA '23
'3 Seumalo, Isaac OL	6-4	303	10/29/1993	8	Oregon State	Corvallis, OR	FA '23
4 Anderson, Spencer OL	6-5	305	6/7/2000	R	Maryland	Bowie, MD	D7b '23
76 Okorafor, Chukwuma OL	6-6	320	8/8/1997	6	Western Michigan	Southfield, MI	D3b '18
77 Jones, Broderick OT	6-5	311	5/16/2001	R	Georgia	Lithonia, GA	D1 '23
78 Daniels, James OL	6-4	327	9/13/1997	6	lowa	Warren, OH	FA '22
30 Washington, Darnell TE	6-7	264	8/17/2001	Ř	Georgia	Las Vegas, NV	D3 '23
33 Heyward, Connor TE/FB		230	1/22/1999	2	Michigan State	Duluth, GA	D6 '22
37 Williams, Rodney TE 38 Freiermuth, Pat TE	6-4 6-5	235 258	4/10/2000 10/25/1998	1 3	UT Martin	Memphis, TN	FA '22 D2 '21
88	6-4	252	10/23/1996	7	Penn State Wisconsin	Merrimac, MA Pewaukee, WI	D1 '17
92 Loudermilk, Isaiahh DT	6-7	293	10/11/1994	3	Wisconsin	Howard, KS	D5 '21
93 Robinson, Mark LB	5-11	235	8/14/1999	2	Mississippi	Leesburg, GA	D7a '22
94 Watts, Armon DL	6-5	307	7/22/1996	5	Arkansas	St. Louis, MO	FA '23
95 Benton, Keeanu DT	6-4	309	7/17/2001	Ř	Wisconsin	Janesville, WI	D2b '23
97 Heyward, Cameron DT	6-5	295	5/6/1989	13	Ohio State	Pittsburgh, PA	D1 '11
98 Leal, DeMarvin DE	6-4	290	7/1/2000	2	Texas A&M	San Antonio, TX	D3 '22
99 Ogunjobi, Larry DT	6-3	305	6/3/1994	7	Charlotte	Greensboro, NC	FA '22
					i		
njured Reserve (6)							
7 Trice Jr., Cory DB	6-3	206	5/30/2000	R	Purdue	Hopkinsville, KY	D7a '23
11 Neal, Keanu S	6-0	211	7/26/1995	8	Florida	Bushnell, FL	FA '23
7 Riley, Elijah S	6-0	205	6/12/1998	3	Army	Port Jefferson, NY	W '22 (NYJ)
4 Alexander, Kwon LB	6-1	227	8/3/1994	9	LSU	Oxford, AL	FA '23
55 Holcomb, Cole LB	6-1	240	7/30/1996	5	North Carolina	New Smyrna Beach, FL	FA '23
79 Wren, Renell DT	6-5	315	10/23/1995	3	Arizona State	St. Louis, MO	FA '22
					•		
Practice Squad (16)		010	0/00/1005	-	D 01-1-	A-bb 1/A	EA 100
McSorley, Trace QB	6-0	210	8/23/1995	5	Penn State	Ashburn, VA	FA '23
Black, Henry S Mims, Denzel WR	6-0 6-3	204 207	1/3/1997 10/10/1997	3	Baylor	Shreveport, LA	FA '23 FA '23
5 Mims, Denzel WR 6 Jack, Myles LB	6-3	255	9/3/1995	4 8	Baylor UCLA	Daingerfield, TX Scottsdale, AZ	FA 23 FA '22
5 Rowe, Eric S	6-1	210	10/3/1995	8	Utah	Spring, Texas	UFA, '19 (NE)
Rowe, Eric S Perales, David LB	6-3	255	4/9/1999	R	Fresno State	Merced. CA	UDFA '23
5 Barcoo, Luq CB	6-1	180	7/27/1998		San Diego State	San Diego, CA	FA '23
5 Colletto, Jack FB	6-3	237	11/19/1998	2 R	Oregon State	Camas, WA	FA '23
9 Carpenter, Tarig LB	6-3	230	12/28/1998	2	Georgia Tech	Ludowici, GA	FA '23
3 Johnson, Kyron LB	6-0	235	7/24/1998	2	Kansas	Arlington, TX	FA '23
53 Johnson, Kyron LB 52 McCollum, Ryan C	6-5	300	3/4/1998	2	Texas A&M	Spring, TX	W '22 (DET)
72 Diesch, Kellen OL	6-7	300	8/23/1997	1	Arizona State	Trophy Club, TX	FA '23` ´
32 Fitzpatrick, Dez WR	6-2	208	12/17/1997	2	Louisville	Farmington Hills, MI	FA '23
35 Watts, Duece WR	6-1	196	12/23/1999	R	Tulane	Petal, MS	FA '23
1 Marshall, Jonathan DL	6-3	310	9/16/1997	2	Arkansas	Shepherd, TX	W '22 (NYJ)
96 Fehoko, Breiden DL	6-3	300	10/15/1996	3	LSU	Honolulu, HI	FA '23
					Laure Control of the	Localismos L. LA	LIDEA IOO
Reserve/Retired (1) 400 Pottebaum, Monte FB COACHING STAFF	6-1	244	1/7/2000	R	lowa	Larchwood, IA	UDFA '23

EQUACHING STAFF
HEAD COACH: Mike Tomlin
ASSISTANTS: Teryl Austin (Defensive Coordinator); Danny Smith (Special Teams Coordinator); Eddie Faulkner (Interim Offensive Coordinator/Running Backs); Grady Brown
(Secondary); Aaron Curry (Inside Linebackers); Karl Dunbar (Defensive Line); Frisman Jackson (Wide Receivers); Denzel Martin (Outside Linebackers); Pat Meyer (Offensive
Line); Alfredo Roberts (Tight Ends); Mike Sullivan (Quarterbacks); Gerald Alexander (Assistant Defensive Backs); David Corley (Assistant Quarterbacks); Isaac Williams
(Assistant Offensive Line); Jason Brooks (Defensive Quality Control); Glann Thomas (Offensive Assistant); Marcel Pastoor (Head Strength & Conditioning Coach); Rodain Delus (Strength & Conditioning Assistant)

QUARTERBACKS (3)			
2 Mason Rudolph 10 Mitch Trubisky		8 Kenny Pickett Q	В
RUNNING BACKS (4)			
22 Najee Harris 30 Jaylen Warren		26 Anthony McFarland Jr. R 48 Godwin Igwebuike R	B B
WIDE RECEIVERS (5)			
11 Allen Robinson II 14 George Pickens 19 Calvin Austin III	WR	13 Miles Boykin W 18 Diontae Johnson W	
TIGHT ENDS (4)			
80 Darnell Washington		83 Connor Heyward TE/F 88 Pat Freiermuth T	B
OFFENSIVE LINE (9)			
60 Dylan Cook	OT OL OL	61 Mason Cole)L
LINEBACKERS (8)			
38 Mykal Walker	. LB . LB	40 Blake Martinez L 50 Elandon Roberts L 56 Alex Highsmith L 93 Mark Robinson L	B B
DEFENSIVE BACKS (10)			
17 Trenton Thompson	CB CB CB	20 Patrick Peterson C 23 Damontae Kazee 2 28 Miles Killebrew 34 Chandon Sullivan C 42 James Pierre C	S S B
DEFENSIVE LINE (7)			
57 Montravius Adams Sr. 94 Armon Watts 97 Cameron Heyward 99 Larry Ogunjobi	DL DT	92 Isaiahh Loudermilk D 95 Keeanu Benton D 98 DeMarvin Leal D	T
SPECIALISTS (3)			
6 Pressley Harvin III 46 Christian Kuntz		9 Chris Boswell	K

						STEE			F DECEMBER 16, 2023					
NO	NAME	POS	HT	WT	DOB	AGE		COLLEGE	HOMETOWN	HOW ACQ	GP	GS	DPN	INA
97	Cameron Heyward	DT	6-5	295	05/06/89	34		TEENTH SEASON (2) Ohio State	Pittsburgh, PA	D1 '11	7	7	0	0
	Patrick Peterson	CB	6-1		07/11/90	33		LSU	Pompano Beach, FL	FA '23	13	12	0	0
							TE	NTH SEASON (1)						
11	Allen Robinson II	WR	6-2	220	08/24/93	30	10	Penn State	Detroit, MI	TR '23 (LAR)	13	13	0	0
۵	Chris Boswell	K	6-2	185	03/16/91	32	9	NTH SEASON (3) Rice	Fort Worth, TX	FA '15	13	0	0	0
54	Kwon Alexander	LB	6-1	227	08/03/94	29	9	LSU	Oxford, AL	FA '23	9	2	0	0
	Markus Golden	LB	6-3	260	03/13/91	32	9	Missouri	St. Louis, MO	FA '23	12	0	0	1
								GHTH SEASON (7)						
40	Blake Martinez	LB	6-2	237	01/09/94	29	8	Stanford	Tucson, AZ	FA '23	0	12	0	0
50 25	Elandon Roberts Eric Rowe	LB S	6-1	238	04/22/94 10/03/92	31	8	Houston Utah	Port Arthur, TX Spring, Texas	FA '23	13	0	0	0
73	Isaac Seumalo	OL.	6-4	303	10/03/92	30	8	Oregon State	Corvallis, OR	UFA, '19 (NE) FA '23	13	13	0	0
31	Keanu Neal	S	6-0	211	07/26/95	28	8	Florida	Bushnell, FL	FA '23	9	8	0	0
28	Miles Killebrew	S	6-2	222	05/10/93	30	8	Southern Utah	Henderson, NV	FA '22	13	1	0	0
16	Myles Jack	LB	6-1	255	09/03/95	28	8	UCLA	Scottsdale, AZ	FA '22	0	0	0	0
12	Damantas Kanas		E 11	174	06/05/93	20	SE\	(ENTH SEASON (5)	Con Donordino CA	EA 100	10	0	0	0
	Damontae Kazee Larry Ogunjobi	S DT	5-11 6-3	174 305	06/03/94	30 29	7	San Diego State Charlotte	San Bernardino, CA Greensboro, NC	FA '22 FA '22	13	13	0	0
	Mitch Trubisky	OB	6-2	220	08/20/94	29	7	North Carolina	Mentor, OH	FA '22	4	1	9	0
57	Montravius Adams Sr.	DT	6-4	304	07/24/95	28	7	Auburn	Vienna, GA	FA '21	9	8	0	4
90	T.J. Watt	LB	6-4	252	10/11/94	29	7	Wisconsin	Pewaukee, WI	D1 '17	13	13	0	0
							S	XTH SEASON (7)	h					
	Chandon Sullivan	CB	5-11 6-6	189 320	08/07/96	27	6	Georgia State	Winder, GA	FA '23	13	7	2	0
	Chukwuma Okorafor James Daniels	OL OL	6-4	320	08/08/97 09/13/97	26 26	6	Western Michigan Iowa	Southfield, MI Warren, OH	D3b '18 FA '22	11	11	0	2
9	Levi Wallace	CB	6-0	179	06/12/95	28	6	Alabama	Tucson, AZ	FA '22	12	6	0	1
_	Mason Cole	OL	6-5	298	03/28/96	27	6	Michigan	Tarpon Springs, FL	FA '22	13	13	0	0
2	Mason Rudolph	QB	6-5	235	06/17/95	28	6	Oklahoma State	Rock Hill, SC	D3a '18	0	0	1	12
9	Minkah Fitzpatrick	S	6-1	207	11/17/96	27	6	Alabama	Old Bridge, NJ	TR '19 (MIA)	9	9	0	4
	Armon Watts	Di	6.5	207	07/22/06	27	F	FTH SEASON (6)	Ct Louis MO	EA '22	11	0	_ ^	
	Armon Watts Cole Holcomb	LB	6-5 6-1	307 240	07/22/96 07/30/96	27	5	Arkansas North Carolina	St. Louis, MO New Smyrna Beach, FL	FA '23 FA '23	8	8	0	0
18	Diontae Johnson	WR	5-10	183	07/05/96	27	5	Toledo	Ruskin, FL	D3a '19	9	9	0	0
3	Miles Boykin	WR	6-4	220	10/12/96	27	5	Notre Dame	New Lenox, IL	W '22 (BAL)	13	0	0	0
1	Nate Herbig	OL	6-4	334	07/10/98	25	5	Stanford	Honolulu, HI	FA '23	13	2	0	0
	Trace McSorley	QB	6-0	210	08/23/95	28	5	Penn State	Ashburn, VA	FA '23	0	0	0	0
								URTH SEASON (6)						
	Alex Highsmith	LB	6-4	242	08/07/97	26	4	Charlotte	Wilmington, NC	D3 '20	13	13	0	0
	Anthony McFarland Jr.	RB	5-8	193	03/04/99	24	4	Maryland	Hyattsville, MD	D4a '20	3	0	0	3
5 18	Denzel Mims Godwin Igwebuike	WR RB	6-3	207	10/10/97 09/10/94	26 29	4	Baylor Northwestern	Daingerfield, TX Columbus, OH	FA '23 FA '23	0	0	0	1
	James Pierre	CB	6-2	185	09/16/96	27	4	Florida Atlantic	Deerfield Beach, FL	UDFA '20	12	0	0	1
	Mykal Walker	LB	6-3	232	08/28/97	26	4	Fresno State	Sacramento, CA	FA '23	1	1	0	0
							TH	IIRD SEASON (10)						
	Breiden Fehoko	DL	6-3	300	10/15/96	27	3	LSU	Honolulu, HI	FA '23	0	0	1	6
	Christian Kuntz	LS	6-1	228	04/13/94	29	3	Duquesne	Pittsburgh, PA	FA '20	13	0	0	0
37	Dan Moore Jr.	OT	6-5	315	09/28/98	25 25	3	Texas A&M	Beaumont, TX	D4a '21	12	12	0	0
5	Elijah Riley Henry Black	S	6-0	205	06/12/98 01/03/97	26	3	Army Baylor	Port Jefferson, NY Shreveport, LA	W '22 (NYJ) FA '23	0	0	0	0
32	Isaiahh Loudermilk	DT	6-7	293	10/10/97	26	3	Wisconsin	Howard, KS	D5 '21	13	0	0	0
22	Najee Harris	RB	6-1	242	03/09/98	25	3	Alabama	Antioch, CA	D1 '21	13	13	0	0
38	Pat Freiermuth	TE	6-5	258	10/25/98	25	3	Penn State	Merrimac, MA	D2 '21	8	7	0	1
6	Pressley Harvin III	P	6-0	255	09/17/98	25	3	Georgia Tech	Alcolu, SC	D7b '21	11	0	0	2
'9	Renell Wren	DT	6-5	315	10/23/95	28	3	Arizona State	St. Louis, MO	FA '22	0	0	0	0
a	Calvin Austin III	WR	5-9	162	03/24/99	24	SEC 2	OND SEASON (13) Memphis	Memphis, TN	D4 '22	13	1	0	0
	Connor Heyward	TE/FB	6-0	230	01/22/99	24	2	Michigan State	Duluth, GA	D6 '22	13	3	0	0
8		DE	6-4	290	07/01/00	23	2	Texas A&M	San Antonio, TX	D3 '22	11	4	0	2
12	Dez Fitzpatrick	WR	6-2	208	12/17/97	25	2	Louisville	Farmington Hills, MI	FA '23	1	0	0	2
4	George Pickens	WR	6-3	200	03/04/01	22	2	Georgia	Hoover, AL	D2 '22	13	13	0	0
0	Jaylen Warren	RB	5-8	215	11/01/98	25	2	Oklahoma State	Cottonwoods Heights,	UDFA '22	13	0	0	0
11	Jonathan Marshall	DL	6-3	310	09/16/97	26	2	Arkansas	Shepherd, TX	W '22 (NYJ)	0	0	0	0
3	Kenny Pickett	QB	6-3	220	06/06/98	25	2	Pittsburgh	Oakhurst, NJ	D1 '22	12	12	0	1
3	Kyron Johnson	LB	6-0	235	07/24/98	25	2	Kansas	Arlington, TX	FA '23	2	0	0	0
5	Luq Barcoo	CB	6-1	180	07/27/98	25	2	San Diego State	San Diego, CA	FA '23	0	0	0	0
3	Mark Robinson	LB	5-11	235	08/14/99	24	2	Mississippi	Leesburg, GA	D7a '22	13	0	0	0
52	Ryan McCollum	C	6-5	300	03/04/98	25	2	Texas A&M	Spring, TX	W '22 (DET)	0	0	1	0
19	Tariq Carpenter	LB	6-3	230	12/28/98	24	2 FI	Georgia Tech	Ludowici, GA	FA '23	1	0	0	0
0	Dylan Cook	OT	6-5	280	01/11/98	25	1	RST SEASON (4) Montana	Butte, MT	FA '23	0	0	2	11
	Kellen Diesch	OL	6-7	300	08/23/97	26	1	Arizona State	Trophy Club, TX	FA '23	0	0	0	0
7	Rodney Williams	TE	6-4	235	04/10/00	23	1	UT Martin	Memphis, TN	FA '22	0	0	0	0
7	Trenton Thompson	S	6-1	196	12/18/97	25	1	San Diego State	Palm Springs, CA	FA '23	5	2	0	0
7	Broderick Jones	OT	6-5	311	05/16/01	22	R	ROOKIE (12) Georgia	Lithonia, GA	D1 '23	13	7	0	0
27	Cory Trice Jr.	DB	6-3	206	05/30/00	23	R	Purdue	Hopkinsville, KY	D7a '23	0	0	0	0
1	Darius Rush	CB	6-2	198	02/22/00	23	R	South Carolina	Kingstree, SC	FA '23	3	0	1	5
0	Darnell Washington	TE	6-7	264	08/17/01	22	R	Georgia	Las Vegas, NV	D3 '23	13	6	0	0
3	David Perales	LB	6-3	255	04/09/99	24	R	Fresno State	Merced, CA	UDFA '23	0	0	0	0
35	Duece Watts	WR	6-1	196	12/23/99	23	R	Tulane	Petal, MS	FA '23	0	0	0	0
	Jack Colletto	FB	6-3	237	11/19/98	25	R	Oregon State	Camas, WA	FA '23	0	0	0	0
Δ.	Joey Porter Jr.	CB	6-2	193	07/26/00	23	R	Penn State	Bakersfield, CA	D2a '23	13	7	0	0
	Keeanu Benton	DT	6-4	309	07/17/01	22	R	Wisconsin	Janesville, WI	D2b '23 UDFA '23	13	0	0	0
95	Monto Dottobarra	ED												
95	Monte Pottebaum Nick Herbig	FB LB	6-1	244	01/07/00 11/21/01	23	R	lowa Wisconsin	Larchwood, IA Kauai, HI	D4 '23	13	0	0	0

YEAR	DRAFTEES (24)	FREE AGENTS (23)	COLLEGE FREE AGENTS (2)	TRADES/WAIVERS (3)
2023	OT Broderick Jones (1) CB Joey Porter Jr. (2a) DT Keeanu Benton (2b) TE Darnell Washington (3) LB Nick Herbig (4) OL Spencer Anderson (7b)	OT Dylan Cook (FA '23) LB Markus Golden (FA '23) CL Nate Herbig (FA '23) RB Godwin Igwebuike (FA '23) LB Blake Martinez (FA '23) LB Blake Martinez (FA '23) CB Patrick Peterson (FA '23) CB Darius Rush (FA '23) CL Isaac Seumalo (FA '23) CL Schandon Sullivan (FA '23) CB Chandon Sullivan (FA '23) CB Chandon Watts (FA '23) DL Armon Watts (FA '23)		WR Allen Robinson II (TR '23 LAR)
2022	* ,		RB Jaylen Warren (UDFA '22)	WR Miles Boykin (W '22 BAL)
2021	RB Najee Harris (1) TE Pat Freiermuth (2) OT Dan Moore Jr. (4a) DT Isaiahh Loudermilk (5) P Pressley Harvin III (7b)	DT Montravius Adams Sr. (FA '21)		
2020	LB Alex Highsmith (3) RB Anthony McFarland Jr. (4)	LS Christian Kuntz (FA '20)	CB James Pierre (UDFA '20)	
2019	WR Diontae Johnson (3)			S Minkah Fitzpatrick (TR '19 MIA)
2018	QB Mason Rudolph (3) OL Chukwuma Okorafor (3b)			
2017	LB T.J. Watt (1)			
2015		K Chris Boswell (FA '15)		
2011	DT Cameron Heyward (1)			

			(As of December 13, 2023)	
			OFFENSE	
WR	18 Diontae Johnson		19 Calvin Austin III	
LT	65 Dan Moore Jr.			
LG	73 Isaac Seumalo		74 Spencer Anderson	
С	61 Mason Cole		71 Nate Herbig	
RG	78 James Daniels		71 Nate Herbig	
RT	77 Broderick Jones		76 Chukwuma Okorafor	60 Dylan Cook
TE	88 Pat Freiermuth		80 Darnell Washington	83 Connor Heyward
				87 Rodney Williams
RB	22 Najee Harris		30 Jaylen Warren	26 Anthony McFarland Jr.
				48 Godwin Igwebuike
FB	83 Connor Heyward			
QB	8 Kenny Pickett		10 Mitch Trubisky	2 Mason Rudolph
WR	11 Allen Robinson II		19 Calvin Austin III	
WR	14 George Pickens		13 Miles Boykin	
			DEFENSE	
DT	97 Cameron Heyward		98 DeMarvin Leal	92 Isaiahh Loudermilk
NT	95 Keeanu Benton		57 Montravius Adams Sr.	72 Isalami Educimik
DE	99 Larry Ogunjobi		94 Armon Watts	
LOLB	90 T.J. Watt		44 Markus Golden	
LILB	38 Mykal Walker	-or-	40 Blake Martinez	
RILB	50 Elandon Roberts	0.	93 Mark Robinson	
ROLB	56 Alex Highsmith		51 Nick Herbig	
RCB	24 Joey Porter Jr.		29 Levi Wallace	42 James Pierre
KCD	24 July Forter St.		29 Levi Wallace	21 Darius Rush
FS	39 Minkah Fitzpatrick		23 Damontae Kazee	28 Miles Killebrew
SS	23 Damontae Kazee		28 Miles Killebrew	17 Trenton Thompson
LCB	20 Patrick Peterson		29 Levi Wallace	17 Trenton Monipaon
NB	34 Chandon Sullivan		Ly Lott Hundoo	
	5. Shahaon Samran			
			SPECIALISTS	
Р	6 Pressley Harvin III			
K	9 Chris Boswell			
LS	46 Christian Kuntz			

LS H 6 Pressley Harvin III KR PR 48 Godwin Igwebuike 19 Calvin Austin III

26 Anthony McFarland Jr.

	PRUN
Montravius Adams Sr	MON-tray-v-us
Keeanu Benton	Key-AH-knew
Pat Freiermuth	Friar-mooth
Najee Harris	NAH-jee
Godwin Igwebuike	ig-way-BEW-kay
Damontae Kazee	duh-MON-tay KAY-zee
Miles Killebrew	KILLA-brew
Christian Kuntz	KOONTZ

NU	INCIATION GUIDE	
s	DeMarvin Leal	lee-AL
W	Larry Ogunjobi	O-gun-joe-bee
h	Chukwuma Okorafor	Chuck-WOO-muh oh-KOR-uh-for
е	Isaac Seumalo	say-uh-MAH-low
	Chandon Sullivan	
ė	Mitch Trubisky	truh-BISS-kee
w	Levi Wallace	I FF-vve (like the leans)

DATE	POS.	. PLAYER	TRANSACTION	POS	. PLAYER	TRANSACTION
11/6	LB	Cole Holcomb	Placed on Reserve/Injured List	RB	Anthony McFarland Jr.	Activated from Reserve/Injured List
11/1	DT	Compren Hayward	Activated from December / Injured List to Active Dectar			to Active Roster
11/1 10/31		Cameron Heyward Jalen Elliott	Activated from Reserve/Injured List to Active Roster Signed to Practice Squad	LB	David Perales	Released
10/30		Mykal Walker	Signed to Practice Squad	LB	Caleb Johnson	Released
10/24		Caleb Johnson	Signed to Practice Squad	TE	Scotty Washington	Signed to Practice Squad
.0,	TE	Noah Gindorff	Released	OL	Obinna Eze	Released
10/21		Diontae Johnson	Activated from Reserve/Injured List to Active Roster	TE	Pat Freiermuth	Placed on Reserve/Injured List
	WR	Gunner Olszewski	Released			•
10/18	CB	Darius Rush	Signed off Kansas City Chiefs Practice Squad to	CB	Desmond King II	Released
4010	FD	7 1 11 11	Active Roster			0: 1: 5 :: 0 1
10/9	b FR	Zander Horvath	Released	FB	Jack Colletto	Signed to Practice Squad
10/4	•	Brad Wing Rodney Williams	Released Promoted to the Active Roster from the Practice	WR	Dez Fitzpatrick	Signed to Practice Squad
10/4	IL	Roulley Williams	Squad	WIL	Dez Fitzpatifick	Signed to Fractice Squad
	TE	Noah Gindorff	Signed to Practice Squad			
10/3		Denzel Mims	Signed to Practice Squad	0L	Obinna Eze	Signed to Practice Squad
	RB	Greg Bell	Released	WR	Jalen Camp	Released
	WR	Jacob Copeland	Released			
10/2		Dez Fitzpatrick	Released			
9/27		Brad Wing	Signed to Practice Squad	WR	Jalen Camp	Signed to Practice Squad
0101	CB	Kalon Barnes	Released			
9/26		Simi Fehoko	Signed to the L.A. Chargers Active Roster	DD	Coduin Isusahuika	Cianad off the Atlanta Falsons
9/20	DL	Breiden Fehoko	Promoted to the Active Roster from the Practice Squad	RB	Godwin Igwebuike	Signed off the Atlanta Falcons Practice Squad to the Active Roster
	WR	Duece Watts	Signed to Practice Squad			
9/18		Diontae Johnson	Placed on Reserve/Injured List	J	Anthony McFarland Jr.	Placed on Reserve/Injured List
9/15		Kalon Barnes	Signed to Practice Squad	-	,	
9/14		Cameron Heyward	Placed on Reserve/Injured List	WR	Dez Fitzpatrick	Promoted to the Active Roster from
		•	•			the Practice Squad
	RB	Greg Bell	Signed to Practice Squad	CB	Luq Barcoo	Signed to Practice Squad
	S	Josiah Scott	Placed on Practice Squad/Injured List	CB	Anthony Brown	Released
9/13		Ryan McCollum	Signed to Practice Squad			
9/12		Jacob Copeland	Signed to Practice Squad	CB	Luq Barcoo	Released
0/2	RB	Greg Bell	Released	ГΒ	Zandar Hansath	Cianad to Dreatice Caued
9/2	RB LB	Qadree Ollison	Signed to Practice Squad	FB LB	Zander Horvath Tarig Carpenter	Signed to Practice Squad
	RB	Tariq Carpenter Alfonzo Graham	Signed to Practice Squad Waived/Injured	LD	rand Carpenter	Signed to Practice Squad
8/31		Desmond King II	Signed to one-year contract	OT	Kellen Diesch	Signed to Practice Squad
0/31	WR	Simi Fehoko	Signed to Orie-year Contract Signed to Practice Squad	G	Joey Fisher	Signed to Practice Squad
	S	Josiah Scott	Signed to Practice Squad	Ü	oocy i isiici	orgined to 1 ractice oquad
8/30		Luq Barcoo	Signed to Practice Squad	СВ	Anthony Brown	Signed to Practice Squad
0,00	DT	Breiden Fehoko	Signed to Practice Squad	DL	Jonathan Marshall	Signed to Practice Squad
	LB	David Perales	Signed to Practice Squad	RB	Greg Bell	Signed to Practice Squad
	S	Trenton Thompson	Signed to Practice Squad	TE	Rodney Williams	Signed to Practice Squad
	WR	Dez Fitzpatrick	Signed to Practice Squad	K	Braden Mann	Released
8/29		Kendrick Green	Traded for a 2025 sixth-round pick from the Houston	CB	Luq Barcoo	Released
			Texans		·	
	DT	Breiden Fehoko	Released	DL	Jonathan Marshall	Released
	LB	David Perales	Released	RB	Greg Bell	Released
	S	Trenton Thompson	Released	TE	Rodney Williams	Released
	WR	Dez Fitzpatrick	Released	CB	Chris Wilcox	Released
	LB	Nick Kwiatkoski	Released	LB	Quincy Roche	Released
	C S	Ryan McCollum	Released	RB	Xazavian Valladay	Released
	WR	Tre Norwood Jordan Byrd	Released Released	TE	Zach Gentry	Released
8/28		Lavert Hill	Released	DL	Manny Jones	Released
0/20	LB	Tanner Muse	Released	LB	Toby Ndukwe	Released
	OL	Le'Raven Clark	Released	OL	William Dunkle	Released
	QB	Tanner Morgan	Released	RB	Darius Hagans	Released
	S	Jalen Elliott	Released	S	Kenny Robinson	Released
8/27		Kevin Dotson	Traded, along with a fifth-round pick in the 2024 NFL		,	
			Draft and a sixth-round pick in the 2025 NFL Draft, to			
			L.A. Rams for a fourth-round pick in the 2024 NFL			
0/26	WD	Aron Cruickshank	Draft and a fifth-round pick in the 2025 NFL Draft	CD	Madra Harner	Pologod
0/20		Aron Cruickshank	Released	CB	Madre Harper	Released
	DB LB	Nevelle Clarke Kuony Deng	Released Released	DL LB	James Nyamwaya Forrest Rhyne	Released Released
	LS	Rex Sunahara	Released	WR	Dan Chisena	Released
	K	B.T. Potter	Released			
8/21			Signed to one-year contract	LB	Kuony Deng	Signed to one-year contract
	WR	Cody White	Waived/Injured	WR	Hakeem Butler	Waived/Injured
8/15		Xazavian Valladay	Signed to one-year contract	RB	John Lovett	Released
	CB	Nevelle Clarke	Signed to one-year contract			
8/14		Lavert Hill	Signed to one-year contract	CB	Duke Dawson Jr.	Waived/Injured
	CB	Isaiah Dunn	Released			•
8/13	LB	Forrest Rhyne	Signed to one-year contract	LB	Chapelle Russell	Waived/Injured
	S	Jalen Elliott	Signed to one-year contract	WR	Ja'Marcus Bradley	Waived/Injured
	S	Trenton Thompson	Signed to one-year contract	CB	Isaiah Dunn	Signed to one-year contract
8/2		Cory Trice Jr.	Placed on Reserve/Injured List			
	CB					
	RB	Greg Bell	Signed to one-year contract	RB	John Lovett	Signed to one-year contract
8/1	RB RB	Greg Bell Jason Huntley	Signed to one-year contract Released			-
	RB RB	Greg Bell	Signed to one-year contract	RB LB	John Lovett Kwon Alexander	Signed to one-year contract Signed to one-year contract

ROSTER/TRANSACTIONS

7/26	CB	Joey Porter Jr.	Signed to four-year contract			
7/19	LB	Alex Highsmith	Signed to five-year contract			
6/23	OT	Broderick Jones	Signed to four-year contract	DT	Keeanu Benton	Signed to four-year contract
6/20	LB	Nick Kwiatkoski	Signed to one-year contract	LS	Rex Sunahara	Signed to one-year contract
	WR	Anthony Miller	Released			
6/16		Scott Nelson	Released			
6/5	OT	Jarrid Williams	Signed to one-year contract	RB	Darius Hagans	Signed to one-year contract
	WR	Cody Chrest	Released			
5/25	WR	Cody Chrest	Signed to one-year contract			
5/24	LB	Markus Golden	Signed to one-year contract			
5/22	LB	Toby Ndukwe	Signed to one-year contract	OLB	Tae Crowder	Released
	OLB	Emeke Egbule	Released	RB	Master Teague	Released
5/19	QB	Mitchell Trubisky	Signed to three-year contract			
5/18		Dylan Cook	Signed to one-year contract			
5/17	CB	Ahkello Witherspoon	Released	DE	Manny Jones	Claimed off waiver (ARI)
	CB	Luq Barcoo	Signed to one-year contract	WR	Hakeem Butler	Signed to one-year contract
	QB	Mason Rudolph	Signed to one-year contract			
5/16	DT	Renell Wren	Placed on Reserved/Injured list			
5/12		Nick Herbig	Signed to four-year contract	0L	Spencer Anderson	Signed to four-year contract
	TE	Darnell Washington	Signed to four-year contract	CB	Cory Trice Jr.	Signed to four-year contract
5/10		Arthur Maulet	Released			
5/2	CB	Chandon Sullivan	Agreed to terms			
4/30	WR	Jordan Byrd	Agreed to terms	FB	Monte Pottebaum	Agreed to terms
	QB	Tanner Morgan	Agreed to terms	LB	David Perales	Agreed to terms
	DE	James Nyamwaya	Agreed to terms			
4/29	0L	Spencer Anderson	Drafted in 7th round of 2023 draft (251st overall)	СВ	Cory Trice Jr.	Drafted in 7th round of 2023 draft (241st overall)
	LB	Nick Herbig	Drafted in 4th round of 2023 draft (132nd overall)	OT	Broderick Jones	Drafted in 1st round of 2023 draft (14th overall)
4/28	TE	Darnell Washington	Drafted in 3rd round of 2023 draft (93rd overall)	DT	Keeanu Benton	Drafted in 2nd round of 2023 draft (49th overall)
4/24	WR	Miles Boykin	Signed to one-year contract			
4/21		Allen Robinson	Acquired along with a 2023 seventh-round pick from the Los Angeles Rams for a 2023 seventh-round pick			
4/17		Braden Mann	Claimed off waiver (NYJ)	LB	Tanner Muse	Signed to one-year contract
4/12		Armon Watts	Signed to one-year contract	LB	Jamir Jones	Released
4/4		Keanu Neal	Signed to two-year contract	NT	Breiden Fehoko	Signed to one-year contract
	TE	Zach Gentry	Signed to one-year contract	S	Damontae Kazee	Signed to two-year contract
3/24	-	Le'Raven Clark	Signed to one-year contract			
3/21		James Pierre	Signed to one-year contract	G	Isaac Seumalo	Signed to three-year contract
3/17		Larry Ogunjobi	Signed to three-year contract	LB	Elandon Roberts	Signed to two-year contract
3/16		Cole Holcomb	Signed to three-year contract	0L	Nate Herbig	Signed to two-year contract
	LB	Myles Jack	Released	CB	Patrick Peterson	Signed to two-year contract
3/10		William Jackson III	Released	DB	Carlins Platel	Released
2/27		Jamir Jones	Signed to one-year contract			
2/22		Christian Kuntz	Signed to one-year contract			
1/24		Quincy Roche	Signed Reserve/Future Contract			
1/23		Dan Chisena	Signed Reserve/Future Contract			
1/17		Anthony Miller	Signed to one-year contract			
1/12			Signed Reserve/Future Contract	DT	Renell Wren	Signed Reserve/Future Contract
	LB	Chapelle Russell	Signed Reserve/Future Contract			
1/11		Dez Fitzpatrick	Signed Reserve/Future Contract	CB	Madre Harper	Signed Reserve/Future Contract
	S	Kenny Robinson	Signed Reserve/Future Contract	CB	Chris Wilcox	Signed Reserve/Future Contract
1/10		Ja'Marcus Bradley	Signed Reserve/Future Contract	CB	Duke Dawson Jr.	Signed Reserve/Future Contract
	G	William Dunkle	Signed Reserve/Future Contract	LB	Emeke Egbule	Signed Reserve/Future Contract
	RB	Jason Huntley	Signed Reserve/Future Contract	С	Ryan McCollum	Signed Reserve/Future Contract
	S	Scott Nelson	Signed Reserve/Future Contract	RB	Master Teague	Signed Reserve/Future Contract
	WR		Signed Reserve/Future Contract			
1/8	DT	Renell Wren	Restored to the Practice Squad			
1/7	DT	Renell Wren	Elevated to Active/Inactive Roster			



HEIGHT: 6-4 WEIGHT: 304

BORN: July 24, 1995 COLLEGE: Auburn

BIRTHPLACE Vienna GA HOW ACQUIRED: FA '21 NFL EXPERIENCE: 7th year

DEFENSIVE TACKLE MONTRAVIUS ADAMS SR.

PRO CAREER

- Has played in 72 career games (16 starts)
- Has registered 85 tackles (41 solo), 1.5 sacks, one forced fumble, one fumble recovery, six quarterback hits and six passes defensed in his sixyear career (Packers, 2017-21; Patriots/Saints/Steelers, 2021; Steelers, 2022)
- Made NFL debut in Week 3 of 2017 (vs. Cincinnati)
- Made NFL starting debut in Week 16 of 2018 (at New York Jets)

2022 (STEELERS)

- Started a career-high nine games out of 17 games played
- Set career highs in total tackes (26) and solo tackles (12)
- Added on one tackle for loss and one pass defensed

2021 (PATRIOTS/SAINTS/STEELERS)

- Spent time with the Patriots and the Saints before landing in Pittsburgh
- Played in five games (one start) for the Saints and registered seven tackles (one solo), one tackle for loss and one pass defensed
- Started in four of five games played with the Steelers where he amassed eight tackles (six solo), three quarterback hits, one pass defensed and one tackle for loss

2020 (PACKERS)

- Saw action in eight games
- Recorded 11 tackles (six solo) and two tackles for loss
- Spent the last six weeks of the season as well as the postseason on injured reserve

2019 (PACKERS)

- Started in two of 14 games played
- Registered 11 tackles (four solo), three passes defensed and two quarterback hits
- Recovered a fumble in Week 10 at Carolina

2018 (PACKERS)

- Played in all 16 games with one start
- Finished the season with a then career-high 20 tackles (11 solo) and added 1.5 sacks
- Took down QB Brock Osweiler for the first sack of his career in Week 10 vs. Miami
- Forced a fumble for the first time in his career in Week 15 at Chicago
- Made NFL starting debut in Week 16 (at N.Y. Jets)
- Registered a career-high seven tackles in Week 17 vs. Detroit

2017 (PACKERS)

- Saw action in seven games as a rookie, registering two tackles and one quarterback hit
- Made NFL debut in Week 3 (vs. Cincinnati)

TRANSACTIONS

- Signed a two-year contract extension with Pittsburgh on March 15, 2022
- Signed to the active roster by Pittsburgh on Nov. 30, 2021
- Signed to the practice squad by New Orleans on Nov. 19, 2021
- Waived by the Saints on Nov. 16, 2021
- Signed by the Saints on Sept. 13, 2021
- Released by New Orleans on Sept. 11, 2021
- Signed a one-year contract with the Saints on Sept. 5, 2021
- Released by the Patriots on Aug. 31, 2021
- Signed a one-year contract with New England on March 18, 2021
- Signed a four-year contract with Green Bay on July 6, 2017
- Drafted by the Green Bay Packers in the third round (93rd overall) of the 2017 NFL Draft

PERSONAL

- Attended Dooly County High School in Vienna, Ga., where he was named All-State twice and selected as a participant in the 2013 Under Armour All-America Game
- 247Sports All-American
- ESPN Top 150
- Rated the No. 2 defensive lineman and No. 14 overall player by PrepStar
- Rated a five-star recruit and the third-best defensive lineman in his class by Rivals.com
- Full name: Montravius Adams, Sr.

COLLEGE

- ◆ Played in 52 games at Auburn University from 2013-16, amassing 151 tackles (79 solo), 21 tackles for loss, 11.0 sacks, two interceptions, five passes defensed, three forced fumbles, and three fumble recoveries.
- All-American Second Team in 2016
- All-SEC First Team (AP) in 2016
- Rotary Lombardi Award semifinalist (2016)
- SEC Academic Honor Roll (2016)
- Named a team captain his senior year

REGULAR SEASON COMPARISON: DEFENSIVE - INDIANAPOLIS COLTS

			1	TACKLES									MISC	
DATE OPP	W/L	GP/GS	TOT	SOLO	ASST	SACK	YDS.	INT	TFL	PD	QBH	TD	FF	FR
11/28/22 PIT @ IND	W	S	3	1	2	0.0	0.0	0	0	0	0	0	0	0
TOTALS	1/0	1/1	3	1	2	0.0	0.0	n	n	n	n	n	n	n

			MON	TRAV	IUS .	ADA	MS SI	R.'S 1	NFL R	EGUL	AR SE	ASON	l DEF	ENSI	VE S	STATI	STIC	:S									
							TAC	KLES				IN	ITERC	EPTIC	DNS			0. F	UMB				ST			MIS	C
DATE	TEAM	GP	GS	TK	S	Α	TFL	YDS	SK	YDS	QBH	NO	YDS	LG	TD	PD	FF	FR	TD	YDS	TK	S	Α	FF	FR	S	Α
2017	Packers	7	0	2	1	1	0	0	0.0	0.0	1	0	0	0	0	0	0	0	0	0	0	0	0	0	0	0	0
2018	Packers	16	1	20	11	9	1	2	1.5	3.5	2	0	0	0	0	0	1	0	0	0	0	0	0	0	0	0	0
2019	Packers	14	2	11	4	7	0	0	0.0	0.0	0	0	0	0	0	3	0	1	0	0	0	0	0	0	0	0	0
2020	Packers	8	0	11	6	5	2	1	0.0	0.0	0	0	0	0	0	0	0	0	0	0	0	0	0	0	0	0	0
2021	Patriots	0	0	0	0	0	0	0	0.0	0.0	0	0	0	0	0	0	0	0	0	0	0	0	0	0	0	0	0
							Went	from	New I	nglan	d to Ne	ew Orl	leans.														
2021	Saints	5	1	7	1	6		2			0	0	0	0	0	1	0	0	0	0	0	0	0	0	0	0	0
							Wer	t from			ns to P	ittsbu	ırgh.														
2021	Steelers	5	3	8	6	2	1	3	0.0	0.0	3	0	0	0	0	1	0	0	0	0	0	0	0	0	0	0	0
2021	TOTAL	10	4	15	7	8	2	5	0.0	0.0	3	0	0	0	0	2	0	0	0	0	0	0	0	0	0	0	0
2022	Steelers	17	9	26	12	14	1	2	0.0	0.0	0	0	0	0	0	1	0	0	0	0	0	0	0	0	0	0	0
2023	Steelers	9	8	23	11	12	2	4	0.0	0.0	0	0	0	0	0	0	1	0	0	0	0	0	0	0	0	0	0
NFL TO	TALS	81	24	108	52	56	8	14	1.5	3.5	6	0	0	0	0	6	2	1	0	0	0	0	0	0	0	0	0

			M	ONTI	RAV	IUS	ADA	MS SI	R.'S	NFL PO	OSTSE	ASON	I DEFI	ENSI	VE S	TATIS	TICS										
							T.	ACKLE	S				NTERO	EPTI	ONS			0. F	UMB				ST			MIS	SC
DATE	TEAM	GP	GS	TK	S	Α	TFL	YDS	SK	YDS	QBH	NO	YDS	LG	TD	PD	FF	FR	TD	YDS	TK	S	Α	FF	FR	S	Α
2019	Packers	2	0	0	0	0	0	0	0.0	0.0	1	0	0	0	0	0	0	0	0	0	0	0	0	0	0	0	0
2020	Packers	0	0	0	0	0	0	0	0.0	0.0	0	0	0	0	0	0	0	0	0	0	0	0	0	0	0	0	0
2021	Steelers	1	0	2	2	0	1	10	1.0	10.0	1	0	0	0	0	0	0	0	0	0	0	0	0	0	0	0	0
NFL TO	TALS	3	0	2	2	0	1	10	1.0	10.0	2	0	0	0	0	0	0	0	0	0	0	0	0	0	0	0	0

SINGLE-GAME HIGHS: DEFENSIVE

Tackles For Loss

Total Tackles 7 vs. Detroit Lions, Dec 30, 2018 5 at Los Angeles Chargers, Nov 03, 2019 Solo Tackles

5 at Los Angeles Chargers, Nov 03, 2019 4 vs. Detroit Lions, Dec 30, 2018 1.0 vs. Miami Dolphins, Nov 11, 2018

0.5 at Chicago Bears, Dec 16, 2018 Passes Defensed 1 vs. Baltimore Ravens, Dec 05, 2021

1 at Washington Football Team, Oct 10, 2021 ...3 more at 1.

Forced Fumbles 1 vs. Cleveland Browns, Sep 18, 2023

1 at Chicago Bears, Dec 16, 2018 1 vs. Carolina Panthers, Nov 10, 2019 Fumble Recoveries 2 at New York Jets, Dec 23, 2018

2 at Chicago Bears, Dec 16, 2018

SINGLE-GAME HIGHS - POSTSEASON: DEFENSIVE

Total Tackles 2 at Kansas City Chiefs, Jan 16, 2022 Sacks 1.0 at Kansas City Chiefs, Jan 16, 2022 2 at Kansas City Chiefs, Jan 16, 2022 1 at Kansas City Chiefs, Jan 16, 2022 Solo Tackles Tackles For Loss

2023 GAME-BY-GAME REGULAR-SEASON STATISTICS (STEELERS)

						TA	CKLE	S			IN	TERC	EPTI	ONS			0. F	UMB				ST			MIS	C		
DATE	OPPONENT	P/S	TK	S	Α	SK	YDS	TFL	YDS	QBH	NO	YDS	LG	TD	PD	FF	FR	TD	YDS	TK	S	Α	FF	FR	S	Α	W/L	SCORE
09/10	49ers	S	2	0	2	0.0	0.0	0	0	0	0	0	0	0	0	0	0	0	0	0	0	0	0	0	0	0	L	7-30
09/18	Browns	S	3	1	2	0.0	0.0	0	0	0	0	0	0	0	0	1	0	0	0	0	0	0	0	0	0	0	W	26-22
09/24	at Raiders	S	2	1	1	0.0	0.0	0	0	0	0	0	0	0	0	0	0	0	0	0	0	0	0	0	0	0	W	23-18
10/01	at Texans	S	4	2	2	0.0	0.0	0	0	0	0	0	0	0	0	0	0	0	0	0	0	0	0	0	0	0	L	6-30
10/08	Ravens	S	2	0	2	0.0	0.0	0	0	0	0	0	0	0	0	0	0	0	0	0	0	0	0	0	0	0	W	17-10
10/22	at Rams	S	4	3	1	0.0	0.0	1	1	0	0	0	0	0	0	0	0	0	0	0	0	0	0	0	0	0	W	24-17
10/29	Jaguars	S	4	3	1	0.0	0.0	1	3	0	0	0	0	0	0	0	0	0	0	0	0	0	0	0	0	0	L	10-20
11/02	Titans	S	0	0	0	0.0	0.0	0	0	0	0	0	0	0	0	0	0	0	0	0	0	0	0	0	0	0	W	20-16
11/12	Packers											ON IN	ACTI	IVE L	IST												W	23-19
11/19	at Browns											ON IN	ACTI	IVE L	IST												L	10-13
11/26	at Bengals											ON IN	ACTI	IVE L	IST												W	16-10
12/03	Cardinals											ON IN	ACTI	IVE L	IST												L	10-24
12/07	Patriots	Р	2	1	1	0.0	0.0	0	0	0	0	0	0	0	0	0	0	0	0	0	0	0	0	0	0	0	L	18-21
2023 TO	TALS	9-8	23	11	12	0.0	0.0	2	4	0	0	0	0	0	0	1	0	0	0	0	0	0	0	0	0	0	7-6	

2022 GAME-BY-GAME REGULAR-SEASON STATISTICS (STEELERS)

												-					٠.		.,									
						TA	CKLE	S			IN	TERC	EPTI	ONS			0. F	UMB				ST			MIS			
DATE	OPPONENT	P/S	TK	S	Α	SK	YDS	TFL	YDS	QBH	NO	YDS	LG	TD	PD	FF	FR	TD	YDS	TK	S	Α	FF	FR	S	Α	W/L	SCORE
09/11	at Bengals	Р	1	1	0	0.0	0.0	0	0	0	0	0	0	0	0	0	0	0	0	0	0	0	0	0	0	0	W	23-20+
09/18	Patriots	Р	1	0	1	0.0	0.0	0	0	0	0	0	0	0	0	0	0	0	0	0	0	0	0	0	0	0	L	14-17
09/22	at Browns	Р	0	0	0	0.0	0.0	0	0	0	0	0	0	0	1	0	0	0	0	0	0	0	0	0	0	0	L	17-29
10/02	Jets	S	2	2	0	0.0	0.0	0	0	0	0	0	0	0	0	0	0	0	0	0	0	0	0	0	0	0	L	20-24
10/09	at Bills	Р	0	0	0	0.0	0.0	0	0	0	0	0	0	0	0	0	0	0	0	0	0	0	0	0	0	0	L	3-38
10/16	Buccaneers	Р	1	0	1	0.0	0.0	0	0	0	0	0	0	0	0	0	0	0	0	0	0	0	0	0	0	0	W	20-18
10/23	at Dolphins	Р	2	1	1	0.0	0.0	0	0	0	0	0	0	0	0	0	0	0	0	0	0	0	0	0	0	0	L	10-16
10/30	at Eagles	Р	0	0	0	0.0	0.0	0	0	0	0	0	0	0	0	0	0	0	0	0	0	0	0	0	0	0	L	13-35
11/13	Saints	S	2	1	1	0.0	0.0	0	0	0	0	0	0	0	0	0	0	0	0	0	0	0	0	0	0	0	W	20-10
11/20	Bengals	Р	2	1	1	0.0	0.0	- 1	2	0	0	0	0	0	0	0	0	0	0	0	0	0	0	0	0	0	L	30-37
11/28	at Colts	S	3	1	2	0.0	0.0	0	0	0	0	0	0	0	0	0	0	0	0	0	0	0	0	0	0	0	W	24-17
12/04	at Falcons	S	3	0	3	0.0	0.0	0	0	0	0	0	0	0	0	0	0	0	0	0	0	0	0	0	0	0	W	19-16
12/11	Ravens	S	3	2	1	0.0	0.0	0	0	0	0	0	0	0	0	0	0	0	0	0	0	0	0	0	0	0	L	14-16
12/18	at Panthers	S	0	0	0	0.0	0.0	0	0	0	0	0	0	0	0	0	0	0	0	0	0	0	0	0	0	0	W	24-16
12/24	Raiders	S	3	2	1	0.0	0.0	0	0	0	0	0	0	0	0	0	0	0	0	0	0	0	0	0	0	0	W	13-10
01/01	at Ravens	S	1	0	1	0.0	0.0	0	0	0	0	0	0	0	0	0	0	0	0	0	0	0	0	0	0	0	W	16-13
01/08	Browns	S	2	1	1	0.0	0.0	0	0	0	0	0	0	0	0	0	0	0	0	0	0	0	0	0	0	0	W	28-14
2022 TO	TALS	17-9	26	12	14	0.0	0.0	1	2	0	0	0	0	0	1	0	0	0	0	0	0	0	0	0	0	0	9-8	

^{+ -} Overtime

2021 GAME-BY-GAME REGULAR-SEASON STATISTICS (PATRIOTS/SAINTS/STEELERS)

W/L L	SCORE 16-17
W/L L	
L	16-17
١. ١	
L	7-26
W	28-13
L	21-27+
w	33-22
W	13-10
W	36-27
L	25-27
L	21-23
L	29-40
L	6-31
W	20-19
L	28-36
W	19-13
L	10-36
w	26-14
w	16-13+
8-9	
1 1	

2020 GAME-BY-GAME REGULAR-SEASON STATISTICS (PACKERS)

						T/	ACKLE	ES			IN	TERC	EPTI	ONS			0. F	UMB				ST			MIS	C		
DATE	OPPONENT	P/S	TK	S	Α	SK	YDS	TFL	YDS	QBH	NO	YDS	LG	TD	PD	FF	FR	TD	YDS	TK	S	Α	FF	FR	S	Α	W/L	SCORE
09/13	at Vikings										G/	AME II	VAC1	ΓIVE/	INJŪ	RY											W	43-34
09/20	Lions	P	1	0	1	0.0	0.0	0	0	0	0	0	0	0	0	0	0	0	0	0	0	0	0	0	0	0	W	42-21
09/27	at Saints	P	1	0	1	0.0	0.0	0	0	0	0	0	0	0	0	0	0	0	0	0	0	0	0	0	0	0	W	37-30
10/05	Falcons	P	1	0	1	0.0	0.0	0	0	0	0	0	0	0	0	0	0	0	0	0	0	0	0	0	0	0	W	30-16
10/18	at Buccaneers	P	4	3	1	0.0	0.0	1	0	0	0	0	0	0	0	0	0	0	0	0	0	0	0	0	0	0	L	10-38
10/25	at Texans	P	1	0	1	0.0	0.0	0	0	0	0	0	0	0	0	0	0	0	0	0	0	0	0	0	0	0	W	35-20
11/01	Vikings	P	0	0	0	0.0	0.0	0	0	0	0	0	0	0	0	0	0	0	0	0	0	0	0	0	0	0	L	22-28
11/05	at 49ers	P	2	2	0	0.0	0.0	1	1	0	0	0	0	0	0	0	0	0	0	0	0	0	0	0	0	0	W	34-17
11/15	Jaguars	P	1	1	0	0.0	0.0	0	0	0	0	0	0	0	0	0	0	0	0	0	0	0	0	0	0	0	W	24-20
11/22	at Colts										G/	AME II	VAC	TIVE/	INJÜ	RY											L	31-34+
11/29	Bears											INJU	RED	RESE	RVE											- 1	W	41-25
12/06	Eagles											INJU	RED	RESE	RVE											- 1	W	30-16
12/13	at Lions											INJU	RED	RESE	RVE											- 1	W	31-24
12/19	Panthers											INJU	RED	RESE	RVE											- 1	W	24-16
12/27	Titans											INJU	RED	RESE	RVE											- 1	W	40-14
01/03	at Bears											INJU	RED	RESE	RVE											- 1	W	35-16
2020 TO	TALS	8-0	11	6	5	0.0	0.0	2	1	0	0	0	0	0	0	0	0	0	0	0	0	0	0	0	0	0	13-3	
+ - Overtim	ne																											

2019 GAME-BY-GAME REGULAR-SEASON STATISTICS (PACKERS)

																			,									
						T/	ACKLE	ES			IN.	TERC	EPTI	DNS			0. F	UMB				ST			MIS	C		
DATE	OPPONENT	P/S	TK	S	Α	SK	YDS	TFL	YDS	QBH	NO	YDS	LG	TD	PD	FF	FR	TD	YDS	TK	S	Α	FF	FR	S	Α	W/L	SCORE
09/05	at Bears	S	1	1	0	0.0	0.0	0	0	0	0	0	0	0	0	0	0	0	0	0	0	0	0	0	0	0	W	10-3
09/15	Vikings	S	1	0	1	0.0	0.0	0	0	0	0	0	0	0	0	0	0	0	0	0	0	0	0	0	0	0	W	21-16
09/22	Broncos		l								GA	ME II	NACT	IVE/	INJĹ	JRY										- 1	W	27-16
09/26	Eagles		l								GA	ME II	NACT	IVE/	INJL	JRY										- 1	L	27-34
10/06	at Cowboys	Р	0	0	0	0.0	0.0	0	0	0	0	0	0	0	0	0	0	0	0	0	0	0	0	0	0	0	W	34-24
10/14	Lions	Р	0	0	0	0.0	0.0	0	0	0	0	0	0	0	1	0	0	0	0	0	0	0	0	0	0	0	W	23-22
10/20	Raiders	Р	2	1	1	0.0	0.0	0	0	0	0	0	0	0	0	0	0	0	0	0	0	0	0	0	0	0	W	42-24
10/27	at Chiefs	Р	0	0	0	0.0	0.0	0	0	0	0	0	0	0	1	0	0	0	0	0	0	0	0	0	0	0	W	31-24
11/03	at Chargers	Р	3	1	2	0.0	0.0	0	0	0	0	0	0	0	0	0	0	0	0	0	0	0	0	0	0	0	L	11-26
11/10	Panthers	Р	2	1	1	0.0	0.0	0	0	0	0	0	0	0	1	0	1	0	0	0	0	0	0	0	0	0	W	24-16
11/24	at 49ers	Р	1	0	1	0.0	0.0	0	0	0	0	0	0	0	0	0	0	0	0	0	0	0	0	0	0	0	L	8-37
12/01	at Giants	Р	1	0	1	0.0	0.0	0	0	0	0	0	0	0	0	0	0	0	0	0	0	0	0	0	0	0	W	31-13
12/08	Redskins	Р	0	0	0	0.0	0.0	0	0	0	0	0	0	0	0	0	0	0	0	0	0	0	0	0	0	0	W	20-15
12/15	Bears	Р	0	0	0	0.0	0.0	0	0	0	0	0	0	0	0	0	0	0	0	0	0	0	0	0	0	0	W	21-13
12/23	at Vikings	P	0	0	0	0.0	0.0	0	0	0	0	0	0	0	0	0	0	0	0	0	0	0	0	0	0	0	W	23-10
12/29	at Lions	P	0	0	0	0.0	0.0	0	0	0	0	0	0	0	0	0	0	0	0	0	0	0	0	0	0	0	W	23-20
2019 TO	TALS	14-2	11	4	7	0.0	0.0	0	0	0	0	0	0	0	3	0	1	0	0	0	0	0	0	0	0	0	13-3	

2018 GAME-BY-GAME REGULAR-SEASON STATISTICS (PACKERS)

																	•		•									
						T#	ACKLE	S			II.	ITERC	EPTI	ONS		-	0. F	UMB				ST			MISC	;		
DATE	OPPONENT	P/S	TK	S	Α	SK	YDS	TFL	YDS	QBH	NO	YDS	LG	TD	PD	FF	FR	TD	YDS	TK	S	Α	FF	FR	S	Α	W/L	SCORE
09/09	Bears	Р	1	1	0	0.0	0.0	0	0	0	0	0	0	0	0	0	0	0	0	0	0	0	0	0	0	0	W	24-23
09/16	Vikings	P	0	0	0	0.0	0.0	0	0	0	0	0	0	0	0	0	0	0	0	0	0	0	0	0	0	0	T	29-29
09/23	at Redskins	Р	0	0	0	0.0	0.0	0	0	0	0	0	0	0	0	0	0	0	0	0	0	0	0	0	0	0	L	17-31
09/30	Bills	Р	0	0	0	0.0	0.0	0	0	0	0	0	0	0	0	0	0	0	0	0	0	0	0	0	0	0	W	22-0
10/07	at Lions	Р	0	0	0	0.0	0.0	0	0	0	0	0	0	0	0	0	0	0	0	0	0	0	0	0	0	0	L	23-31
10/15	49ers	Р	0	0	0	0.0	0.0	0	0	0	0	0	0	0	0	0	0	0	0	0	0	0	0	0	0	0	W	33-30
10/28	at Rams	Р	1	0	1	0.0	0.0	0	0	0	0	0	0	0	0	0	0	0	0	0	0	0	0	0	0	0	L	27-29
11/04	at Patriots	Р	0	0	0	0.0	0.0	0	0	0	0	0	0	0	0	0	0	0	0	0	0	0	0	0	0	0	L	17-31
11/11	Dolphins	Р	1	1	0	1.0	2.0	1	2	1	0	0	0	0	0	0	0	0	0	0	0	0	0	0	0	0	W	31-12
11/15	at Seahawks	Р	0	0	0	0.0	0.0	0	0	0	0	0	0	0	0	0	0	0	0	0	0	0	0	0	0	0	L	24-27
11/25	at Vikings	Р	3	2	1	0.0	0.0	0	0	0	0	0	0	0	0	0	0	0	0	0	0	0	0	0	0	0	L	17-24
12/02	Cardinals	Р	1	1	0	0.0	0.0	0	0	0	0	0	0	0	0	0	0	0	0	0	0	0	0	0	0	0	L	17-20
12/09	Falcons	Р	1	1	0	0.0	0.0	0	0	0	0	0	0	0	0	0	0	0	0	0	0	0	0	0	0	0	W	34-20
12/16	at Bears	Р	3	2	1	0.5	1.5	0	0	1	0	0	0	0	0	1	0	0	0	0	0	0	0	0	0	0	L	17-24
12/23	at Jets	S	2	0	2	0.0	0.0	0	0	0	0	0	0	0	0	0	0	0	0	0	0	0	0	0	0	0	W	44-38+
12/30	Lions	P	7	3	4	0.0	0.0	0	0	0	0	0	0	0	0	0	0	0	0	0	0	0	0	0	0	0	L	0-31
2018 TO	TALS	16-1	20	11	9	1.5	3.5	1	2	2	0	0	0	0	0	1	0	0	0	0	0	0	0	0	0	0	6-9-1	

^{+ -} Overtime

2017 GAME-BY-GAME REGULAR-SEASON STATISTICS (PACKERS)

						T	ACKL	ES				INTER	CEP	TION	IS		0.	FUME				ST			MIS	C		
DATE	OPPONENT	P/S	TK	S	Α	SK	YDS	TFL	YDS	QBH	NO	YD:	S LO	TE) PD	F	F FR	TD	YDS	TK	S	Α	FF	FR	S	Α	W/L	SCORE
09/10	Seahawks												INA	CTI	٧E												W	17-9
09/17	at Falcons												INA	CTI	٧E												L	23-34
09/24	Bengals	P	0	0	0	0.0	0.0	0	0	0	1)) () (0 0		0 0	0	0	0	0	0	0	0	0	0	W	27-24+
09/28	Bears												INA	CTI	٧E												W	35-14
10/08	at Cowboys												INA	CTI	٧E												W	35-31
10/15	at Vikings												INA	CTI	٧E												L	10-23
10/22	Saints												INA	CTI	٧E												L	17-26
11/06	Lions	P	0	0	0	0.0	0.0	0	0	0)) () (0 0		0 0	0	0	0	0	0	0	0	0	0	L	17-30
11/12	at Bears	P	0	0	0	0.0	0.0	0	0	1	1)) () (0 0		0 0	0	0	0	0	0	0	0	0	0	W	23-16
11/19	Ravens												INA	CTI	٧E												L	0-23
11/26	at Steelers	P	1	0	1	0.0	0.0	0	0	0	1)) () (0 0		0 0	0	0	0	0	0	0	0	0	0	L	28-31
12/03	Buccaneers												INA	CTI	٧E												W	26-20+
12/10	at Browns	P	1	1	0	0.0	0.0	0	0	0	1)) () (0 0		0 0	0	0	0	0	0	0	0	0	0	W	27-21+
12/17	at Panthers												INA	CTI	٧E												L	24-31
12/23	Vikings	P	0	0	0	0.0	0.0	0	0	0)) () (0 0		0 0	0	0	0	0	0	0	0	0	0	L	0-16
12/31	at Lions	P	0	0	0	0.0	0.0	0	0	0)) () (0 0		0 0	0	0	0	0	0	0	0	0	0	L	11-35
2017 TO	TALS.	7-0	2	1	1	0.0	0.0	0	0	1)) () (n n		0 0	n	0	0	n	n	Ω	0	n	0	7-9	

²⁰¹⁷ TOTALS + - Overtime



OFFENSIVE LINEMAN

WEIGHT: 305 BORN: June 7, 2000 **COLLEGE:** Maryland

HEIGHT: 6-5

SPENCER ANDERSON

BIRTHPLACE Bowie, MD HOW ACQUIRED: D7b '23 NFL EXPERIENCE: R

PRO CAREER

♦ Has yet to make NFL debut

TRANSACTIONS

- Signed four-year contract with Pittsburgh on May 13, 2023
- Drafted by the Steelers in the seventh round (251st overall) of the 2023 NFL Draft

COLLEGE

- Appeared in 45 games (42 starts) at Maryland (2018-22)
- 2022 Pro Football Focus Preseason All-Big Ten second team
- 2022 East-West Shrine Bowl 1000
- 2021 All-Big Ten honorable mention
- 2020-21 Big Ten Distinguished Scholar
- Started all 13 games on the offensive line, 12 at right guard and one at right tackle in 2022
- Blocked for a Maryland passing offense that ranked third in the Big Ten in 2022 by averaging 259.8 yards per game in the air

PERSONAL

- A consensus three-star recruit across all major recruiting outlets
- Rated the 16th overall player in the state of Maryland by 247sports.com
- Honorable Mention All-Metro selection as a senior
- Received offers from North Carolina, Pitt, and Wake Forest
- Coached by Keita Malloy
- ◆ Son of Robert and Anita Anderson
- Father played football at Howard University Has one older brother
- Undefeated on the chess team at his school
- Cousin of professional basketball player Harry Giles
- Graduated with a degree in Business and Management

				SPENCER ANDERSON'S NFL REGULAR SEASON STATISTICS
DATE	TEAM	GP	GS	
2023	Steelers	4	0	
NFL TO	TALS	4	0	

2023 GAME-BY-GAME REGULAR-SEASON STATISTICS (STEELERS)

DATE	OPPONENT	P/S		W/L	SCORE
09/10	49ers		DID NOT PLAY (NON-INJURY)	L	7-30
09/18	Browns		DID NOT PLAY (NON-INJURY)	w	26-22
09/24	at Raiders		DID NOT PLAY (NON-INJURY)	w	23-18
10/01	at Texans	P	· ´ ´	L	6-30
10/08	Ravens	P		w	17-10
10/22	at Rams		DID NOT PLAY (NON-INJURY)	w	24-17
10/29	Jaguars		DID NOT PLAY (NON-INJURY)	L	10-20
11/02	Titans		DID NOT PLAY (NON-INJURY)	w	20-16
11/12	Packers		DID NOT PLAY (NON-INJURY)	w	23-19
11/19	at Browns		DID NOT PLAY (NON-INJURY)	L	10-13
11/26	at Bengals		DID NOT PLAY (NON-INJURY)	w	16-10
12/03	Cardinals	Р	· ´ ´	L	10-24
12/07	Patriots	Р		L	18-21
2023 TOTALS		4-0		7-6	



HEIGHT: 5-9 WEIGHT: 162

BORN: March 24, 1999 **COLLEGE:** Memphis

BIRTHPLACE Memohis TN HOW ACQUIRED: D4'22 NFL EXPERIENCE: 2nd year

WIDE RECEIVER

CALVIN AUSTIN III

PRO CAREER

♦ Has yet to make NFL debut

2022 (STEELERS)

Spent the entire season on the Reserve/Injured List

TRANSACTIONS

Drafted by Pittsburgh in the fourth round (138th overall) of the 2022 NFL Draft

COLLEGE

- Played in 49 career games at Memphis (2018-21)
- Caught 156 passes for 2,541 yards (16.3 yards/reception) and 22 TDs
- Returned 29 punts for 323 yards (11.1 yards/return), including a 94-yard TD
- Finished his career ranked second all-time in program history in receiving TDs, fourth in receiving yards and fifth in receptions
- Named first-team All-AAC in both 2020 and 2021
- Led the Tigers with 74 catches for 1,149 yards and eight TDs in 2021
- His 1,149 receiving yards rank fifth on the program's single-season list, while his eight TDs tied for 11th
- In track and field, named 2019 U.S. Track and Field/Cross Country Coaches Association (USTFCCCA) All-America second team (4x100m relay), 2019 All-American Athletic Conference (4x100m relay), 2018 USTFCCCA All-America honorable mention (4x400m relay), 2018 All-American Athletic Conference four times (Indoor 200m, 4x400m relay; Outdoor 4x100m relay, 4x400m relay) and ran a school-record 39.19 seconds in winning silver at the 2019 American Athletic Conference Championships

- Three-year member of the varsity squad at Harding Academy in Memphis
- Helped lead the Lions to three-straight Tennessee Secondary School Athletic Association (TSSAA) Division II Class A state playoffs appearances, including a spot in the semifinals in 2015
- Harding had a combined 26-9 record those three seasons
- For his career, pulled in 74 catches for 1,513 yards and 24 receiving TDs, also rushed for 558 yards and eight more scores, totaled 49 career TD (24 receive/8 rush/6 punt return/5 kick return/4 interception return/2 fumble return), logged 758 kick return yards and 541 punt return yards, finished with 3,492 all-purpose yards and 2,071 total yards over his career
- Named 2016 Tennessee Titans Mr. Football semifinalist (D2A back), 2016 Tennessee Sports Writers Association (TSWA) D2A All-State first team and 2016 Donovan Stewart D2A All-State
- Two-time D2A West 1 All-District (2015, 2016)
- Two-time D2A West 1 Special Teams Player of the Year (2015, 2016)
- 2016 Toyota East-West All-Star Classic
- Three time Commercial Appeal Best of Preps pick (2014-16)
- Also a track and field standout at Harding Academy becoming a nine-time state champion in sprints/relays, seven-time TSWA All-State honoree and setting five school records
- 2015-16, 2016-17 Commercial Appeal Best of Preps Boys Track and Field Athlete of the Year
- Helped lead the Lions to a TSSAA D2A state championships runner-up finish in 2017
- Son of Calvin and Mimi Austin

	CALVIN AUSTIN III'S NFL REGULAR SEASON RUSHING/RECEIVING STATISTICS													
RECEIVING									RUSHING					
DATE	TEAM	GP	GS	NO.	YDS.	AVG.	LG	TD	NO.	YDS.	AVG.	LG	TD	
2022	Steelers	0	0	0	0	0.0	0	0	0	0	0.0	0	0	
2023	Steelers	13	1	17	180	10.6	72t	1	9	42	4.7	12	0	
NFL TOTALS		13	1	17	180	10.6	72T	1	9	42	4.7	12	0	

CALVIN AUSTIN III'S NFL REGULAR SEASON RETURN STATISTICS														
KICKOFF RETURNS								PUNT RETURNS						
DATE	TEAM	RET.	YDS.	AVG.	LG	TD	NO.	FC	YDS.	AVG.	LG	TD		
2022	Steelers	0	0	0.0	0	0	0	0	0	0.0	0	0		
2023	Steelers	0	0	0.0	0	0	23	10	151	6.6	21	0		
NFL TOTALS		0	0	0.0	0	0	23	10	151	6.6	21	0		

SINGLE-GAME HIGHS: RUSHING/RECEIVING

Rush Attempts 2 vs. Tennessee Titans, Nov 02, 2023 All-Purpose Yards 77 at Las Vegas Raiders, Sep 24, 2023 2 vs. Jacksonville Jaguars, Oct 29, 2023 51 at Cleveland Browns, Nov 19, 2023 Rushing Yards 10 vs. Tennessee Titans, Nov 02, 2023 Fair Catches 2 vs. Green Bay Packers, Nov 12, 2023 10 vs. Jacksonville Jaguars, Oct 29, 2023 2 vs. Cleveland Browns, Sep 18, 2023 Longest Runs 12 vs. New England Patriots, Dec 07, 2023 **Punt Return Yards** 51 at Cleveland Browns, Nov 19, 2023 10 vs. Jacksonville Jaguars, Oct 29, 2023 20 vs. Green Bay Packers, Nov 12, 2023 Recentions 6 vs. San Francisco 49ers. Sen 10, 2023. Longest Punt Return 21 at Cleveland Browns, Nov 19, 2023 3 at Houston Texans, Oct 01, 2023 15 at Cleveland Browns, Nov 19, 2023 Receiving Yards 72 at Las Vegas Raiders, Sep 24, 2023 ...1 more at 15. 3 vs. New England Patriots, Dec 07, 2023 37 vs. San Francisco 49ers, Sep 10, 2023 Punt Returns Receiving Average 8.0 at Houston Texans, Oct 01, 2023 3 at Cincinnati Bengals, Nov 26, 2023 6.2 vs. San Francisco 49ers, Sep 10, 2023 ...2 more at 3. Punt Return Average 17.0 at Cleveland Browns, Nov 19, 2023 Longest Receptions 72t at Las Vegas Raiders, Sep 24, 2023 13 vs. San Francisco 49ers, Sep 10, 2023 4.7 at Los Angeles Rams, Oct 22, 2023 Receiving TDs Most TDs 1 at Las Vegas Raiders, Sep 24, 2023 1 at Las Vegas Raiders, Sep 24, 2023

	2023 UNINE-DI-UNINE REUDENR-SEASON SIATISTICS (SIEEEERS)													
				REC	EIVING				RU:	SHING				
DATE	OPPONENT	P/S	NO.	YDS.	AVG.	LG	TD	NO.	YDS.	AVG.	LG	TD	W/L	SCORE
09/10	49ers	Р	6	37	6.2	13	0	0	0	0.0	0	0	L	7-30
09/18	Browns	P	1	10	10.0	10	0	1	-2	-2.0	-2	0	W	26-22
09/24	at Raiders	P	2	72	36.0	72t	1	0	0	0.0	0	0	W	23-18
10/01	at Texans	P	3	24	8.0	12	0	1	5	5.0	5	0	L	6-30
10/08	Ravens	S	0	0	0.0	0	0	0	0	0.0	0	0	W	17-10
10/22	at Rams	P	0	0	0.0	0	0	1	1	1.0	1	0	W	24-17
10/29	Jaguars	Р	2	19	9.5	12	0	2	10	5.0	10	0	L	10-20
11/02	Titans	P	0	0	0.0	0	0	2	10	5.0	8	0	W	20-16
11/12	Packers	P	1	3	3.0	3	0	1	6	6.0	6	0	W	23-19
11/19	at Browns	P	0	0	0.0	0	0	0	0	0.0	0	0	L	10-13
11/26	at Bengals	P	1	5	5.0	5	0	0	0	0.0	0	0	W	16-10
12/03	Cardinals	P	1	10	10.0	10	0	0	0	0.0	0	0	L	10-24
12/07	Patriots	P	0	0	0.0	0	0	1	12	12.0	12	0	L	18-21
2023 TC	TALS	13-1	17	180	10.6	72T	1	9	42	4.7	12	0	7-6	



DEFENSIVE TACKLE

KEEANU BENTON

COLLEGE: Wisconsin

HEIGHT: 6-4

WEIGHT: 309

BORN: July 17, 2001

BIRTHPLACE Janesville, WI HOW ACQUIRED: D2b '23 NFL EXPERIENCE: R

PRO CAREER

♦ Has yet to make NFL debut

TRANSACTIONS

- Signed four-year contract with Pittsburgh on June 23, 2023
- Drafted by the Steelers in the second round (49th overall) of the 2023 NFL Draft

COLLEGE

- Appeared in 45 games (36 starts) at Wisconsin (2019-22)
- Recorded 82 tackles (44 solo), 19.0 tackles for loss, 9.0 sacks, four pass breakups, two forced fumbles and two fumble recoveries
- 2022 All-Big Ten third team (coaches)
- 2021 All-Big Ten second team (coaches)
- 2021 All-Big Ten honorable mention (media)
- Played and started all 12 regular season games at nose tackle in 2022
- Registered 36 tackles, 10.0 TFLs and 4.5 sacks as a senior
- Totaled five tackles, three solo, at Ohio State
- Recorded 2.0 sacks vs. Illinois
- Registered four tackles and recorded a sack vs. Maryland
- Logged another sack, and four solo tackles, at Nebraska
- Totaled 7.0 TFLs over the season's final four games

PERSONAL

- Three-star recruit by 247 Sports, ESPN and Rivals
- First-team All-State by Associated Press as a senior
- All-Region and All-Big Eight Conference as a senior
- Named Janesville Gazette All-Area Player of the Year Finished senior season with 75 tackles, 7.0 TFLs, 2.0 sacks and a fumble recovery

1.0 at Las Vegas Raiders, Sep 24, 2023

- Two-time state qualifier in wrestling, finishing as Division 1 runner-up at 285 pounds as a junior with a 48-2 record
- Coach was Adam Bunderson
- Parents are La'Tasha Benton and Troy Rodriguez

				KEE	ANU	BEN	TON':	S NFL	REG	ULAR	SEASC	N D	EFENS	SIVE	STAT	ISTI	CS										
							TA	CKLES				I	NTERC	EPT	IONS			0. F	JMB				ST			MIS	SC
DATE	TEAM	GP	GS	TK	S	Α	TFL	YDS	SK	YDS	QBH	NO	YDS	LG	TD	PD	FF	FR	TD	YDS	TK	S	Α	FF	FR	S	Α
2023	Steelers	13		31	14	17	1	9	1.0	9.0	6	0	0	0	0	2	2	0	0	0	0	0	0	0	0	0	0
NFL TO	TALS	13		31	14	17	1	9	1.0	9.0	6	0	0	0	0	2	2	0	0	0	0	0	0	0	0	0	0

SINGLE-GAME HIGHS: DEFENSIVE

Total Tackles	6 vs. Green Bay Packers, Nov 12, 2023	Passes Defensed	1 vs. Green Bay Packers, Nov 12, 2023
	4 at Cleveland Browns, Nov 19, 2023	Forced Fumbles	1 vs. Arizona Cardinals, Dec 03, 2023
	1 more at 4.		1 at Houston Texans, Oct 01, 2023
Solo Tackles	3 vs. Green Bay Packers, Nov 12, 2023	Tackles For Loss	1 at Las Vegas Raiders, Sep 24, 2023
	2 at Cleveland Browns, Nov 19, 2023		
	0 10		

Sacks

Steelers

																	,		,									
						TA	CKLE	S			IN	TERC	EPTI	ONS			0. F	UMB				ST			MIS	C		
DATE	OPPONENT	P/S	TK	S	Α	SK	YDS	TFL	YDS	QBH	NO	YDS	LG	TD	PD	FF	FR	TD	YDS	TK	S	Α	FF	FR	S	Α	W/L	SCORE
09/10	49ers	P	3	1	2	0.0	0.0	0	0	0	0	0	0	0	0	0	0	0	0	0	0	0	0	0	0	0	L	7-30
09/18	Browns	P	2	0	2	0.0	0.0	0	0	0	0	0	0	0	0	0	0	0	0	0	0	0	0	0	0	0	W	26-22
09/24	at Raiders	P	1	1	0	1.0	9.0	1	9	1	0	0	0	0	0	0	0	0	0	0	0	0	0	0	0	0	W	23-18
10/01	at Texans	P	4	2	2	0.0	0.0	0	0	0	0	0	0	0	0	1	0	0	0	0	0	0	0	0	0	0	L	6-30
10/08	Ravens	S	3	1	2	0.0	0.0	0	0	1	0	0	0	0	0	0	0	0	0	0	0	0	0	0	0	0	W	17-10
10/22	at Rams	P	0	0	0	0.0	0.0	0	0	2	0	0	0	0	0	0	0	0	0	0	0	0	0	0	0	0	W	24-17
10/29	Jaguars	P	1	0	1	0.0	0.0	0	0	0	0	0	0	0	0	0	0	0	0	0	0	0	0	0	0	0	L	10-20
11/02	Titans	P	2	2	0	0.0	0.0	0	0	0	0	0	0	0	0	0	0	0	0	0	0	0	0	0	0	0	W	20-16
11/12	Packers	S	6	3	3	0.0	0.0	0	0	2	0	0	0	0	1	0	0	0	0	0	0	0	0	0	0	0	W	23-19
11/19	at Browns	S	4	2	2	0.0	0.0	0	0	0	0	0	0	0	0	0	0	0	0	0	0	0	0	0	0	0	L	10-13
11/26	at Bengals	S	2	1	1	0.0	0.0	0	0	0	0	0	0	0	0	0	0	0	0	0	0	0	0	0	0	0	W	16-10
12/03	Cardinals	S	2	1	1	0.0	0.0	0	0	0	0	0	0	0	1	1	0	0	0	0	0	0	0	0	0	0	L	10-24
12/07	Patriots	S	1	0	1	0.0	0.0	0	0	0	0	0	0	0	0	0	0	0	0	0	0	0	0	0	0	0	L	18-21
2023 TO	TALS	13-6	31	14	17	1.0	9.0	1	9	6	0	0	0	0	2	2	0	0	0	0	0	0	0	0	0	0	7-6	



HEIGHT: 6-2 WEIGHT: 185 BORN: March 16, 1991

COLLEGE: Rice

BIRTHPLACE Fort Worth TX HOW ACQUIRED: FA '15 NFL EXPERIENCE: 9th year

KICKER CHRIS BOSWELL



PRO CAREER

- Farned a Pro Bowl selection in 2017
- Has played in 116 games over his eight-year NFL career (all with the Steelers)
- Totaled 855 career points on 202 field goals and 249 extra-points made
- Twice Named AFC Special Teams Player of the Month (December 2015, January 2015)
- Twice Named AFC Special Teams Player of the Week (Week 6, 2015 and Week 13, 2017)
- Made NFL debut in Week 5 of 2015 (at San Diego)

CAREER HIGHLIGHTS (REGULAR SEASON)

- Ranks third in franchise history with 855 career points
- Ranks third in franchise history with 202 career field goals made
- Ranks second in franchise history in career field goal percentage (202-234, 86.3)
- Owns the franchise record in single-season field goal percentage (2020, 19-20, 95.0)
- Owns the franchise record with 25 consecutive field goals made (2019-20, 25)
- Ranks fourth in franchise history with 249 career extra-points made
- Has recorded 24 field goals of 50-yards or more in his NFL career
- His 86.3 field goal percentage ranks sixth among all NFL kickers with at least 160 field goal attempts since 2015
- Sixth player in team history with at least 100 field goals made
- Made at least 20 field goals in seven of his eight seasons in the NFL
- Has converted three or more field goals in a game 30 times Has converted four or more field goals in a game 10 times
- Has recorded seven game-winning field goals in his regular-season career (field goals within one minute of regulation or overtime)
- Owns the longest FG made in Acrisure Stadium with a 59-yarder vs the New York Jets in Week 4 of 2022
- Has completed three seasons (2016: 36-36 / 2019: 28-28 / 2022: 18-18) without missing an extra point
- Set a single-season franchise record for field goals made in 2021 (36)
- Set a single-season franchise record for points in 2017 (142)
- One of four players to convert all field goal attempts of 50+ yards in 2017
- First player to kick three field goals to win three consecutive games (2017), with the clock reading 0:00 at the end of the play since 2004 (Ryan Longwell)
- Tied franchise regular-season single game record for most field goals made (six, Week 16 of 2016 at Cincinnati)
- Set franchise regular-season record in 2015 for most field goals made by a rookie/first-year player with 29
- Set franchise regular-season record in 2015 for most points (113) by a rookie/first-year player
- His 90.6 single-season field goal percentage in 2015 ranked first among rookie/first-year players in franchise history (min. 10 attempts)

CAREER HIGHLIGHTS (POSTSEASON)

- Has played in eight postseason games over his seven-year NFL career (all with the Steelers)
- Totaled 63 career points on 16 field goals and 15 extra-points made
- Registered a touchback on 20 of his 45 career postseason kickoffs (44.4%) Has covered 16 of 16 postseason field goal attempts in his career (100.0%)
- Has made 16 postseason field goals, which ranks tied for first in franchise history (Jeff Reed, 16)
- Became the first player in NFL postseason history to convert each of his first 15 field goal attempts during the 2016 postseason
- Extended his NFL playoff record for consecutive field goals made to begin a postseason career to 16 with a 49-yard field goal vs. Cleveland in the Wild Card round of 2020 playoffs
- Scored 63 career postseason points, which ranks sixth in franchise history
- Set the NFL and Steelers' record for most field goals made in a single postseason game (6, AFC Divisional Playoff 1/15 at Kansas City) during the 2016 postseason
- Set the team record for most field goals made (eight) in a single postseason in team history during the 2016 postseason

2022 (STEELERS)

- ◆ Played in 12 games (spent Weeks 8 through 13 on the Reserve/Injured List)
- Converted 20 of 28 field goals and 18 of 18 extra points
- Converted seven field goals of 50-plus yards
- Broke his own record for the longest field goal made at Acrisure Stadium, converting a 59-yarder in Week 4 vs. the New York Jets
- Recorded his third season without missing an extra point after going 18 for 18
- Won the game for the Steelers in overtime in Week 1 at Cincinnati by making a 53-yard field goal with no time left on the clock

2021 (STEELERS)

- Played in all 17-regular season games
- Converted 36 of 40 field goals and 27 of 29 extra points
- Converted three or more field goals in a single game eight times
- Broke his own record for the longest field goal made at Acrisure Stadium, converting a 56-yarder in the Steelers home opener vs Las Vegas in Week
- Broke his own single-season franchise record for field goals made with 36
- First player in NFL history to make two 50+ yard field goals, make a game-winning field goal and recover an opponent's fumble all in the same game (Week 9 vs. Chicago)
- Notched his 100th career game in Week 14 (at Minnesota)

Steelers UPDATED PLAYER BIOS

2020 (STEELERS)

- Saw action in all 16 games during the regular season and the AFC Divisional Playoff game vs. Cleveland
- Converted 19 of 20 field goals for a career-high 95.0 field goal percentage the highest single season field goal percentage in franchise history
- Made a franchise record 25 consecutive field goals, which was the longest active streak in the NFL when it ended in Week 11 of 2020 at lacksonville

2019 (STEELERS)

- Saw action in 16 games
- Converted 29 of 31 field goals for a career-high 93.5 field goal percentage the second-highest single season field goal percentage in franchise
- Became the sixth player in team history with at least 100 field goals made

2018 (STEELERS)

- Saw action in 15 dames
- Converted 13 of 20 field goals and added a career-high 43 extra points, which marked the eighth-most in a season in team history
- Converted seven extra points tied for the second-most in a single game in team history

2017 (STEELERS)

- Saw action in all 16 games during the regular season and the AFC Divisional Playoff game vs. Jacksonville
- Set single-season franchise records for field goals made (35) and points (142)
- Finished tied for fourth in the NFL in points and tied for fifth in field goals made
- Converted all field goal attempts of 50+ vards
- Recorded four game-winning field goals (field goals within one minute of regulation or overtime)
- Kicked three field goals to win games with the clock reading 0:00 at the end of the play, tying the most in single-season history since the merger in 1970
- Broke a tie with Mike Clark (1964-67: 57) for the sole possession of the eighth-most field goals made in franchise history on his 29-yard field goal in the first quarter vs. Jacksonville in Week 5
- Surpassed Lou Michaels (62) for the seventh-most field goals made in franchise history vs. Cincinnati in Week 7
- Converted five field goal attempts, (22-, 24-, 41-, 49- and 25-yards), tying as the fourth-most in a single-game in franchise history and the secondmost in his NFL career (6, Dec. 18, 2016 at Cincinnati) vs. Cincinnati in Week 7
- Named AFC Special Teams Player of the Week in Week 13 at Cincinnati when he converted each of his three field goal attempts, 30-, 37- and 38vards
- His 38-yard game-winning field goal was the fourth game-winning kick in his regular-season career (within one minute of regulation or overtime)

2016 (STEELERS)

- Played in 15 games during the regular season (inactive due to an abdominal injury 12/4 vs. N.Y. Giants) and in all three postseason contests
- Connected on a single-season career-high 11 made field goals from 40-49 yards during the regular season
- Perfect 36-of-36 on PATs during the regular season
- Totaled a single-season career-high 49 touchbacks in the regular season
- Connected on eight-of-eight on FGs during the postseason, setting a franchise record for most field goals made in a single postseason in franchise
- Set the franchise record for most field goals made from 40 yards or longer in a single game (five) in Week 15 at Cincinnati
- His five made field goals from 40 yards or longer are tied for the most in a single game in NFL history (Mason Crosby, 11/22/15) since 1960
- Set the NFL and Steelers' record for most field goals made in a single postseason game (six) at Kansas City in the AFC Divisional Playoff
- First Steeler to record multiple games with at least four made field goals during the postseason

2015 (STEELERS)

- Saw action in 12 games during the regular season and in both postseason contests after being signed on October 3
- His 29 made field goals during the regular season are tied for the sixth-most field goals made in a single regular season in team history
- His 90.6% field goal accuracy is tied for sixth on the team's all-time single regular season field goal percentage list
- Seventh kicker in team history to record 110 points in a single season
- Second player in team history (Gary Anderson, 1989) to record multiple games with at least three made field goals in a single postseason Made all four of his field goal attempts (47, 48, 51 and 28) vs. Arizona in Week 6 and was named AFC Special Teams Player of the Week
- Connected on a game-winning 18-yarder first of his career with two seconds remaining in the game vs. Oakland in Week 9
- Totaled at least 10 points in six straight games, tying a franchise record held by Gary Anderson (1985)
- Kicked a game-winning 35-yarder with 14 seconds remaining in the AFC Wild Card Game at Cincinnati and set the record for the most field goals made by a rookie/first-year player in a playoff game
- Ninth rookie/first-year kicker in NFL history to reach 20 points in a single postseason
- His seven field goals made in a single postseason were the second-most in NFL history by a rookie/first-year player

2014 (TEXANS)

◆ Spent one week (Week 3) on the Texans' practice squad

TRANSACTIONS

- Signed a four-year contract extension with Pittsburgh on Aug. 1, 2022
- Signed a four-year contract extension with Pittsburgh on Aug. 23, 2018
- Signed a one-year contract with Pittsburgh on March 12, 2018
- Signed a one-year reserve/future contract with Pittsburgh on Feb. 2, 2017
- Signed a two-year contract with the Steelers on October 3, 2015 Released by the N.Y. Giants on September 5, 2015
- Signed by the Giants on September 2, 2015
- Released by the Giants on August 16, 2015
- Signed by the Giants on January 7, 2015
- Released from the Houston Texans' practice squad on September 30, 2014
- Added to the Texans' practice squad on September 24, 2014
- Released by the Texans on August 30, 2014
- Originally signed with the Texans as an undrafted rookie agent on May 16, 2014

COLLEGE

- Saw action in 51 games for Rice (2010-13), both as a kicker and punter
- Finished his career 65-of-88 on field goals and 164-172 on PATs for a total of 359 points
- His 65 field goals and 164 PATs were both school records when his career ended
- ♦ His 65 career field goals were also the third-most in Conference USA history when his career ended
- Added 16 punts for 647 yards (40.4 avg.)
- Selected to play in the Senior Bowl following the 2013 season
- Named Conference USA Special Teams Player of the Week three times
- Set then school single-season records for field goals (23) and points (114) in 2012 Named First-Team All-Conference USA by Rivals.com, second team by Phil Steele and was an honorable mention selection by Conference USA
- coaches in 2011
- Earned All-Freshman honors from league coaches in 2010
- Majored in kinesiology

PERSONAL

- Attended Fossil Ridge High School (Forth Worth, Texas)
- ◆ Four-time, All-District 5-5A selection
- Converted on 39-of-43 field goals in his career and was perfect on 172 career PAT attempts
- Named AP All-State first team and to the Texas Sportswriters Association Class 5A All-State second team as a senior
- ◆ Selected to play in the 2009 US Army All-American Bowl in San Antonio
- Also played baseball and soccer
- ◆ Son of Rick and Dawn Boswell
- → Full name: Christopher Lynn Boswell

REGULAR SEASON COMPARISON: KICKING - INDIANAPOLIS COLTS

DATE OPP	W/L	GP/GS	FGM	FGA	PCT	LONG	XPM	XPA	PTS	1-19	20-29	30-39	40-49	50+	KO	TB
12/6/15 PIT vs. IND	W	Р	3	4	75%	51	4	4	13	0-0	0-0	0-0	1-1	0-0	9	3
11/24/16 PIT @ IND	W	P	0	0	0%	0	4	4	4	0-0	0-0	0-0	0-0	0-0	5	3
11/12/17 PIT @ IND	W	P	2	3	66.7%	41	0	1	6	0-0	0-0	1-1	0-0	0-0	4	4
11/3/19 PIT vs. IND	W	P	4	4	100%	51	2	2	14	0-0	1-1	0-0	0-0	0-0	6	2
TOTALS	4/0	4/0	9	11	81.8%	51	10	11	37	0-0	1-1	1-1	1-1	0-0	24	12

			CHRIS	BOSWELL'S I	NFL REGULAR	SEASON KI	CKING STATI:	STICS			
DATE	TEAM	GP	FGM	FGA	PCT.	LG	XΡ	XPA	PCT.	BLK	PTS
2015	Steelers	12	29	32	90.6	51	26	27	96.3	0	113
2016	Steelers	15	21	25	84.0	49	36	36	100.0	1	99
2017	Steelers	16	35	38	92.1	53	37	39	94.9	1	142
2018	Steelers	15	13	20	65.0	50	43	48	89.6	1	82
2019	Steelers	16	29	31	93.5	51	28	28	100.0	0	115
2020	Steelers	13	19	20	95.0	59	34	38	89.5	0	91
2021	Steelers	17	36	40	90.0	56	27	29	93.1	0	135
2022	Steelers	12	20	28	71.4	59	18	18	100.0	1	78
2023	Steelers	13	23	25	92.0	57	17	17	100.0	0	86
NFL TO	TALS	129	225	259	86.9	59	266	280	95.0	4	941

			CHR	IS BOSWELL'	S NFL POSTSE	ASON KICKI	NG STATISTI	CS			
DATE	TEAM	GP	FGM	FGA	PCT.	LG	ХР	XPA	PCT.	BLK	PTS
2015	Steelers	2	7	7	100.0	47	1	1	100.0	0	22
2016	Steelers	3	8	8	100.0	45	3	5	60.0	0	27
2017	Steelers	1	0	0	0.0	0	6	6	100.0	0	6
2020	Steelers	1	1	1	100.0	49	2	2	100.0	0	5
2021	Steelers	1	0	0	0.0	0	3	3	100.0	0	3
NFL TO	TALS	8	16	16	100.0	49	15	17	88.2	0	63

		CH	IRIS BOSWEL	L'S NFL REGI	ULAR SEASOI	N FIELD-GOA	L ACCURACY	STATISTICS			
DATE	TEAM	1-19	PCT.	20-29	PCT.	30-39	PCT.	40-49	PCT.	50÷	PCT.
2015	Steelers	1-1	100.0	9-9	100.0	8-8	100.0	9-12	75.0	2-2	100.0
2016	Steelers	0-0	0.0	2-2	100.0	8-9	88.9	11-12	91.7	0-2	0.0
2017	Steelers	0-0	0.0	10-10	100.0	12-14	85.7	9-10	90.0	4-4	100.0
2018	Steelers	0-0	0.0	3-3	100.0	4-6	66.7	5-10	50.0	1-1	100.0
2019	Steelers	1-1	100.0	11-11	100.0	7-7	100.0	9-10	90.0	1-2	50.0
2020	Steelers	0-0	0.0	5-5	100.0	6-6	100.0	7-8	87.5	1-1	100.0
2021	Steelers	0-0	0.0	9-9	100.0	8-9	88.9	11-13	84.6	8-9	88.9
2022	Steelers	0-0	0.0	4-4	100.0	4-5	80.0	5-10	50.0	7-9	77.8
2023	Steelers	0-0	0.0	6-6	100.0	5-5	100.0	7-8	87.5	5-6	83.3
NFL TO	TALS	2-2	100.0	59-59	100.0	62-69	89.9	73-93	78.5	29-36	80.6

		(HRIS BOSW	ELL'S NFL PO	STSEASON F	ELD-GOAL AC	CCURACY STA	TISTICS			
DATE	TEAM	1-19	PCT.	20-29	PCT.	30-39	PCT.	40-49	PCT.	50+	PCT.
2015	Steelers	0-0	0.0	1-1	100.0	4-4	100.0	2-2	100.0	0-0	0.0
2016	Steelers	0-0	0.0	2-2	100.0	3-3	100.0	3-3	100.0	0-0	0.0
2017	Steelers	0-0	0.0	0-0	0.0	0-0	0.0	0-0	0.0	0-0	0.0
2020	Steelers	0-0	0.0	0-0	0.0	0-0	0.0	1-1	100.0	0-0	0.0
2021	Steelers	0-0	0.0	0-0	0.0	0-0	0.0	0-0	0.0	0-0	0.0
NFL TO	TALS	0-0	0.0	3-3	100.0	7-7	100.0	6-6	100.0	0-0	0.0

SINGLE-GAME HIGHS: KICKER

Field Goals Made 6 at Cincinnati Bengals, Dec 18, 2016 Points 18 at Cincinnati Bengals, Dec 18, 2016 5 vs. Cincinnati Bengals, Oct 22, 2017 17 vs. Cincinnati Bengals, Oct 22, 2017 Field Goal Attempts 6 at Cincinnati Bengals, Dec 18, 2016 Special Teams Tackles 1 vs. Baltimore Ravens, Oct 06, 2019 5 vs. Tennessee Titans, Dec 19, 2021 1 vs. Cleveland Browns, Oct 28, 2018

...2 more at 5. ...5 more at 1. Longest Field Goals Made 59 vs. New York Jets. Oct 02, 2022 Kickoff Average 68.0 vs. Kansas City Chiefs, Oct 02, 2016

59 at Dallas Cowhovs, Nov 08, 2020 67 4 vs. Minnesota Vikings. Sen 17, 2017. Longest Field Goals Attempt 61 vs. Jacksonville Jaguars, Oct 29, 2023 ...1 more at 67.4.

59 vs. New York Jets, Oct 02, 2022 Extra Point Attempt Percentage 100.0 vs. Cleveland Browns, Oct 18, 2020 ...1 more at 59. 100.0 vs. Philadelphia Eagles, Oct 11, 2020

PATs Made 7 vs. Carolina Panthers, Nov 08, 2018 ...3 more at 100.0. 5 vs. Cleveland Browns, Oct 18, 2020 Field Goal Percentage 100.0 vs. Cleveland Browns, Jan 03, 2022

...4 more at 5. 100.0 vs. Indianapolis Colts, Nov 03, 2019

PAT Attempts 7 vs. Carolina Panthers, Nov 08, 2018 ...7 more at 100.0. 6 vs. Atlanta Falcons, Oct 07, 2018 Touchbacks 6 at Las Vegas Raiders, Sep 24, 2023 6 vs. Cleveland Browns, Sep 18, 2023

SINGLE-GAME HIGHS - POSTSEASON: KICKER

Field Goals Made 6 at Kansas City Chiefs, Jan 15, 2017 Points 18 at Kansas City Chiefs, Jan 15, 2017

4 at Cincinnati Bengals, Jan 09, 2016 12 at Cincinnati Bengals, Jan 09, 2016 3 at Denver Broncos Ian 17 2016 10 at Denver Broncos Jan 17 2016 1 vs. Cleveland Browns, Jan 10, 2021 6 vs. Jacksonville Jaguars, Jan 14, 2018 1 at New England Patriots, Jan 22, 2017 6 vs. Miami Dolphins, Jan 08, 2017

1 more at 1 Kickoff Average

66.3 at Cincinnati Bengals, Jan 09, 2016 Field Goal Attempts 6 at Kansas City Chiefs, Jan 15, 2017 62.0 at Kansas City Chiefs, Jan 15, 2017 4 at Cincinnati Bengals, Jan 09, 2016 60 2 vs Miami Dolphins Ian 08 2017

3 at Denver Broncos, Jan 17, 2016 57.2 at Denver Broncos, Jan 17, 2016 1 vs. Cleveland Browns, Jan 10, 2021 54.2 vs. Cleveland Browns, Jan 10, 2021 1 at New England Patriots, Jan 22, 2017 Extra Point Attempt Percentage 100.0 vs. Jacksonville Jaguars, Jan 14, 2018

Field Goal Percentage 100.0 at Kansas City Chiefs, Jan 15, 2017 .1 more at 1. 49 vs. Cleveland Browns, Jan 10, 2021 Longest Field Goals Made 100.0 at Cincinnati Bengals, Jan 09, 2016

Touchbacks 47 at Denver Broncos, Jan 17, 2016 4 at Denver Broncos, Jan 17, 2016 45 at Kansas City Chiefs, Jan 15, 2017 4 at Cincinnati Bengals, Jan 09, 2016 39 at Cincinnati Bengals, Jan 09, 2016 3 vs. Jacksonville Jaguars, Jan 14, 2018 34 vs. Miami Dolphins. Jan 08, 2017 2 vs. Cleveland Browns, Jan 10, 2021

5 more at 6

Longest Field Goals Attempt 49 vs. Cleveland Browns, Jan 10, 2021 2 at New England Patriots, Jan 22, 2017

47 at Denver Broncos, Jan 17, 2016 ...2 more at 2. 45 at Kansas City Chiefs, Jan 15, 2017 43 at Kansas City Chiefs, Jan 15, 2017

43 at Kansas City Chiefs, Jan 15, 2017 ...1 more at 43.

PATs Made 6 vs. Jacksonville Jaguars, Jan 14, 2018 3 at Kansas City Chiefs, Jan 16, 2022 3 vs. Miami Dolphins, Jan 08, 2017 2 vs. Cleveland Browns, Jan 10, 2021 1 at Denver Broncos, Jan 17, 2016

PAT Attempts 6 vs. Jacksonville Jaguars, Jan 14, 2018 4 vs. Miami Dolphins, Jan 08, 2017 3 at Kansas City Chiefs, Jan 16, 2022 2 vs. Cleveland Browns, Jan 10, 2021

1 at New England Patriots, Jan 22, 2017 ...1 more at 1.

				FIELD GOA	LS			EXT	RA POINTS				
DATE	OPPONENT		FGM	FGA	PCT	LG	XP	XPA	PCT	BLK	PTS	W/L	SCORE
09/10	49ers	Р	0	0	0.0	0	1	1	100.0	0	1	L	7-30
09/18	Browns	P	2	2	100.0	52	2	2	100.0	0	8	W	26-22
09/24	at Raiders	P	3	3	100.0	57	2	2	100.0	0	11	W	23-18
10/01	at Texans	P	2	2	100.0	35	0	0	0.0	0	6	L	6-30
10/08	Ravens	P	3	3	100.0	43	0	0	0.0	0	9	W	17-10
10/22	at Rams	P	1	1	100.0	53	3	3	100.0	0	6	W	24-17
10/29	Jaguars	P	1	2	50.0	22	1	1	100.0	0	4	L	10-20
11/02	Titans	P	2	2	100.0	30	2	2	100.0	0	8	W	20-16
11/12	Packers	P	3	3	100.0	49	2	2	100.0	0	11	W	23-19
11/19	at Browns	P	1	1	100.0	28	1	1	100.0	0	4	L	10-13
11/26	at Bengals	P	3	3	100.0	41	1	1	100.0	0	10	W	16-10
12/03	Cardinals	P	1	2	50.0	29	1	1	100.0	0	4	L	10-24
12/07	Patriots	P	1	1	100.0	56	1	1	100.0	0	4	L	18-21
2023 TO	TALS	13	23	25	92.0	57	17	17	100 0	0	86	7-6	

								(
				FIELD GOA	LS			EXT	RA POINTS				
DATE	OPPONENT		FGM	FGA	PCT	LG	XP	XPA	PCT	BLK	PTS	W/L	SCORE
09/11	at Bengals	Р	3	4	75.0	53	2	2	100.0	0	11	W	23-20+
09/18	Patriots	P	2	2	100.0	52	0	0	0.0	0	6	L	14-17
09/22	at Browns	P	1	2	50.0	34	2	2	100.0	0	5	L	17-29
10/02	Jets	P	2	2	100.0	59	2	2	100.0	0	8	L	20-24
10/09	at Bills	P	1	3	33.3	29	0	0	0.0	0	3	L	3-38
10/16	Buccaneers	P	2	2	100.0	55	2	2	100.0	0	8	W	20-18
10/23	at Dolphins	P	1	1	100.0	45	1	1	100.0	0	4	L	10-16
10/30	at Eagles					ON IN	IACTIVE LIST					L	13-35
11/13	Saints					DID	NOT PLAY					W	20-10
11/20	Bengals					INJUR	RED RESERVE					L	30-37
11/28	at Colts					INJUR	RED RESERVE					W	24-17
12/04	at Falcons					INJUR	RED RESERVE					W	19-16
12/11	Ravens	P	0	1	0.0	0	2	2	100.0	0	2	L	14-16
12/18	at Panthers	P	1	1	100.0	50	3	3	100.0	0	6	W	24-16
12/24	Raiders	P	2	4	50.0	44	1	1	100.0	0	7	W	13-10
01/01	at Ravens	P	3	4	75.0	51	1	1	100.0	0	10	W	16-13
01/08	Browns	Р	2	2	100.0	49	2	2	100.0	0	8	W	28-14
2022 TO	TALS	12	20	28	71.4	59	18	18	100.0	0	78	9-8	

+ - Overtime

2021 GAME-BY-GAME REGULAR-SEASON STATISTICS (STEELERS)

								(0					
				FIELD GOA	LS			EXT	RA POINTS				
DATE	OPPONENT		FGM	FGA	PCT	LG	XP	XPA	PCT	BLK	PTS	W/L/T	SCORE
09/12	at Bills	Р	3	3	100.0	45	2	2	100.0	0	11	W	23-16
09/19	Raiders	P	1	1	100.0	56	2	2	100.0	0	5	L	17-26
09/26	Bengals	P	1	2	50.0	26	1	1	100.0	0	4	L	10-24
10/03	at Packers	P	1	1	100.0	52	2	2	100.0	0	5	L	17-27
10/10	Broncos	P	2	2	100.0	48	3	3	100.0	0	9	W	27-19
10/17	Seahawks	P	3	3	100.0	52	2	2	100.0	0	11	W	23-20+
10/31	at Browns	P	1	1	100.0	31	0	0	0.0	0	3	W	15-10
11/08	Bears	P	3	3	100.0	54	2	3	66.7	0	11	W	29-27
11/14	Lions	P	3	3	100.0	51	1	1	100.0	0	10	T	16-16
11/21	at Chargers	P	3	3	100.0	45	4	4	100.0	0	13	L	37-41
11/28	at Bengals	P	1	1	100.0	40	1	1	100.0	0	4	L	10-41
12/05	Ravens	P	2	2	100.0	53	0	1	0.0	0	6	W	20-19
12/09	at Vikings	P	0	1	0.0	0	2	2	100.0	0	2	L	28-36
12/19	Titans	P	4	5	80.0	48	1	1	100.0	0	13	W	19-13
12/26	at Chiefs	P	1	2	50.0	34	1	1	100.0	0	4	L	10-36
01/03	Browns	P	4	4	100.0	50	2	2	100.0	0	14		26-14
01/09	at Ravens	P	3	3	100.0	40	1	1	100.0	0	10	W	16-13+
2021 TO	TALS	17	36	40	90.0	56	27	29	93.1	0	135	9-7-1	

^{+ -} Overtime

				FIELD GOA	LS			EXT	RA POINTS				
DATE	OPPONENT		FGM	FGA	PCT	LG	XP	XPA	PCT	BLK	PTS	W/L	SCORE
09/14	at Giants	Р	2	2	100.0	41	2	3	66.7	0	8	W	26-16
09/20	Broncos	Р	1	1	100.0	21	3	3	100.0	0	6	W	26-21
09/27	Texans	Р	2	2	100.0	33	2	2	100.0	0	8	W	28-21
10/11	Eagles	Р	1	1	100.0	41	5	5	100.0	0	8	W	38-29
10/18	Browns	Р	1	1	100.0	35	5	5	100.0	0	8	W	38-7
10/25	at Titans	Р	2	2	100.0	38	3	3	100.0	0	9	W	27-24
11/01	at Ravens	Р	0	0	0.0	0	4	4	100.0	0	4	W	28-24
11/08	at Cowboys	Р	2	2	100.0	59	0	2	0.0	1	6	W	24-19
11/15	Bengals	Р	3	3	100.0	45	3	3	100.0	0	12	W	36-10
11/22	at Jaguars	Р	2	3	66.7	47	3	3	100.0	0	9	W	27-3
12/02	Ravens	Р	2	2	100.0	27	1	2	50.0	0	7	W	19-14
12/07	Football Team					II NO	NACTIVE LIST					L	17-23
12/13	at Bills	Р	0	0	0.0	0	1	1	100.0	0	1	L	15-26
12/21	at Bengals	Р	1	1	100.0	25	2	2	100.0	0	5	L	17-27
12/27	Colts					II NO	NACTIVE LIST					W	28-24
01/03	at Browns			2 3 66.7 47 3 3 100.0 0 9 W 2 2 100.0 27 1 2 50.0 0 7 W ON INACTIVE LIST L 0 0 0.0 0 1 1 1 100.0 0 1 L 1 1 100.0 25 2 2 100.0 0 5 L								22-24	
2020 TO	TALS	13	19	20	95.0	59	34	38	89.5	1	91	12-4	

								-					
				FIELD GOA	LS			EXT	RA POINTS				
DATE	OPPONENT		FGM	FGA	PCT	LG	XP	XPA	PCT	BLK	PTS	W/L	SCORE
09/08	at Patriots	Р	1	1	100.0	19	0	0	0.0	0	3	L	3-33
09/15	Seahawks	P	2	2	100.0	41	2	2	100.0	0	8	L	26-28
09/22	at 49ers	P	2	2	100.0	46	2	2	100.0	0	8	L	20-24
09/30	Bengals	P	2	2	100.0	49	3	3	100.0	0	9	W	27-3
10/06	Ravens	P	3	3	100.0	41	2	2	100.0	0	11	L	23-26+
10/13	at Chargers	P	1	1	100.0	20	3	3	100.0	0	6	W	24-17
10/28	Dolphins	P	2	3	66.7	42	3	3	100.0	0	9	W	27-14
11/03	Colts	P	4	4	100.0	51	2	2	100.0	0	14	W	26-24
11/10	Rams	P	1	1	100.0	33	2	2	100.0	0	5	W	17-12
11/14	at Browns	P	0	1	0.0	0	1	1	100.0	0	1	L	7-21
11/24	at Bengals	P	3	3	100.0	47	1	1	100.0	0	10	W	16-10
12/01	Browns	P	2	2	100.0	39	2	2	100.0	0	8	W	20-13
12/08	at Cardinals	P	3	3	100.0	37	2	2	100.0	0	11	W	23-17
12/15	Bills	P	1	1	100.0	49	1	1	100.0	0	4	L	10-17
12/22	at Jets	P	1	1	100.0	49	1	1	100.0	0	4	L	10-16
12/29	at Ravens	P	1	1	100.0	26	1	1	100.0	0	4	L	10-28
2019 TO	TALS	16	29	31	93.5	51	28	28	100.0	0	115	8-8	

^{+ -} Overtime

2018 GAME-BY-GAME REGULAR-SEASON STATISTICS (STEELERS)

				FIELD GOA	LS			EXT	RA POINTS				
DATE	OPPONENT		FGM	FGA	PCT	LG	XP	XPA	PCT	BLK	PTS	W/L/T	SCORE
09/09	at Browns	Р	0	1	0.0	0	3	3	100.0	0	3	T	21-21
09/16	Chiefs	P	0	1	0.0	0	3	4	75.0	0	3	L	37-42
09/24	at Buccaneers	P	1	2	50.0	38	3	4	75.0	0	6	W	30-27
09/30	Ravens	P	2	2	100.0	39	0	0	0.0	0	6	L	14-26
10/07	Falcons	P	0	0	0.0	0	5	6	83.3	0	5	W	41-17
10/14	at Bengals	P	2	2	100.0	24	2	2	100.0	0	8	W	28-21
10/28	Browns	P	1	1	100.0	42	4	4	100.0	0	7	W	33-18
11/04	at Ravens	P	1	1	100.0	29	2	3	66.7	0	5	W	23-16
11/08	Panthers	P	1	1	100.0	50	7	7	100.0	0	10	W	52-21
11/18	at Jaguars	P	0	0	0.0	0	2	2	100.0	0	2	W	20-16
11/25	at Broncos	P	1	2	50.0	41	2	2	100.0	0	5	L	17-24
12/02	Chargers	P	1	1	100.0	48	3	4	75.0	0	6	L	30-33
12/09	at Raiders	P	0	2	0.0	0	3	3	100.0	0	3	L	21-24
12/16	Patriots	P	1	2	50.0	48	2	2	100.0	0	5	W	17-10
12/23	at Saints	P	2	2	100.0	49	2	2	100.0	0	8	L	28-31
12/30	Bengals					DID	NOT PLAY					W	16-13
2018 TO	TALS	15	13	20	65.0	50	43	48	89.6	0	82	9-6-1	

2017 GAME-BY-GAME REGULAR-SEASON STATISTICS (STEELERS)

				FIELD GOA	LS			EXT	RA POINTS				
DATE	OPPONENT		FGM	FGA	PCT	LG	XP	XPA	PCT	BLK	PTS	W/L	SCORE
09/10	at Browns	Р	0	0	0.0	0	3	3	100.0	0	3	W	21-18
09/17	Vikings	P	4	4	100.0	46	2	2	100.0	0	14	W	26-9
09/24	at Bears	Р	1	2	50.0	32	2	2	100.0	0	5	L	17-23+
10/01	at Ravens	P	2	3	66.7	49	2	2	100.0	0	8	W	26-9
10/08	Jaguars	P	3	3	100.0	34	0	0	0.0	0	9	L	9-30
10/15	at Chiefs	P	1	1	100.0	24	2	2	100.0	0	5	W	19-13
10/22	Bengals	P	5	5	100.0	49	2	2	100.0	0	17	W	29-14
10/29	at Lions	P	2	2	100.0	38	2	2	100.0	0	8	W	20-15
11/12	at Colts	P	2	3	66.7	41	0	1	0.0	1	6	W	20-17
11/16	Titans	P	4	4	100.0	50	4	4	100.0	0	16	W	40-17
11/26	Packers	P	1	1	100.0	53	2	3	66.7	0	5	W	31-28
12/04	at Bengals	Р	3	3	100.0	38	2	2	100.0	0	11	W	23-20
12/10	Ravens	Р	4	4	100.0	52	3	3	100.0	0	15	W	39-38
12/17	Patriots	P	1	1	100.0	51	3	3	100.0	0	6	L	24-27
12/25	at Texans	P	2	2	100.0	36	4	4	100.0	0	10	W	34-6
12/31	Browns	Р	0	0	0.0	0	4	4	100.0	0	4	W	28-24
2017 TO	TALS	16	35	38	92.1	53	37	39	94.9	1	142	13-3	

^{+ -} Overtime

				FIELD GOA	LS			EXT	RA POINTS				
DATE	OPPONENT		FGM	FGA	PCT	LG	XP	XPA	PCT	BLK	PTS	W/L	SCORE
09/12	at Redskins	Р	1	1	100.0	46	5	5	100.0	0	8	W	38-16
09/18	Bengals	P	1	1	100.0	49	3	3	100.0	0	6	W	24-16
09/25	at Eagles	P	1	2	50.0	40	0	0	0.0	0	3	L	3-34
10/02	Chiefs	P	0	0	0.0	0	5	5	100.0	0	5	W	43-14
10/09	Jets	P	1	1	100.0	47	4	4	100.0	0	7	W	31-13
10/16	at Dolphins	P	0	0	0.0	0	1	1	100.0	0	1	L	15-30
10/23	Patriots	P	3	5	60.0	46	1	1	100.0	0	10	L	16-27
11/06	at Ravens	P	0	0	0.0	0	2	2	100.0	0	2	L	14-21
11/13	Cowboys	P	2	3	66.7	39	0	0	0.0	0	6	L	30-35
11/20	at Browns	P	3	3	100.0	33	1	1	100.0	0	10	W	24-9
11/24	at Colts	P	0	0	0.0	0	4	4	100.0	0	4	W	28-7
12/04	Giants						INACTIVE					W	24-14
12/11	at Bills	P	2	2	100.0	39	3	3	100.0	0	9	W	27-20
12/18	at Bengals	P	6	6	100.0	49	0	0	0.0	0	18	W	24-20
12/25	Ravens	P	1	1	100.0	36	4	4	100.0	0	7	W	31-27
01/01	Browns	P	0	0	0.0	0	3	3	100.0	0	3	W	27-24+
2016 TO	TALS	15	21	25	84.0	49	36	36	100.0	0	99	11-5	

				FIELD GOA	LS			EXT	RA POINTS				
DATE	OPPONENT		FGM	FGA	PCT	LG	XP	XPA	PCT	BLK	PTS	W/L	SCORE
09/10	at Patriots					NOT	ON ROSTER					L	21-28
09/20	49ers					NOT	ON ROSTER					W	43-18
09/27	at Rams					NOT	ON ROSTER					W	12-6
10/01	Ravens					NOT	ON ROSTER					L	20-23+
10/12	at Chargers	P	1	1	100.0	47	3	3	100.0	0	6	W	24-20
10/18	Cardinals	P	4	4	100.0	51	1	1	100.0	0	13	W	25-13
10/25	at Chiefs	P	2	2	100.0	36	1	1	100.0	0	7	L	13-23
11/01	Bengals	P	1	1	100.0	32	1	1	100.0	0	4	L	10-16
11/08	Raiders	P	3	4	75.0	38	3	3	100.0	0	12	W	38-35
11/15	Browns	P	3	3	100.0	34	1	2	50.0	0	10	W	30-9
11/29	at Seahawks	P	3	3	100.0	44	1	1	100.0	0	10	L	30-39
12/06	Colts	P	3	4	75.0	51	4	4	100.0	0	13	W	45-10
12/13	at Bengals	P	4	4	100.0	47	3	3	100.0	0	15	W	33-20
12/20	Broncos	P	2	2	100.0	41	4	4	100.0	0	10	W	34-27
12/27	at Ravens	P	1	1	100.0	34	2	2	100.0	0	5	L	17-20
01/03	at Browns	Р	2	NOT ON ROSTER NOT ON ROSTER NOT ON ROSTER NOT ON ROSTER STORM STER STER STER STER STER STER STER STER									
2015 TO	TALS	12	29	32	90.6	51	26	27	96.3	0	113	10-6	

^{+ -} Overtime



111

HEIGHT: 6-4
WEIGHT: 220
BORN: October 12, 1996

COLLEGE: Notre Dame

BIRTHPLACE New Lenox, IL HOW ACQUIRED: W '22 (BAL) NFL EXPERIENCE: 5th year

PRO CAREER

MILES BOVKIN

- Has played in 56 career games (25 starts) with Baltimore (2019-21) and Pittsburgh (2022)
 Has caught 35 passes for 481 yards and seven TDs
- ◆ In his NFL debut, posted a five-yard TD on his first career reception in the 59-10 season-opening victory at Miami (9/8/19)
- ♦ Helped the Ravens set single-game franchise records in yards (643) and points (59)
- ♦ Made NFL debut in Week 1 of 2019 (at Miami)
- ♦ Made NFL starting debut in Week 1 of 2019 (at Miami)

2022 (STEELERS)

- ♦ Played primarily on special teams in 16 games, missing Week 12 at Indianapolis due to injury
- ★ Recorded 10 tackles (nine solo) on special teams and two receptions for 11 yards on offense
- ◆ Led the team in solo tackles and ranked third in total tackles on special teams

2021 (RAVENS)

- + Played primarily on special teams in eight games played
- * Recorded a career-high 144 snaps on special teams, while adding a six-yard reception on offense
- → Helped special teams unit rank No. 1 in Football Outsiders' DVOA rating

2020 (RAVENS)

- ♦ Played in all 16 regular-season games (13 starts)
- Registered a career-high 19 receptions for 266 receiving yards and four TDs for the NFL's seventh-best scoring offense (29.3 ppg) and fourth-best third-down offense (48.8%)
- Contributed as an integral blocker in the Ravens' top-ranked rushing attack (191.9 ypg), which produced the third-most yards (3,071) ever in a 16-game NFL season
- ★ Made his first-career postseason start in the 2013 Wild Card Playoff win at Tennessee (1/10/21)
- Helped block for an offense that totaled a postseason franchise-record 236 rushing yards and a 6.7 yards-per-carry mark
- ◆ Made a 43-yard TD reception for his career-high fourth scoring grab of the season in the 38-3 win at Cincinnati (1/3/21)
- Helped the Ravens convert on 11-of-17 (65%) third downs and register their fifth-consecutive victory to earn the franchise's third-straight playoff berth
- Made a leaping four-yard TD catch to put the Ravens up by nine in the 40-14 win vs. Jacksonville (12/20) marked his third TD of the season, matching his career high set as a rookie in 2019
- Secured a career-long 38-yard TD reception on Baltimore's first play following an ILB Patrick Queen interception vs. Dallas (12/8) marked the fifth
 receiving TD of his career and his second score this season
- ♦ Capped off a nine-play 75-yard drive with a six-yard TD reception to give Baltimore its first points vs. Pittsburgh (11/1)
- Caught two passes for 20 yards and one TD against the Steelers; also helped block for a Baltimore rushing attack that produced 265 rushing yards
 Caught a 15-yard throw from P Sam Koch on a fake punt in the 31-17 win at Washington (10/4); the fourth-down conversion eventually led to a
- ◆ Caught a 15-yard throw from P Sam Koch on a fake punt in the 31-17 win at Washington (10/4); the fourth-down conversion eventually led to a Ravens TD
- Collected a career-high four catches for 38 yards in the 33-16 win at Houston (9/20); also made key blocks in the run game, helping the rushing attack produce 230 yards

2019 (RAVENS)

- ♦ Played in 16 games (11 starts)
- + Finished with 13 catches for 198 yards and three TDs, helping the Ravens produce the NFL's No. 1 scoring offense (33.2 ppg)
- + Helped the Ravens set new single-season franchise records for total TDs (64), points (531), rushing yards (3,296) and total net yards (6,521)
- Caught a five-yard TD pass from QB Lamar Jackson, marking his third TD of the season, in the 42-21 win vs. N.Y. Jets (12/12)
- ◆ Caught two passes and led the Ravens in receiving yards (54) as part of the team's 480 yards of offense in the 45-6 win at L.A. Rams (11/25)
- Hauled in two receptions, including a 50-yarder that set up a K Justin Tucker FG, for a career-high 55 yards in the 30-16 win at Seattle (10/20)
- Posted a career-high three receptions for 32 yards, including a nine-yard TD, vs. Cleveland (9/29)
- ◆ In his NFL debut, posted a five-yard TD on his first-career-reception in the 59-10 win at Miami (9/8); Ravens set single-game franchise records in yards (643) and points (59)

TRANSACTIONS

- Signed a one-year contract with Pittsburgh on Apr. 24, 2023
- → Claimed off waivers by Pittsburgh on Apr. 19, 2022
- Waived by Baltimore on Apr. 18, 2022
- ◆ Signed a four-year contract with the Ravens on July 17, 2019
- Drafted by Baltimore in the third round (93rd overall) of the 2019 NFL Draft

COLLEGE

- Played in 37 games in three years at Notre Dame (2015-18)
- Registered 77 receptions for 1,206 yards (15.7 avg.) and 11 TDs
- Named Notre Dame Offensive Player of the Year after leading the team with 872 receiving yards and eight TDs on 59 catches as a senior in 2018
- ♦ Recorded at least one TD catch in six-straight games in 2018, the longest streak by an Irish WR since Will Fuller in 2014
- ↑ Named the 2018 Citrus Bowl MVP after snagging a game-winning 55-yard TD catch with one hand to help Notre Dame secure a 21-17, come-from-behind victory vs. LSU; secured first victory in a New Year's Day bowl since the 1994 Cotton Bowl against Texas A&M



in Baltimore (2019)

PERSONAL

- Prepped at Providence Catholic (New Lenox, IL), where he caught 65 passes for 1,035 yards (15.9 avg.) and 19 TDs as a senior, en route to the Illinois Class 7A state title
- Caught 51 passes as junior in 2013 for 730 yards and 13 TDs
- Named Illinois Player of the Year by Champaign News-Gazette and awarded first-team honors on Chicago Tribune and Champaign News-Gazette All-State teams and Chicago Sun-Times All-Area team (2014)
- Also played basketball, leading the Celtics to a Catholic League Championship and a regional title as a senior
- Graduated from the Mendoza College of Business with a degree in marketing
- Wore No. 81 in college in honor of Calvin Johnson, one of his favorite receivers, and his brother and teammate, George, who gave him the number in high school after an injury halted his football career

COMMUNITY SERVICE

- Participated in Crucial Catch PSA to encourage fans to get early detection cancer screenings (2020)
- Joined teammates to converse and play games (virtually) during the Ravens' A Purple Evening, the team's annual event dedicated to female fans (2020)
- Hosted virtual meet & greets with fans to raise money for the United Way's COVID-19 Relief Fund (2020)
- Attended the Ravens' annual Holiday Helpers event at Target to shop for gifts with Baltimore youth in need (2019)
- Supported teammates Willie Snead IV and former teammate Seth Roberts at their Turkey Giveaway at Zion Baptist Church for Baltimore City residents during Thanksgiving (2019)
- Supported children of service members at Fort Meade by participating in the Ravens' Salute to Service Military Kids Clinic (2019)
- Alongside teammates, participated in the St. John Baptist 5K Run, Walk and Roll/Walk for Bobbi Engram Foundation, hosted by tight ends coach Bobby Engram (2019)
- Signed autographs and played games at the Ravens' A Purple Evening, the team's annual event dedicated to female fans (2019)
- Participated as a celebrity bowler in Anthony Levine Sr.'s Celebrity Bowling Night to benefit his 4every1 Foundation (2019)
- Participated in the organization-wide day of service, Caw to Action a celebration of the NFL's Huddle for 100 initiative (2019)
- Participated in Anthony Levine Sr.'s 10th Annual Home Run Derby & Softball Game with Ravens teammates (2019) Participated in the Ravens' Signature Project with M&T Bank to renovate the facility and visit with children at the Webster Kendrick Boys & Girls Club

			REGULAR SEASON CO	MPARISON: RE	CEIVING - INDIAN	IAPOLIS COLTS			
DATE OPP	W/L	GP/GS	REC	YDS.	AVG.	TD	LG	TGTS	YAC
11/8/20 BLT @ IND	W	S	1	11	11.0	0	11	1	7
10/11/21 BLT vs. IND	W	P	0	0	0	0	0	0	0
TOTALS	2/0	2/1	1	11	11.0	0	11	1	7

			MILES I	BOYKIN'S I	NFL REGULA	IR SEASON I	RUSHING/	RECEIVIN	G STATISTIC	:S			
					REC	EIVING				RU:	SHING		
DATE	TEAM	GP	GS	NO.	YDS.	AVG.	LG	TD	NO.	YDS.	AVG.	LG	TD
2019	Ravens	16	11	13	198	15.2	50	3	0	0	0.0	0	0
2020	Ravens	16	13	19	266	14.0	43t	4	0	0	0.0	0	0
2021	Ravens	8	0	1	6	6.0	6	0	0	0	0.0	0	0
2022	Steelers	16	1	2	11	5.5	11	0	0	0	0.0	0	0
2023	Steelers	13	0	2	11	5.5	6	0	0	0	0.0	0	0
NFL TO	TALS	69	25	37	492	13.3	50	7	0	0	0.0	0	0

			MILI	S BOYKIN'	S NFL POST	SEASON RU	SHING/RE	CEIVING	STATISTICS				
					REC	EIVING				RU	SHING		
DATE	TEAM	GP	GS	NO.	YDS.	AVG.	LG	TD	NO.	YDS.	AVG.	LG	TD
2019	Ravens	1	0	3	26	8.7	13	0	0	0	0.0	0	0
2020	Ravens	2	2	3	20	6.7	11	0	0	0	0.0	0	0
NFL TO	TALS	3	2	6	46	7.7	13	0	0	0	0.0	0	0

			MILES I	BOYKIN'S NF	L REGULAI	R SEASON	RETURN STA	ATISTICS				
			KICKOFF	RETURNS					PUNT RETUR	RNS		
DATE	TEAM	RET.	YDS.	AVG.	LG	TD	NO.	FC	YDS.	AVG.	LG	TD
2019	Ravens	0	0	0.0	0	0	0	0	0	0.0	0	0
2020	Ravens	0	0	0.0	0	0	0	0	0	0.0	0	0
2021	Ravens	0	0	0.0	0	0	0	0	0	0.0	0	0
2022	Steelers	0	0	0.0	0	0	0	0	0	0.0	0	0
2023	Steelers	0	0	0.0	0	0	0	0	0	0.0	0	0
NFL TO	TALS	0	0	0.0	0	0	0	0	0	0.0	0	0

			MILE	S BOYKIN'S	NFL POSTS	EASON RE	TURN STATI	STICS				
			KICKOFF	RETURNS					PUNT RETUR	RNS		
DATE	TEAM	RET.	YDS.	AVG.	LG	TD	NO.	FC	YDS.	AVG.	LG	TD
2019	Ravens	0	0	0.0	0	0	0	0	0	0.0	0	0
2020	Ravens	0	0	0.0	0	0	0	0	0	0.0	0	0
NFL TO	TALS	0	0	0.0	0	0	0	0	0	0.0	0	0

SINGLE-GAME HIGHS: RECEIVING

Receptions 4 at Houston Texans, Sep 20, 2020 3 vs. Cleveland Browns, Sep 13, 2020

...1 more at 3.

Receiving Yards 55 at Seattle Seahawks, Oct 20, 2019

54 at Los Angeles Rams, Nov 25, 2019 Receiving Average 12.3 vs. Cleveland Browns, Sep 13, 2020 10.7 vs. Cleveland Browns, Sen 29, 2019 Longest Receptions 50 at Seattle Seahawks, Oct 20, 2019

43t at Cincinnati Bengals, Jan 03, 2021

Receiving TDs 1 at Cincinnati Bengals, Jan 03, 2021 1 vs. Jacksonville Jaguars, Dec 20, 2020

...5 more at 1.

All-Purpose Yards

Most TDs

55 at Seattle Seahawks, Oct 20, 2019 54 at Los Angeles Rams, Nov 25, 2019 Special Teams Tackles 2 vs. New England Patriots, Sep 18, 2022

2 at Cincinnati Bengals, Sep 11, 2022 1 at Cincinnati Bengals, Jan 03, 2021 1 vs. Jacksonville Jaguars, Dec 20, 2020

5 more at 1

Miscellaneous Tackles 1 at Washington Football Team, Oct 04, 2020

SINGLE-GAME HIGHS - POSTSEASON: RECEIVING

Receptions 3 at Buffalo Bills, Jan 16, 2021

Receiving Yards

3 vs. Tennessee Titans, Jan 11, 2020 26 vs. Tennessee Titans, Jan 11, 2020 20 at Buffalo Bills, Jan 16, 2021 Receiving Average 8.7 vs. Tennessee Titans, Jan 11, 2020

6.7 at Buffalo Bills, Jan 16, 2021

Longest Receptions 13 vs. Tennessee Titans, Jan 11, 2020

11 at Buffalo Bills, Jan 16, 2021 9 vs. Tennessee Titans, Jan 11, 2020 5 at Buffalo Bills, Jan 16, 2021 4 at Buffalo Bills, Jan 16, 2021

...1 more at 4. All-Purpose Yards 26 vs. Tennessee Titans, Jan 11, 2020

20 at Buffalo Bills, Jan 16, 2021 Miscellaneous Tackles 1 at Tennessee Titans, Jan 10, 2021 1 vs. Tennessee Titans, Jan 11, 2020

2023 GAME-BY-GAME REGULAR-SEASON STATISTICS (STEELERS)

				REC	EIVING				RUS	HING				
DATE	OPPONENT	P/S	NO.	YDS.	AVG.	LG	TD	NO.	YDS.	AVG.	LG	TD	W/L	SCORE
09/10	49ers	Р	0	0	0.0	0	0	0	0	0.0	0	0	L	7-30
09/18	Browns	P	1	5	5.0	5	0	0	0	0.0	0	0	W	26-22
09/24	at Raiders	P	0	0	0.0	0	0	0	0	0.0	0	0	W	23-18
10/01	at Texans	P	0	0	0.0	0	0	0	0	0.0	0	0	L	6-30
10/08	Ravens	P	0	0	0.0	0	0	0	0	0.0	0	0	W	17-10
10/22	at Rams	P	0	0	0.0	0	0	0	0	0.0	0	0	W	24-17
10/29	Jaguars	P	0	0	0.0	0	0	0	0	0.0	0	0	L	10-20
11/02	Titans	P	1	6	6.0	6	0	0	0	0.0	0	0	W	20-16
11/12	Packers	P	0	0	0.0	0	0	0	0	0.0	0	0	W	23-19
11/19	at Browns	P	0	0	0.0	0	0	0	0	0.0	0	0	L	10-13
11/26	at Bengals	P	0	0	0.0	0	0	0	0	0.0	0	0	W	16-10
12/03	Cardinals	P	0	0	0.0	0	0	0	0	0.0	0	0	L	10-24
12/07	Patriots	P	0	0	0.0	0	0	0	0	0.0	0	0	L	18-21
2023 TO	TALS	13-0	2	11	5.5	6	0	0	0	0.0	0	0	7-6	

2022 GAME-BY-GAME REGULAR-SEASON STATISTICS (STEELERS)

				REC	EIVING				RU:	SHING				
DATE	OPPONENT	P/S	NO.	YDS.	AVG.	LG	TD	NO.	YDS.	AVG.	LG	TD	W/L	SCORE
09/11	at Bengals	P	0	0	0.0	0	0	0	0	0.0	0	0	W	23-20+
09/18	Patriots	Р	0	0	0.0	0	0	0	0	0.0	0	0	L	14-17
09/22	at Browns	P	0	0	0.0	0	0	0	0	0.0	0	0	L	17-29
10/02	Jets	Р	0	0	0.0	0	0	0	0	0.0	0	0	L	20-24
10/09	at Bills	P	1	11	11.0	11	0	0	0	0.0	0	0	L	3-38
10/16	Buccaneers	P	0	0	0.0	0	0	0	0	0.0	0	0	W	20-18
10/23	at Dolphins	Р	0	0	0.0	0	0	0	0	0.0	0	0	L	10-16
10/30	at Eagles	P	0	0	0.0	0	0	0	0	0.0	0	0	L	13-35
11/13	Saints	P	0	0	0.0	0	0	0	0	0.0	0	0	W	20-10
11/20	Bengals	Р	0	0	0.0	0	0	0	0	0.0	0	0	L	30-37
11/28	at Colts					10	N INACTIVI	E LIST					W	24-17
12/04	at Falcons	P	0	0	0.0	0	0	0	0	0.0	0	0	W	19-16
12/11	Ravens	Р	0	0	0.0	0	0	0	0	0.0	0	0	L	14-16
12/18	at Panthers	P	1	0	0.0	0	0	0	0	0.0	0	0	W	24-16
12/24	Raiders	S	0	0	0.0	0	0	0	0	0.0	0	0	W	13-10
01/01	at Ravens	Р	0	0	0.0	0	0	0	0	0.0	0	0	W	16-13
01/08	Browns	P	0	0	0.0	0	0	0	0	0.0	0	0	W	28-14
2022 TO	TALS	16-1	2	11	5.5	11	0	0	0	0.0	0	0	9-8	

+ - Overtime

2021 GAME-BY-GAME REGULAR-SEASON STATISTICS (RAVENS)

				REC	EIVING				RUS	HING				
DATE	OPPONENT	P/S	NO.	YDS.	AVG.	LG	TD	NO.	YDS.	AVG.	LG	TD	W/L	SCORE
09/13	at Raiders					IN	JURED RES	ERVE					L	27-33+
09/19	Chiefs					IN	JURED RES	ERVE					W	36-35
09/26	at Lions					IN	JURED RES	ERVE					W	19-17
10/03	at Broncos				INJUR	ED RESER	VE - DESIGN	NATED FOR	RETURN				W	23-7
10/11	Colts	P	0	0	0.0	0	0	0	0	0.0	0	0	W	31-25+
10/17	Chargers	P	1	6	6.0	6	0	0	0	0.0	0	0	W	34-6
10/24	Bengals	P	0	0	0.0	0	0	0	0	0.0	0	0	L	17-41
11/07	Vikings	P	0	0	0.0	0	0	0	0	0.0	0	0	W	34-31+
11/11	at Dolphins	P	0	0	0.0	0	0	0	0	0.0	0	0	L	10-22
11/21	at Bears					0	N INACTIVE	LIST					W	16-13
11/28	Browns					0	N INACTIVE	LIST					W	16-10
12/05	at Steelers					0	N INACTIVE	LIST					L	19-20
12/12	at Browns					0	N INACTIVE	LIST					L	22-24
12/19	Packers	P	0	0	0.0	0	0	0	0	0.0	0	0	L	30-31
12/26	at Bengals	P	0	0	0.0	0	0	0	0	0.0	0	0	L	21-41
01/02	Rams					0	N INACTIVE	LIST					L	19-20
01/09	Steelers	P	0	0	0.0	0	0	0	0	0.0	0	0	L	13-16+
2021 TC	TALS	8-0	1	6	6.0	6	0	0	0	0.0	0	0	8-9	
+ - Overtir	ne						,							

2020 GAME-BY-GAME REGULAR-SEASON STATISTICS (RAVENS)

			_						(
				REC	EIVING				RUS	SHING				
DATE	OPPONENT	P/S	NO.	YDS.	AVG.	LG	TD	NO.	YDS.	AVG.	LG	TD	W/L	SCORE
09/13	Browns	S	3	37	12.3	25	0	0	0	0.0	0	0	W	38-6
09/20	at Texans	S	4	38	9.5	14	0	0	0	0.0	0	0	W	33-16
09/28	Chiefs	P	1	8	8.0	8	0	0	0	0.0	0	0	L	20-34
10/04	at Football Team	S	2	28	14.0	15	0	0	0	0.0	0	0	W	31-17
10/11	Bengals	P	0	0	0.0	0	0	0	0	0.0	0	0	W	27-3
10/18	at Eagles	S	1	11	11.0	11	0	0	0	0.0	0	0	W	30-28
11/01	Steelers	S	2	20	10.0	14	1	0	0	0.0	0	0	L	24-28
11/08	at Colts	S	1	11	11.0	11	0	0	0	0.0	0	0	W	24-10
11/15	at Patriots	S	0	0	0.0	0	0	0	0	0.0	0	0	L	17-23
11/22	Titans	P	0	0	0.0	0	0	0	0	0.0	0	0	L	24-30+
12/02	at Steelers	S	0	0	0.0	0	0	0	0	0.0	0	0	L	14-19
12/08	Cowboys	S	1	38	38.0	38t	1	0	0	0.0	0	0	W	34-17
12/14	at Browns	S	1	15	15.0	15	0	0	0	0.0	0	0	W	47-42
12/20	Jaguars	S	1	4	4.0	4t	1	0	0	0.0	0	0	W	40-14
12/27	Giants	S	1	13	13.0	13	0	0	0	0.0	0	0	W	27-13
01/03	at Bengals	S	1	43	43.0	43t	1	0	0	0.0	0	0	W	38-3
2020 TO	TALS	16-13	19	266	14.0	43T	4	0	0	0.0	0	0	11-5	

^{+ -} Overtime

2019 GAME-BY-GAME REGULAR-SEASON STATISTICS (RAVENS)

				REC	EIVING				RU:	SHING				
DATE	OPPONENT	P/S	NO.	YDS.	AVG.	LG	TD	NO.	YDS.	AVG.	LG	TD	W/L	SCORE
09/08	at Dolphins	S	1	5	5.0	5t	1	0	0	0.0	0	0	W	59-10
09/15	Cardinals	S	1	11	11.0	11	0	0	0	0.0	0	0	W	23-17
09/22	at Chiefs	S	0	0	0.0	0	0	0	0	0.0	0	0	L	28-33
09/29	Browns	S	3	32	10.7	18	1	0	0	0.0	0	0	L	25-40
10/06	at Steelers	S	0	0	0.0	0	0	0	0	0.0	0	0	W	26-23+
10/13	Bengals	S	2	28	14.0	18	0	0	0	0.0	0	0	W	23-17
10/20	at Seahawks	P	2	55	27.5	50	0	0	0	0.0	0	0	W	30-16
11/03	Patriots	S	0	0	0.0	0	0	0	0	0.0	0	0	W	37-20
11/10	at Bengals	Р	0	0	0.0	0	0	0	0	0.0	0	0	W	49-13
11/17	Texans	S	0	0	0.0	0	0	0	0	0.0	0	0	W	41-7
11/25	at Rams	S	2	54	27.0	39	0	0	0	0.0	0	0	W	45-6
12/01	49ers	Р	0	0	0.0	0	0	0	0	0.0	0	0	W	20-17
12/08	at Bills	S	0	0	0.0	0	0	0	0	0.0	0	0	W	24-17
12/12	Jets	Р	1	5	5.0	5t	1	0	0	0.0	0	0	W	42-21
12/22	at Browns	Р	1	8	8.0	8	0	0	0	0.0	0	0	W	31-15
12/29	Steelers	S	0	0	0.0	0	0	0	0	0.0	0	0	W	28-10
2019 TO	TALS	16-11	13	198	15.2	50	3	0	0	0.0	0	0	14-2	

^{+ -} Overtime



OFFENSIVE LINEMAN MASON COLE

RIRTHPLACE Tarnon Sorings FL HOW ACQUIRED: FA '22 NFL EXPERIENCE: 6th year

PRO CAREER

- Has played in 77 games (56 starts) over his five-year NFL career (Arizona, 2018-20; Minnesota, 2021; Pittsburgh, 2022)
- Started 32 of 46 career games with Cardinals
- Played in 30 games (16 starts) over the 2019-20 seasons, including two starts at left guard in 2019 and 14 starts at center in 2020

HEIGHT: 6-5

WEIGHT: 298

RORN: March 28 1996

COLLEGE: Michigan

- One of just six rookie offensive lineman to start all 16 games in 2018, joining Will Hernandez (N.Y. Giants), Mike McGlinchey (San Francisco), Kolton Miller (Oakland), Quenton Nelson (Indianapolis) and Frank Ragnow (Detroit)
- Became just the fourth rookie in Cardinals history to start all 16 games along the offensive line, joining Bobbie Massie (2012), Alex Stepanovich (2004) and Leonard Davis (2001)
- Made NFL debut in Week 1 of 2018 (vs. Washington)
- Made NFL starting debut in Week 1 of 2018 (vs. Washington)

2022 (STEELERS)

- Started all 17 regular-season games at center
- Recipient of the Pro Football Writers' "The Chief Award," which was established in honor of the Steelers' founder, Arthur J. Rooney, Sr., and is presented annually to the Steeler that best exemplifies the spirit of cooperation with the media
- Blocked for RB Najee Harris to run for 1,000-plus yards on the season, including a season-high 111 yards in Week 17 at Baltimore
- Saw signficant improvement after the Bye Week, blocking for an average of 147 rushing yards per game and allowing the team to be held under 100 yards on the ground just once in Weeks 10 through 18
- Part of an offensive line that did not allow a sack in two games and just one sack in four games
- Was not assessed a penalty all season, having the only one called against him in Week 13 at Atlanta declined
- Played in all but 46 of 1,160 offensive snaps

2021 (VIKINGS)

- Played in 14 regular-season games (seven starts), including starts at center (four) and right guard (three)
- Started at right guard at Detroit (Week 13), vs. Pittsburgh (Week 14) and at Chicago (Week 15)
- Started at center at Baltimore (Week 9), at L.A. Chargers (Week 10), vs. Green Bay (Week 11) and at San Francisco (Week 12)
- Blocked for Pro Bowl RB Dalvin Cook
- Cook was selected to his third consecutive Pro Bowl and led the NFC in rushing yards with 1,159
- Cook set the franchise record for rushing yards in the first half with 153, breaking Adrian Peterson's record of 143 set at Seattle on Nov. 4, 2012, in Week 14 vs. Pittsburgh
- Cook ultimately ran for 205 yards against the Steelers (only 200-yard rusher in the NFL in 2021)

2020 (CARDINALS)

- Played in 14 regular-season games (all starts) at center for the NFL's sixth-ranked offense and seventh-ranked rushing attack, helping Arizona gain the third-most total net yards (6,153) and score the fifth-most points (410) in franchise history
- Part of an offensive line that protected Kyler Murray, who completed 27-of-37 passes for 380 yards, and led three different Cardinals into the end zone on the ground (Kenyan Drake, Chase Edmonds and Murray) at N.Y. Jets on Oct. 11
- Played every offensive snap for a unit that scored a season-high 38 points and gained 438 total yards, including a season-high 261 on the ground on Monday Night Football at Dallas (10/19)
- Protected for Murray who completed 27 passes for a career-high 406 yards and three TDs while taking just one sack on 36 dropbacks vs. Philadelphia on Dec. 20 (also helped the Cardinals gain a season-high 526 total net yards)

2019 (CARDINALS)

- Played in all 16 regular-season games (two starts at left guard) for the NFL's 10th-ranked rushing offense (1,990 yards) that averaged a singleseason franchise-record 5.03 yards per carry (second in the NFL)
- Started for a unit that gained 153 rushing yards (the second most allowed by the 49ers) on 23 carries (6.7-yard avg.) vs. San Francisco on Oct. 31
- Started and protected QB Kyler Murray, who threw for 324 yards and three TDs on 27-of-44 passing at Tampa Bay on Nov. 10
- Part of an offense that gained 412 total net yards and 253 rushing yards at Seattle on Dec. 22, marking the first time since 1982 the Cardinals rushed for 200+ yards in consecutive games

2018 (CARDINALS)

- Started all 16 regular-season games at center, becoming the fourth rookie in franchise history, and the first since Bobby Massie in 2012, to start every game on the offensive line
- Only the fourth rookie lineman to start every game for the Cardinals in team history
- Mainstay of an offensive line that featured 10 different starting combinations
- Only Cardinal to play every offensive snap throughout the season and joined Korey Cunningham and Colby Gossett as the first rookie trio since 1978 to start at left tackle, left guard and center (excluding the 1987 strike season)

TRANSACTIONS

- Signed a three-year contract with Pittsburgh on March 14, 2022
- Traded to Minnesota from Arizona for a 2021 sixth-round pick (#223 Tay Gowan)
- Signed a four-year contract with the Cardinals on May 31, 2018
- Drafted by Arizona in the third round (97th overall) of the 2018 NFL Draft

PITTSBURGH STEELERS

COLLEGE

- In four seasons at Michigan (2014-17), started all 51 games setting a school record for an offensive lineman and tying the overall record for a Wolverine player
- Started 25 consecutive games at left tackle for the Wolverines before switching to center in 2016
- Started all 13 games at center in 2016 before switching back to left tackle for his senior season
- ◆ Earned All-Big Ten honors at both left tackle and center and was also on the Outland Trophy watch list at both positions
- As a senior in 2017, started all 13 games at left tackle, running his streak of consecutive starts to 51 in a row
- ◆ All-Big Ten honoree (second team, coaches and media) and All-Big Ten selection by the Associated Press (second team offense)
- ★ Tied Jon Jansen for most consecutive starts for a Michigan offensive lineman against Ohio State as a senior (50 consecutive) and broke that record the following game in the Outback Bowl against South Carolina (1/1/18)
- As a junior in 2016, switched to center and started all 13 games after starting at left tackle in each of his first two seasons with the Wolverines
- ♦ Named All-Big Ten second team by the conference coaches and media
- ♦ Started all 13 games at left tackle as a sophomore in 2015, earning his second letter
- Helped the offense rank in the top 25 in five offensive categories, including seventh in red zone scoring efficiency (92.9 percent scoring rate)
- As a true freshman in 2014, started all 12 games at left tackle
- Made his collegiate debut against Appalachian State and started at left tackle, becoming the first true freshman in Michigan history to start a season opener on the offensive line

PERSONAL

- ♦ Started 53 consecutive games in four years at East Lake (Tarpon Springs, FL) High School
- ◆ Played in the 2014 U.S. Army All-American Bowl
- ♦ Named to the USA TODAY Sports Preseason High School All-American Team as a senior in 2013
- ♦ One of the nation's top lineman recruits, received 22 scholarship offers which included Alabama, Clemson, Florida, Ohio State and USC
- Named first-team all-state and all-area as a junior in 2012
- Graduated with a degree from the College of Literature, Science and the Arts at Michigan
- → Married his wife, Madison, in Florida during the 2020 offseason

				MASON COLE'S NFL REGULAR SEASON STATISTICS
DATE	TEAM	GP	GS	
2018	Cardinals	16	16	
2019	Cardinals	16	2	
2020	Cardinals	14	14	
2021	Vikings	14	7	
2022	Steelers	17	17	
2023	Steelers	13	13	
NFL TO	TALS	90	69	

\TE	OPPONENT	P/S	W/L	ı
9/10	49ers	S	L	Ī
9/18	Browns	S	W	
09/24	at Raiders	S	W	ı
10/01	at Texans	S	L	l
10/08	Ravens	S	W	ı
10/22	at Rams	S	w	ı
10/29	Jaguars	S	L	ı
11/02	Titans	S	w	ı
11/12	Packers	S	W	l
11/19	at Browns	S	L	ı
11/26	at Bengals	S	w	ı
12/03	Cardinals	S	L	ı
12/07	Patriots	S	L	ı
2023 TO	TALS	13-13	7-6	r



HEIGHT: 6-5 WEIGHT: 280 **BORN:** January 11, 1998 **COLLEGE:** Montana OFFENSIVE TACKLE

BIRTHPLACE Butte MT HOW ACQUIRED: FA '23 NFL EXPERIENCE: 1st year

PRO CAREER

♦ Has yet to make NFL debut

TRANSACTIONS

- Signed a one-year contract with Pittsburgh on May 18, 2023
- Released by Tampa Bay on May 15, 2023
- Signed a Reserve/Future contract with the Buccaneers on Jan. 17, 2023
- Signed to the Tampa Bay practice squad on Dec. 27, 2022
- Signed to the Buccaneers practice squad on Aug. 31, 2022
- Released by Tampa Bay on Aug. 30, 2022
- Signed as an undrafted free agent with the Buccaneers on May 13, 2022

COLLEGE

- Appeared in 27 games for Montana (2018-21), making 23 starts, after successfully transitioning from quarterback to offensive lineman
- Earned fourth-team All-Big Sky honors from Phil Steele, starting all 11 games in which he played during his redshirt senior season in 2021
- In 2020, the Big Sky Conference suspended the fall football season due to the COVID-19 pandemic
- Played in both of Montana's games played during the Spring of 2021
- Played in 13 games in 2019 at right tackle, starting 11, and earning a scholarship after previously joining the team as a walk-on
- Transferred to the University of Montana in 2018 and spent his redshirt sophomore year making the transition from quarterback to offensive line
- Spent his first two collegiate seasons as a quarterback at Montana State University-Northern, completing 11-of-18 passes for 181 yards and two TDs and rushing 43 times for 177 yards and three TDs

PERSONAL

- Attended Butte High School (Butte, Montana)
- Played quarterback at Butte High School, throwing for 3,124 yards and 30 TDs as a junior, while earning Class AA offensive MVP honors after leading his team to a state title
- Graduated with a degree in public administration from Montana

				DY	LAN	ı co	OK'S	NFL	REGI	JLAR :	SEASO	N DE	FENS	IVE S	STATI	STIC	S										
							T/	CKLE	S				NTER	CEPT	IONS			0. F	UMB				ST			MIS	C
DATE	TEAM	GP	GS	TK	S	Α	TFL	YDS	SK	YDS	QBH	NO	YDS	LG	TD	PD	FF	FR	TD	YDS	TK	S	Α	FF	FR	S	Α
2022	Buccaneers	0	0	0	0	0	0	0	0.0	0.0	0	0	0	0	0	0	0	0	0	0	0	0	0	0	0	0	0
2023	Steelers	0	0	0	0	0	0	0	0.0	0.0	0	0	0	0	0	0	0	0	0	0	0	0	0	0	0	0	0
NFL TO	TALS	0	0	0	0	0	0	0	0.0	0.0	0	0	0	0	0	0	0	0	0	0	0	0	0	0	0	0	0

					DYL	LAN	C00	K'S N	FL P(OSTSE	ASON	DEFE	NSIV	E STA	TIST	ICS											
							T.	ACKLE	S				NTER	CEPTI	IONS			0. F	UMB				ST			MIS	SC
DATE	TEAM	GP	GS	TK	S	Α	TFL	YDS	SK	YDS	QBH	NO	YDS	LG	TD	PD	FF	FR	TD	YDS	TK	S	Α	FF	FR	S	Α
2022	Buccaneers	0	0	0	0	0	0	0	0.0	0.0	0	0	0	0	0	0	0	0	0	0	0	0	0	0	0	0	0
NFL TO	TALS	0	0	0	0	0	0	0	0.0	0.0	0	0	0	0	0	0	0	0	0	0	0	0	0	0	0	0	0

				DYLAN COOK'S NFL REGULAR SEASON STATISTICS
DATE	TEAM	GP	GS	
2022	Buccaneers	0	0	
2023	Steelers	0	0	
NFL TO	TALS	0	0	

				DYLAN COOK'S NFL POSTSEASON STATISTICS
DATE	TEAM	GP	GS	
2022	Buccaneers	0	0	
NFL TO	TALS	0	0	

																			-								
						TA	CKLE	S			- 1	ITERC	EPTIC	INS		0	. FUN	IB .			\$ 1			MI	SC		
DATE	OPPONENT	P/S	TK	S	Α	SK	YDS	TFL	YDS	QBH	NO	YDS	LG	TD F	D	FF I	R T	D YD	S 1	K	S A	FF	FR	S	Α	W/L	SCORE
09/10	49ers											ONI	NACT	IVE LI	ST											L	7-30
09/18	Browns											ONI	NACT	VE L	ST											W	26-22
09/24	at Raiders											ONI	NACT	IVE LI	ST											W	23-18
10/01	at Texans										DID	NOT I	PLAY (NON-	INJU	JRY)										L	6-30
10/08	Ravens										DID	NOT I	PLAY (NON-	INJU	JRY)										W	17-10
10/22	at Rams											ONI	NACT	IVE LI	ST											W	24-17
10/29	Jaguars											ONI	NACT	IVE LI	ST											L	10-20
11/02	Titans												INACT	IVE												W	20-16
11/12	Packers											ONI	NACT	IVE LI	ST											W	23-19
11/19	at Browns											ONI	NACT	IVE LI	ST											L	10-13
11/26	at Bengals											ONI	NACT	IVE LI	ST											W	16-10
12/03	Cardinals											ONI	NACT	IVE L	ST											L	10-24
12/07	Patriots												INAC1	IVE												L	18-21
2023 TO	TALS		0	0	0	0.0	0.0	0	0	0	0	0	0	0	0	0	0	0	0	0	0 0	0	0	0	0	7-6	

2022 GAME-BY-GAME REGULAR-SEASON STATISTICS (BUCCANEERS)

SCORE
19-3
18-20
3-21
22-27
16-13
21-16
17-23+
17-16
7-35
23-34
19-16+
30-24
17-30
7

2022 GAME-BY-GAME POSTSEASON STATISTICS (BUCCANEERS)

							ACKLE				ll ll	ITERC	EPTI	ONS			0. F	UMB				ST			MIS	C		
DATE	OPPONENT	P/S	TK	S	Α	SK	YDS	TFL	YDS	QBH	NO	YDS	LG	TD	PD	FF	FR	TD	YDS	TK	S	Α	FF	FR	S	Α	W/L	SCORE
01/16	Cowboys											PRA	CTIC	E SQI	UAD												L	14-31
2022 TO	TALS		0	0	0	0.0	0.0	0	0	0	0	0	0	0	0	0	0	0	0	0	0	0	0	0	0	0	0-1	

DATE	OPPONENT	P/S		W/L	SCORE
09/10	49ers	.,0	ON INACTIVE LIST	1	7-30
09/18	Browns		ON INACTIVE LIST	l w	26-22
09/24	at Raiders		ON INACTIVE LIST	l w	23-18
10/01	at Texans		DID NOT PLAY (NON-INJURY)	l ;;	6-30
10/08	Ravens		DID NOT PLAY (NON-INJURY)	l w	17-10
10/22	at Rams		ON INACTIVE LIST	l w	24-17
10/29	Jaguars		ON INACTIVE LIST	l ï	10-20
11/02	Titans		INACTIVE	Īw	20-16
11/12	Packers		ON INACTIVE LIST	w	23-19
11/19	at Browns		ON INACTIVE LIST	l ï	10-13
11/26	at Bengals		ON INACTIVE LIST	Īw	16-10
12/03	Cardinals		ON INACTIVE LIST	Ιï	10-24
12/07	Patriots		INACTIVE	Ιī	18-21
2023 TC		0-0	IIIIOTTE	7-6	1021



ZG.

BIRTHPLACE Warren, OH HOW ACQUIRED: FA '22

PRO CAREER

♦ Has played in 71 games (65 starts) over his five-year NFL career (Chicago 2018-21; Pittsburgh 2022)

JAMES DANIELS

- + Has registered 40 starts at left guard, 17 at right guard and eight at center
- Named to the 2018 ESPN.com All-Rookie team
- Made NFL debut in Week 1 of 2018 (at Green Bay)
- Made NFL starting debut in Week 8 of 2018 (vs. N.Y. Jets)

2022 (STEELERS)

- ♦ Started all 17 regular-season games at right guard
- ◆ Did not allow a sack all season, according to Pro Football Focus
- ♦ Blocked for RB Najee Harris to run for 1,000-plus yards on the season, including a season-high 111 yards in Week 17 at Baltimore

HEIGHT: 6-4

WEIGHT: 327

BORN: September 13, 1997

- ◆ Saw signficant improvement after the Bye Week, blocking for an average of 147 rushing yards per game and allowing the team to be held under 100 yards on the ground just once in Weeks 10 through 18
- ♦ Part of an offensive line that did not allow a sack in two games and just one sack in four games
- + Played all 1,160 offensive snaps

2021 (BEARS)

- ◆ Started at right guard in all 17 regular-season games
- → Helped pave the way for Chicago to rush for 188 yards and three rushing TDs in the Week 4 win over the Lions
- ♦ Blocked for a Bears' running game that amassed 176 yards on the ground in Week 8 vs. San Francisco

2020 (BEARS)

- + Started the first five games of the season at left guard; suffered a season-ending pectoral injury in Week 5 vs. Tampa Bay
- → Helped the Bears rush for 149 yards in the Week 1 win at Detroit

2019 (BEARS)

- ◆ Started all 16 regular-season games (eight at center, eight at left guard)
- Switched from center to left guard in Week 10 vs. Detroit

2018 (BEARS)

- ◆ Appeared in all 16 regular-season games (10 starts at left guard)
- ★ Made his first career start at left guard in Week 8 in a win over the N.Y. Jets
- ◆ Part of an offensive line that allowed just 33 sacks, tied for the third fewest in the NFC
- ◆ Started the Wild Card playoff game vs. Philadelphia (1/6/19)

TRANSACTIONS

- Signed a three-year contract with Pittsburgh on March 15, 2022
- ◆ Signed a four-year contract with Chicago on May 10, 2018
- Drafted by the Bears in the second round (39th overall) of the 2018 NFL Draft

COLLEGE

- Played in 37 games over three seasons at lowa
- ♦ 2017 Academic All-Big Ten and Honorable Mention All-Big Ten by league coaches and media

PERSONAL

- Played football at Warren G. Harding High School in Warren, Ohio
- Earned all-state honorable mention honors as a junior and senior
- First-team All-Northeast Ohio as a junior and senior, along with first team all-conference and all-county
- Three-year football letterman as offensive and defensive lineman
- ◆ Also lettered in track, tossing shot put and discus
- Father, LeShun Sr., played at Ohio State and for the Minnesota Vikings in 1997
- Older brother, LeShun Jr., spent time with three NFL teams
- Married his wife, Erin, during the 2023 offseason

				JAMES DANIELS' NFL REGULAR SEASON STATISTICS
DATE	TEAM	GP	GS	
2018	Bears	16	10	
2019	Bears	16	16	
2020	Bears	5	5	
2021	Bears	17	17	
2022	Steelers	17	17	
2023	Steelers	11	11	
NFL TO	TALS	82	76	

				JAMES DANIELS' NFL POSTSEASON STATISTICS
DATE	TEAM	GP	GS	
2018 2020	Bears	1	1	
2020	Bears	0	0	
NFL TO	TALS	1	1	

DATE	OPPONENT	P/S		W/L	SCORE
09/10	49ers	S		L	7-30
09/18	Browns	S		W	26-22
09/24	at Raiders	S		w	23-18
10/01	at Texans		ON INACTIVE LIST	L	6-30
10/08	Ravens		ON INACTIVE LIST	w	17-10
10/22	at Rams	S		w	24-17
10/29	Jaguars	S		L	10-20
11/02	Titans	S		w	20-16
11/12	Packers	S		w	23-19
11/19	at Browns	S		L	10-13
11/26	at Bengals	S		w	16-10
12/03	Cardinals	S		L	10-24
12/07	Patriots	S		L	18-21
2023 TO	TALS	11-11		7-6	



HEIGHT: 6-1 WEIGHT: 207 BORN: November 17, 1996 COLLEGE: Alahama

HOW ACQUIRED: TR'19 (MIA) NFL EXPERIENCE: 6th year

BIRTHPLACE Old Bridge N.I.

INKAH FITZPATRICK



PRO CAREER

- Three-time Pro Bowler (2019, 2020, 2022)
- Three-time Associated Press First Team All-Pro (2019, 2020, 2022)
- Has played in 79 games (74 starts) over his five-year NFL career (Dolphins 2018-19; Steelers 2018-22)
- Has registered 443 tackles (292 solo), 47 passes defensed, 19 interceptions, six tackles for loss, five fumble recoveries, four forced fumbles, four interception returns for TDs, two quarterback hits and one fumble recovery for TD
- His five defensive TDs lead the NFL since he entered the League in 2018 and are tied for third in the NFL among active players
- His four interceptions returned for TDs are tied with Marcus Peters for most in the NFL since he entered the League in 2018
- His 19 interceptions rank tied for fifth in the NFL since he entered the League in 2018
- Is the fourth player in NFL history with an interception return for TD in four of his first five seasons, joining Nate Clemenets, Pro Football Hall of Famer Ken Houston and Deion Jones
- Has had three seasons for the Steelers with at least four interceptions
- Has registered at least two passes defensed in a game nine times in his career
- Has registered at least two interceptions in a game twice in his career
- Has registered 10 or more tackles in nine career games
- Made NFL debut in Week 1 of 2018 (vs. Tennessee)
- Made NFL starting debut in Week 3 of 2018 (vs. 0akland)

2022 (STEELERS)

- Played in and started 15 regular-season games
- Registered 92 tackles (55 solo), 10 passes defensed, six interceptions, one tackle for loss, one quarterback hit and one interception returned for a
- His six interceptions were the most by a Steeler in a season since Troy Polamalu in 2010 (seven), tied for the 12th-most in single-season franchise history and ranked tied-first in the League for the season
- Finished tied-first in the League in interceptions
- Became the first Steelers player with an interception in each of the first two games of the season since Troy Polamalu in 2010
- Was voted the Steelers' 2022 Most Valuable Player by his teammates
- Received Pro Bowl and Associated Press First Team All-Pro nominations for the third time in his career
- Had three games with at least 10 tackles (14, Week 1 at Cincinnati; 11, Week 14 vs. Baltimore; 10, Week 18 vs. Cleveland)
- Was named the AFC Defensive Player of the Week for his performance in Week 1 at Cincinnati (14 total tackles, 10 solo tackles, one interception return for TD, one pass defensed and one blocked PAT)
- Intercepted Cincinnati QB Joe Burrow on his first pass of the game for a touchdown and later blocked the Bengals game-winning PAT to send the game into overtime for a Steelers victory in Week 1
- Intercepted New England QB Mac Jones at the Steelers' 21-yard line for a 13-yard return in Week 2 vs. New England
- Picked off Jets QB Zach Wilson at the Jets' 38-yard line and returned it to the four-yard line, allowing the Steelers' offense to get in the end zone three plays later
- Sealed his team's 19-16 victory at Atlanta in Week 13 by catching a game-ending interception on the first play of the Falcons' final drive
- Had two consecutive games with interceptions in Week 16 vs. Las Vegas and Week 17 at Baltimore

2021 (STEELERS)

- Started all 16 regular-season games
- Recorded double digit tackles in Weeks 1 (10), 5 (10), 14 (14) and 15 (12) during the 2021 season
- Led the team in solo tackles (84) and combined tackles (124)
- Tipped a pass from Bengals OB Joe Burrow that was intercepted by S Terrell Edmunds for a Steelers turnover in Week 3 vs Cincinnati
- Forced a QB Geno Smith fumble in the fourth quarter vs Seattle in Week 6
- Recorded his first interception of the season at Cincinnati in Week 12, picking off Joe Burrow for an 18-yard return
- Intercepted QB Lamar Jackson in Week 13 for his second interception in as many weeks

2020 (STEELERS)

- Started all 16 regular-season games
- Registered 79 tackles (60 solo), 11 passes defensed, four interceptions, one forced fumble, one fumble recovery, one tackle for loss and one interception return for TD
- One of two players in the NFL in 2020 with at least four interceptions, one forced fumble and one fumble recovery (Marcus Peters, Baltimore)
- Ranked tied for sixth in the NFL with five takeaways (four interceptions, one fumble recovery) in 2020
 - Ranked tied for seventh in the NFL with four interceptions in 2020
- Three of his six combined interceptions (four), forced fumbles (one) and fumble recoveries (one) in 2020 came inside the Steelers' red zone
- Intercepted a pass from Browns QB Baker Mayfield at the Browns' 33-yard line and returned it for a TD that gave the Steelers a 10-0 first-quarter lead in Week 6 of 2020
- Picked off two passes in Week 10 at Jacksonville
- Registered an interception and fumble recovery in the 24-19 victory at Dallas in Week 9 $\,$

UPDATED PLAYER BIOS Steelers

2019 (STEELERS)

- ♦ Started all 16 regular-season games (14 for the Steelers and two for the Dolphins)
- Registered 57 tackles (36 solo) and added nine passes defensed, five interceptions, two forced fumbles, one fumble recovery, one QB hit and one tackle for loss
- Involved in eight of the Steelers' 37 takeaways (five interceptions, one forced fumble and two fumble recoveries)
- + His seven total takeaways (interceptions and fumble recoveries) ranked tied for most in the NFL
- + His eight combined interceptions, forced fumbles and fumble recoveries ranked tied for third in the NFL
- Registered at least one interception in three consecutive games (Weeks 8-10) tied for the fourth-longest streak in franchise history
- Ranked tied for fourth in the NFL with five interceptions in 2019
- + His five interceptions in 2019 were the most by a Steeler in a single season since Troy Polamalu had seven picks in 2010
- Fitzpatrick, Marcus Peters (Baltimore), Marlon Humphrey (Baltimore), Jamal Adams (New York Jets), Jadeveon Clowney (Seattle Seahawks) and Erik Harris (Oakland) were the only players in the NFL with multiple defensive TDs in 2019
- + First player in franchise history to have five or more interceptions and two or more fumble recoveries in his first or second NFL season
- First Steeler with multiple interceptions in a game since CB Brice McCain had two against Cincinnati on Dec. 28, 2014
- ♣ First NFL player to pick off a quarterback with the same last name twice in a game since Detroit Lions' CB Levi Johnson intercepted Denver Broncos OB Charley Johnson twice in Week 12 of 1974
 - First player in the Super Bowl era to intercept two or more passes against a team he played for earlier that season
- Recorded a 96-yard interception return for TD (11/3/19), which was the second-longest interception return in Steelers regular season history (Martin Kotter: 99 yards, 9/27/33)
- First Steeler with defensive TDs in back-to-back weeks since Sam Washington in Week 3 and 4 of the 1984 season
- First Steeler to have a fumble return TD and a pick-six in the same season since 1996 (Carnell Lake and Ron Woodson)
- First Steeler with five interceptions in the first nine weeks of the season since S Darren Perry in 1994, and Fitzpatrick did it in just seven games
- Registered an interception in three consecutive games for the first time in his career (Weeks 9-11 in 2019), which is tied for the fourth-longest streak in franchise history
- First Steeler with an interception in three consecutive games since Troy Polamalu accomplished the feat in Weeks 11-14 of 2008
- ♦ In his first game as a Steeler, recorded five tackles (four solo), an interception, a forced fumble and a pass defensed in Week 3 at San Francisco
- First Steeler to have an interception and forced fumble in the same game since William Gay vs. Indianapolis on Nov. 24, 2016
- Registered two interceptions in a single game for the first time in his career in Week 8 vs. Miami (his old team)
 First player in the Super Bowl era to intercept two or more passes against a team he played for earlier that season
- First Steeler with multiple interceptions in a game since CB Brice McCain had two against Cincinnati on Dec. 28, 2014 (W. 27-17)

2018 (DOLPHINS)

- Played in 16 regular-season games (11 starts)
- Recorded 79 tackles (50 solo), two interceptions and nine passes defensed; one interception return for a TD
- His 79 tackles were 10th among NFL rookies
- Registered 10 tackles (four solo), one interception and two passes defensed in Week 4 at New England
- Picked off QB Tom Brady and returned it 14 yards in the 4th quarter for his first career interception
- Recorded seven tackles (six solo) and started at CB vs. New England in Week 14
- Registered six solo tackles, one interception and two passes defensed in Week 15 at Minnesota
- Intercepted QB Kirk Cousins and returned it 50 yards for a TD in the 2nd quarter vs. Vikings

TRANSACTIONS

- ◆ Signed a four-year contract extension with Pittsburgh on June 15, 2022
- Pittsburgh exercised a fifth-year option for 2022
- Acquired, via trade with Dolphins, along with Miami's fourth-round selection in the 2020 draft and seventh-round selection in the 2021 draft in
- exchange for the Steelers' first and fifth-round selections in the 2020 draft and the team's sixth-round pick in the 2021 draft
- ◆ Signed a four-year contract with Miami on June 1, 2018
- ◆ Drafted by the Miami Dolphins in the first round (11th overall) of the 2018 NFL Draft

COLLEGE

- ♦ Played in 42 games (38 starts) as three year-starter at Alabama (2015-17)
- Registered 171 tackles (109 solo), 4.5 sacks, nine interceptions, 35 passes defensed and two forced fumbles over his collegiate career, while
 recording one blocked field goal and one blocked punt on special teams
- Won the Chuck Bednarik Award given to the nation's top defensive player, won the Jim Thorpe Award given to the nation's top defensive back and became just the third player in NCAA history to win both awards joining CB Charles Woodson and CB Patrick Peterson as a junior in 2017
- Unanimous first-team All-American, a first-team SEC selection, and a finalist for the Jason Witten Collegiate Man of the Year (player who demonstrates a record of leadership by exhibiting exceptional courage, integrity and sportsmanship on and off the field), the Lombardi Award (based on performance, leadership, character and resiliency), the Bronko Nagurski Trophy (best defensive player) and the Lott IMPACT Trophy (best defensive player) in character and performance) in 2017
- Helped Alabama to a victory in the College Football Playoff National Championship in 2017
- + First-team All-American and first-team SEC selection as well as a semi-finalist for the Jim Thorpe Award as a sophomore in 2016
- Named a Freshman All-American selection in 2015

PERSONAL

- Attended St. Peter's Prep (Jersey City, N.J.)
- Played wide receiver and defensive back
- Listed as the No. 4 cornerback in the nation coming out of high school
- ◆ Named to the 2015 Parade All-America team
- Selected to participate in the 2015 Under Armour All-America Game and Nike's 2014 "The Opening"
- 2014 second team All-USA selection by USA Today
- ► Earned first-team MaxPreps.com Junior All-American accolades in 2013
- → Had 60 tackles and three interceptions as a senior in 2014
- Accounted for 62 tackles with four picks and 21 pass breakups as a junior in 2013 while earning first-team All-State honors (non-public) and first-team All-Hudson County honors
- Two interceptions and 12 pass breakups as a sophomore
- Ran track, placing first at the Hudson County Championships with times of 10.86 seconds and 21.66 seconds in the 100 and 200 meters, respectively

COMMUNITY

- Raised \$59,000 for KidsVoice last season through his Unshackled Foundation tackle campaign
- Worked with UPMC Children's Hospital of Pittsburgh Family Connection Center to have a holiday cookie decorating party. Also partnered with Giant Eagle to provide the families who attend groceries and gift cards
- Hosted a bike giveaway, providing 35 bikes to youth serviced by KidsVoice. In addition to the bikes, the youth also received helmets and shoes.

REGULAR SEASON COMPARISON: DEFENSIVE - INDIANAPOLIS COLTS

			1	ACKLES									MISC	
DATE OPP	W/L	GP/GS	TOT	SOLO	ASST	SACK	YDS.	INT	TFL	PD	QBH	TD	FF	FR
11/25/18 MIA @ IND	L	S	3	3	0	0.0	0.0	0	0	0	0	0	0	0
11/3/19 PIT vs. IND	W	S	7	4	3	0.0	0.0	1	0	1	0	1	0	0
12/27/20 PIT vs. IND	W	S	8	6	2	0.0	0.0	0	0	1	0	0	0	0
11/28/22 PIT @ IND	W	S	7	5	2	0.0	0.0	0	0	0	0	0	0	0
TOTALS	3/1	4/4	25	18	7	0.0	0.0	1	0	2	0	1	0	0

			MI	NKAH	l FITZ	PATR	ICK'S	NFL	REG	ULAR	SEAS	ON E	EFEN	SIVE	STAT	ISTI	CS										
							TAC	(LES					NTER	CEPTI	ONS			0. F	UMB				ST			MIS	С
DATE	TEAM	GP	GS	TK	S	Α	TFL	YDS	SK	YDS	QBH	NO	YDS	LG	TD	PD	FF	FR	TD	YDS	TK	S	Α	FF	FR	S	A
2018	Dolphins	16	11	79	50	29	2	5	0.0	0.0	0	2	64	50t	1	9	0	0	0	0	1	1	0	0	0	0	0
2019	Dolphins	2	2	11	7	4	0	0	0.0	0.0	0			0	0	0	1	1	0	0	1	1	0	0	0	0	0
Went from Miami to Pittsburgh.																											
2019	Steelers	14	14	57	36	21	1	1	0.0	0.0	1	5	130	96t	1	9	1	2	1	79	0	0	0	0	0	0	0
2019	TOTAL	16	16	68	43	25	1	1	0.0	0.0	1	5	130	96t	1	9	2	3	1	79	1	1	0	0	0	0	0
2020	Steelers	16	16	79	60	19	1	1	0.0	0.0	0	4	77	37	1	11	1	1	0	-1	0	0	0	0	0	0	0
2021	Steelers	16	16	124	84	40	1	1	0.0	0.0	0	2	18	18	0	7	1	1	0	-1	0	0	0	0	0	0	0
2022	Steelers	15	15	96	56	40	1	4	0.0	0.0	1	6	94	34	1	11	0	0	0	0	ol	ol	ol	0	0	ol	0
2023	Steelers	9	9	64	43	21	1	1	0.0	0.0	0	0	0	0	0	2	0	0	0	0	0	0	0	0	0	0	0
NFL TO	TALS	88	83	510	336	174	7	13	0.0	0.0	2	19	383	96T	4	49	4	5	1	77	2	2	0	0	0	0	0

				MIN	KAH	Fil	IZPAT	'RICK'	S NF	L POS	TSEAS	ON I	DEFEN	SIVE	STA	TISTI	CS										
							T/	ACKLE	S				NTERO	EPT	IONS			0. F	UMB				ST			MIS	C
DATE	TEAM	GP	GS	TK	S	Α	TFL	YDS	SK	YDS	QBH	NO	YDS	LG	TD	PD	FF	FR	TD	YDS	TK	S	Α	FF	FR	S	Α
2020	Steelers	1	1	6	4	2	0	0	0.0	0.0	0	0	0	0	0	0	0	0	0	0	0	0	0	0	0	0	0
2021	Steelers	1	1	6	5	1	0	0	0.0	0.0	0	0	0	0	0	0	0	0	0	0	0	0	0	0	0	0	0
NFL TO	TALS	2	2	12	9	3	0	0	0.0	0.0	0	0	0	0	0	0	0	0	0	0	0	0	0	0	0	0	0

SINGLE-GAME HIGHS: DEFENSIVE

Total Tackles	14 at Cincinnati Bengals, Sep 11, 2022	Tackles For Loss	1 vs. New England Patriots, Dec 07, 2023
	14 vs. Tennessee Titans, Dec 19, 2021		1 at Atlanta Falcons, Dec 04, 2022
Solo Tackles	12 vs. Tennessee Titans, Dec 19, 2021		5 more at 1.
	10 at Cincinnati Bengals, Sep 11, 2022	Interceptions	2 at Jacksonville Jaguars, Nov 22, 2020
Passes Defensed	2 vs. Cleveland Browns, Sep 18, 2023		2 vs. Miami Dolphins, Oct 28, 2019
	2 vs. New York Jets, Oct 02, 2022	Interception Return Yards	96 vs. Indianapolis Colts, Nov 03, 2019
	8 more at 2.		50 at Minnesota Vikings, Dec 16, 2018
Forced Fumbles	1 vs. Seattle Seahawks, Oct 17, 2021	Special Teams Tackles	1 vs. Baltimore Ravens, Sep 08, 2019
	1 at Baltimore Ravens, Nov 01, 2020		1 vs. Detroit Lions, Oct 21, 2018
	2 more at 1.	Longest Opp Fumble Return	43 vs. Los Angeles Rams, Nov 10, 2019
Fumble Recoveries	1 vs. Tennessee Titans, Dec 19, 2021		36 at Cincinnati Bengals, Nov 24, 2019
	1 at Dallas Cowboys, Nov 08, 2020		

SINGLE-GAME HIGHS - POSTSEASON: DEFENSIVE

6 at Kansas City Chiefs, Jan 16, 2022 5 at Kansas City Chiefs, Jan 16, 2022 Total Tackles Solo Tackles 6 vs. Cleveland Browns, Jan 10, 2021 4 vs. Cleveland Browns, Jan 10, 2021

2023 GAME-BY-GAME REGULAR-SEASON STATISTICS (STEELERS)

						TA	CKLE	S			IN	TERC	EPTI	ONS			0. FI	UMB				ST			MIS	C		
DATE	OPPONENT	P/S	TK	S	Α	SK	YDS	TFL	YDS	QBH	NO	YDS	LG	TD	PD	FF	FR	TD	YDS	TK	S	Α	FF	FR	S	Α	W/L	SCORE
09/10	49ers	S	4	3	1	0.0	0.0	0	0	0	0	0	0	0	0	0	0	0	0	0	0	0	0	0	0	0	L	7-30
09/18	Browns	S	6	5	1	0.0	0.0	0	0	0	0	0	0	0	2	0	0	0	0	0	0	0	0	0	0	0	W	26-22
09/24	at Raiders	S	11	7	4	0.0	0.0	0	0	0	0	0	0	0	0	0	0	0	0	0	0	0	0	0	0	0	W	23-18
10/01	at Texans	S	11	7	4	0.0	0.0	0	0	0	0	0	0	0	0	0	0	0	0	0	0	0	0	0	0	0	L	6-30
10/08	Ravens	S	9	7	2	0.0	0.0	0	0	0	0	0	0	0	0	0	0	0	0	0	0	0	0	0	0	0	W	17-10
10/22	at Rams	S	11	6	5	0.0	0.0	0	0	0	0	0	0	0	0	0	0	0	0	0	0	0	0	0	0	0	W	24-17
10/29	Jaguars	S	2	2	0	0.0	0.0	0	0	0	0	0	0	0	0	0	0	0	0	0	0	0	0	0	0	0	L	10-20
11/02	Titans											- 11	IACT	IVE													W	20-16
11/12	Packers											ON IN	ACT	IVE L	IST												W	23-19
11/19	at Browns											ON IN	ACT	IVE L	IST												L	10-13
11/26	at Bengals											ON IN	ACT	IVE L	IST												W	16-10
12/03	Cardinals	S	5	4	1	0.0	0.0	0	0	0	0	0	0	0	0	0	0	0	0	0	0	0	0	0	0	0	L	10-24
12/07	Patriots	S	5	2	3	0.0	0.0	1	1	0	0	0	0	0	0	0	0	0	0	0	0	0	0	0	0	0	L	18-21
2023 TO	TALS	9-9	64	43	21	0.0	0.0	1	1	0	0	0	0	0	2	0	0	0	0	0	0	0	0	0	0	0	7-6	

...3 more at 1.

													-			-			.,									
						TA	CKLE	S			- 10	TERC	EPTI	ons			0. F	UMB				ST			MIS	C		
DATE	OPPONENT	P/S	TK	S	Α	SK	YDS	TFL	YDS	QBH	NO	YDS	LG	TD	PD	FF	FR	TD	YDS	TK	S	Α	FF	FR	S	Α	W/L	SCORE
09/11	at Bengals	S	14	10	4	0.0	0.0	0	0	0	1	31	31	1	1	0	0	0	0	0	0	0	0	0	0	0	W	23-20+
09/18	Patriots	S	6	2	4	0.0	0.0	0	0	0	1	13	13	0	1	0	0	0	0	0	0	0	0	0	0	0	L	14-17
09/22	at Browns	S	4	2	2	0.0	0.0	0	0	0	0	0	0	0	0	0	0	0	0	0	0	0	0	0	0	0	L	17-29
10/02	Jets	S	8	5	3	0.0	0.0	0	0	0	1	34	34	0	2	0	0	0	0	0	0	0	0	0	0	0	L	20-24
10/09	at Bills	S	1	0	1	0.0	0.0	0	0	1	0	0	0	0	0	0	0	0	0	0	0	0	0	0	0	0	L	3-38
10/16	Buccaneers											ON IN	ACT	VE L	IST											- 1	W	20-18
10/23	at Dolphins	S	6	4	2	0.0	0.0	0	0	0	0	0	0	0	1	0	0	0	0	0	0	0	0	0	0	0	L	10-16
10/30	at Eagles	S	6	5	1	0.0	0.0	0	0	0	0	0	0	0	1	0	0	0	0	0	0	0	0	0	0	0	L	13-35
11/13	Saints											ON IN	ACT	VE L	IST											- 1	W	20-10
11/20	Bengals	S	3	1	2	0.0	0.0	0	0	0	0	0	0	0	1	0	0	0	0	0	0	0	0	0	0	0	L	30-37
11/28	at Colts	S	7	5	2	0.0	0.0	0	0	0	0	0	0	0	0	0	0	0	0	0	0	0	0	0	0	0	W	24-17
12/04	at Falcons	S	7	5	2	0.0	0.0	- 1	4	0	1	16	16	0	1	0	0	0	0	0	0	0	0	0	0	0	W	19-16
12/11	Ravens	S	11	6	5	0.0	0.0	0	0	0	0	0	0	0	0	0	0	0	0	0	0	0	0	0	0	0	L	14-16
12/18	at Panthers	S	2	0	2	0.0	0.0	0	0	0	0	0	0	0	1	0	0	0	0	0	0	0	0	0	0	0	W	24-16
12/24	Raiders	S	2	2	0	0.0	0.0	0	0	0	1	0	0	0	1	0	0	0	0	0	0	0	0	0	0	0	W	13-10
01/01	at Ravens	S	9	4	5	0.0	0.0	0	0	0	1	0	0	0	1	0	0	0	0	0	0	0	0	0	0	0	W	16-13
01/08	Browns	S	10	5	5	0.0	0.0	0	0	0	0	0	0	0	0	0	0	0	0	0	0	0	0	0	0	0	W	28-14
2022 TO	TALS	15-15	96	56	40	0.0	0.0	1	4	1	6	94	34	1	11	0	0	0	0	0	0	0	0	0	0	0	9-8	

^{+ -} Overtime

2021 GAME-BY-GAME REGULAR-SEASON STATISTICS (STEELERS)

																	•		٠.									
						TA	CKLES				- 16	ITERC	EPTI	ONS			0. F	UMB				ST			MIS	C		
DATE	OPPONENT	P/S	TK	S	Α	SK	YDS	TFL	YDS	QBH	NO	YDS	LG	TD	PD	FF	FR	TD	YDS	TK	S	Α	FF	FR	S	Α	W/L	SCORE
09/12	at Bills	S	10	6	4	0.0	0.0	0	0	0	0	0	0	0	0	0	0	0	0	0	0	0	0	0	0	0	W	23-16
09/19	Raiders	S	6	4	2	0.0	0.0	0	0	0	0	0	0	0	0	0	0	0	0	0	0	0	0	0	0	0	L	17-26
09/26	Bengals	S	4	3	1	0.0	0.0	0	0	0	0	0	0	0	0	0	0	0	0	0	0	0	0	0	0	0	L	10-24
10/03	at Packers	S	8	6	2	0.0	0.0	0	0	0	0	0	0	0	0	0	0	0	0	0	0	0	0	0	0	0	L	17-27
10/10	Broncos	S	10	5	5	0.0	0.0	1	1	0	0	0	0	0	0	0	0	0	0	0	0	0	0	0	0	0	W	27-19
10/17	Seahawks	S	9	7	2	0.0	0.0	0	0	0	0	0	0	0	0	1	0	0	0	0	0	0	0	0	0	0	W	23-20+
10/31	at Browns	S	4	3	1	0.0	0.0	0	0	0	0	0	0	0	1	0	0	0	0	0	0	0	0	0	0	0	W	15-10
11/08	Bears	S	8	8	0	0.0	0.0	0	0	0	0	0	0	0	0	0	0	0	0	0	0	0	0	0	0	0	W	29-27
11/14	Lions	S	5	2	3	0.0	0.0	0	0	0	0	0	0	0	0	0	0	0	0	0	0	0	0	0	0	0	T	16-16
11/21	at Chargers										F	ESER'	/E/C	OVID	-19												L	37-41
11/28	at Bengals	S	9	5	4	0.0	0.0	0	0	0	1	18	18	0	1	0	0	0	0	0	0	0	0	0	0	0	L	10-41
12/05	Ravens	S	9	7	2	0.0	0.0	0	0	0	1	0	0	0	1	0	0	0	0	0	0	0	0	0	0	0	W	20-19
12/09	at Vikings	S	6	3	3	0.0	0.0	0	0	0	0	0	0	0	1	0	0	0	0	0	0	0	0	0	0	0	L	28-36
12/19	Titans	S	14	12	2	0.0	0.0	0	0	0	0	0	0	0	0	0	1	0	-1	0	0	0	0	0	0	0	W	19-13
12/26	at Chiefs	S	12	5	7	0.0	0.0	0	0	0	0	0	0	0	1	0	0	0	0	0	0	0	0	0	0	0	L	10-36
01/03	Browns	S	4	3	1	0.0	0.0	0	0	0	0	0	0	0	1	0	0	0	0	0	0	0	0	0	0	0	W	26-14
01/09	at Ravens	S	6	5	1	0.0	0.0	0	0	0	0	0	0	0	1	0	0	0	0	0	0	0	0	0	0	0	W	16-13+
2021 TO	TALS	16-16	124	84	40	0.0	0.0	1	1	0	2	18	18	0	7	1	1	0	-1	0	0	0	0	0	0	0	9-7-1	

^{+ -} Overtime

						TA	CKLE	S			IN	TERC	EPTI	ONS			0. F	UMB				ST			MIS			
DATE	OPPONENT	P/S	TK	S	Α	SK	YDS	TFL	YDS	QBH	NO	YDS	LG	TD	PD	FF	FR	TD	YDS	TK	S	Α	FF	FR	S	Α	W/L	SCORE
09/14	at Giants	S	2	2	0	0.0	0.0	0	0	0	0	0	0	0	0	0	0	0	0	0	0	0	0	0	0	0	W	26-16
09/20	Broncos	S	6	4	2	0.0	0.0	0	0	0	0	0	0	0	0	0	0	0	0	0	0	0	0	0	0	0	W	26-21
09/27	Texans	S	5	5	0	0.0	0.0	0	0	0	0	0	0	0	0	0	0	0	0	0	0	0	0	0	0	0	W	28-21
10/11	Eagles	S	4	3	1	0.0	0.0	0	0	0	0	0	0	0	0	0	0	0	0	0	0	0	0	0	0	0	W	38-29
10/18	Browns	S	1	0	1	0.0	0.0	0	0	0	1	33	33	1	1	0	0	0	0	0	0	0	0	0	0	0	W	38-7
10/25	at Titans	S	5	3	2	0.0	0.0	0	0	0	0	0	0	0	0	0	0	0	0	0	0	0	0	0	0	0	W	27-24
11/01	at Ravens	S	7	4	3	0.0	0.0	0	0	0	0	0	0	0	1	1	0	0	0	0	0	0	0	0	0	0	W	28-24
11/08	at Cowboys	S	6	5	1	0.0	0.0	0	0	0	1	7	7	0	2	0	1	0	-1	0	0	0	0	0	0	0	W	24-19
11/15	Bengals	S	6	6	0	0.0	0.0	0	0	0	0	0	0	0	0	0	0	0	0	0	0	0	0	0	0	0	W	36-10
11/22	at Jaguars	S	5	3	2	0.0	0.0	0	0	0	2	37	37	0	2	0	0	0	0	0	0	0	0	0	0	0	W	27-3
12/02	Ravens	S	3	3	0	0.0	0.0	0	0	0	0	0	0	0	2	0	0	0	0	0	0	0	0	0	0	0	W	19-14
12/07	Football Team	S	3	2	1	0.0	0.0	0	0	0	0	0	0	0	1	0	0	0	0	0	0	0	0	0	0	0	L	17-23
12/13	at Bills	S	6	4	2	0.0	0.0	0	0	0	0	0	0	0	0	0	0	0	0	0	0	0	0	0	0	0	L	15-26
12/21	at Bengals	S	7	6	1	0.0	0.0	1	1	0	0	0	0	0	0	0	0	0	0	0	0	0	0	0	0	0	L	17-27
12/27	Colts	S	8	6	2	0.0	0.0	0	0	0	0	0	0	0	1	0	0	0	0	0	0	0	0	0	0	0	W	28-24
01/03	at Browns	S	5	4	1	0.0	0.0	0	0	0	0	0	0	0	1	0	0	0	0	0	0	0	0	0	0	0	L	22-24
2020 TO	TALS	16-16	79	60	19	0.0	0.0	1	1	0	4	77	37	1	11	1	1	0	-1	0	0	0	0	0	0	0	12-4	

														-				.,										
						TA	CKLE				- II	NTERC	EPTI					UMB				ST			MIS	С		
DATE	OPPONENT	P/S	TK	S	Α	SK	YDS	TFL	YDS	QBH	NO	YDS	LG	TD	PD	FF	FR	TD	YDS	TK	S	Α	FF	FR	S	Α	W/L	SCORE
09/08	Ravens	S	5	3	2	0.0	0.0	0	0	0	0	0	0	0	0	0	0	0	0	1	1	0	0	0	0	0	L	10-59
09/15	Patriots	S	6	4	2	0.0	0.0	0	0	0	0	0	0	0	0	1	1	0	0	0	0	0	0	0	0	0	L	0-43
										W	lent f	rom D	olphir	ıs to	Ste	elers												
09/22	at 49ers	S	5	4	1	0.0	0.0	0	0	1	1	14	14	0	1	1	0	0	0	0	0	0	0	0	0	0	L	20-24
09/30	Bengals	S	4	2	2	0.0	0.0	0	0	0	0	0	0	0	0	0	0	0	0	0	0	0	0	0	0	0	W	27-3
10/06	Ravens	S	7	6	1	0.0	0.0	0	0	0	0	0	0	0	1	0	0	0	0	0	0	0	0	0	0	0	L	23-26+
10/13	at Chargers	S	5	5	0	0.0	0.0	0	0	0	0	0	0	0	1	0	0	0	0	0	0	0	0	0	0	0	W	24-17
10/28	Dolphins	S	2	- 1	1	0.0	0.0	0	0	0	2	6	6	0	2	0	0	0	0	0	0	0	0	0	0	0	W	27-14
11/03	Colts	S	7	4	3	0.0	0.0	0	0	0	1	96	96	1	1	0	0	0	0	0	0	0	0	0	0	0	W	26-24
11/10	Rams	S	4	3	1	0.0	0.0	0	0	0	1	14	14	0	2	0	1	1	43	0	0	0	0	0	0	0	W	17-12
11/14	at Browns	S	2	0	2	0.0	0.0	0	0	0	0	0	0	0	0	0	0	0	0	0	0	0	0	0	0	0	L	7-21
11/24	at Bengals	S	6	- 1	5	0.0	0.0	0	0	0	0	0	0	0	0	0	1	0	36	0	0	0	0	0	0	0	W	16-10
12/01	Browns	S	3	2	1	0.0	0.0	0	0	0	0	0	0	0	1	0	0	0	0	0	0	0	0	0	0	0	W	20-13
12/08	at Cardinals	S	1	- 1	0	0.0	0.0	1	1	0	0	0	0	0	0	0	0	0	0	0	0	0	0	0	0	0	W	23-17
12/15	Bills	S	2	2	0	0.0	0.0	0	0	0	0	0	0	0	0	0	0	0	0	0	0	0	0	0	0	0	L	10-17
12/22	at Jets	S	5	2	3	0.0	0.0	0	0	0	0	0	0	0	0	0	0	0	0	0	0	0	0	0	0	0	L	10-16
12/29	at Ravens	S	4	3	1	0.0	0.0	0	0	0	0	0	0	0	0	0	0	0	0	0	0	0	0	0	0	0	L	10-28
2019 TO	TALS	16-16	68	43	25	0.0	0.0	1	1	1	5	130	96T	1	9	2	3	1	79	1	1	0	0	0	0	0	8-8	
+ - Overtin	ne																											

2018 GAME-BY-GAME REGULAR-SEASON STATISTICS (DOLPHINS)

						TA	CKLE	S			- II	NTERO	CEPTIO	DNS			0. FI	UMB				ST			MIS	C		
DATE	OPPONENT	P/S	TK	S	Α	SK	YDS	TFL	YDS	QBH	NO	YDS	LG	TD	PD	FF	FR	TD	YDS	TK	S	Α	FF	FR	S	Α	W/L	SCORE
09/09	Titans	P	6	3	3	0.0	0.0	0	0	0	0	0	0	0	1	0	0	0	0	0	0	0	0	0	0	0	W	27-20
09/16	at Jets	P	3	2	1	0.0	0.0	0	0	0	0	0	0	0	0	0	0	0	0	0	0	0	0	0	0	0	W	20-12
09/23	Raiders	S	10	2	8	0.0	0.0	0	0	0	0	0	0	0	0	0	0	0	0	0	0	0	0	0	0	0	W	28-20
09/30	at Patriots	S	10	4	6	0.0	0.0	0	0	0	1	14	14	0	2	0	0	0	0	0	0	0	0	0	0	0	L	7-38
10/07	at Bengals	P	5	4	1	0.0	0.0	1	4	0	0	0	0	0	0	0	0	0	0	0	0	0	0	0	0	0	L	17-27
10/14	Bears	S	3	2	1	0.0	0.0	0	0	0	0	0	0	0	1	0	0	0	0	0	0	0	0	0	0	0	W	31-28+
10/21	Lions	P	2	2	0	0.0	0.0	0	0	0	0	0	0	0	0	0	0	0	0	1	1	0	0	0	0	0	L	21-32
10/25	at Texans	P	4	2	2	0.0	0.0	0	0	0	0	0	0	0	0	0	0	0	0	0	0	0	0	0	0	0	L	23-42
11/04	Jets	S	6	3	3	0.0	0.0	0	0	0	0	0	0	0	0	0	0	0	0	0	0	0	0	0	0	0	W	13-6
11/11	at Packers	S	2	1	1	0.0	0.0	0	0	0	0	0	0	0	1	0	0	0	0	0	0	0	0	0	0	0	L	12-31
11/25	at Colts	S	3	3	0	0.0	0.0	0	0	0	0	0	0	0	0	0	0	0	0	0	0	0	0	0	0	0	L	24-27
12/02	Bills	S	5	4	1	0.0	0.0	0	0	0	0	0	0	0	2	0	0	0	0	0	0	0	0	0	0	0	W	21-17
12/09	Patriots	S	7	6	1	0.0	0.0	0	0	0	0	0	0	0	0	0	0	0	0	0	0	0	0	0	0	0	W	34-33
12/16	at Vikings	S	6	6	0	0.0	0.0	0	0	0	1	50	50	1	2	0	0	0	0	0	0	0	0	0	0	0	L	17-41
12/23	Jaguars	S	5	5	0	0.0	0.0	1	1	0	0	0	0	0	0	0	0	0	0	0	0	0	0	0	0	0	L	7-17
12/30	at Bills	S	2	1	1	0.0	0.0	0	0	0	0	0	0	0	0	0	0	0	0	0	0	0	0	0	0	0	L	17-42
2018 TO	TALS	16-11	79	50	29	0.0	0.0	2	5	0	2	64	50T	1	9	0	0	0	0	1	1	0	0	0	0	0	7-9	

^{+ -} Overtime



88

TIGHT END

HEIGHT: 6-5
WEIGHT: 258
BORN: October 25, 1998

COLLEGE: Penn State

BIRTHPLACE Merrimac, MA HOW ACQUIRED: D2'21 NFL EXPERIENCE: 3rd year

PRO CAREER

- Has played in 32 career games (17 starts)
- + Has caught 123 passes for 1,229 yards and nine touchdowns
- His 123 receptions are the most by a tight end in franchise history over their first two years in the NFL and sixth-most by a tight end in NFL history over their first two years in the NFL
- ◆ Tenth tight end in NFL history to reach 100 career receptions in 25 games or less
- Reached 100 career receptions in his 25th game in the NFL, which is the 10th-fewest games needed to reach 100 receptions in NFL history
- Reached 1,000 receiving yards in his 26th career games, tied for the fastest by a tight end in franchise history (Eric Green)
- + His 1,229 receiving yards are the most by a tight end in franchise history over their first two years in the NFL

PAT FREIERMUTH

- ♣ His nine TD catches are the third-most by a tight end in franchise history over their first two years in the NFL and tied for the ninth-most among tight ends since the start of the 2021 season
- Made NFL debut in Week 1 of 2021 (at Buffalo)
- → Made NFL starting debut in Week 1 of 2021 (at Buffalo)

2022 (STEELERS)

- Played in 16 regular-season games (eight starts)
- ◆ Registered 63 receptions (second-best on the team) for 732 yards (third-best on the team) and two touchdowns
- His 63 receptions were sixth-most by a tight end in 2022 and fourth-most in a season by a tight end in franchise history
- + His 732 receiving yards were sixth-most by a tight end in 2022 and fifth-most in a season by a tight end in franchise history
- One of four tight ends in the League in 2022 with at least five games of at least 75 yards receiving (Travis Kelce, 9; George Kittle, 5; Mark Andrews, 5)
- Opened the season with his first 75 yard performance on five receptions, including a 31-yard grab for the second longest of his career, in Week 1 at Cincinnati
- ♦ Reached a career-high 85 receiving yards on seven receptions in Week 4 vs. New York Jets
- ♦ Was inactive Week 6 vs. Tampa Bay due to a concussion
- Caught a team-high eight receptions for a team-high 75 yards, including a 21-yard reception on fourth down in the fourth quarter, in Week 7 at Miami
- Recorded a team-high eight catches for 79 yards, including a 27-yard grab, in Week 11 vs. Cincinnati
- Caught a career-long 57-yard reception in Week 13 at Atlanta, the third-longest reception by a tight end in 2022 and third-longest by a Pittsburgh tight end since 2000

2021 (STEELERS)

- Played in 16 of 17 games as a rookie with nine starts
- ◆ Led NFL rookie tight ends in TD receptions (seven) and ranked second in targets (79), receptions (60), receiving yards (497), yards after the catch (247) and first downs gained (34)
- + His 60 receptions in 2021 are the most by a rookie tight end in franchise history and fifth-most by a rookie tight end in NFL history
- ♦ Became the fifth rookie tight end in NFL history with 60 or more receptions in a season
- His seven receiving TDs in 2021 nearly equaled the rest of the entire rookie TE class (nine) and are tied for the most by a rookie tight end in franchise history
- His seven TD receptions are tied for the fourth-most by a rookie tight end in NFL history
- + Caught his first career touchdown on a four-yard pass from QB Ben Roethlisberger in the second quarter of Week 3 vs. Cincinnati
- Reached season highs in receptions (7) and receiving yards (58) in an overtime victory in Week 6 vs. Seattle
- Registered his first multi-touchdown performance with two in Week 9 vs. Chicago
- ♦ Was inactive Week 16 at Kansas City due to a concussion

TRANSACTIONS

- ♦ Signed a four-year contract with Pittsburgh on May 25, 2021
- ◆ Drafted by the Steelers in the second round (55th overall) in the 2021 NFL Draft

COLLEGE

- Played in 30 games (26 starts) at Penn State (2018-20)
- Owns the Penn State record for career TD receptions by a tight end with 16, passing Mike Gesicki (15; 2014-17)
- Finished career tied for eighth all-time at Penn State with 16 career TD receptions with 0.J. McDuffie (1988-92)
- Tallied 1,185 career receiving yards to rank 26th overall and third among tight ends in program history
- Recorded 92 career receptions, tied for 20th all-time at Penn State
- Finished career catching a pass in 29 straight games, dating back to the Pitt game (9/8/18), a school-record among tight ends
- Became the 34th Nittany Lion and seventh Penn State tight end to accumulate 1,000 career receiving yards
- Nineteen career receptions of 20 or more vards
- Ranked tied for 14th in a season at Penn State and third among tight ends in TD receptions with seven
- Ranked second among Penn State tight ends and tied for 10th overall in season receiving TDs with eight in 2018
- Set the mark for most receiving touchdowns by a freshman tight end
- Named the 2020 Kwalick-Clark Big Ten Tight End of the Year, the first-ever Penn State tight end to win the award
- Farned first-team All-Big Ten by the coaches and second-team All-Big Ten by the media
- Started four games in 2020 before missing the rest of the season due to injury
- Team cantain was third on the team in receptions (23) and vards (310) Two-time Coaching Staff Player of the Week (Indiana and Nebraska)
- Finished the season leading all Big Ten tight ends in receiving yards (310)
- Named AFCA second-team All-American in 2019
- Selected second-team All-American by The Athletic in 2019 Fourth-team Phil Steele All-American in 2019
- Second-team All-Big Ten by the coaches and media in 2019
- Pro Football Focus first-team All-Big Ten in 2019 Tabbed second-team All-Big Ten by the Associated Press in 2019
- Phil Steele first-team All-Big Ten in 2019
 - Named the team's Most Valuable Offensive Player at the team's awards banquet in 2019
- Named John Mackey Award Tight End of the Week following the Michigan State game (10/26) in 2019
- Selected John Mackey Award Tight End of the Week following the Buffalo game (9/7)
- Team captain made 13 starts and caught 43 passes for 507 yards (both good for second on the team)
- Ranked seventh in the Big Ten with seven TD receptions, which ranked fourth among FBS tight ends

- Five-year letterman at the Brooks School
- Team captain as a senior in 2017
- Helped the Bishops to the New England Preparatory School Athletic Council (NEPSAC) Class C Championship as a senior with a 7-2 record
- Claimed a first-team spot on USA Today's All-USA Massachusetts Football Team as a senior
- Named all state in 2016 as a linebacker
- Earned All-New England Class B as a junior and senior
- Chosen as NEPSAC Class C Player of the Year and ISL co-MVP
- Selected All-New England and All-ISL three times each Named to Boston Globe's All-Scholastics team as a senior
- Named to the Massachusetts High School Football Coaches Association All-State Super 26 Team as a linebacker in 2016
- Collected four Eagle Tribune All-Star honors in 2014, 2015, 2016, 2017
- Three-time Boston Herald All-Star (2015, 2016, 2017)
- Team MVP as a senior and caught 26 passes for 613 yards and seven TDs
- Tabbed a four-star recruit by all three major recruiting outlets 247Sports, ESPN and Rivals
- Ranked as the No. 2 player in Massachusetts, No. 13 tight end and No. 323 overall prospect by 247Sports Ranked as the No. 289 overall prospect, No. 8 tight end, No. 1 in Massachusetts and No. 31 in the region by ESPN
- Ranked the 148 overall prospect in the country, No. 6 tight end and No. 1 player in Massachusetts by Rivals
- Full name is Patrick John Freiermuth
- Son of Dianne and John Freiermuth
- Has one brother, Tim, and one sister, Megan
- Father, John, played basketball at St. Anselm
- Brother, Tim, was an offensive lineman on the Springfield College football team
- Born Oct. 25, 1998 in Newburyport, Massachusetts

COMMUNITY SERVICE

- Provided a holiday shopping trip for kids from the North Hills area
- As a rookie, helped with Mike Tomlin's Thanksgiving distribution, distributed backpacks for a back to school event with the Charlie Batch Foundation, and packed nonperishables for Greater Pittsburgh Community Food Bank
- Served as the keynote speaker for the Brockway Youth Sports Luncheon

REGULAR SEASON COMPARISON: RECEIVING - INDIANAPOLIS COLTS

DATE OPP	W/L	GP/GS	REC	YDS.	AVG.	TD	LG	TGTS	YAC
11/28/22 PIT @ IND	W	Р	3	39	13.0	0	17	4	21
TOTALS	1/0	1/0	3	39	13.0	0	17	4	21

			PAT FRE	ERMUTH'S	NFL REGUL	AR SEASON	RUSHING	/RECEIVII	NG STATISTI	CS			
					RECI	EIVING				RUS	SHING		
DATE	TEAM	GP	GS	NO.	YDS.	AVG.	LG	TD	NO.	YDS.	AVG.	LG	TD
2021	Steelers	16	9	60	497	8.3	24	7	0	0	0.0	0	0
2022	Steelers	16	8	63	732	11.6	57	2	0	0	0.0	0	0
2023	Steelers	8	7	24	227	9.5	29	2	0	0	0.0	0	0
NFL TO	TALS	40	24	147	1,456	9.9	57	11	0	0	0.0	0	0

			PAT FI	REIERMUTH	'S NFL POS	TSEASON R	USHING/R	ECEIVING	STATISTICS	;			
					REC	EIVING				RU:	SHING		
DATE	TEAM	GP	GS	NO.	YDS.	AVG.	LG	TD	NO.	YDS.	AVG.	LG	TD
2021	Steelers	1	1	4	25	6.3	9	0	0	0	0.0	0	0
NFL TO	TALS	1	1	4	25	6.3	9	0	0	0	0.0	0	0

			PAT FREI	ERMUTH'S N	IFL REGUL	AR SEASOI	N RETURN S	TATISTICS				
			KICKOFF	RETURNS					PUNT RETUR	RNS		
DATE	TEAM	RET.	YDS.	AVG.	LG	TD	NO.	FC	YDS.	AVG.	LG	TD
2021	Steelers	0	0	0.0	0	0	0	0	0	0.0	0	0
2022	Steelers	0	0	0.0	0	0	0	0	0	0.0	0	0
2023	Steelers	0	0	0.0	0	0	0	0	0	0.0	0	0
NFL TO	TALS	0	0	0.0	0	0	0	0	0	0.0	0	0

			PAT FR	REIERMUTH'S	NFL POS	SEASON	RETURN STAT	ISTICS				
			KICKOFF	RETURNS					PUNT RETUR	RNS		
DATE	TEAM	RET.	YDS.	AVG.	LG	TD	NO.	FC	YDS.	AVG.	LG	TD
2021	Steelers	0	0	0.0	0	0	0	0	0	0.0	0	0
NFL TO	TALS	0	0	0.0	0	0	0	0	0	0.0	0	0

SINGLE-GAME HIGHS: RECEIVING

9 at Cincinnati Bengals, Nov 26, 2023 Receiving TDs 2 vs. Chicago Bears, Nov 08, 2021 Receptions 8 vs. Cincinnati Bengals, Nov 20, 2022 1 at Las Vegas Raiders, Sep 24, 2023 ...1 more at 8. ...8 more at 1. Receiving Yards 120 at Cincinnati Bengals, Nov 26, 2023 All-Purpose Yards 120 at Cincinnati Bengals, Nov 26, 2023 85 vs. New York Jets, Oct 02, 2022 85 vs. New York Jets, Oct 02, 2022 25.3 at Atlanta Falcons, Dec 04, 2022 Most TDs Receiving Average 2 vs. Chicago Bears, Nov 08, 2021 15.0 at Cincinnati Bengals, Sep 11, 2022 1 at Las Vegas Raiders, Sep 24, 2023 ...8 more at 1. Longest Receptions 57 at Atlanta Falcons, Dec 04, 2022 31 at Cincinnati Bengals, Sep 11, 2022 Miscellaneous Tackles 1 vs. Cleveland Browns, Jan 03, 2022

SINGLE-GAME HIGHS - POSTSEASON: RECEIVING

Receptions 4 at Kansas City Chiefs, Jan 16, 2022 Longest Receptions 9 at Kansas City Chiefs, Jan 16, 2022 25 at Kansas City Chiefs, Jan 16, 2022 8 at Kansas City Chiefs, Jan 16, 2022 Receiving Yards Receiving Average 6.3 at Kansas City Chiefs, Jan 16, 2022 5 at Kansas City Chiefs, Jan 16, 2022 3 at Kansas City Chiefs, Jan 16, 2022 All-Purpose Yards 25 at Kansas City Chiefs, Jan 16, 2022

100-YARD RECEIVING GAMES (1): REGULAR SEASON

DATE	TEAM	NO.	YDS.	AVG.	LG	TD
11/26/23	at Bengals	9	120	13.3	29	0

				REC	EIVING				RU:	SHING				
DATE	OPPONENT	P/S	NO.	YDS.	AVG.	LG	TD	NO.	YDS.	AVG.	LG	TD	W/L	SCORE
09/10	49ers	S	1	3	3.0	3t	1	0	0	0.0	0	0	L	7-30
09/18	Browns	S	1	2	2.0	2	0	0	0	0.0	0	0	W	26-22
09/24	at Raiders	S	3	41	13.7	14	1	0	0	0.0	0	0	W	23-18
10/01	at Texans	S	3	7	2.3	9	0	0	0	0.0	0	0	L	6-30
10/08	Ravens					01	N INACTIVI	E LIST					W	17-10
10/22	at Rams					IN	JURED RES	SERVE					W	24-17
10/29	Jaguars					IN	JURED RES	SERVE					L	10-20
11/02	Titans					IN	JURED RES	SERVE					W	20-16
11/12	Packers					IN	JURED RES	SERVE					W	23-19
11/19	at Browns	S	1	7	7.0	7	0	0	0	0.0	0	0	L	10-13
11/26	at Bengals	S	9	120	13.3	29	0	0	0	0.0	0	0	W	16-10
12/03	Cardinals	S	3	29	9.7	12	0	0	0	0.0	0	0	L	10-24
12/07	Patriots	Р	3	18	6.0	7	0	0	0	0.0	0	0	L	18-21
2023 TO	TALS	8-7	24	227	9.5	29	2	0	0	0.0	0	0	7-6	

									(/					
				REC	EIVING				RUS	SHING				
DATE	OPPONENT	P/S	NO.	YDS.	AVG.	LG	TD	NO.	YDS.	AVG.	LG	TD	W/L	SCORE
09/11	at Bengals	S	5	75	15.0	31	0	0	0	0.0	0	0	W	23-20+
09/18	Patriots	s	4	22	5.5	8t	1	0	0	0.0	0	0	L	14-17
09/22	at Browns	S	2	41	20.5	26	0	0	0	0.0	0	0	L	17-29
10/02	Jets	s	7	85	12.1	24	0	0	0	0.0	0	0	L	20-24
10/09	at Bills	P	2	12	6.0	8	0	0	0	0.0	0	0	L	3-38
10/16	Buccaneers					10	INACTIV	LIST					W	20-18
10/23	at Dolphins	P	8	75	9.4	21	0	0	0	0.0	0	0	L	10-16
10/30	at Eagles	P	4	57	14.3	21	0	0	0	0.0	0	0	L	13-35
11/13	Saints	s	4	36	9.0	12	0	0	0	0.0	0	0	W	20-10
11/20	Bengals	P	8	79	9.9	27	0	0	0	0.0	0	0	L	30-37
11/28	at Colts	P	3	39	13.0	17	0	0	0	0.0	0	0	W	24-17
12/04	at Falcons	S	3	76	25.3	57	0	0	0	0.0	0	0	W	19-16
12/11	Ravens	s	3	33	11.0	14	1	0	0	0.0	0	0	L	14-16
12/18	at Panthers	P	0	0	0.0	0	0	0	0	0.0	0	0	W	24-16
12/24	Raiders	s	7	66	9.4	17	0	0	0	0.0	0	0	W	13-10
01/01	at Ravens	P	3	36	12.0	20	0	0	0	0.0	0	0	W	16-13
01/08	Browns	P	0	0	0.0	0	0	0	0	0.0	0	0	W	28-14
2022 TO	TALS	16-8	63	732	11.6	57	2	0	0	0.0	0	0	9-8	
+ - Overtin	me													

				REC	EIVING				RUS	HING				
DATE	OPPONENT	P/S	NO.	YDS.	AVG.	LG	TD	NO.	YDS.	AVG.	LG	TD	W/L/T	SCORE
09/12	at Bills	S	1	24	24.0	24	0	0	0	0.0	0	0	W	23-16
09/19	Raiders	S	4	36	9.0	14	0	0	0	0.0	0	0	L	17-26
09/26	Bengals	P	3	22	7.3	15	1	0	0	0.0	0	0	L	10-24
10/03	at Packers	S	1	11	11.0	11	0	0	0	0.0	0	0	L	17-27
10/10	Broncos	Р	2	7	3.5	4	0	0	0	0.0	0	0	W	27-19
10/17	Seahawks	P	7	58	8.3	12	0	0	0	0.0	0	0	W	23-20+
10/31	at Browns	Р	4	44	11.0	22	1	0	0	0.0	0	0	W	15-10
11/08	Bears	S	5	43	8.6	13	2	0	0	0.0	0	0	W	29-27
11/14	Lions	S	5	31	6.2	10	0	0	0	0.0	0	0	T	16-16
11/21	at Chargers	S	4	11	2.8	5t	1	0	0	0.0	0	0	L	37-41
11/28	at Bengals	S	4	40	10.0	15t	1	0	0	0.0	0	0	L	10-41
12/05	Ravens	S	3	26	8.7	17	0	0	0	0.0	0	0	W	20-19
12/09	at Vikings	Р	2	32	16.0	17	1	0	0	0.0	0	0	L	28-36
12/19	Titans	S	4	37	9.3	14	0	0	0	0.0	0	0	W	19-13
12/26	at Chiefs					10	INACTIVI	LIST					L	10-36
01/03	Browns	Р	5	22	4.4	12	0	0	0	0.0	0	0	W	26-14
01/09	at Ravens	Р	6	53	8.8	14	0	0	0	0.0	0	0	W	16-13+
2021 TO	TALS	16-9	60	497	8.3	24	7	0	0	0.0	0	0	9-7-1	

^{+ -} Overtime

HEIGHT: 6-3

WEIGHT: 260

BORN: March 13, 1991

COLLEGE: Missouri



LINERACKER

BIRTHPLACE St Louis MO HOW ACQUIRED: FA '23 NFL EXPERIENCE: 9th year

PRO CAREER

Has played in 111 games (68 starts) over his eight-year NFL career (Arizona 2015-18, 2020-22; N.Y. Giants 2019-20)

MARKUS GOLDEN

- Registered 323 tackles (206 solo), 47.0 sacks, 130 quarterback hits, 62 tackles for loss, one interception, seven passes defensed, 11 forced fumbles and five fumble recoveries
- His 47.0 career sacks are tied for the 23rd-most of any active NFL player
- Made NFL debut in Week 1 of 2015 (vs. New Orleans)
- Made NFL starting debut in Week 6 of 2015 (at Pittsburgh)
- Recorded 48 tackles, 11.0 sacks, 10 tackles for loss, 19 quarterback hits, four forced fumbles (three strip sacks) and two fumble recoveries in 2021
- Joined NFL Defensive Player of the Year T.J. Watt as the only players in the NFL with 10 or more sacks, four or more forced fumbles and two or more fumble recoveries in 2021
- Registered 2.0+ sacks in a game three times in 2021
- Recorded four such games in his first six NFL seasons combined (2015-20)
- The 2021 season was Golden's third with 10.0 or more sacks and his second as a member of the Cardinals (12.5 in 2016)
- Dating back to 2016, only Pro Bowl pass rushers Chandler Jones (5), Myles Garrett (4), Joey Bosa (4), Cameron Jordan (4) and T.J. Watt (4) have more seasons with 10.0 or more sacks
- Set single-season career highs in tackles (72) and QB hits (27) while leading the Giants with 10.0 sacks during his first season with New York in 2019
- Had career highs with 12.5 sacks (tied for third in the NFL), 16 tackles for loss and four forced fumbles during breakout campaign with the Cardinals in 2016

2022 (CARDINALS)

- Played in all 17 regular-season games (14 starts)
- Registered 48 tackles (22 solo), 2.5 sacks, 20 quarterback hits and seven tackles for loss
- Recorded four tackles, including one for loss, at Carolina in Week 4
- Registered eight tackles with a sack, two tackles for loss and a quarterback hit in his 100th career NFL game at Seattle in Week 6
- Recorded four tackles, two quarterback hits and one tackle for loss at Minnesota in Week 8
- Registered six tackles, 0.5 sacks, four quarterback hits and one tackle for loss vs. Seattle in Week 9
- Recorded seven tackles, 1.0 sack, one tackle for loss and one quarterback hit at Denver in Week 14

2021 (CARDINALS)

- ◆ Saw action in 16 regular-season games (five starts) and led the team with 11.0 sacks while adding 48 tackles (33 solo), 10 tackles for loss, 19 quarterback hits, four forced fumbles and two fumble recoveries
- Tied for 11th in the NFL in sacks, tied for seventh in forced fumbles and tied for eighth in fumble recoveries
- Recorded three tackles, 1.0 sack and a forced fumble for a defense that held Minnesota to just three second half points in Week 2 Registered two tackles, 1.0 sack, one tackle for loss and two quarterback hits at Jacksonville in Week 3
- Tallied five tackles, 2.0 sacks, two quarterback hits, one tackle for loss and one forced fumble at Cleveland in Week 6
- Joined Steelers LB T.J. Watt as the only NFL players with at least 4.0 sacks and three forced fumbles through six games
- Registered three tackles (two solo), 2.0 sacks, one tackle for loss, three quarterback hits, one forced fumble and one fumble recovery for a defense that held the Texans to just 42 rushing yards and shut them out in the second half vs. Houston in WEek 7
- His fumble and own recovery resulted in an Arizona TD on the ensuing drive
- Recorded five tackles (two solo) and two quarterback hits vs. Green Bay in Week 8
- Registered five tackles (three solo), a career-high 3.0 sacks, three tackles for loss and three quarterback hits for a defense that held the NFL's 10th-ranked rushing offense to just 39 yards on 11 carries at San Francisco in Week 9
- Recorded three solo tackles and added 1.0 sack, two tackles for loss and one quarterback hit for a defense that held the Seahawks to just 13 points and has allowed 20 or fewer points an NFL-leading eight games through Week 11
- Reached 10.0 sacks, marking his third career season with 10.0+ sacks and his second with the Cardinals (2016)
- Registered eight tackles (all solo), 1.0 sack, two tackles for loss and two quarterback hits at Detroit in Week 14

2020 (GIANTS/CARDINALS)

- Played nine regular-season games (eight starts) with Arizona and recorded 25 tackles, four tackles for loss, 3.0 sacks, 15 quarterback hits, one interception, one forced fumble and one fumble recovery after being acquired by the Cardinals in a Week 7 trade with the N.Y. Giants
- Registered 10 tackles, 1.5 sacks, two tackles for loss, six quarterback hits and one pass defensed in seven games (one start) for the Giants
- Recorded three tackles, 0.5 sacks and two quarterback hits at Dallas in Week 5
- Registered five tackles, 1.0 sack and one pass defensed in his return to Arizona vs. Miami in Week 9
- Recorded a team-high three quarterback hits on Thursday Night Football at Seattle in Week 11
- Registered three tackles, one tackle for loss and his first career interception at New England in Week 12
- Posted three OB hits and two solo tackles, including a third-down stop to force a field goal in the third quarter vs. L.A. Rams in Week 13
- Tallied two tackles, 1.0 sack, one quarterback hit, one forced fumble and one fumble recovery at N.Y. Giants in Week 14
- Registered five tackles, one tackle for loss and one quarterback hit vs. Philadelphia in Week 15

Steelers UPDATED PLAYER BIOS

2019 (GIANTS)

- Started all 16 regular-season games and led the Giants with 10.0 sacks while setting career highs in tackles (72) and quarterback hits (27)
- First Giants player with double-digit sacks since Jason Pierre-Paul (12.5 in 2014) and the first Giants LB to accomplish the feat since Lawrence Taylor had 10.5 in 1990
- Totaled six tackles, 1.0 sack and two quarterback hits vs. Buffalo in Week 2
- Tallied five tackles, 2.0 sacks and four quarterback hits at Tampa Bay in Week 3
- Returned a Tom Brady fumble 42 yards for his first career TD at New England in Week 6
- Registered three tackles, 0.5 sacks, one quarterback hit and one fumble recovery against the Patriots
- Recorded four tackles, 1.0 sack, two tackles for loss and two quarterback hits at N.Y. Jets in WEek 10 Collected four tackles, matched a career-high with three tackles for loss and sacked QB Mitch Trubisky on third-and-10 to force a punt at Chicago in
- Week 12 Registered a season-high eight tackles and one quarterback vs. Green Bay in WEek 13
- Recorded a season-high four quarterback hits and sacked QB Carson Wentz for a 12-yard loss on third-and-13 to end the Eagles opening possession at Philadelphia in Week 14

2018 (CARDINALS)

- Played in, and started, 11 regular-season games
- Registered 30 tackles (25 solo), five tackles for loss, 2.5 sacks, two passes defensed and six quarterback hits
- Returned to the starting lineup vs. Chicago in Week 3 after missing 14 games due to a knee injury suffered the previous season

2017 (CARDINALS)

- Started the first four games of the season and registered 11 tackles, one tackle for loss and four quarterback hits before suffering a season-ending knee injury
- Registered four tackles and a quarterback hit at Indianapolis in Week 2
- Recorded three tackles, one for loss and three quarterback hits vs. Dallas in Week 3

2016 (CARDINALS)

- Played in all 16 regular-season games (three starts) and tied for third in the NFL with a career-high and team-leading 12.5 sacks
- Led the team with 16 tackles for loss and tied for the team lead with four forced fumbles
- First player in franchise history with at least one sack in each of the first five games of a season and finished the year with at least one sack in each of the final four contests
- Combined with Chandler Jones (11.0) to become the Cardinals first double-digit sacks duo since 1984 and just the third in franchise history
- Registered 51 tackles (41 solo), one pass defensed, one fumble recovery and 22 quarterback hits
- Recorded two tackles, one for loss, 1.0 sack and one forced fumble of Jimmy Garoppolo in the second quarter that led to a Cardinals' touchdown vs. New England in Week 1
- Collected two tackles, one for loss and 1.0 sack vs. L.A. Rams in Week 4
- Registered at least 1.0 sack in his fourth straight game, joining Chandler Jones as the only players in team history with a sack in each of a season's first four games
- Recorded a career-high 10 tackles and 2.0 sacks while adding two tackles for loss and three quarterback his at San Francisco in Week 5
- First player in team history with at least 1.0 sack in each of first five games of a season
- First player with 10.0+ sacks in a season for the Cardinals since John Abraham (11.5 in 2013)
- Registered a career-best 2.5 sacks, a team-high three tackles for loss, three quarterback hits, one pass defensed and one forced fumble at L.A. Rams in Week 17

2015 (CARDINALS)

- ◆ Played in 15 regular-season games (six starts) and registered 30 tackles (20 solo), 4.0 sacks, 12 quarterback hits, four tackles for loss, two forced fumbles and one special teams tackle
- Started both playoff games and had 10 tackles and one quarterback hit
- Recorded three tackles in his NFL debut vs. New Orleans in Week 1
- Registered two tackles and his first career sack at Chicago in Week 2
- Made first career start and recorded a season-high six tackles, including two for loss at Pittsburgh in Week 6
- Notched three tackles, one for loss and contributed 0.5 sacks to the Cardinals third-best single-game sacks total (9.0) in franchise history vs. Green Bay in Week 16
- Marked the team's most sacks in a game since recording 10.0 at Philadelphia in 1986
- Registered three tackles and one quarterback hit in the Divisional Playoff vs. Green Bay
- Recorded seven tackles, including one for loss, in NFC Championship Game at Carolina

TRANSACTIONS

- Signed a one-year contract with Pittsburgh on May 24, 2023
- Released by Arizona on March 10, 2023
- Signed a one-year contract extension with the Cardinals on Sept. 9, 2022
- Signed a two-year contract with Arizona on March 18, 2021
- Traded to the N.Y. Giants on Oct. 23, 2020 for a sixth-round pick (201st overall, Rodarius Williams) in the 2021 NFL Draft
- Signed a one-year contract with the Giants on March 14, 2019
- Signed a four-year contract with the Cardinals on May 14, 2015
- Drafted by Arizona in the second round (58th overall) in the 2015 NFL Draft

COLLEGE

- In three seasons at Missouri (2012-14), appeared in 39 games (13 starts) and registered 143 tackles, 33 tackles for loss, 16.5 sacks, five forced fumbles, five fumble recoveries and one interception
- Returned a fumble recovery 30 yards for a TD (2014) and his only career interception 70 yards for a TD (2013)
- Voted a team co-captain by his teammates as a senior in 2014
- Started 13 games and earned second-team All-SEC honors from the league's coaches and was an Associated Press honorable mention All-SEC selection as well
- Registered 78 tackles, 20 tackles for loss, 10.0 sacks, three forced fumbles, three fumble recoveries and 12 quarterback hurries in 2014
- Earned MVP honors at the Citrus Bowl with a game-high 10 tackles, four tackles for loss, one forced fumble and 1.5 sacks Led Missouri's defensive lineman with 55 tackles in 2013, adding 13 tackles for loss and 6.5 sacks with eight passes defensed
- Appeared in all 12 games in 2012, playing primarily on special teams in his first season with Missouri after transferring from Hutchinson Junior College
- Recorded 90 tackles, 26 for loss, 10.0 sacks, five forced fumbles and a pair of interceptions as a freshman at Hutchinson, IC in 2010.

PITTSBURGH STEELERS

PERSONAL

- Record-setting running back and linebacker at Affton (St. Louis, Mo.) High School
- As a senior in 2011, ran for a record 2,264 yards and 30 TDs while collecting 108 tackles and 10.0 sacks
- Registered a school-record 168 tackles and 16.0 sacks as a junior in 2010, while rushing for 1,139 yards and 16 TDs
- Team captain each of his final two years
- His high school number (#2) was retired in May 2015
- Hosted his fifth annual free youth football camp in his hometown of St. Louis in June of 2023

REGULAR SEASON COMPARISON: DEFENSIVE - INDIANAPOLIS COLTS

			T	ACKLES									MISC	
DATE OPP	W/L	GP/GS	TOT	SOLO	ASST	SACK	YDS.	INT	TFL	PD	QBH	TD	FF	FR
9/17/17 ARZ @ IND	Ŵ	S	4	4	0	0.0	0.0	0	0	0	1	0	0	0
12/25/21 ARZ vs. IND	L	P	2	1	1	0.0	0.0	0	0	0	1	0	0	0
TOTALS	1/1	2/1	6	5	1	0.0	0.0	n	n	n	2	n	n	n

				MARK	US G	OLDE	N'S I	NFL R	EGUL	AR SEA	SON I)EFE	NSIV	E ST/	ATIS	TICS										
							TAC	CKLES				IN	ITERC	EPTI	ONS			0. FI	UMB			S1			MIS	C
DATE	TEAM	GP	GS	TK	S	Α	TFL	YDS	SK	YDS	QBH	NO	YDS	LG	TD	PD	FF	FR	TD	YDS	TK	S A	FF	FR	S	Α
2015	Cardinals	15	6	30	20	10	4	11	4.0	29.0	12	0	0	0	0	0	2	0	0	0	1	1 0	0	0	0	0
2016	Cardinals	16	3	51	41	10	16	93	12.5	96.5	22	0	0	0	0	1	4	1	0	20	0	0 0	0	0	0	0
2017	Cardinals	4	4	11	11	0	1	8	0.0	0.0	4	0	0	0	0	0	0	0	0	0	0	0 0	0	0	0	0
2018	Cardinals	11	11	30	25	5	5	14	2.5	17.0	6	0	0	0	0	2	0	0	0	0	0	0 0	0	0	0	0
2019	Giants	16	16	72	37	35	13	60	10.0	71.5	27	0	0	0	0	0	0	1	1	42	0	0 0	0	0	0	0
2020	Giants	7	1	10	4	6	2	10	1.5	8.5	6	0	0	0	0	1	0	0	0	0	0	0 0	0	0	0	0
							We	nt fror	n N.Y.	Giants	to Ariz	ona.														
2020	Cardinals	9	8	23	13	10	4	32	3.0	25.0	14	1	1	1	0	2	1	1	0	30	0	0 0	0	0	0	0
2020	TOTAL	16	9	33	17	16	6	42	4.5	33.5	20	1	1	1	0	3	1	1	0	30	0	0 0	0	0	0	0
2021	Cardinals	16	5	48	33	15	10	57	11.0	50.0	19	0	0	0	0	1	4	2	0	0	0	0 0	0	0	0	0
2022	Cardinals	17	14	48	22	26	7	21	2.5	14.5	20	0	0	0	0	0	0	0	0	0	0	0 0	0	0	0	0
2023	Steelers	12	0	11	9	2	3	16	3.0	16.0	5	0	0	0	0	0	0	0	0	0	0	0 0	0	0	0	0
NFL TO	TALS	123	68	334	215	119	65	322	50.0	328.0	135	1	1	1	0	7	11	5	1	92	1	1 0	0	0	0	0

				MA	\RK	US	GOLE	EN'S	NFL	POST	SEASO	N DE	FENS	IVE S	TATI	STIC	S										
							T	ACKLE	S			I	NTER	CEPTI	ONS			0. F	UMB				ST			MIS	SC
DATE	TEAM	GP	GS	TK	S	Α	TFL	YDS	SK	YDS	QBH	NO	YDS	LG	TD	PD	FF	FR	TD	YDS	TK	S	Α	FF	FR	S	Α
2015	Cardinals	2	2	10	4	6	1	1	0.0	0.0	- 1	0	0	0	0	0	0	0	0	0	0	0	0	0	0	0	0
2021	Cardinals	1	0	3	2	1	1	7	1.0	7.0	1	0	0	0	0	0	0	0	0	0	0	0	0	0	0	0	0
NFL TO	TALS	3	2	13	6	7	2	8	1.0	7.0	2	0	0	0	0	0	0	0	0	0	0	0	0	0	0	0	0

SINGLE-GAME HIGHS: DEFENSIVE

Tackles For Loss

Interceptions

Interception Return Yards Special Teams Tackles

Total Tackles	10 at San Francisco 49ers, Oct 06, 2016
	8 at Seattle Seahawks, Oct 16, 2022

Solo Tackles 8 at Detroit Lions, Dec 19, 2021

7 vs. San Francisco 49ers. Oct 28, 2018

3.0 at San Francisco 49ers, Nov 07, 2021

Sacks

Solo Tackles

2.5 at Los Angeles Rams, Jan 01, 2017 Passes Defensed

1 at Tennessee Titans, Sep 12, 2021

1 at New England Patriots, Nov 29, 2020

...5 more at 1.

Forced Fumbles 1 vs. Houston Texans, Oct 24, 2021

1 at Cleveland Browns, Oct 17, 2021

...9 more at 1.

Fumble Recoveries 1 vs. Houston Texans, Oct 24, 2021

1 at Tennessee Titans, Sep 12, 2021

...3 more at 1.

SINGLE-GAME HIGHS - POSTSEASON: DEFENSIVE

Total Tackles 7 at Carolina Panthers, Jan 24, 2016

3 at Los Angeles Rams, Jan 17, 2022 3 vs. Green Bay Packers, Jan 16, 2016

2 at Los Angeles Rams, Jan 17, 2022

2 at Carolina Panthers, Jan 24, 2016

2 vs. Green Bay Packers, Jan 16, 2016

1.0 at Los Angeles Rams, Jan 17, 2022 Tackles For Loss 1 at Los Angeles Rams, Jan 17, 2022

1 at Carolina Panthers, Jan 24, 2016

3 at San Francisco 49ers, Nov 07, 2021

1 at New England Patriots, Nov 29, 2020 1 at New England Patriots, Nov 29, 2020

3 at Chicago Bears, Nov 24, 2019

1 vs. St. Louis Rams, Oct 04, 2015

30 at New York Giants, Dec 13, 2020

...1 more at 3.

Longest Opp Fumble Return 42 at New England Patriots, Oct 10, 2019

PITTSBURGH STEELERS

						T	ACKLE	S			ll ll	ITERC	EPTI	ONS			0. F	UMB				ST			MIS	C		
DATE	OPPONENT	P/S	TK	S	Α	SK	YDS	TFL	YDS	QBH	NO	YDS	LG	TD	PD	FF	FR	TD	YDS	TK	S	Α	FF	FR	S	Α	W/L	SCORE
09/10	49ers	P	3	3	0	0.0	0.0	0	0	0	0	0	0	0	0	0	0	0	0	0	0	0	0	0	0	0	L	7-30
09/18	Browns	P	2	1	1	1.0	3.0	1	3	1	0	0	0	0	0	0	0	0	0	0	0	0	0	0	0	0	W	26-22
09/24	at Raiders	P	2	1	1	1.0	6.0	1	6	1	0	0	0	0	0	0	0	0	0	0	0	0	0	0	0	0	W	23-18
10/01	at Texans	P	0	0	0	0.0	0.0	0	0	0	0	0	0	0	0	0	0	0	0	0	0	0	0	0	0	0	L	6-30
10/08	Ravens	P	0	0	0	0.0	0.0	0	0	1	0	0	0	0	0	0	0	0	0	0	0	0	0	0	0	0	W	17-10
10/22	at Rams	P	0	0	0	0.0	0.0	0	0	0	0	0	0	0	0	0	0	0	0	0	0	0	0	0	0	0	W	24-17
10/29	Jaguars	P	3	3	0	0.0	0.0	0	0	0	0	0	0	0	0	0	0	0	0	0	0	0	0	0	0	0	L	10-20
11/02	Titans	P	1	1	0	1.0	7.0	1	7	1	0	0	0	0	0	0	0	0	0	0	0	0	0	0	0	0	W	20-16
11/12	Packers	P	0	0	0	0.0	0.0	0	0	0	0	0	0	0	0	0	0	0	0	0	0	0	0	0	0	0	W	23-19
11/19	at Browns	P	0	0	0	0.0	0.0	0	0	0	0	0	0	0	0	0	0	0	0	0	0	0	0	0	0	0	L	10-13
11/26	at Bengals	P	0	0	0	0.0	0.0	0	0	0	0	0	0	0	0	0	0	0	0	0	0	0	0	0	0	0	W	16-10
12/03	Cardinals	P	0	0	0	0.0	0.0	0	0	1	0	0	0	0	0	0	0	0	0	0	0	0	0	0	0	0	L	10-24
12/07	Patriots									,			NAC	TIVE												- 1	L	18-21
2023 TO	TALS	12-0	11	9	2	3.0	16.0	3	16	5	0	0	0	0	0	0	0	0	0	0	0	0	0	0	0	0	7-6	

2022 GAME-BY-GAME REGULAR-SEASON STATISTICS (CARDINALS)

						TA	CKLES	3			IN	TERC	EPTI	ONS			0. Fl	JMB				ST			MIS	C		
DATE	OPPONENT	P/S	TK	S	Α	SK	YDS	TFL	YDS	QBH	NO	YDS	LG	TD	PD	FF	FR	TD	YDS	TK	S	Α	FF	FR	S	Α	W/L	SCORE
09/11	Chiefs	S	1	1	0	0.0	0.0	0	0	2	0	0	0	0	0	0	0	0	0	0	0	0	0	0	0	0	L	21-44
09/18	at Raiders	S	2	0	2	0.0	0.0	0	0	1	0	0	0	0	0	0	0	0	0	0	0	0	0	0	0	0	W	29-23+
09/25	Rams	S	1	1	0	0.0	0.0	0	0	2	0	0	0	0	0	0	0	0	0	0	0	0	0	0	0	0	L	12-20
10/02	at Panthers	S	4	2	2	0.0	0.0	1	2	0	0	0	0	0	0	0	0	0	0	0	0	0	0	0	0	0	W	26-16
10/09	Eagles	S	0	0	0	0.0	0.0	0	0	0	0	0	0	0	0	0	0	0	0	0	0	0	0	0	0	0	L	17-20
10/16	at Seahawks	S	8	4	4	1.0	6.0	2	7	1	0	0	0	0	0	0	0	0	0	0	0	0	0	0	0	0	L	9-19
10/20	Saints	P	2	1	1	0.0	0.0	0	0	1	0	0	0	0	0	0	0	0	0	0	0	0	0	0	0	0	W	42-34
10/30	at Vikings	P	4	2	2	0.0	0.0	1	2	2	0	0	0	0	0	0	0	0	0	0	0	0	0	0	0	0	L	26-34
11/06	Seahawks	S	6	3	3	0.5	2.5	1	0	4	0	0	0	0	0	0	0	0	0	0	0	0	0	0	0	0	L	21-31
11/13	at Rams	S	2	0	2	0.0	0.0	0	0	1	0	0	0	0	0	0	0	0	0	0	0	0	0	0	0	0	W	27-17
11/21	49ers	P	1	1	0	0.0	0.0	0	0	1	0	0	0	0	0	0	0	0	0	0	0	0	0	0	0	0	L	10-38
11/27	Chargers	S	1	0	1	0.0	0.0	0	0	2	0	0	0	0	0	0	0	0	0	0	0	0	0	0	0	0	L	24-25
12/12	Patriots	S	2	1	1	0.0	0.0	1	4	0	0	0	0	0	0	0	0	0	0	0	0	0	0	0	0	0	L	13-27
12/18	at Broncos	S	7	5	2	1.0	6.0	1	6	2	0	0	0	0	0	0	0	0	0	0	0	0	0	0	0	0	L	15-24
12/25	Buccaneers	S	4	0	4	0.0	0.0	0	0	0	0	0	0	0	0	0	0	0	0	0	0	0	0	0	0	0	L	16-19+
01/01	at Falcons	S	1	1	0	0.0	0.0	0	0	0	0	0	0	0	0	0	0	0	0	0	0	0	0	0	0	0	L	19-20
01/08	at 49ers	S	2	0	2	0.0	0.0	0	0	1	0	0	0	0	0	0	0	0	0	0	0	0	0	0	0	0	L	13-38
2022 TO		17-14	48	22	26	2.5	14.5	7	21	20	0	0	0	0	0	0	0	0	0	0	0	0	0	0	0	0	4-13	

2021 GAME-BY-GAME REGULAR-SEASON STATISTICS (CARDINALS)

						TA	CKLES				IN	TERC	EPTI	ONS			0. FI	JMB				ST			MIS	C		
DATE	OPPONENT	P/S	TK	S	Α	SK	YDS	TFL	YDS	QBH	NO	YDS	LG	TD	PD	FF	FR	TD	YDS	TK	S	Α	FF	FR	S	Α	W/L	SCORE
09/12	at Titans	Р	1	0	1	0.0	0.0	0	0	0	0	0	0	0	1	0	1	0	0	0	0	0	0	0	0	0	W	38-13
09/19	Vikings	Р	3	2	1	1.0	2.0	0	0	0	0	0	0	0	0	1	0	0	0	0	0	0	0	0	0	0	W	34-33
09/26	at Jaguars	Р	2	1	1	1.0	6.0	1	6	2	0	0	0	0	0	0	0	0	0	0	0	0	0	0	0	0	W	31-19
10/03	at Rams	S	2	2	0	0.0	0.0	0	0	1	0	0	0	0	0	1	0	0	0	0	0	0	0	0	0	0	W	37-20
10/10	49ers	Р	3	2	1	0.0	0.0	0	0	0	0	0	0	0	0	0	0	0	0	0	0	0	0	0	0	0	W	17-10
10/17	at Browns	S	5	4	1	2.0	6.0	1	6	2	0	0	0	0	0	1	0	0	0	0	0	0	0	0	0	0	W	37-14
10/24	Texans	S	3	2	1	2.0	17.0	1	9	3	0	0	0	0	0	1	1	0	0	0	0	0	0	0	0	0	W	31-5
10/28	Packers	S	5	2	3	0.0	0.0	0	0	2	0	0	0	0	0	0	0	0	0	0	0	0	0	0	0	0	L	21-24
11/07	at 49ers	Р	5	3	2	3.0	14.0	3	14	3	0	0	0	0	0	0	0	0	0	0	0	0	0	0	0	0	W	31-17
11/14	Panthers	Р	1	1	0	0.0	0.0	0	0	1	0	0	0	0	0	0	0	0	0	0	0	0	0	0	0	0	L	10-34
11/21	at Seahawks	S	3	3	0	1.0	5.0	2	19	1	0	0	0	0	0	0	0	0	0	0	0	0	0	0	0	0	W	23-13
12/05	at Bears	Р	2	0	2	0.0	0.0	0	0	0	0	0	0	0	0	0	0	0	0	0	0	0	0	0	0	0	W	33-22
12/13	Rams	Р	0	0	0	0.0	0.0	0	0	1	0	0	0	0	0	0	0	0	0	0	0	0	0	0	0	0	L	23-30
12/19	at Lions	Р	8	8	0	1.0	0.0	2	3	2	0	0	0	0	0	0	0	0	0	0	0	0	0	0	0	0	L	12-30
12/25	Colts	Р	2	1	1	0.0	0.0	0	0	1	0	0	0	0	0	0	0	0	0	0	0	0	0	0	0	0	L	16-22
01/02	at Cowboys										R	ESERV	E/C	OVID-	19												W	25-22
01/09	Seahawks	Р	3	2	1	0.0	0.0	0	0	0	0	0	0	0	0	0	0	0	0	0	0	0	0	0	0	0	L	30-38
2021 TO	TALS	16-5	48	33	15	11.0	50.0	10	57	19	0	0	0	0	1	4	2	0	0	0	0	0	0	0	0	0	11-6	

2020 GAME-BY-GAME REGULAR-SEASON STATISTICS (GIANTS/CARDINALS)

						TA	CKLES	S			IN	TERC	EPT	ONS			0. F	JMB				ST			MIS	C		
DATE	OPPONENT	P/S	TK	S	Α	SK	YDS	TFL	YDS	QBH	NO	YDS	LG	TD	PD	FF	FR	TD	YDS	TK	S	Α	FF	FR	S	Α	W/L	SCORE
09/14	Steelers	Р	2	2	0	0.0	0.0	1	5	0	0	0	0	0	0	0	0	0	0	0	0	0	0	0	0	0	L	16-26
09/20	at Bears	Р	1	0	1	0.0	0.0	0	0	0	0	0	0	0	0	0	0	0	0	0	0	0	0	0	0	0	L	13-17
09/27	49ers	Р	2	0	2	0.0	0.0	0	0	1	0	0	0	0	0	0	0	0	0	0	0	0	0	0	0	0	L	9-36
10/04	at Rams	Р	1	0	1	0.0	0.0	0	0	0	0	0	0	0	0	0	0	0	0	0	0	0	0	0	0	0	L	9-17
10/11	at Cowboys	Р	3	1	2	0.5	3.5	0	0	2	0	0	0	0	0	0	0	0	0	0	0	0	0	0	0	0	L	34-37
10/18	Football Team	S	0	0	0	0.0	0.0	0	0	1	0	0	0	0	1	0	0	0	0	0	0	0	0	0	0	0	W	20-19
10/22	at Eagles	Р	1	1	0	1.0	5.0	1	5	2	0	0	0	0	0	0	0	0	0	0	0	0	0	0	0	0	L	21-22
										٧	Vent f	rom G	iant	to C	ard	inals												
11/08	Dolphins	P	5	2	3	1.0	6.0	1	6	1	0	0	0	0	1	0	0	0	0	0	0	0	0	0	0	0	L	31-34
11/15	Bills	S	1	0	1	0.0	0.0	0	0	1	0	0	0	0	0	0	0	0	0	0	0	0	0	0	0	0	W	32-30
11/19	at Seahawks	S	0	0	0	0.0	0.0	0	0	3	0	0	0	0	0	0	0	0	0	0	0	0	0	0	0	0	L	21-28
11/29	at Patriots	S	3	2	1	0.0	0.0	1	8	0	1	1	1	0	1	0	0	0	0	0	0	0	0	0	0	0	L	17-20
12/06	Rams	S	2	2	0	0.0	0.0	0	0	3	0	0	0	0	0	0	0	0	0	0	0	0	0	0	0	0	L	28-38
12/13	at Giants	S	2	2	0	1.0	11.0	0	0	1	0	0	0	0	0	1	1	0	30	0	0	0	0	0	0	0	W	26-7
12/20	Eagles	S	5	2	3	0.0	0.0	1	10	1	0	0	0	0	0	0	0	0	0	0	0	0	0	0	0	0	W	33-26
12/26	49ers	S	2	1	1	0.0	0.0	0	0	1	0	0	0	0	0	0	0	0	0	0	0	0	0	0	0	0	L	12-20
01/03	at Rams	S	3	2	1	1.0	8.0	- 1	8	3	0	0	0	0	0	0	0	0	0	0	0	0	0	0	0	0	L	7-18
2020 TO	TALS	16-9	33	17	16	4.5	33.5	6	42	20	1	1	1	0	3	1	1	0	30	0	0	0	0	0	0	0	4-12	

2019 GAME-BY-GAME REGULAR-SEASON STATISTICS (GIANTS)

																	,		-,									
						TA	CKLES				- IN	ITERC	EPTI	ONS			0. FI	UMB				ST			MIS	C		
DATE	OPPONENT	P/S	TK	S	Α	SK	YDS	TFL	YDS	QBH	NO	YDS	LG	TD	PD	FF	FR	TD	YDS	TK	S	Α	FF	FR	S	Α	W/L	SCORE
09/08	at Cowboys	S	1	0	1	0.0	0.0	0	0	0	0	0	0	0	0	0	0	0	0	0	0	0	0	0	0	0	L	17-35
09/15	Bills	S	6	3	3	1.0	5.5	0	0	2	0	0	0	0	0	0	0	0	0	0	0	0	0	0	0	0	L	14-28
09/22	at Buccaneers	S	5	3	2	2.0	8.0	2	8	4	0	0	0	0	0	0	0	0	0	0	0	0	0	0	0	0	W	32-31
09/29	Redskins	S	2	0	2	0.5	5.0	0	0	3	0	0	0	0	0	0	0	0	0	0	0	0	0	0	0	0	W	24-3
10/06	Vikings	S	5	3	2	1.0	7.0	1	7	1	0	0	0	0	0	0	0	0	0	0	0	0	0	0	0	0	L	10-28
10/10	at Patriots	S	3	0	3	0.5	3.5	0	0	1	0	0	0	0	0	0	1	1	42	0	0	0	0	0	0	0	L	14-35
10/20	Cardinals	S	5	3	2	0.0	0.0	0	0	0	0	0	0	0	0	0	0	0	0	0	0	0	0	0	0	0	L	21-27
10/27	at Lions	S	7	5	2	0.5	4.5	1	1	2	0	0	0	0	0	0	0	0	0	0	0	0	0	0	0	0	L	26-31
11/04	Cowboys	S	5	3	2	0.0	0.0	1	0	0	0	0	0	0	0	0	0	0	0	0	0	0	0	0	0	0	L	18-37
11/10	at Jets	S	4	2	2	1.0	7.0	2	11	2	0	0	0	0	0	0	0	0	0	0	0	0	0	0	0	0	L	27-34
11/24	at Bears	S	4	3	1	1.0	7.0	3	9	1	0	0	0	0	0	0	0	0	0	0	0	0	0	0	0	0	L	14-19
12/01	Packers	S	8	4	4	0.0	0.0	0	0	1	0	0	0	0	0	0	0	0	0	0	0	0	0	0	0	0	L	13-31
12/09	at Eagles	S	2	2	0	1.0	12.0	1	12	4	0	0	0	0	0	0	0	0	0	0	0	0	0	0	0	0	L	17-23+
12/15	Dolphins	S	3	1	2	0.5	5.0	0	0	3	0	0	0	0	0	0	0	0	0	0	0	0	0	0	0	0	W	36-20
12/22	at Redskins	S	5	3	2	1.0	7.0	2	12	3	0	0	0	0	0	0	0	0	0	0	0	0	0	0	0	0	W	41-35+
12/29	Eagles	S	7	2	5	0.0	0.0	0	0	0	0	0	0	0	0	0	0	0	0	0	0	0	0	0	0	0	L	17-34
2019 TO	TALS	16-16	72	37	35	10.0	71.5	13	60	27	0	0	0	0	0	0	1	1	42	0	0	0	0	0	0	0	4-12	
+ - Overtim	ne																		,									

2018 GAME-BY-GAME REGULAR-SEASON STATISTICS (CARDINALS)

																	,			,									
						T/	CKLE	S				INTE	RCE	PTIC	ONS			0. Fl	JMB				ST			MIS	C		
DATE	OPPONENT	P/S	TK	S	Α	SK	YDS	TFL	YDS	QBH	NO) YD	S	LG	TD	PD	FF	FR	TD	YDS	TK	S	Α	FF	FR	S	Α	W/L	SCORE
09/09	Redskins									[L	EGA	.CY] I	NJU	IRED	/DID	NO.	T PL	ΑY										L	6-24
09/16	at Rams									[L	EGA	CY] I	NJU	IRED	/DID	NO.	T PL	ΑY										L	0-34
09/23	Bears	S	0	0	0	0.0	0.0	0	0	0	()	0	0	0	0	0	0	0	0	0	0	0	0	0	0	0	L	14-16
09/30	Seahawks	S	2	2	0	0.0	0.0	0	0	0	()	0	0	0	0	0	0	0	0	0	0	0	0	0	0	0	L	17-20
10/07	at 49ers									[L	EGA	CY] I	NJU	IRED	/DID	NO	T PL	ΑY										W	28-18
10/14	at Vikings	S	3	2	1	0.5	4.0	0	0	2	()	0	0	0	1	0	0	0	0	0	0	0	0	0	0	0	L	17-27
10/18	Broncos	S	2	2	0	0.0	0.0	1	0	1	()	0	0	0	0	0	0	0	0	0	0	0	0	0	0	0	L	10-45
10/28	49ers	S	7	7	0	1.0	8.0	2	8	1	()	0	0	0	1	0	0	0	0	0	0	0	0	0	0	0	W	18-15
11/11	at Chiefs	S	3	2	1	0.0	0.0	1	1	0	()	0	0	0	0	0	0	0	0	0	0	0	0	0	0	0	L	14-26
11/18	Raiders	S	5	5	0	0.0	0.0	0	0	0	()	0	0	0	0	0	0	0	0	0	0	0	0	0	0	0	L	21-23
11/25	at Chargers	S	2	1	1	0.0	0.0	0	0	0	()	0	0	0	0	0	0	0	0	0	0	0	0	0	0	0	L	10-45
12/02	at Packers	S	3	1	2	0.0	0.0	0	0	1	()	0	0	0	0	0	0	0	0	0	0	0	0	0	0	0	W	20-17
12/09	Lions	S	1	1	0	0.0	0.0	0	0	0	()	0	0	0	0	0	0	0	0	0	0	0	0	0	0	0	L	3-17
12/16	at Falcons	S	2	2	0	1.0	5.0	1	5	1	(-	0	0	0	0	0	0	0	0	0	0	0	0	0	0	0	L	14-40
12/23	Rams											CY] I																L	9-31
12/30	at Seahawks									[L	EGA	CY] I	NJU	IRED	/DID	NO	T PL	AY										L	24-27
2018 TC	TALS	11-11	30	25	5	2.5	17.0	5	14	6	()	0	0	0	2	0	0	0	0	0	0	0	0	0	0	0	3-13	

2017 GAME-BY-GAME REGULAR-SEASON STATISTICS (CARDINALS)

																			.,									
						T/	ACKLE	S			- 11	ITERC	EPTI	ONS		- (D. F	UMB				ST			MIS	C		
DATE	OPPONENT	P/S	TK	S	Α	SK	YDS	TFL	YDS	QBH	NO	YDS	LG	TD	PD	FF	FR	TD	YDS	TK	S	Α	FF	FR	S	Α	W/L	SCORE
09/10	at Lions	S	1	1	0	0.0	0.0	0	0	0	0	0	0	0	0	0	0	0	0	0	0	0	0	0	0	0	L	23-35
09/17	at Colts	S	4	4	0	0.0	0.0	0	0	1	0	0	0	0	0	0	0	0	0	0	0	0	0	0	0	0	W	16-13+
09/25	Cowboys	S	3	3	0	0.0	0.0	1	8	3	0	0	0	0	0	0	0	0	0	0	0	0	0	0	0	0	L	17-28
10/01	49ers	S	3	3	0	0.0	0.0	0	0	0	0	0	0	0	0	0	0	0	0	0	0	0	0	0	0	0	W	18-15+
10/08	at Eagles											INJU	RED F	RESER	RVE												L	7-34
10/15	Buccaneers											INJU	RED F	RESER	RVE												W	38-33
10/22	at Rams											INJU	RED F	RESEF	RVE												L	0-33
11/05	at 49ers											INJU	RED F	RESEF	RVE												W	20-10
11/09	Seahawks											INJU	RED F	RESEF	RVE												L	16-22
11/19	at Texans											INJU	RED F	RESEF	RVE												L	21-31
11/26	Jaguars											INJU	RED F	RESEF	RVE												W	27-24
12/03	Rams											INJU	RED F	RESEF	RVE												L	16-32
12/10	Titans											INJU	RED F	RESEF	RVE												W	12-7
12/17	at Redskins											INJU	RED F	RESEF	RVE												L	15-20
12/24	Giants											INJU	RED F	RESEF	RVE												W	23-0
12/31	at Seahawks											INJU	RED F	RESEF	RVE												W	26-24
2017 TO	TALS	4-4	11	11	0	0.0	0.0	1	8	4	0	0	0	0	0	0	0	0	0	0	0	0	0	0	0	0	8-8	

^{+ -} Overtime

2016 GAME-BY-GAME REGULAR-SEASON STATISTICS (CARDINALS)

						TA	CKLES				- IN	ITERC	EPTI	ONS			0. Fl	JMB				ST			MIS	C		
DATE	OPPONENT	P/S	TK	S	Α	SK	YDS	TFL	YDS	QBH	NO	YDS	LG	TD	PD	FF	FR	TD	YDS	TK	S	Α	FF	FR	S	Α	W/L	SCORE
09/11	Patriots	Р	2	2	0	1.0	2.0	1	1	0	0	0	0	0	0	1	0	0	0	0	0	0	0	0	0	0	L	21-23
09/18	Buccaneers	Р	2	1	1	1.0	9.0	1	9	2	0	0	0	0	0	0	0	0	0	0	0	0	0	0	0	0	W	40-7
09/25	at Bills	S	6	4	2	1.0	8.0	1	8	1	0	0	0	0	0	0	0	0	0	0	0	0	0	0	0	0	L	18-33
10/02	Rams	Р	2	2	0	1.0	14.0	1	14	2	0	0	0	0	0	0	0	0	0	0	0	0	0	0	0	0	L	13-17
10/06	at 49ers	S	10	7	3	2.0	12.5	2	4	3	0	0	0	0	0	0	0	0	0	0	0	0	0	0	0	0	W	33-21
10/17	Jets	Р	2	2	0	0.0	0.0	0	0	0	0	0	0	0	0	0	0	0	0	0	0	0	0	0	0	0	W	28-3
10/23	Seahawks	P	2	2	0	0.0	0.0	0	0	1	0	0	0	0	0	1	0	0	0	0	0	0	0	0	0	0	T	6-6+
10/30	at Panthers	Р	3	1	2	0.0	0.0	1	3	0	0	0	0	0	0	0	0	0	0	0	0	0	0	0	0	0	L	20-30
11/13	49ers	Р	2	2	0	0.0	0.0	0	0	2	0	0	0	0	0	0	0	0	0	0	0	0	0	0	0	0	W	23-20
11/20	at Vikings	S	3	2	1	0.0	0.0	1	4	1	0	0	0	0	0	0	0	0	0	0	0	0	0	0	0	0	L	24-30
11/27	at Falcons	Р	1	1	0	1.0	6.0	1	6	2	0	0	0	0	0	0	0	0	0	0	0	0	0	0	0	0	L	19-38
12/04	Redskins	Р	2	2	0	0.0	0.0	0	0	2	0	0	0	0	0	0	1	0	20	0	0	0	0	0	0	0	W	31-23
12/11	at Dolphins	Р	5	5	0	0.0	0.0	2	2	0	0	0	0	0	0	0	0	0	0	0	0	0	0	0	0	0	L	23-26
12/18	Saints	Р	2	2	0	1.0	7.0	0	0	1	0	0	0	0	0	1	0	0	0	0	0	0	0	0	0	0	L	41-48
12/24	at Seahawks	Р	3	3	0	2.0	18.0	2	18	3	0	0	0	0	0	0	0	0	0	0	0	0	0	0	0	0	W	34-31
01/01	at Rams	Р	4	3	1	2.5	20.0	3	24	2	0	0	0	0	1	1	0	0	0	0	0	0	0	0	0	0	W	44-6
2016 TO	TALS	16-3	51	41	10	12.5	96.5	16	93	22	0	0	0	0	1	4	1	0	20	0	0	0	0	0	0	0	7-8-1	

^{+ -} Overtime

2015 GAME-BY-GAME REGULAR-SEASON STATISTICS (CARDINALS)

													• • • •	•		,			,									
				TACKLES									INTERCEPTIONS							ST					MIS	C		
DATE	OPPONENT	P/S	TK	S	Α	SK	YDS	TFL	YDS	QBH	NO	YDS	LG	TD	PD	FF	FR	TD	YDS	TK	S	Α	FF	FR	S	Α	W/L	SCORE
09/13	Saints	Р	3	1	2	0.0	0.0	0	0	1	0	0	0	0	0	0	0	0	0	0	0	0	0	0	0	0	W	31-19
09/20	at Bears	Р	1	0	1	0.5	5.0	0	0	1	0	0	0	0	0	0	0	0	0	0	0	0	0	0	0	0	W	48-23
09/27	49ers	Р	1	1	0	0.0	0.0	0	0	0	0	0	0	0	0	0	0	0	0	0	0	0	0	0	0	0	W	47-7
10/04	Rams	Р	2	1	1	0.5	3.5	0	0	1	0	0	0	0	0	0	0	0	0	1	1	0	0	0	0	0	L	22-24
10/11	at Lions	Р	1	1	0	0.0	0.0	0	0	2	0	0	0	0	0	0	0	0	0	0	0	0	0	0	0	0	W	42-17
10/18	at Steelers	S	6	4	2	0.0	0.0	2	2	0	0	0	0	0	0	0	0	0	0	0	0	0	0	0	0	0	L	13-25
10/26	Ravens	S	0	0	0	0.0	0.0	0	0	0	0	0	0	0	0	0	0	0	0	0	0	0	0	0	0	0	W	26-18
11/01	at Browns	S	1	1	0	0.0	0.0	1	8	1	0	0	0	0	0	0	0	0	0	0	0	0	0	0	0	0	W	34-20
11/15	at Seahawks	P	0	0	0	0.0	0.0	0	0	1	0	0	0	0	0	0	0	0	0	0	0	0	0	0	0	0	W	39-32
11/22	Bengals	P	3	3	0	1.0	7.0	0	0	1	0	0	0	0	0	1	0	0	0	0	0	0	0	0	0	0	W	34-31
11/29	at 49ers	P	2	1	1	0.5	3.5	0	0	1	0	0	0	0	0	0	0	0	0	0	0	0	0	0	0	0	W	19-13
12/06	at Rams	S	1	1	0	0.0	0.0	0	0	0	0	0	0	0	0	0	0	0	0	0	0	0	0	0	0	0	W	27-3
12/10	Vikings	S	2	2	0	0.0	0.0	0	0	0	0	0	0	0	0	0	0	0	0	0	0	0	0	0	0	0	W	23-20
12/20	at Eagles	P	4	3	1	1.0	6.0	0	0	2	0	0	0	0	0	1	0	0	0	0	0	0	0	0	0	0	W	40-17
12/27	Packers	S	3	1	2	0.5	4.0	1	1	1	0	0	0	0	0	0	0	0	0	0	0	0	0	0	0	0	W	38-8
01/03	Seahawks									[LE	GAC	Y] INJI	URED)/DID	NO	T PL/	٩Y										L	6-36
2015 TOTALS		15-6	30	20	10	4.0	29.0	4	11	12	0	0	0	0	0	2	0	0	0	1	1	0	0	0	0	0	13-3	

2021 GAME-BY-GAME POSTSEASON STATISTICS (CARDINALS)

																			-									
	TACKLES								l II	ITERC	EPT	ONS			ST					MIS	C							
DATE	OPPONENT	P/S	TK	S	Α	SK	YDS	TFL	YDS	QBH	NO	YDS	LG	TD	PD	FF	FR	TD	YDS	TK	S	Α	FF	FR	S	Α	W/L	SCORE
01/17	at Rams	P	3	2	1	1.0	7.0	1	7	1	0	0	0	0	0	0	0	0	0	0	0	0	0	0	0	0	L	11-34
2021 TOTALS 1-0			3	2	1	1.0	7.0	1	7	1	0	0	0	0	0	0	0	0	0	0	0	0	0	0	0	0	0-1	

2015 GAME-BY-GAME POSTSEASON STATISTICS (CARDINALS)

			TACKLES									INTERCEPTIONS						UMB				ST			MIS	C		
DATE	OPPONENT	P/S	TK	S	Α	SK	YDS	TFL	YDS	QBH	NO	YDS	LG	TD	PD	FF	FR	TD	YDS	TK	S	Α	FF	FR	S	Α	W/L	SCORE
01/16	Packers	S	3	2	1	0.0	0.0	0	0	1	0	0	0	0	0	0	0	0	0	0	0	0	0	0	0	0	W	26-20+
01/24	at Panthers	S	7	2	5	0.0	0.0	1	1	0	0	0	0	0	0	0	0	0	0	0	0	0	0	0	0	0	L	15-49
2015 TOTALS 2-2				4	6	0.0	0.0	1	1	1	Ω	0	0	0	n	0	n	n	0	n	n	n	n	0	0	n	1-1	

^{+ -} Overtime



NAJEE HARRIS

RUNNING BACK

HEIGHT: 6-1 WEIGHT: 242 RORN- March 9 1998

COLLEGE: Alahama

BIRTHPLACE Antinch CA HOW ACQUIRED: D1 '21 NFL EXPERIENCE: 3rd year

'21

PRO CAREER

- Has played in 34 regular-season games (34 starts)
- Has recorded 2,234 rushing yards and 14 rushing touchdowns on 579 attempts and added 115 catches for 696 yards and six receiving touchdowns
- First running back in franchise history to rush for at least 1,000 yards in each of his first two seasons in the NFL
- Went 430 scrimmage touches (347 rushes and 83 receptions) to open his career without a fumble, which was tied for seventh-most scrimmage touches without a fumble to open a career in NFL history
- His 2,234 rush yards are the sixth-most in the NFL since the start of the 2021 season
- His 2,930 scrimmage yards are the sixth-most by a running back in the NFL since the start of the 2021 season
- One of two players in the NFL with 2,200 or more rushing yards and 650 or more receiving yards since the start of the 2021 season
- One of two players in franchise history with 2,200 or more rushing yards and 650 or more receiving yards in the first two years in the NFL
- Selected to the Pro Bowl as a rookie in 2021
- Made NFL debut in Week 1 of 2021 (at Buffalo)
- Made NFL starting debut in Week 1 of 2021 (at Buffalo)

2022 (STEELERS)

- Started all 17 regular-season games
- Registered 1,034 rushing yards and seven rushing touchdowns on 272 carries and added on 41 receptions for 229 yards and three touchdowns
- Was voted one of the Steelers' two offensive team captains by his teammates
- Eclipsed 1,000 yards rushing for the second consecutive season
- Led the team in total touchdowns (10)
- Finished fourth in the AFC in rushes, tied-fifth in rushing touchdowns and sixth in rushing yards
- Ranked third in the League in rushes (164) and rushing yards (673) and tied-fifth in rushing touchdowns (five) after the Bye Week (Weeks 10 through 18)
- Broke off a 36-yard run in Week 10 vs. New Orleans, the Steelers' longest run of the season and longest run since he had a career-best 37-yard touchdown run in Week 17 vs. Cleveland in 2021
- His 56 rushing yards (on five carries) in Week 10 were the most by a Steelers running back in a first quarter since James Conner had 62 yards (on eight carries) in Week 5 of 2018 vs. Atlanta
- Recorded his first career game with multiple rushing touchdowns (two) in Week 11 vs. Cincinnati, leading the team with 20 carries for 90 yards along with 26 receiving yards on four receptions
- Notched his first game of the season and fourth of his career with 100-plus yards rushing in Week 17 at Baltimore, finishing with 111 rushing yards on 22 attempts
- His 111 rushing yards in Week 17 were the most by an opposing running back vs. Baltimore since Week 11 of 2020 (Derrick Henry, Tennessee, 133), the most by a Steelers running back vs. Baltimore since Week 4 of 2017 (Le'Veon Bell, 144) and eighth-most in series history
- Hauled in the game-winning touchdown on a 10-yard pass from QB Kenny Pickett with 56 seconds left in the fourth quarter in Week 17 at Baltimore

2021 (STEELERS)

- Started in all 17 games as a rookie
- His 307 carries, 1,200 rushing yards, 74 catches and 467 receiving yards are all ranked the most by a rookie running back in franchise history
- Was one of five rookie starters, marking the first time the Steelers started at least five rookies in a season opener since 1991
- His 381 touches without a fumble were the sixth-most by a rookie running back in NFL history
- Led all NFL running backs in receptions (74) and finished third among running backs in recieving yards (467) behind only Austin Ekeler (647) and Cordarrelle Patterson (548)
- Scored his first NFL touchdown a 25-yard TD catch from QB Ben Roethlisberger in the Steelers home opener (Week 2) vs Las Vegas
- Led the Steelers with 10 total touchdowns (seven rushing, three receiving)
- Caught 14 passes for 102 yards in Week 3 vs Cincinnati his 14 receptions were the most in franchise history by a running back and tied for the third-most in Steelers history by any player, tied for the seventh-most in League history by a running back
- In Week 3, became the fourth running back in franchise history to post a 100-yard receving game and the first since Le'Veon Bell (vs Cincinnati 12/4/17)
- Registered his first 100-yard rushing game in Week 5 vs Denver and repeated the feat in Week 10 vs Detroit
- Recorded the first multi-TD game of his career in Week 14 vs Minnesota (one pass TD, one rush TD)
- Led the NFL in touches (377) and finished second in yards after contact (609) behind only Jonathan Taylor

TRANSACTIONS

- Signed a four-year contract with Pittsburgh on May 25, 2021
- Drafted by the Steelers in the first round (24th overall) of the 2021 NFL Draft

PITTSBURGH STEELERS

COLLEGE

- One of the nation's top running back prospects who passed up on the NFL Draft to return for his senior season at Alabama
- Crimson Tide's all-time leader for total TDs in a career with 57 (46 rushing, 11 receiving)
- Alabama's career leader for rushing scores with 46, surpassing the previous record of 42 by Mark Ingram and Derrick Henry
- Totaled 3,843 career rushing yards to rank atop the Crimson Tide all-time list
- Amassed 4,624 all-purpose vards for his career, a total that is second all-time at Alabama
- Averaged 6.0 yards per carry for his career to rank third in Crimson Tide history (minimum 400 carries)
- Contributed 342 career points to finish fourth in Alabama annals.
- Recorded 13 games of 100-plus rushing yards in his career, including six as a junior and six in his final season (206 at Ole Miss; 152 vs. Georgia; 119 vs. Mississippi State: 145 at LSU: 178 vs. Florida: 125 vs. Notre Dame)
- 2020 Doak Walker Award winner, presented annually to the nation's top running back
- Unanimous first-team All-American (AFCA, Associated Press, FWAA, The Sporting News, Walter Camp) in 2020
- 2020 first-team All-American honors from CBS Sports and ESPN.com
- 2020 second-team All-American selection by Pro Football Focus and USA Today
- Selected as a semifinalist for the 2020 Maxwell Award 2020 first-team All-SEC honoree by both the AP and the league coaches
- Named to the SEC Community Service Team
- Finalist for the 2020 Jason Witten Man of the Year
- Led the nation in total TDs (30) and rushing TDs (26) in addition to scoring (180) in 2020
- Finished second for single-season rushing scores by an Alabama running back with 26 as a senior in 2020
- Totaled two or more rushing TDs in nine of 13 contests with at least one score in 11 games
- Led the SEC and finished third in Division I for rushing yards at 1,466
- Added 43 receptions for 425 yards and four TDs to his senior totals
- Totaled 1,891 all-purpose yards in 2020, good for sixth in Crimson Tide records for a single season
- Maxwell Player of the Week honoree following Ole Miss
- Picked up offensive player of the week accolades from the SEC and Walter Camp following the matchup with the Rebels
- 2020 SEC Championship Game MVP
- Earned offensive player of the week recognition from the Alabama coaches for his play at Ole Miss, Auburn, at LSU and Florida in Atlanta

PERSONAL

- A January 2017 early enrollee who was tabbed as the No. 1 overall prospect in the country by Rivals, Scout and PrepStar
- Unanimous five-star recruit by every major recruiting outlet
- Consensus top-rated player in the state of California
- Third-best prospect overall and No. 2 running back according to 247Composite
- Ranked ninth in the Top247
- 11 in ESPN 300 and the second-best running back nationally Played in the 2017 Army All-American Bowl
- Invited to participate in Nike's "The Opening" in 2015 and 2016
- Named MVP of the 2016 Rivals 100 Five-Star Challenge 2017 first-team Parade All-American
- 2016 Bobby Dodd National High School Running Back of the Year
- 2015 and 2016 first-team All-USA selection by USA Today
- Finished his career with 7,948 career rushing yards, the fourth-most in California high school football history
- Rushed for 2,776 yards and 36 TDs during his senior season
- Ran for 2,744 yards and 36 TDs as a junior in 2015 Rushed for 2,263 yards and 23 TDs in his sophomore campaign
- 2015 Cal-Hi Sports Mr. Football State Player of the Year
- Named the All-Metro Player of the Year by The San Francisco Chronicle in both 2015 and 2016
- Played for head coach John Lucido at Antioch
- Graduated with a degree in interdisciplinary studies

COMMUNITY

- His foundation partnered with Lowes to help renovate his childhood shelter
- Helped installed new appliances in the facility
- Helped pack and sort food for North Texas Food Bank
- Recorded videos to sick children staying at the Children's Hospital of Mobile, Alabama
- Da' Bigger Picture Foundation supports underserved families with areas of focus in education, homelessness, addressing hunger and utilizing sports a platform to develop life skills.

REGULAR SEASON COMPARISON: RECEIVING - INDIANAPOLIS COLTS

DATE OPP	W/L	GP/GS	REC	YDS.	AVG.	TD	LG	TGTS	YAC
11/28/22 PIT @ IND	W	S	1	4	4.0	0	4	1	8
TOTALS	1/0	1/1	1	4	4.0	0	4	1	8

	NAJEE HARRIS' NFL REGULAR SEASON RUSHING/RECEIVING STATISTICS														
							REC	EIVING							
DATE	TEAM	GP	GS	NO.	YDS.	AVG.	LG	TD	NO.	YDS.	AVG.	LG	TD		
2021									74	467	6.3	25t	3		
2022					1,034	3.8	36	7	41	229	5.6	19	3		
2023										149	6.2	32	0		
NFL TO	TOTALS 47 47 750 2,924 3.9 37T 1									845	6.1	32	6		

	NAJEE HARRIS' NFL POSTSEASON RUSHING/RECEIVING STATISTICS														
	RUSHING RECEIVING DATE TEAM GP GS NO. YDS. AVG. LG TD NO. YDS. AVG. LG														
DATE	TEAM	GP	GS	TD	NO.	YDS.	AVG.	LG	TD						
2021	Steelers	1	1	12	29	2.4	8	0	2	-1	-0.5	0	0		
NFL TO															

			NAJEE	HARRIS' NF	L REGULAR	SEASON I	RETURN STA	TISTICS							
	KICKOFF RETURNS PUNT RETURNS														
DATE															
2021	Steelers	0	0	0.0	0	0	0	0	0	0.0	0	0			
2022	Steelers	0	0	0.0	0	0	0	0	0	0.0	0	0			
2023	Steelers	0	0	0.0	0	0	0	0	0	0.0	0	0			
NFL TO	NFL TOTALS 0 0 0.0 0 0 0 0 0 0.0 0 0														

	NAJEE HARRIS' NFL POSTSEASON RETURN STATISTICS													
	KICKOFF RETURNS PUNT RETURNS													
DATE	TEAM	RET.	YDS.	AVG.	LG	TD	NO.	FC	YDS.	AVG.	LG	TD		
2021	Steelers	0	0	0.0	0	0	0	0	0	0.0	0	0		
NFL TO	IFL TOTALS 0 0 0.0 0 0 0 0 0 0.0 0													

SINGLE-GAME HIGHS: RUSHING/RECEIVING

28 vs. Cleveland Browns, Jan 03, 2022 Receiving Average 9.7 at Cleveland Browns, Oct 31, 2021 Rush Attempts 26 vs. Detroit Lions, Nov 14, 2021 8.6 vs. Las Vegas Raiders, Sep 19, 2021 ...1 more at 26. Longest Receptions 32 at Houston Texans, Oct 01, 2023 Rushing Yards 188 vs. Cleveland Browns, Jan 03, 2022 25t vs. Las Vegas Raiders, Sep 19, 2021 1 at Baltimore Ravens, Jan 01, 2023 122 vs. Denver Broncos, Oct 10, 2021 Receiving TDs Rushing Average 6.7 vs. Cleveland Browns, Jan 03, 2022 1 vs. Tampa Bay Buccaneers, Oct 16, 2022 6.6 at Cincinnati Bengals, Nov 26, 2023 ...4 more at 1. 206 vs. Cleveland Browns, Jan 03, 2022 Longest Runs 37t vs. Cleveland Browns, Jan 03, 2022 All-Purpose Yards 36 vs. New Orleans Saints, Nov 13, 2022 142 vs. Denver Broncos, Oct 10, 2021 Rushing TDs 2 vs. Cincinnati Rengals, Nov 20, 2022 1 more at 142 1 at Cincinnati Bengals, Nov 26, 2023 Most TDs 2 vs. Cincinnati Bengals, Nov 20, 2022 2 at Minnesota Vikings, Dec 09, 2021 ...15 more at 1. Receptions 14 vs. Cincinnati Bengals, Sep 26, 2021 Miscellaneous Tackles 1 vs. Las Vegas Raiders, Dec 24, 2022 6 vs. Las Vegas Raiders, Dec 24, 2022 1 vs. New York Jets, Oct 02, 2022 ...3 more at 6. ...3 more at 1. Receiving Yards 102 vs. Cincinnati Bengals, Sep 26, 2021 46 vs. Seattle Seahawks, Oct 17, 2021

SINGLE-GAME HIGHS - POSTSEASON: RUSHING/RECEIVING

Rush Attempts	12 at Kansas City Chiefs, Jan 16, 2022	Longest Runs	8 at Kansas City Chiefs, Jan 16, 2022
Rushing Yards	29 at Kansas City Chiefs, Jan 16, 2022		4 at Kansas City Chiefs, Jan 16, 2022
Rushing Average	2.4 at Kansas City Chiefs, Jan 16, 2022		4 at Kansas City Chiefs, Jan 16, 2022
			4 at Kansas City Chiefs, Jan 16, 2022
			1 more at 4.
		Receptions	2 at Kansas City Chiefs, Jan 16, 2022
		All-Purpose Yards	28 at Kansas City Chiefs, Jan 16, 2022

14

100-YARD RECEIVING GAMES (1): REGULAR SEASON 102

		100-YARD RUSH	ING GAMES (4): REGU	LAR SEASON		
DATE	TEAM	ATT.	YDS.	AVG.	LG	TD
10/10/21	BRONCOS	23	122	5.3	20	1
11/14/21	LIONS	26	105	4.0	12	0
01/03/22	BROWNS	28	188	6.7	37t	1
01/01/23	at Ravens	22	111	5.0	15	0

2023 GAME-BY-GAME REGULAR-SEASON STATISTICS (STEELERS)

				RU:	SHING				REC	EIVING				
DATE	OPPONENT	P/S	NO.	YDS.	AVG.	LG	TD	NO.	YDS.	AVG.	LG	TD	W/L	SCORE
09/10	49ers	S	6	31	5.2	24	0	2	2	1.0	4	0	L	7-30
09/18	Browns	S	10	43	4.3	21	0	1	0	0.0	0	0	W	26-22
09/24	at Raiders	S	19	65	3.4	17	0	0	0	0.0	0	0	W	23-18
10/01	at Texans	S	14	71	5.1	23	0	1	32	32.0	32	0	L	6-30
10/08	Ravens	S	14	37	2.6	8	0	1	3	3.0	3	0	W	17-10
10/22	at Rams	S	14	53	3.8	10	1	3	15	5.0	8	0	W	24-17
10/29	Jaguars	S	7	13	1.9	3	0	5	42	8.4	13	0	L	10-20
11/02	Titans	S	16	69	4.3	25	1	2	7	3.5	4	0	W	20-16
11/12	Packers	S	16	82	5.1	24	1	3	14	4.7	8	0	W	23-19
11/19	at Browns	S	12	35	2.9	17	0	1	1	1.0	1	0	L	10-13
11/26	at Bengals	S	15	99	6.6	22	1	0	0	0.0	0	0	W	16-10
12/03	Cardinals	S	16	63	3.9	11	0	2	14	7.0	10	0	L	10-24
12/07	Patriots	S	12	29	2.4	7	0	3	19	6.3	14	0	L	18-21
2023 TO	TALS	13-13	171	690	4.0	25	4	24	149	6.2	32	0	7-6	

TEAM

RENGALS

DATE 09/26/21

				RUS	SHING				REC	EIVING				
DATE	OPPONENT	P/S	NO.	YDS.	AVG.	LG	TD	NO.	YDS.	AVG.	LG	TD	W/L	SCORE
09/11	at Bengals	S	10	23	2.3	11	0	2	3	1.5	2	1	W	23-20+
09/18	Patriots	s	15	49	3.3	8	0	5	40	8.0	14	0	L	14-17
09/22	at Browns	s	15	56	3.7	10	1	3	5	1.7	9	0	L	17-29
10/02	Jets	s	18	74	4.1	16	0	0	0	0.0	0	o	L	20-24
10/09	at Bills	s	11	20	1.8	6	0	3	16	5.3	9	0	L	3-38
10/16	Buccaneers	s	14	42	3.0	14	0	2	7	3.5	6t	1	W	20-18
10/23	at Dolphins	s	17	65	3.8	16	0	3	15	5.0	12	o	L	10-16
10/30	at Eagles	s	8	32	4.0	18	0	6	26	4.3	9	0	L	13-35
11/13	Saints	s	20	99	5.0	36	0	0	0	0.0	0	0	W	20-10
11/20	Bengals	s	20	90	4.5	19t	2	4	26	6.5	12	o	L	30-37
11/28	at Colts	s	10	35	3.5	8	1	1	4	4.0	4	0	W	24-17
12/04	at Falcons	s	17	86	5.1	14	0	1	6	6.0	6	0	W	19-16
12/11	Ravens	s	12	33	2.8	8	1	2	17	8.5	10	o	L	14-16
12/18	at Panthers	s	24	86	3.6	10	1	0	0	0.0	0	0	W	24-16
12/24	Raiders	s	16	53	3.3	14	0	6	42	7.0	19	0	W	13-10
01/01	at Ravens	s	22	111	5.0	15	0	2	12	6.0	10t	1	W	16-13
01/08	Browns	s	23	80	3.5	11	1	1	10	10.0	10	0	W	28-14
2022 TO	TALS	17-17	272	1,034	3.8	36	7	41	229	5.6	19	3	9-8	

			RUSHING						REC	EIVING				
DATE	OPPONENT	P/S	NO.	YDS.	AVG.	LG	TD	NO.	YDS.	AVG.	LG	TD	W/L/T	SCORE
09/12	at Bills	S	16	45	2.8	18	0	1	4	4.0	4	0	W	23-16
09/19	Raiders	S	10	38	3.8	14	0	5	43	8.6	25t	1	L	17-26
09/26	Bengals	S	14	40	2.9	20	0	14	102	7.3	21	0	L	10-24
10/03	at Packers	S	15	62	4.1	11	1	6	29	4.8	9	0	L	17-27
10/10	Broncos	S	23	122	5.3	20	1	2	20	10.0	14	0	W	27-19
10/17	Seahawks	S	24	81	3.4	10	0	6	46	7.7	12	1	W	23-20+
10/31	at Browns	S	26	91	3.5	11	1	3	29	9.7	20	0	W	15-10
11/08	Bears	S	22	62	2.8	13	1	3	16	5.3	9	0	W	29-27
11/14	Lions	S	26	105	4.0	12	0	4	28	7.0	10	0	T	16-16
11/21	at Chargers	S	12	39	3.3	12	1	5	20	4.0	7	0	L	37-41
11/28	at Bengals	S	8	23	2.9	5	0	3	14	4.7	12	0	L	10-41
12/05	Ravens	S	21	71	3.4	13	0	5	36	7.2	18	0	W	20-19
12/09	at Vikings	S	20	94	4.7	23	1	3	10	3.3	6	1	L	28-36
12/19	Titans	S	12	18	1.5	7	0	2	8	4.0	5	0	W	19-13
12/26	at Chiefs	S	19	93	4.9	21	0	5	17	3.4	6	0	L	10-36
01/03	Browns	S	28	188	6.7	37t	1	3	18	6.0	13	0	W	26-14
01/09	at Ravens	S	11	28	2.5	15	0	4	27	6.8	11	0	w	16-13+
2021 TO	TALS	17-17	307	1,200	3.9	37T	7	74	467	6.3	25T	3	9-7-1	

^{+ -} Overtime



WEIGHT: 255 COLLEGE: Georgia Tech

HEIGHT: 6-0

HOW ACQUIRED: D7h '21 BORN: September 17, 1998 NFL EXPERIENCE: 3rd year

BIRTHPLACE Alcolu SC

PLINTER PRESSLEY HARVIN III

PRO CAREER

- Has played in 32 games over his two-year career for the Steelers (2021-22)
- Has punted 129 times for 6,054 yards (43.6-yard average)
- Has landed 45 punts inside the 20-yard line as opposed to eight touchbacks
- Made NFL debut in Week 1 of 2021 (at Buffalo)

2022 (STEELERS)

- Punted in all 17 regular-season games
- Averaged 44.5 yards per punts on 69 punts for 3,072 yards
- Landed 20 punts inside the 20-yard line
- Recorded two punts of 69 yards (Week 2 vs. New England, Week 5 at Buffalo)
- Pinned the Falcons at their own two-yard line for their last possession of the game in a 19-16 victory in Week 13

2021 (STEELERS)

- Saw action in 15 games (two games missed were for personal reasons)
- Landed 25 punts inside the 20-yard line as a rookie
- Averaged 42.6 yards per punt on 70 punts

TRANSACTIONS

- Signed a four-year contract with Pittsurgh on May 15, 2021
- Drafted by the Steelers in the seventh round (254th overall) of the 2021 NFL Draft

COLLEGE

- Owns school records for punts in a game (13), punt yards in a game (587) and punt average in a season (48.0)
- Played in 44 career games
- Punted 210 times for 9,396 yards (44.7-yard average) Put together one of the most decorated individual seasons in Georgia Tech football history in 2020
- Won the 2020 Ray Guy Award as the nation's top punter
- Second Yellow Jacket to win the Ray Guy Award (joining Durant Brooks, 2007)
- First African American to win the Ray Guy Award in its 21-year history
- Unanimous first-team All-American in 2020, becoming only the third Georgia Tech player to ever earn unanimous All-America honors (joining Ken Swilling, 1990; Calvin Johnson, 2006)
- Led the nation and set Georgia Tech and Atlantic Coast Conference records with a 48.0-yard punting average in 2020
- 49% of his punts (22 of 45) traveled 50 or more yards, 47% (21 of 45) were fair caught, 40% (18 of 45) were downed inside the opponent's 20-yard line and only 17% (8 of 45) were returned
- Averaged at least 51 yards per punt three times in nine games (51.2 vs. UCF on Sept. 19, 51.0 at Boston College on Oct. 24 and 51.0 vs. Pitt on
- Finished with a 44.7-yard career punting average, which ranks second in Georgia Tech history behind only Brooks (45.3)

PERSONAL

- Graduated from Georgia Tech in May 2021 with a B.S. in business administration
- Oldest of two siblings
- Began playing football at age seven
- Accomplished musician that plays multiple instruments and participated in region band two times, holding down first chair on both occasions
- Member of ACC Academic Honor Roll
- Nation's No. 4-ranked punter according to ESPN and 247Sports
- Two-time all-state honoree
- Averaged 42.5 yards per punt with a long of 72 as a senior
- Led the state in punting average as a junior and senior
- Helped lead Sumter to four straight district championships (2013-16), back-to-back regional championships (2015-16) and a state runner-up finish (2014)
- Also earned four letters in track and field and helped lead Sumter to three straight regional championships as a thrower
- Four-time academic letterwinner
- Graduated with a 3.8 grade point average

REGULAR SEASON COMPARISON: PUNTING - INDIANAPOLIS COLTS

DATE OPP	W/L	GP/GS	NO.	YDS.	AVG.	TB	120	LG
11/28/22 PIT @ IND	W	P	4	182	45.5	1	2	54
TOTALS	1/0	1/0	4	182	45.5	1	2	54

	PRESSLEY HARVIN III'S NFL REGULAR SEASON PUNTING STATISTICS													
DATE	TEAM	GP	NO.	YDS.	AVG.	OPP. RET.	YDS.	NET YDS.	AVG.	ТВ	IN20	LG	ВК	
2021	Steelers	15	70	2,982	42.6	32	261	2,661	38.0	3	25	64	0	
2022	Steelers	17	69	3,072	44.5	24	137	2,835	41.1	5	20	69	0	
2023	Steelers	11	62	2,769	44.7	25	199	2,470	39.8	5	25	63	0	
NFL TO	TALS	43	201	8,823	43.9	81	597	7,966	39.6	13	70	69	0	

				PRESSLEY	HARVIN III'	S NFL POST	SEASON P	UNTING STATI	STICS				
DATE	TEAM	GP	NO.	YDS.	AVG.	OPP. RET.	YDS.	NET YDS.	AVG.	ТВ	IN20	LG	ВК
2021	Steelers	1	7	348	49.7	4	62	286	40.9	0	1	56	0
NFL TO	TALS	1	7	348	49.7	4	62	286	40.9	0	1	56	0

SINGLE-GAME HIGHS: PUNTER

Punts 9 at Cleveland Browns, Nov 19, 2023 Net Punting Avg 48.3 vs. Tennessee Titans, Nov 02, 2023 8 at Cincinnati Bengals, Sep 11, 2022 46.5 at Las Vegas Raiders, Sep 24, 2023 ...1 more at 8. Longest Punts 69 at Buffalo Bills, Oct 09, 2022 Gross Punting Yards 388 at Cincinnati Bengals, Sep 11, 2022 69 vs. New England Patriots, Sep 18, 2022 355 at Cleveland Browns, Nov 19, 2023 4 at Cleveland Browns, Nov 19, 2023 Incide the 20 Gross Punting Avg 53.8 at Las Vegas Raiders, Sep 24, 2023 4 vs. Cleveland Browns, Sep 18, 2023 51.5 vs. New England Patriots, Sep 18, 2022 ...1 more at 4.

Net Punting Yards 337 at Cincinnati Bengals, Sep 11, 2022 Special Teams Tackles 1 vs. Detroit Lions, Nov 14, 2021 318 at Cleveland Browns, Nov 19, 2023

SINGLE-GAME HIGHS - POSTSEASON: PUNTER

Punts 7 at Kansas City Chiefs, Jan 16, 2022 Net Punting Avg 40.9 at Kansas City Chiefs, Jan 16, 2022 **Gross Punting Yards** 348 at Kansas City Chiefs, Jan 16, 2022 Longest Punts 56 at Kansas City Chiefs, Jan 16, 2022 Gross Punting Avg 49.7 at Kansas City Chiefs, Jan 16, 2022 1 at Kansas City Chiefs, Jan 16, 2022 Inside the 20 Net Punting Yards 286 at Kansas City Chiefs, Jan 16, 2022

2023 GAME-BY-GAME REGULAR-SEASON STATISTICS (STEELERS)

DATE	OPPONENT		NO.	YDS.	AVG.	OPP. RET.	YDS.	NET YDS.	AVG	ТВ	IN20	LG	ВК	W/L	SCORE
09/10	49ers	P	6	254	42.3	3	41	213	35.5	0	1	57	0	1	7-30
09/18	Browns	P	7	320	45.7	0	0	280	40.0	2	1	61	0	w	26-22
09/24	at Raiders	P	6	323	53.8	5	44	279	46.5	0	3	63	0	w	23-18
10/01	at Texans	•	•	020	00.0	·	ON INACT		10.0	•	·		Ĭ	ï	6-30
10/08	Ravens						ON INACT	TIVE LIST						w	17-10
10/22	at Rams	Р	5	218	43.6	0	0	218	43.6	0	2	55	0	W	24-17
10/29	Jaguars	P	6	257	42.8	3	34	223	37.2	0	0	52	0	L	10-20
11/02	Titans	P	4	200	50.0	2	7	193	48.3	0	3	62	0	W	20-16
11/12	Packers	P	5	224	44.8	2	12	212	42.4	0	3	56	0	W	23-19
11/19	at Browns	P	9	355	39.4	3	37	318	35.3	0	4	48	0	L	10-13
11/26	at Bengals	P	4	172	43.0	0	0	132	33.0	2	2	59	0	W	16-10
12/03	Cardinals	P	4	179	44.8	3	24	155	38.8	0	2	49	0	L	10-24
12/07	Patriots	Р	6	267	44.5	0	0	247	41.2	1	1	53	0	L	18-21
2023 TO	TALS	11	62	2.769	44.7	21	199	2.470	39.8	5	25	63	0	7-6	1

						OPP.		NET							
DATE	OPPONENT		NO.	YDS.	AVG.	RET.	YDS.	YDS.	AVG	TB	IN20	LG	BK	W/L	SCORE
09/11	at Bengals	Р	8	388	48.5	5	31	337	42.1	1	1	60	0	W	23-20+
09/18	Patriots	P	4	206	51.5	3	21	165	41.3	1	0	69	0	L	14-17
09/22	at Browns	P	5	212	42.4	2	11	201	40.2	0	1	48	0	L	17-29
10/02	Jets	P	4	158	39.5	0	0	158	39.5	0	2	51	0	L	20-24
10/09	at Bills	P	4	163	40.8	0	0	163	40.8	0	1	69	0	L	3-38
10/16	Buccaneers	P	5	221	44.2	3	14	207	41.4	0	2	53	0	W	20-18
10/23	at Dolphins	P	6	251	41.8	1	1	250	41.7	0	2	57	0	L	10-16
10/30	at Eagles	P	4	180	45.0	2	8	172	43.0	0	1	55	0	L	13-35
11/13	Saints	P	3	123	41.0	0	0	123	41.0	0	2	48	0	W	20-10
11/20	Bengals	P	6	273	45.5	4	22	251	41.8	0	2	56	0	L	30-37
11/28	at Colts	P	4	182	45.5	0	0	162	40.5	1	2	54	0	W	24-17
12/04	at Falcons	P	2	85	42.5	0	0	85	42.5	0	1	47	0	W	19-16
12/11	Ravens	P	3	111	37.0	1	9	82	27.3	1	0	48	0	L	14-16
12/18	at Panthers	P	3	136	45.3	0	0	116	38.7	1	0	54	0	W	24-16
12/24	Raiders	P	3	140	46.7	1	13	127	42.3	0	1	55	0	W	13-10
01/01	at Ravens	P	2	99	49.5	1	2	97	48.5	0	1	51	0	W	16-13
01/08	Browns	P	3	144	48.0	1	5	139	46.3	0	1	57	0	W	28-14
2022 TO	TALS	17	69	3,072	44.5	24	137	2,835	41.1	5	20	69	0	9-8	
+ - Overtin	me														

						OPP.		NET							
DATE	OPPONENT		NO.	YDS.	AVG.	RET.	YDS.	YDS.	AVG	TB	IN20	LG	BK	W/L/T	SCORE
09/12	at Bills	Р	5	207	41.4	1	1	206	41.2	0	2	51	0	W	23-16
09/19	Raiders	P	4	197	49.3	2	26	171	42.8	0	3	59	0	L	17-26
09/26	Bengals	P	4	162	40.5	2	9	153	38.3	0	1	50	0	L	10-24
10/03	at Packers	P	3	102	34.0	1	0	102	34.0	0	1	45	0	L	17-27
10/10	Broncos	P	2	119	59.5	2	26	93	46.5	0	0	63	0	W	27-19
10/17	Seahawks	P	7	335	47.9	3	20	295	42.1	1	4	58	0	W	23-20+
10/31	at Browns	P	4	176	44.0	2	1	175	43.8	0	1	56	0	W	15-10
11/08	Bears	P	5	196	39.2	0	0	176	35.2	1	2	46	0	W	29-27
11/14	Lions	P	6	280	46.7	3	71	189	31.5	1	3	61	0	T	16-16
11/21	at Chargers	P	1	46	46.0	1	-1	47	47.0	0	0	46	0	L	37-41
11/28	at Bengals	P	5	190	38.0	2	17	173	34.6	0	2	42	0	L	10-41
12/05	Ravens	P	5	217	43.4	2	12	205	41.0	0	1	64	0	W	20-19
12/09	at Vikings	P	6	258	43.0	3	31	227	37.8	0	1	49	0	L	28-36
12/19	Titans	P	5	199	39.8	2	48	151	30.2	0	1	51	0	W	19-13
12/26	at Chiefs						ON INACT	IVE LIST						L	10-36
01/03	Browns						ON INACT	IVE LIST						W	26-14
01/09	at Ravens	P	8	298	37.3	1	0	298	37.3	0	3	49	0	W	16-13+
2021 TO	DTALS	15	70	2.982	42.6	27	261	2.661	38.0	3	25	64	0	9-7-1	

2021 TOTALS + - Overtime



OFFENSIVE LINEMAN

HEIGHT: 6-4 WEIGHT: 334 BORN: July 10, 1998 **COLLEGE:** Stanford BIRTHPLACE Honolulu HI HOW ACQUIRED: FA '23 NFL EXPERIENCE: 5th year

PRO CAREER

Has played in 44 games (28 starts) for Philadelphia (2019-21) and the New York Jets (2022)

NATE HERBIG

- Made NFL debut in Week 15 of 2019 (at Washington)
- Made NFL starting debut in Week 1 of 2020 (at Washington)

2022 (JETS)

♦ Played in and started 11 regular-season games, all at right guard

2021 (EAGLES)

- Played in 16 games (five starts at right guard)
- Helped block for a Philadelphia offense that led the NFL in rushing yards (2,715) and rushing TDs (25), while ranking fourth in yards per rush (4.94)

2020 (EAGLES)

- Played in 15 games (12 starts)
- Recorded seven starts at right guard and five at left guard

2019 (EAGLES)

Appeared in two games

TRANSACTIONS

- Signed a two-year contract with Pittsburgh on March 14, 2023
- Claimed off waivers by the Jets on May 5, 2022
- Released by Philadelphia on May 2, 2022
- Signed a one-year tender from Philadelphia on March 15, 2022
- Signed a contract with Philadelphia on April 27, 2019

COLLEGE

- Played in 33 games at Stanford (2016-18)
- Became the first true freshman to start on the offensive line since 2012
- Two-time All-Pac-12 honoree (first team in 2017, second team in 2018)
- Two-time Pac-12 All-Academic honorobale mention (2017, 2018)
- Started six games at left guard as a sophomore, leading Stanford to a 6-0 record in those games

PERSONAL

- Four-year letterman at Saint Louis (HI)
- Ranked the nation's 12th-best center by Scout and 38th-best offensive guard by Rivals
- Ranked Hawaii's second-best recruit by PrepStar, fourth by Rivals, fifth by ESPN and Scout and 10th by 247Sports
- Named the 2015 Maximum Exposure Camp Offensive Line MVP
- Received the 2015 Harry Kahuanui Memorial Award
- Born in Lihue, Hawaii

				NATE HERBIG'S NFL REGULAR SEASON STATISTICS
DATE	TEAM	GP	GS	
2019	Eagles	2	0	
2020	Eagles	15	12	
2021	Eagles	16	5	
2020 2021 2022	Jets	11	11	
2023	Steelers	13	2	
NFL TO	TALS	57	30	

				NATE HERBIG'S NFL POSTSEASON STATISTICS
DATE	TEAM	GP	GS	
2019	Eagles	1	0	
2019 2021	Eagles	0	0	
NFL TO	TALS	1	0	

OPPONENT	P/S	W/L	SC
49ers	Р	L	7
Browns	P	w	2
at Raiders	P	w	2
at Texans	S	L	6
8 Ravens	S	w	17
22 at Rams	P	w	24
9 Jaguars	P	L	10
2 Titans	P	w	20
12 Packers	P	w	23
19 at Browns	P	L	10
26 at Bengals	P	w	16
03 Cardinals	P	L	10
7 Patriots	P	L	18
3 TOTALS	13-2	7-6	



LINEBACKER

NICK HERBIG

BORN: November 21, 2001 COLLEGE: Wisconsin

HEIGHT: 6-2

WEIGHT: 240

BIRTHPLACE Kanai HI HOW ACQUIRED: D4'23 NEL EXPERIENCE: R

PRO CAREER

Has yet to make NFL debut

TRANSACTIONS

- Signed four-year contract with Pittsburgh on May 13, 2023
- Drafted by the Steelers in the fourth round (132nd overall) of the 2023 NFL Draft

COLLEGE

- Appeared in 31 games (31 starts) at Wisconsin (2020-22)
- Recorded 137 tackles (96 solo), 36.0 tackles for loss, 21.0 sacks, seven pass breakups, four forced fumbles and two fumble recoveries
- 2022 All-Big Ten first team (consensus)
- 2022 CBS Sports All-American second team
- 2022 Walter Camp All-American second team
- 2022 AFCA All-American second team
- 2022 Associated Press All-American third team
- Played in 11 games (11 starts) games at outside linebacker in 2022
- Led the Badgers with 11.0 sacks and 15.5 TFLs while ranking sixth on the team in tackles (47)
- Led the nation with 1.0 sacks per game
- His 15.5 TFLs led the Big Ten and ranked 18th in the country
- His 1.0 sacks per game were the most for a Badger since Tarek Saleh in 1996
- His 11.0 sacks were the most in a single season for Wisconsin since Zack Baun recorded 12.5 in 2019
- Began the season with a 2.0-sack performance vs. Illinois State
- Recorded sacks vs. Washington State and New Mexico State
- Registered seven solo tackles and a sack at Northwestern
- Totaled 3.0 TFLs and 2.0 sacks vs. Maryland
- Dominant at Iowa, totaling 3.0 sacks, eight tackles and a forced fumble

PERSONAL

- Four-star recruit by 247 Sports, ESPN and Rivals
- All-Hawaii Open Division Defensive Player of the Year as a senior in 2019
- Earned invitation to 2020 Polynesian Bowl
- Two-time all-state selection
- Led Saint Louis School to four consecutive Open Division state championships
- Also played basketball in high school
- Coach was Cal Lee
- Parents are Robyn and Bruce Herbig
- Has two brothers, Jake and Nate
- Brother Nate played football at Stanford and is currently a guard for the Pittsburgh Steelers
- Moved into his grandparents' house before high school to play at famed Saint Louis School in Honolulu, which produced Marcus Mariota, Tua Tagovailoa and others
- Lived away from his parents (who lived on the island of Oahu)

				NIC	CK H	ERI	BIG'S	NFLI	REGU	LAR S	EASOI	N DE	FENSI	VE S	TATI:	STIC	S										
							T/	CKLE	S				NTERO	EPT	ONS			0. F	UMB				ST			MI	SC
DATE	TEAM	GP	GS	TK	S	Α	TFL	YDS	SK	YDS	QBH	NO	YDS	LG	TD	PD	FF	FR	TD	YDS	TK	S	A	FF	FR	S	Α
2023	Steelers	13	0	16	11	5	5	18	2.0	15.0	2	0	0	0	0	0	1	0	0	0	5	4	1	0	0	0	0
NFL TO	TALS	13	0	16	11	5	5	18	2.0	15.0	2	0	0	0	0	0	1	0	0	0	5	4	1	0	0	0	0

SINGLE-GAME HIGHS: DEFENSIVE

Total Tackles Tackles For Loss 6 vs. New England Patriots, Dec 07, 2023 1 vs. Jacksonville Jaguars, Oct 29, 2023 3 vs. Cleveland Browns, Sep 18, 2023 1 at Los Angeles Rams, Oct 22, 2023 Solo Tackles 4 vs. New England Patriots, Dec 07, 2023 Special Teams Tackles 1 vs. New England Patriots, Dec 07, 2023 2 at Los Angeles Rams, Oct 22, 2023 1 at Cleveland Browns, Nov 19, 2023 ...1 more at 2. ...3 more at 1.

Forced Fumbles 1 vs. Jacksonville Jaguars, Oct 29, 2023

Steelers

																	-		-									
						T/	ACKLE	S			- II	ITERC	EPTI	ONS			0. F	UMB				ST			MIS	0		
DATE	OPPONENT	P/S	TK	S	Α	SK	YDS	TFL	YDS	QBH	NO	YDS	LG	TD	PD	FF	FR	TD	YDS	TK	S	Α	FF	FR	S	Α	W/L	SCORE
09/10	49ers	P	1	0	1	0.0	0.0	0	0	0	0	0	0	0	0	0	0	0	0	0	0	0	0	0	0	0	L	7-30
09/18	Browns	P	3	2	1	0.0	0.0	0	0	0	0	0	0	0	0	0	0	0	0	0	0	0	0	0	0	0	W	26-22
09/24	at Raiders	P	0	0	0	0.0	0.0	0	0	0	0	0	0	0	0	0	0	0	0	0	0	0	0	0	0	0	W	23-18
10/01	at Texans	P	0	0	0	0.0	0.0	0	0	0	0	0	0	0	0	0	0	0	0	- 1	1	0	0	0	0	0	L	6-30
10/08	Ravens	P	0	0	0	0.0	0.0	0	0	0	0	0	0	0	0	0	0	0	0	0	0	0	0	0	0	0	W	17-10
10/22	at Rams	P	2	2	0	1.0	6.0	1	6	1	0	0	0	0	0	0	0	0	0	- 1	1	0	0	0	0	0	W	24-17
10/29	Jaguars	P	1	1	0	0.0	0.0	1	0	0	0	0	0	0	0	1	0	0	0	- 1	0	1	0	0	0	0	L	10-20
11/02	Titans	P	0	0	0	0.0	0.0	0	0	0	0	0	0	0	0	0	0	0	0	0	0	0	0	0	0	0	W	20-16
11/12	Packers	P	0	0	0	0.0	0.0	0	0	0	0	0	0	0	0	0	0	0	0	0	0	0	0	0	0	0	W	23-19
11/19	at Browns	P	1	0	1	0.0	0.0	0	0	0	0	0	0	0	0	0	0	0	0	- 1	1	0	0	0	0	0	L	10-13
11/26	at Bengals	P	1	1	0	1.0	9.0	1	9	1	0	0	0	0	0	0	0	0	0	0	0	0	0	0	0	0	W	16-10
12/03	Cardinals	P	1	1	0	0.0	0.0	1	2	0	0	0	0	0	0	0	0	0	0	0	0	0	0	0	0	0	L	10-24
12/07	Patriots	P	6	4	2	0.0	0.0	1	1	0	0	0	0	0	0	0	0	0	0	1	1	0	0	0	0	0	L	18-21
2023 TC	TALS	13-0	16	11	5	2.0	15.0	5	18	2	0	0	0	0	0	1	0	0	0	5	4	1	0	0	0	0	7-6	

HEIGHT: 6-5

WEIGHT: 295

BORN: May 6, 1989



97

COLLEGE: Ohio State

DEFENSIVE TACKLE

CAMERON HEYWARD

BIRTHPLACE Pittsburgh, PA HOW ACQUIRED: D1'11 NFL EXPERIENCE: 13th year



PRO CAREER

- ► Eight-time team captain (2015, 2016, 2017, 2018, 2019, 2020, 2021, 2022)
- → Six-time Pro Bowler (2017, 2018, 2019, 2020, 2021, 2022)
- ◆ Three-time Associated Press First Team All-Pro (2017, 2019, 2021)
- ◆ Five-time Steelers' Walter Payton Man of the Year (2015, 2017, 2018, 2021, 2022)
- Three-time recipient of the Pro Football Writers' "The Chief Award" (2014, 2019 and 2021), which was established in honor of the Steelers' founder, Arthur J. Rooney, Sr., and is presented annually to the Steeler that best exemplifies the spirit of cooperation with the media
- → Joined Joe Greene (four times) as the only interior defensive linemen (DT-NT) in franchise history to be voted Associated Press first-team All-Promore than once
- His 78.5 career sacks are the most by a Steelers' defensive lineman since 1982, second-most by a Steeler since 1982, second-most by an active NFL defensive tackle and ninth-most by a defensive tackle in League history
- Only defensive lineman in franchise history with 9.0 or more sacks in at least five seasons (2017, 2018, 2019, 2021, 2022) and 10.0 or more sacks in at least three seasons (2017, 2021, 2022)
- His three seasons of 10.0 or more sacks and seven seasons of 7.0 or more sacks are both tied for fourth-most by a defensive tackle since 1982
 Has played in 183 games (148 starts) over his 12-year NFL career
- Registered 614 tackles (379 solo), 172 quarterback hits, 112 tackles for loss, 78.5 sacks, 46 passes defensed, eight forced fumbles, seven fumble recoveries and two interceptions
- + Has registered 14 multi-sack games in his NFL regular-season career, which ranks tied for fifth in franchise history
- ♦ His 112 tackles for loss are third-most by an active NFL defensive tackle
- His 614 tackles are second-most by an active NFL defensive tackle
- His 46 passes defensed are the most among active NFL defensive tackles
- → Made NFL debut in Week 1 of 2011 (at Baltimore)
- Made NFL starting debut in Week 3 of 2013 (vs. Chicago)

2022 (STEELERS)

- + Started all 17 regular-season games
- Registered 74 sacks (39 solo), 10.5 sacks, 14 tackles for loss, four passes defensed, one forced fumble and one fumble recovery
- ◆ Tied his career high in quarterback hits (23) set in 2019
- Ranked first on the team in QB hits and tackles for loss and second on the team in sacks
- Named a defensive captain for the eighth consecutive season
- Named the Steelers' 2022 Walter Payton Man of the Year, an award that recognizes a player's off-the-field community service as well as his playing excellence
- ◆ Became the only defensive tackle in the NFL with 10.0 or more sacks in each of the last two seasons and the 10th defensive tackle in NFL history since 1982 to have 10.0 or more sacks in consecutive seasons
- ◆ Registered three multi-sack games to mark 14 multi-sack games in his career
- Was named the AFC Defensive Player of the Week for his performance in Week 16 vs. Las Vegas (seven total tackles, four solo tackles, 2.0 sacks, three tackles for loss, two QB hits and one pass defensed)
- Also received the NFL's Way to Play Award following Week 16, which recognizes NFL players who exemplify proper technique to make impactful plays and awards them a \$5,000 equipment grant to be given to a local youth or high school football program
- Recorded eight tackles (three solo), 2.0 sacks, four QB hits, two tackles for loss and one pass defensed in the Week 18 victory over Cleveland

2021 (STEELERS)

- Started all 17 regular-season games
- Finished with a career-high 89 tackles (53 solo) along with 10.0 sacks, 17 quarterback hits, 15 tackles for loss, nine passes defensed, one interception, one forced fumble and one fumble recovery
- ♦ Named a defensive captain for the seventh consecutive time
- Named the Steelers' 2021 Walter Payton Man of the Year, an award that recognizes a player's off-the-field community service as well as his playing
 excellence
- Surpassed Joey Porter for the fifth-most sacks in team history (60.5) in Week 8 at Cleveland
- Tied for the team lead with nine passes defensed
- ♦ Recorded his second career interception in Week 9 vs Chicago when he picked off QB Justin Fields
- Recorded the 11th multi-sack game of his career in Week 10 vs Detroit
- Recorded his 10th sack of the season in Week 18 at Baltimore, securing his second career double-digit sack season (had 12.0 in 2017)
- Became one of just 13 players in league history to have at least 10 sacks and nine passes defended in a season

2020 (STEELERS)

- Named a defensive captain for the sixth consecutive time
- Started all 15 games he played in during the regular season and one playoff game
- Recorded 54 tackles, 4.0 sacks, 19 quarterback hits, seven tackles for a loss and three passes defended
- Registered the first interception of his career in Week 1 at New York Giants (game 135 and start 100)
- His interception halted a Giants' drive that opened at its own 9-yard line and marched 87 yards on 19 plays, taking New York down to the Steelers' 4-yard line

UPDATED PLAYER BIOS Steelers

2019 (STEELERS)

- Named a defensive captain for the fifth consecutive season
- + Started all 16 games
- * Recorded 83 tackles (51 solo), 9.0 sacks, a career-high 23 quarterback hits, 11 tackles for a loss and six passes defended
- Ranked second on the team in quarterback hits, third in sacks and third in TFLs
- Led all NFL defensive linemen in tackles
- ♦ His 83 tackles were the most by a Steelers defensive lineman since Donald Evans had 84 in 1993
- ★ Registered seven or more tackles in three different games
- His 23 quarterback hits were the second-most among all defensive tackles in the NFL
- Recorded three or more quarterback hits in three separate games
- ◆ Joined Aaron Donald as the only defensive tackles in the League with at least three QB hits in three or more games
- His 9.0 sacks were the second-most among all defensive tackles in the NFL
- ♦ His 11 TFLs were the fourth-most among all defensive tackles in the NFL

2018 (STEELERS)

- ♦ Named a defensive team captain for the fourth straight season
- Started all 16 regular season games for the third time in his career
- Named the Steelers' 2018 Walter Payton Man of the Year, an award that recognizes a player's off-the-field community service as well as his playing excellence
- Finished the season with 51 tackles (29 solo), 8.0 sacks (second on the team), 18 quarterback hits (second on the team), 10 tackles for loss, three pass breakups, one forced fumble and one fumble recovery
- Surpassed Aaron Smith for the second-most sacks by a Steelers defensive lineman and seventh-most sacks by a Steeler since sacks became an
 official statistic in 1982

2017 (STEELERS)

- Named a defensive team captain for the third straight season
- Started all 15 of the regular-season games he played in
- Named the Steelers' 2017 Walter Payton Man of the Year, an award that recognizes a player's off-the-field community service as well as his playing excellence
- Finished the season with a career-high 12.0 sacks, 45 tackles (30 solo), 22 quarterback hits, a career-high 16 tackles for loss, three passes defensed two forced fumbles and one fumble recovery
- Recorded four multi-sack performances, tving for most in the League
- His 12.0 sacks tied for third-most among AFC defensive linemen and tied for sixth among all NFL defensive linemen in sacks
- ◆ Named AFC Defensive Player of the Week for his Week 4 performance at Baltimore (10/1)
- Registered the third multi-sack game in his regular-season career and credited with a forced fumble and fumble recovery
- Named AFC Defensive Player of the Week for his Week 12 performance vs. Green Bay (11/26)
- Registered the fifth game of his regular-season career with multiple sacks and added six tackles (three solo), two tackles for losses and three quarterback hits
- Surpassed Clark Haggans (32.0) for the 10th-most sacks by a Steeler since sacks became an official statistic in 1982
- Established a single-game high for sacks in the first half of a game with 2.0 at Houston in Week 16
- First Steelers defensive lineman to record at least 2.0 sacks in the first half of a game since Nov. 9, 2009 (Brett Keisel at Denver)
- Surpassed Lawrence Timmons and Kevin Greene (35.5) for the eighth-most sacks by a Steeler since sacks became an official statistic in 1982

2016 (STEELERS)

- ♦ Named a defensive team captain for the second straight season
- Started seven games during the regular season
 - Inactive for two games due to a left hamstring injury (10/16 at Miami and 10/23 vs. New England)
- Placed on the team's Reserve/Injured List due to a pectoral injury on November 19, and missed the remainder of the regular season and postseason
- ★ Recorded a single-game career-high 3.0 sacks in Week 4 vs. Kansas City
- ◆ Became the fourth defensive end in franchise history to record at least 3.0 sacks in a single game and the first since Ray Seals in 1994 (11/6 at Houston) since sacks became an official statistic in 1982

2015 (STEELERS)

- Named a defensive team captain for the first time in his career
- ♦ Started all 16 regular-season games for the second consecutive season
- Named the Steelers' 2015 Walter Payton Man of the Year, an award that recognizes a player's off-the-field community service as well as his playing excellence
- Led the team with 7.0 sacks during the regular season along with 54 tackles (39 solo), 15 tackles for loss, 13 quarterback hits, two passes
 defensed and one forced fumble
- Recorded at least 5.0 sacks in three straight seasons, becoming the second defensive end (Keith Willis) to record 5.0 sacks in three or more
 consecutive seasons since sacks became an official statistic in 1982
- Started both postseason contests
- Recorded a strip sack in the second quarter of the Wild Card victory Cincinnati, the first sack and forced fumble of his career in the postseason

2014 (STEELERS)

- Started all 16 games during the regular season for the first time in his career
- ◆ Set a then career-high with 7.5 sacks on the season along with 53 tackles (33 solo), 16 quarterback hits, 11 tackles for loss and four passes defensed
- → Became the first defensive lineman to lead or tie for the team lead in sacks since Aaron Smith (2004)
- Recorded 1.5 sacks in Week 16 vs. Kansas City, the first multi-sack game of his career and the first Steelers' defensive end to record a multi-sack game since Brett Keisel (12/23/12 vs. Cincinnati)
- Started the lone postseason contest

2013 (STEELERS)

- Played in all 16 games, making a then career-best 13 starts
- Started his first career game in Week 3 vs. Chicago
- Recorded 5.0 sacks on the season, his first season with at least five quarterback takedowns
- Added on 59 tackles (35 solo), 10 quarterback hits, seven tackles for loss and seven passes defensed
- ★ Recorded a career-high 10 tackles, and one sack, in Week 14 vs. Miami

2012 (STEELERS)

- Saw action on the defensive line and on special teams in all 16 contests
- Recorded 20 tackles (13 solo), 1.5 sacks, three quarterback hits and two tackles for loss

2011 (STEELERS)

- Saw action in all 16 regular-season games and the lone postseason contest in his rookie season
- Totaled 11 tackles (10 solo), 1.0 sack, three quarterback hits, one forced fumble and one pass defensed
- Registered his first career sack and forced fumble in the fourth quarter in Week 5 vs. Tennessee

TRANSACTIONS

- Signed four-year contract extension with Pittsburgh on Sept. 6, 2020
- Signed six-year contract with the Steelers on July 16, 2015
- Pittsburgh exercised fifth-year option on April 22, 2014
- Signed four-year contract with the Steelers on July 29, 2011
- Drafted by Pittsburgh in the first round (31st overall) of the 2011 NFL Draft

COLLEGE

- Started 46-of-52 games at Ohio State (2007-10)
- Recorded 163 tackles, 37.5 tackles for loss, 15.0 sacks and six quarterback pressures
- Recovered two fumbles, including one in the end zone for a touchdown
- Had one interception, and he returned it 80 yards, which, at the time, ranked as the seventh longest return by a Buckeye in school history and the longest interception return by a defensive lineman
- Forced two fumbles
- Earned first-team All-Big Ten Conference honors and the Bill Willis Award, given by the OSU coaches to the team's Outstanding Defensive Player in 2010
- Earned second-team All-Big Ten Conference honors and was the recipient of the Jack Stephenson Award, given by the coaching staff to the team's outstanding defensive lineman in 2009
- Garnered Freshman All-American honors from Rivals.com, Scout.com and The Sporting News in 2007
- Graduated with a degree in human development

- Attended Peachtree Ridge High School (Suwanee, Ga.)
- Named 2006 Georgia Class 5A Defensive Player of the Year, helping Peachtree Ridge capture the state championship as a senior
- Totaled 88 tackles and 11.0 sacks during his senior campaign
- Son of former NFL and University of Pittsburgh running back Craig "Ironhead" Heyward and Charlotte Heyward Blackwell
- Cameron's stepfather, Cory Blackwell, played football at Wisconsin
- Married to Allie
- Couple has one son, Callen Grey, and two daughters, Chloe and Caia
- Started his foundation, "The Heyward House" in May 2015
- Full name: Cameron Phillips Heyward

- Five-time Steelers Walter Payton Man of the Year (2015, 2017, 2018, 2021, 2022)
- Created his foundation, The Heyward House, in 2015, which supports Pittsburghers in need through a variety of programs and partnerships
- Began the Rufus and Judy Jordan Literacy Program in 2020, and as part of the program, built Little Free Libraries where he stocks books in under-
- Built the Heyward Performance Center field house for his high school, Peachtree Ridge, in 2020
- Created a birthday club, Cam's Birthday Bash, where every year on his birthday, he throws a birthday party at Dave and Buster's complete with food, games and gifts, for children who often don't get the opportunity to celebrate their birthdays
- Through Craig's Closet, a program he named after his father, high school boys in the Pittsburgh area with free dress clothes for interviews, internships, banquets, and more
- Partners with Blessings in a Backpack to provide backpacks of food for students to take home over the weekend
- Began Voices of Hope Scholarship to provide brain tumor patients, or the family members of those affected by a brain tumor diagnosis, the opportunity to pursue a post-secondary education
- Annually treats 200 families per year to Thanksgiving dinner through his food distribution with Greater Pittsburgh Food Bank
- Has donated \$150,000 over the last two seasons to the Steelers Social Justice Fund
- Serves on the Steelers Social Justice Committee and led one of the Social Justice Film Series nights

REGULAR SEASON COMPARISON: DEFENSIVE - INDIANAPOLIS COLTS

			1	ACKLES									MISC	
DATE OPP	W/L	GP/GS	TOT	SOLO	ASST	SACK	YDS.	INT	TFL	PD	QBH	TD	FF	FR
9/25/11 PIT @ IND	W	Р	0	0	0	0.0	0.0	0	0	0	0	0	0	0
10/26/14 PIT vs. IND	W	S	0	0	0	0.0	0.0	0	0	1	0	0	0	0
12/6/15 PIT vs. IND	W	S	2	1	1	0.0	0.0	0	0	0	0	0	0	0
11/12/17 PIT @ IND	W	S	2	1	1	0.0	0.0	0	0	0	2	0	0	0
11/3/19 PIT vs. IND	W	S	6	4	2	0.0	0.0	0	0	0	1	0	0	0
12/27/20 PIT vs. IND	W	S	5	2	3	1.0	3.0	0	1	0	2	0	0	0
11/28/22 PIT @ IND	W	S	1	0	1	0.0	0.0	0	0	0	3	0	0	0
TOTALS	7/0	7/6	16	8	8	1.0	3.0	0	1	1	8	0	0	0

			CA	MER	ON H	EYW <i>i</i>	\RD'S	NFL	REGU	LAR SE	ASON	DEF	ENSIN	IE S	TATI	STIC	S								
							TA	CKLES				IN	TERC	EPT	ONS			0. F			S	ī		MI	SC
DATE	TEAM	GP	GS	TK	S	Α	TFL	YDS	SK	YDS	QBH	NO	YDS	LG	TD	PD	FF	FR	TD	YDS	TK S	FF	FR	S	Α
2011	Steelers	16	0	11	10	1	0	0	1.0	8.0	3	0	0	0	0	1	1	0	0	0	0 0	0	0	0	0
2012	Steelers	16	0	20	13	7	2	0	1.5	5.0	3	0	0	0	0	0	0	0	0	0	0 0	0	0	0	0
2013	Steelers	16	13	59	35	24	7	51	5.0	41.0	10	0	0	0	0	7	0	1	0	8	0 0	0	0	0	0
2014	Steelers	16	16	53	33	20	11	54	7.5	47.0	16	0	0	0	0	4	0	0	0	0	0 0	0	0	0	0
2015	Steelers	16	16	54	39	15	15	69	7.0	35.0	13	0	0	0	0	2	1	0	0	0	0 0	0	0	0	0
2016	Steelers	7	7	21	17	4	4	18	3.0	16.0	5	0	0	0	0	4	0	1	0	1	0 0	0	0	0	0
2017	Steelers	15	15	45	30	15	16	78	12.0	71.0	22	0	0	0	0	3	2	1	0	0	0 0	0	0	0	0
2018	Steelers	16	16	51	29	22	10	55	8.0	60.0	18	0	0	0	0	3	1	1	0	0	0 0	0	0	0	0
2019	Steelers	16	16	83	51	32	11	53	9.0	61.0	23	0	0	0	0	6	1	1	0	0	0 0	0	0	0	0
2020	Steelers	15	15	54	30	24	7	20	4.0	28.5	19	1	0	0	0	3	0	0	0	0	0 0	0	0	0	0
2021	Steelers	17	17	89	53	36	15	58	10.0	55.5	17	1	0	0	0	9	1	1	0	0	0 0	0	0	0	0
2022	Steelers	17	17	74	39	35	14	58	10.5	72.5	23	0	0	0	0	4	1	1	0	0	0 0	0	0	0	0
2023	Steelers	7	7	25	20	5	5	22	2.0	14.0	3	0	0	0	0	0	0	0	0	0	0 0	0	0	0	0
NFL TO	TALS	190	155	639	399	240	117	536	80.5	514.5	175	2	0	0	0	46	8	7	0	9	0 0	0	0	0	0

				CAN	ERO	N F	łEYW.	ARD'S	NFL	. POST	SEASO	N D	EFENS	IVE	STAT	ISTIC	cs										
							T/	ACKLES	8				NTERC	EPT	ONS			0. FI	JMB				ST			MIS	C
DATE	TEAM	GP	GS	TK	S	Α	TFL	YDS	SK	YDS	QBH	NO	YDS	LG	TD	PD	FF	FR	TD	YDS	TK	S	Α	FF	FR	S	Α
2011	Steelers	1	0	4	3	1	0	0	0.0	0.0	0	0	0	0	0	0	0	0	0	0	0	0	0	0	0	0	0
2014	Steelers	1	1	2	2	0	0	0	0.0	0.0	2	0	0	0	0	0	0	0	0	0	0	0	0	0	0	0	0
2015	Steelers	2	2	1	1	0	0	0	1.0	11.0	4	0	0	0	0	0	1	0	0	0	0	0	0	0	0	0	0
2017	Steelers	1	1	1	1	0	1	2	0.0	0.0	0	0	0	0	0	0	0	0	0	0	0	0	0	0	0	0	0
2020	Steelers	1	1	1	1	0	0	0	0.0	0.0	0	0	0	0	0	1	0	0	0	0	0	0	0	0	0	0	0
2021	Steelers	1	1	4	2	2	0	0	0.0	0.0	0	0	0	0	0	0	1	0	0	0	0	0	0	0	0	0	0
NFL TO	TALS	7	6	13	10	3	1	2	1.0	11.0	6	0	0	0	0	1	2	0	0	0	0	0	0	0	0	0	0

SINGLE-GAME HIGHS: DEFENSIVE

10 vs. Miami Dolphins, Dec 08, 2013 1 at Cincinnati Bengals, Sep 11, 2022 Total Tackles **Fumble Recoveries** 1 at Buffalo Bills, Sep 12, 2021 9 vs. Seattle Seahawks, Oct 17, 2021

...5 more at 1.

Solo Tackles 7 vs. Kansas City Chiefs, Oct 02, 2016 Tackles For Loss 3 vs. Las Vegas Raiders, Dec 24, 2022 7 vs. Baltimore Ravens, Oct 01, 2015 3 vs. Kansas City Chiefs, Oct 02, 2016

Interceptions 1 vs. Chicago Bears, Nov 08, 2021 3.0 vs. Kansas City Chiefs, Oct 02, 2016 Sacks 1 at New York Giants, Sep 14, 2020

2.5 vs. Cincinnati Bengals, Sep 30, 2019 Longest Opp Fumble Return 8 at Cleveland Browns, Nov 24, 2013 Passes Defensed 2 vs. Cleveland Browns, Jan 03, 2022 1 vs. Cincinnati Bengals, Sep 18, 2016

2 vs. Denver Broncos, Oct 10, 2021

...5 more at 2.

Forced Fumbles 1 at Buffalo Bills, Oct 09, 2022

...6 more at 1.

...1 more at 1.

1 at Buffalo Bills, Sep 12, 2021

2 vs. Baltimore Ravens, Jan 03, 2015 1 vs. Cleveland Browns, Jan 10, 2021 1 vs. Jacksonville Jaguars, Jan 14, 2018

SINGLE-GAME HIGHS - POSTSEASON: DEFENSIVE

Total Tackles 4 at Kansas City Chiefs, Jan 16, 2022 Passes Defensed 1 vs. Cleveland Browns, Jan 10, 2021 4 at Denver Broncos, Jan 08, 2012 Forced Fumbles 1 at Kansas City Chiefs, Jan 16, 2022

1 at Cincinnati Bengals, Jan 09. 2016 2 vs. Baltimore Ravens, Jan 03, 2015 1 vs. Cleveland Browns, Jan 10, 2021 Tackles For Loss 1 vs. Jacksonville Jaguars, Jan 14, 2018

1 vs. Jacksonville Jaguars, Jan 14, 2018

...1 more at 1.

Solo Tackles 3 at Denver Broncos, Jan 08, 2012 2 at Kansas City Chiefs, Jan 16, 2022

1.0 at Cincinnati Bengals, Jan 09, 2016 Sacks

SINGLE-GAME HIGHS: RUSHING/RECEIVING

All-Purpose Yards 11 vs. Baltimore Ravens, Oct 20, 2013 Kickoff Return Yards 11 vs. Baltimore Ravens, Oct 20, 2013

8 at Cleveland Browns, Nov 24, 2013 Longest Kickoff Return 11 vs. Baltimore Rayens, Oct 20, 2013 Kickoff Returns 1 vs. Baltimore Ravens, Oct 20, 2013

						T/	ACKLE	S			IN	TERC	EPTI	ONS		1	0. F	UMB				ST			MIS	C		
DATE	OPPONENT	P/S	TK	S	Α	SK	YDS	TFL	YDS	QBH	NO	YDS	LG	TD	PD	FF	FR	TD	YDS	TK	S	Α	FF	FR	S	Α	W/L	SCORE
09/10	49ers	S	0	0	0	0.0	0.0	0	0	1	0	0	0	0	0	0	0	0	0	0	0	0	0	0	0	0	L	7-30
09/18	Browns											INJUF	RED F	RESER	RVE												W	26-22
09/24	at Raiders											INJUF	RED F	RESER	RVE												W	23-18
10/01	at Texans		l									INJUF	RED F	RESER	RVE												L	6-30
10/08	Ravens		l									INJUF	RED F	RESER	RVE												W	17-10
10/22	at Rams		l									INJUF	RED F	RESER	RVE												W	24-17
10/29	Jaguars		l									INJUF	RED F	RESER	RVE												L	10-20
11/02	Titans	S	6	4	2	0.0	0.0	1	8	0	0	0	0	0	0	0	0	0	0	0	0	0	0	0	0	0	W	20-16
11/12	Packers	S	3	2	1	0.0	0.0	1	0	0	0	0	0	0	0	0	0	0	0	0	0	0	0	0	0	0	W	23-19
11/19	at Browns	S	5	5	0	0.0	0.0	1	0	0	0	0	0	0	0	0	0	0	0	0	0	0	0	0	0	0	L	10-13
11/26	at Bengals	S	4	3	1	1.0	6.0	1	6	1	0	0	0	0	0	0	0	0	0	0	0	0	0	0	0	0	W	16-10
12/03	Cardinals	S	1	1	0	0.0	0.0	0	0	0	0	0	0	0	0	0	0	0	0	0	0	0	0	0	0	0	L	10-24
12/07	Patriots	S	6	5	1	1.0	8.0	1	8	1	0	0	0	0	0	0	0	0	0	0	0	0	0	0	0	0	L	18-21
2023 TO	TALS	7-7	25	20	5	2.0	14.0	5	22	3	0	0	0	0	0	0	0	0	0	0	0	0	0	0	0	0	7-6	

2022 GAME-BY-GAME REGULAR-SEASON STATISTICS (STEELERS)

						TA	CKLES				- IN	ITERC	EPTI	ONS			0. F	UMB				ST			MISC	: [
DATE	OPPONENT	P/S	TK	S	Α	SK	YDS	TFL	YDS	QBH	NO	YDS	LG	TD	PD	FF	FR	TD	YDS	TK	S	Α	FF	FR	S	Α	W/L	SCORE
09/11	at Bengals	S	2	2	0	1.0	5.0	1	5	3	0	0	0	0	0	0	1	0	0	0	0	0	0	0	0	0	W	23-20+
09/18	Patriots	S	5	3	2	0.0	0.0	0	0	0	0	0	0	0	1	0	0	0	0	0	0	0	0	0	0	0	L	14-17
09/22	at Browns	S	7	4	3	0.0	0.0	1	2	0	0	0	0	0	0	0	0	0	0	0	0	0	0	0	0	0	L	17-29
10/02	Jets	S	2	0	2	0.0	0.0	0	0	0	0	0	0	0	0	0	0	0	0	0	0	0	0	0	0	0	L	20-24
10/09	at Bills	S	5	1	4	0.0	0.0	0	0	0	0	0	0	0	0	1	0	0	0	0	0	0	0	0	0	0	L	3-38
10/16	Buccaneers	S	3	2	1	1.0	5.0	1	5	2	0	0	0	0	0	0	0	0	0	0	0	0	0	0	0	0	W	20-18
10/23	at Dolphins	S	5	4	1	0.0	0.0	1	1	0	0	0	0	0	0	0	0	0	0	0	0	0	0	0	0	0	L	10-16
10/30	at Eagles	S	2	2	0	1.0	5.0	1	5	2	0	0	0	0	0	0	0	0	0	0	0	0	0	0	0	0	L	13-35
11/13	Saints	S	3	2	1	0.0	0.0	0	0	0	0	0	0	0	0	0	0	0	0	0	0	0	0	0	0	0	W	20-10
11/20	Bengals	S	7	4	3	1.0	3.0	2	5	2	0	0	0	0	0	0	0	0	0	0	0	0	0	0	0	0	L	30-37
11/28	at Colts	S	1	0	1	0.0	0.0	0	0	3	0	0	0	0	0	0	0	0	0	0	0	0	0	0	0	0	W	24-17
12/04	at Falcons	S	4	2	2	1.0	7.0	1	7	2	0	0	0	0	1	0	0	0	0	0	0	0	0	0	0	0	W	19-16
12/11	Ravens	S	6	3	3	0.0	0.0	0	0	1	0	0	0	0	0	0	0	0	0	0	0	0	0	0	0	0	L	14-16
12/18	at Panthers	S	3	2	1	1.5	15.0	1	0	2	0	0	0	0	0	0	0	0	0	0	0	0	0	0	0	0	W	24-16
12/24	Raiders	S	7	4	3	2.0	18.0	3	18	2	0	0	0	0	1	0	0	0	0	0	0	0	0	0	0	0	W	13-10
01/01	at Ravens	S	4	1	3	0.0	0.0	0	0	0	0	0	0	0	0	0	0	0	0	0	0	0	0	0	0	0	W	16-13
01/08	Browns	S	8	3	5	2.0	14.5	2	10	4	0	0	0	0	1	0	0	0	0	0	0	0	0	0	0	0	W	28-14
2022 TO	TALS	17-17	74	39	35	10.5	72.5	14	58	23	0	0	0	0	4	1	1	0	0	0	0	0	0	0	0	0	9-8	

^{+ -} Overtime

2021 GAME-BY-GAME REGULAR-SEASON STATISTICS (STEELERS)

						TA	CKLES				II.	ITERC	EPTI	ONS			0. Fl	JMB				ST			MIS	C		
DATE	OPPONENT	P/S	TK	S	Α	SK	YDS	TFL	YDS	QBH	NO	YDS	LG	TD	PD	FF	FR	TD	YDS	TK	S	Α	FF	FR	S	Α	W/L	SCORE
09/12	at Bills	S	4	2	2	1.0	6.0	1	6	1	0	0	0	0	2	1	1	0	0	0	0	0	0	0	0	0	W	23-16
09/19	Raiders	S	7	4	3	0.0	0.0	1	0	0	0	0	0	0	1	0	0	0	0	0	0	0	0	0	0	0	L	17-26
09/26	Bengals	S	5	1	4	0.0	0.0	0	0	0	0	0	0	0	0	0	0	0	0	0	0	0	0	0	0	0	L	10-24
10/03	at Packers	S	8	5	3	0.0	0.0	1	1	1	0	0	0	0	0	0	0	0	0	0	0	0	0	0	0	0	L	17-27
10/10	Broncos	S	3	2	1	0.0	0.0	0	0	0	0	0	0	0	2	0	0	0	0	0	0	0	0	0	0	0	W	27-19
10/17	Seahawks	S	9	6	3	1.0	8.0	2	12	1	0	0	0	0	0	0	0	0	0	0	0	0	0	0	0	0	W	23-20+
10/31	at Browns	S	4	3	1	0.5	2.5	0	0	2	0	0	0	0	0	0	0	0	0	0	0	0	0	0	0	0	W	15-10
11/08	Bears	S	2	2	0	0.0	0.0	0	0	3	1	0	0	0	1	0	0	0	0	0	0	0	0	0	0	0	W	29-27
11/14	Lions	S	5	3	2	2.0	18.0	2	18	2	0	0	0	0	0	0	0	0	0	0	0	0	0	0	0	0	T	16-16
11/21	at Chargers	S	2	2	0	0.0	0.0	0	0	0	0	0	0	0	1	0	0	0	0	0	0	0	0	0	0	0	L	37-41
11/28	at Bengals	S	8	3	5	1.0	6.0	1	6	1	0	0	0	0	0	0	0	0	0	0	0	0	0	0	0	0	L	10-41
12/05	Ravens	S	4	3	1	1.0	3.0	2	5	1	0	0	0	0	0	0	0	0	0	0	0	0	0	0	0	0	W	20-19
12/09	at Vikings	S	6	3	3	0.0	0.0	1	2	0	0	0	0	0	0	0	0	0	0	0	0	0	0	0	0	0	L	28-36
12/19	Titans	S	6	2	4	0.5	5.0	0	0	1	0	0	0	0	0	0	0	0	0	0	0	0	0	0	0	0	W	19-13
12/26	at Chiefs	S	6	3	3	1.0	4.0	1	4	1	0	0	0	0	0	0	0	0	0	0	0	0	0	0	0	0	L	10-36
01/03	Browns	S	4	4	0	1.0	1.0	1	1	2	0	0	0	0	2	0	0	0	0	0	0	0	0	0	0	0	W	26-14
01/09	at Ravens	S	6	5	1	1.0	2.0	2	3	1	0	0	0	0	0	0	0	0	0	0	0	0	0	0	0	0	W	16-13+
2021 TO		17-17	89	53	36	10.0	55.5	15	58	17	1	0	0	0	9	1	1	0	0	0	0	0	0	0	0	0	9-7-1	

^{+ -} Overtime

						TA	ACKLES	3			- II	ITERC	EPTI	ONS			0. F	UMB				ST			MISC	:		
DATE	OPPONENT	P/S	TK	S	Α	SK	YDS	TFL	YDS	QBH	NO	YDS	LG	TD	PD	FF	FR	TD	YDS	TK	S	Α	FF	FR	S	Α	W/L	SCORE
09/08	at Patriots	S	7	3	4	0.0	0.0	0	0	0	0	0	0	0	0	0	0	0	0	0	0	0	0	0	0	0	L	3-33
09/15	Seahawks	S	3	3	0	0.0	0.0	1	0	0	0	0	0	0	1	0	0	0	0	0	0	0	0	0	0	0	L	26-28
09/22	at 49ers	S	5	4	1	0.0	0.0	1	1	0	0	0	0	0	0	0	0	0	0	0	0	0	0	0	0	0	L	20-24
09/30	Bengals	S	6	4	2	2.5	23.0	1	11	3	0	0	0	0	0	1	0	0	0	0	0	0	0	0	0	0	W	27-3
10/06	Ravens	S	4	4	0	1.0	3.0	1	3	2	0	0	0	0	0	0	0	0	0	0	0	0	0	0	0	0	L	23-26+
10/13	at Chargers	S	3	2	1	0.0	0.0	0	0	0	0	0	0	0	0	0	0	0	0	0	0	0	0	0	0	0	W	24-17
10/28	Dolphins	S	6	3	3	1.0	4.0	1	4	2	0	0	0	0	1	0	0	0	0	0	0	0	0	0	0	0	W	27-14
11/03	Colts	S	6	4	2	0.0	0.0	0	0	1	0	0	0	0	0	0	0	0	0	0	0	0	0	0	0	0	W	26-24
11/10	Rams	S	3	2	1	1.0	10.0	1	10	3	0	0	0	0	2	0	0	0	0	0	0	0	0	0	0	0	W	17-12
11/14	at Browns	S	6	5	1	0.0	0.0	1	1	1	0	0	0	0	0	0	0	0	0	0	0	0	0	0	0	0	L	7-21
11/24	at Bengals	S	6	2	4	1.0	8.0	1	8	5	0	0	0	0	0	0	0	0	0	0	0	0	0	0	0	0	W	16-10
12/01	Browns	S	6	3	3	0.5	1.0	1	3	1	0	0	0	0	0	0	1	0	0	0	0	0	0	0	0	0	W	20-13
12/08	at Cardinals	S	3	2	1	1.0	5.0	1	5	1	0	0	0	0	0	0	0	0	0	0	0	0	0	0	0	0	W	23-17
12/15	Bills	S	9	5	4	0.0	0.0	0	0	1	0	0	0	0	1	0	0	0	0	0	0	0	0	0	0	0	L	10-17
12/22	at Jets	S	6	2	4	0.0	0.0	0	0	1	0	0	0	0	0	0	0	0	0	0	0	0	0	0	0	0	L	10-16
12/29	at Ravens	S	4	3	1	1.0	7.0	1	7	2	0	0	0	0	1	0	0	0	0	0	0	0	0	0	0	0	L	10-28
2019 TC	TALS	16-16	83	51	32	9.0	61.0	11	53	23	0	0	0	0	6	1	1	0	0	0	0	0	0	0	0	0	8-8	

^{+ -} Overtime

					-	.010	G I I I I I		artiii.	- 1120	0 11111	021		0			,		,									
						T/	ACKLES	3			IN	TERC	EPTI	ONS		1	0. F	UMB				ST			MIS	C		
DATE	OPPONENT	P/S	TK	S	Α	SK	YDS	TFL	YDS	QBH	NO	YDS	LG	TD	PD	FF	FR	TD	YDS	TK	S	Α	FF	FR	S	Α	W/L	SCORE
09/09	at Browns	S	7	5	2	1.0	11.0	1	11	1	0	0	0	0	0	0	0	0	0	0	0	0	0	0	0	0	T	21-21
09/16	Chiefs	S	3	3	0	0.0	0.0	0	0	2	0	0	0	0	0	1	0	0	0	0	0	0	0	0	0	0	L	37-42
09/24	at Buccaneers	S	1	1	0	0.0	0.0	1	0	1	0	0	0	0	0	0	0	0	0	0	0	0	0	0	0	0	W	30-27
09/30	Ravens	S	5	2	3	0.0	0.0	0	0	0	0	0	0	0	0	0	0	0	0	0	0	0	0	0	0	0	L	14-26
10/07	Falcons	S	3	2	1	1.5	8.5	1	6	2	0	0	0	0	0	0	0	0	0	0	0	0	0	0	0	0	W	41-17
10/14	at Bengals	S	0	0	0	0.0	0.0	0	0	0	0	0	0	0	0	0	0	0	0	0	0	0	0	0	0	0	W	28-21
10/28	Browns	S	1	0	1	0.0	0.0	0	0	0	0	0	0	0	0	0	0	0	0	0	0	0	0	0	0	0	W	33-18
11/04	at Ravens	S	1	0	1	0.0	0.0	0	0	2	0	0	0	0	0	0	0	0	0	0	0	0	0	0	0	0	W	23-16
11/08	Panthers	S	3	2	1	2.0	15.0	2	15	2	0	0	0	0	0	0	0	0	0	0	0	0	0	0	0	0	W	52-21
11/18	at Jaguars	S	5	4	1	1.0	7.0	2	8	1	0	0	0	0	0	0	1	0	0	0	0	0	0	0	0	0	W	20-16
11/25	at Broncos	S	3	2	1	0.5	3.5	0	0	1	0	0	0	0	1	0	0	0	0	0	0	0	0	0	0	0	L	17-24
12/02	Chargers	S	4	1	3	0.0	0.0	1	0	2	0	0	0	0	1	0	0	0	0	0	0	0	0	0	0	0	L	30-33
12/09	at Raiders	S	6	4	2	0.0	0.0	0	0	0	0	0	0	0	0	0	0	0	0	0	0	0	0	0	0	0	L	21-24
12/16	Patriots	S	4	1	3	0.0	0.0	0	0	2	0	0	0	0	0	0	0	0	0	0	0	0	0	0	0	0	W	17-10
12/23	at Saints	S	3	0	3	0.0	0.0	0	0	0	0	0	0	0	1	0	0	0	0	0	0	0	0	0	0	0	L	28-31
12/30	Bengals	S	2	2	0	2.0	15.0	2	15	2	0	0	0	0	0	0	0	0	0	0	0	0	0	0	0	0	W	16-13
2018 TO	TALS	16-16	51	29	22	8.0	60.0	10	55	18	0	0	0	0	3	1	1	0	0	0	0	0	0	0	0	0	9-6-1	

2017 GAME-BY-GAME REGULAR-SEASON STATISTICS (STEELERS)

																			.,									
						TA	CKLES				- 11	ITERC	EPTI	ONS			O. FI	UMB			\$	T			MIS	C		
DATE	OPPONENT	P/S	TK	S	Α	SK	YDS	TFL	YDS	QBH	NO	YDS	LG	TD	PD	FF	FR	TD	YDS	TK	S	A	FF	FR	S	Α	W/L	SCORE
09/10	at Browns	S	3	1	2	1.0	4.0	1	4	1	0	0	0	0	0	0	0	0	0	0	0	0	0	0	0	0	W	21-18
09/17	Vikings	S	6	2	4	0.0	0.0	1	0	2	0	0	0	0	0	0	0	0	0	0	0	0	0	0	0	0	W	26-9
09/24	at Bears	S	3	3	0	0.0	0.0	0	0	0	0	0	0	0	0	0	0	0	0	0	0	0	0	0	0	0	L	17-23+
10/01	at Ravens	S	4	3	1	2.0	14.0	2	14	2	0	0	0	0	0	1	1	0	0	0	0	0	0	0	0	0	W	26-9
10/08	Jaguars	S	2	1	1	0.0	0.0	0	0	1	0	0	0	0	0	0	0	0	0	0	0	0	0	0	0	0	L	9-30
10/15	at Chiefs	S	2	2	0	0.0	0.0	0	0	1	0	0	0	0	0	0	0	0	0	0	0	0	0	0	0	0	W	19-13
10/22	Bengals	S	4	4	0	1.0	1.0	2	1	1	0	0	0	0	0	0	0	0	0	0	0	0	0	0	0	0	W	29-14
10/29	at Lions	S	3	3	0	1.0	11.0	2	12	2	0	0	0	0	0	0	0	0	0	0	0	0	0	0	0	0	W	20-15
11/12	at Colts	S	2	1	1	0.0	0.0	0	0	2	0	0	0	0	0	0	0	0	0	0	0	0	0	0	0	0	W	20-17
11/16	Titans	S	3	2	1	2.0	23.0	2	23	3	0	0	0	0	0	0	0	0	0	0	0	0	0	0	0	0	W	40-17
11/26	Packers	S	6	3	3	2.0	7.0	2	7	3	0	0	0	0	0	0	0	0	0	0	0	0	0	0	0	0	W	31-28
12/04	at Bengals	S	1	1	0	0.0	0.0	- 1	1	0	0	0	0	0	1	0	0	0	0	0	0	0	0	0	0	0	W	23-20
12/10	Ravens	S	1	0	1	0.0	0.0	0	0	0	0	0	0	0	1	0	0	0	0	0	0	0	0	0	0	0	W	39-38
12/17	Patriots	S	1	1	0	1.0	8.0	- 1	8	2	0	0	0	0	1	0	0	0	0	0	0	0	0	0	0	0	L	24-27
12/25	at Texans	S	4	3	1	2.0	3.0	2	8	2	0	0	0	0	0	1	0	0	0	0	0	0	0	0	0	0	W	34-6
12/31	Browns											IN	ACT	VΕ													W	28-24
2017 TO	TALS	15-15	45	30	15	12.0	71.0	16	78	22	0	0	0	0	3	2	1	0	0	0	0	0	0	0	0	0	13-3	

2016 GAME-BY-GAME REGULAR-SEASON STATISTICS (STEELERS)

						T/	ACKLE	S			III	NTERC	EPT	IONS			0. F	UMB				ST			MIS	C		
DATE	OPPONENT	P/S	TK	S	Α	SK	YDS	TFL	YDS	QBH	NO	YDS	LG	TD	PD	FF	FR	TD	YDS	TK	S	Α	FF	FR	S	Α	W/L	SCORE
09/12	at Redskins	S	2	1	1	0.0	0.0	0	0	0	0	0	0	0	0	0	0	0	0	0	0	0	0	0	0	0	W	38-16
09/18	Bengals	S	2	2	0	0.0	0.0	0	0	0	0	0	0	0	2	0	1	0	1	0	0	0	0	0	0	0	W	24-16
09/25	at Eagles	S	5	4	1	0.0	0.0	0	0	0	0	0	0	0	0	0	0	0	0	0	0	0	0	0	0	0	L	3-34
10/02	Chiefs	S	7	7	0	3.0	16.0	3	16	3	0	0	0	0	2	0	0	0	0	0	0	0	0	0	0	0	W	43-14
10/09	Jets	S	1	1	0	0.0	0.0	0	0	1	0	0	0	0	0	0	0	0	0	0	0	0	0	0	0	0	W	31-13
10/16	at Dolphins											ONIN	IACT	IVE L	IST												L	15-30
10/23	Patriots											- 1	NAC	TIVE													L	16-27
11/06	at Ravens	S	2	1	1	0.0	0.0	1	2	1	0	0	0	0	0	0	0	0	0	0	0	0	0	0	0	0	L	14-21
11/13	Cowboys	S	2	1	1	0.0	0.0	0	0	0	0	0	0	0	0	0	0	0	0	0	0	0	0	0	0	0	L	30-35
2016 TO	TALS.	7-7	21	17	4	3.0	16 0	4	18	5	0	0	0	0	4	l n	1	0	1	0	n	n	n	0	n	n	4-5	

						TA	CKLES				ll ll	ITERCI	EPTI	ONS			0. Fl	JMB			•	ŝΤ			MIS	C		
DATE	OPPONENT	P/S	TK	S	Α	SK	YDS	TFL	YDS	QBH	NO	YDS	LG	TD	PD	FF	FR	TD	YDS	TK	S	Α	FF	FR	S	Α	W/L	SCORE
09/10	at Patriots	S	4	1	3	0.0	0.0	0	0	0	0	0	0	0	0	0	0	0	0	0	0	0	0	0	0	0	L	21-28
09/20	49ers	S	5	5	0	1.0	7.0	2	11	1	0	0	0	0	0	0	0	0	0	0	0	0	0	0	0	0	W	43-18
09/27	at Rams	S	1	0	1	0.0	0.0	0	0	0	0	0	0	0	0	0	0	0	0	0	0	0	0	0	0	0	W	12-6
10/01	Ravens	S	7	7	0	1.0	0.0	2	15	1	0	0	0	0	0	1	0	0	0	0	0	0	0	0	0	0	L	20-23+
10/12	at Chargers	S	1	1	0	0.0	0.0	0	0	2	0	0	0	0	0	0	0	0	0	0	0	0	0	0	0	0	W	24-20
10/18	Cardinals	S	2	2	0	0.0	0.0	2	5	2	0	0	0	0	0	0	0	0	0	0	0	0	0	0	0	0	W	25-13
10/25	at Chiefs	S	4	3	1	1.0	5.0	1	5	1	0	0	0	0	0	0	0	0	0	0	0	0	0	0	0	0	L	13-23
11/01	Bengals	S	3	1	2	0.0	0.0	1	1	0	0	0	0	0	1	0	0	0	0	0	0	0	0	0	0	0	L	10-16
11/08	Raiders	S	8	6	2	0.0	0.0	1	0	0	0	0	0	0	0	0	0	0	0	0	0	0	0	0	0	0	W	38-35
11/15	Browns	S	3	2	1	1.0	3.0	2	8	1	0	0	0	0	0	0	0	0	0	0	0	0	0	0	0	0	W	30-9
11/29	at Seahawks	S	3	1	2	1.0	8.0	1	8	2	0	0	0	0	0	0	0	0	0	0	0	0	0	0	0	0	L	30-39
12/06	Colts	S	2	1	1	0.0	0.0	0	0	0	0	0	0	0	0	0	0	0	0	0	0	0	0	0	0	0	W	45-10
12/13	at Bengals	S	2	2	0	1.0	4.0	1	4	1	0	0	0	0	1	0	0	0	0	0	0	0	0	0	0	0	W	33-20
12/20	Broncos	S	2	1	1	1.0	8.0	1	8	2	0	0	0	0	0	0	0	0	0	0	0	0	0	0	0	0	W	34-27
12/27	at Ravens	S	6	5	1	0.0	0.0	1	4	0	0	0	0	0	0	0	0	0	0	0	0	0	0	0	0	0	L	17-20
01/03	at Browns	S	1	1	0	0.0	0.0	0	0	0	0	0	0	0	0	0	0	0	0	0	0	0	0	0	0	0	W	28-12
2015 TO	TALS	16-16	54	39	15	7.0	35.0	15	69	13	0	0	0	0	2	1	0	0	0	0	0	0	0	0	0	0	10-6	

					-		G I I I I I		artiii.		0 11111	021		0			,		,									
						T/	ACKLES	3			IN	TERC	EPTI	ONS		1	0. F	UMB				ST			MIS	C		
DATE	OPPONENT	P/S	TK	S	Α	SK	YDS	TFL	YDS	QBH	NO	YDS	LG	TD	PD	FF	FR	TD	YDS	TK	S	Α	FF	FR	S	Α	W/L	SCORE
09/07	Browns	S	4	3	1	1.0	6.0	2	8	1	0	0	0	0	0	0	0	0	0	0	0	0	0	0	0	0	W	30-27
09/11	at Ravens	S	7	2	5	0.0	0.0	0	0	0	0	0	0	0	0	0	0	0	0	0	0	0	0	0	0	0	L	6-26
09/21	at Panthers	S	1	1	0	0.0	0.0	0	0	2	0	0	0	0	0	0	0	0	0	0	0	0	0	0	0	0	W	37-19
09/28	Buccaneers	S	2	2	0	1.0	15.0	2	19	1	0	0	0	0	0	0	0	0	0	0	0	0	0	0	0	0	L	24-27
10/05	at Jaguars	S	1	0	1	0.0	0.0	0	0	0	0	0	0	0	0	0	0	0	0	0	0	0	0	0	0	0	W	17-9
10/12	at Browns	S	4	2	2	1.0	7.0	- 1	7	1	0	0	0	0	0	0	0	0	0	0	0	0	0	0	0	0	L	10-31
10/20	Texans	S	3	3	0	0.0	0.0	0	0	0	0	0	0	0	0	0	0	0	0	0	0	0	0	0	0	0	W	30-23
10/26	Colts	S	0	0	0	0.0	0.0	0	0	0	0	0	0	0	1	0	0	0	0	0	0	0	0	0	0	0	W	51-34
11/02	Ravens	S	2	2	0	0.0	0.0	1	2	1	0	0	0	0	0	0	0	0	0	0	0	0	0	0	0	0	W	43-23
11/09	at Jets	S	6	4	2	1.0	0.0	1	0	2	0	0	0	0	0	0	0	0	0	0	0	0	0	0	0	0	L	13-20
11/17	at Titans	S	2	1	1	0.0	0.0	0	0	1	0	0	0	0	0	0	0	0	0	0	0	0	0	0	0	0	W	27-24
11/30	Saints	S	4	3	1	0.0	0.0	1	4	1	0	0	0	0	1	0	0	0	0	0	0	0	0	0	0	0	L	32-35
12/07	at Bengals	S	4	1	3	1.0	2.0	1	0	1	0	0	0	0	0	0	0	0	0	0	0	0	0	0	0	0	W	42-21
12/14	at Falcons	S	2	1	1	0.0	0.0	0	0	1	0	0	0	0	1	0	0	0	0	0	0	0	0	0	0	0	W	27-20
12/21	Chiefs	S	4	2	2	1.5	10.0	- 1	7	3	0	0	0	0	0	0	0	0	0	0	0	0	0	0	0	0	W	20-12
12/28	Bengals	S	7	6	1	1.0	7.0	- 1	7	1	0	0	0	0	1	0	0	0	0	0	0	0	0	0	0	0	W	27-17
2014 TO	TALS	16-16	53	33	20	7.5	47.0	11	54	16	0	0	0	0	4	0	0	0	0	0	0	0	0	0	0	0	11-5	

2013 GAME-BY-GAME REGULAR-SEASON STATISTICS (STEELERS)

						TA	CKLE	S			- IN	ITERC	EPTI	ONS			0. F	UMB			5	T			MIS	C		
DATE	OPPONENT	P/S	TK	S	Α	SK	YDS	TFL	YDS	QBH	NO	YDS	LG	TD	PD	FF	FR	TD	YDS	TK	S	Α	FF	FR	S	Α	W/L	SCORE
09/08	Titans	Р	1	1	0	0.0	0.0	0	0	0	0	0	0	0	0	0	0	0	0	0	0	0	0	0	0	0	L	9-16
09/16	at Bengals	P	0	0	0	0.0	0.0	0	0	2	0	0	0	0	1	0	0	0	0	0	0	0	0	0	0	0	L	10-20
09/22	Bears	S	1	1	0	0.0	0.0	0	0	0	0	0	0	0	0	0	0	0	0	0	0	0	0	0	0	0	L	23-40
09/29	at Vikings	P	0	0	0	0.0	0.0	0	0	0	0	0	0	0	1	0	0	0	0	0	0	0	0	0	0	0	L	27-34
10/13	at Jets	S	2	1	1	0.0	0.0	0	0	1	0	0	0	0	0	0	0	0	0	0	0	0	0	0	0	0	W	19-6
10/20	Ravens	S	1	1	0	0.0	0.0	0	0	0	0	0	0	0	0	0	0	0	0	0	0	0	0	0	0	0	W	19-16
10/27	at Raiders	S	6	3	3	0.0	0.0	0	0	0	0	0	0	0	1	0	0	0	0	0	0	0	0	0	0	0	L	18-21
11/03	at Patriots	S	5	2	3	1.0	8.0	1	8	2	0	0	0	0	0	0	0	0	0	0	0	0	0	0	0	0	L	31-55
11/10	Bills	S	6	5	1	1.0	11.0	1	11	1	0	0	0	0	0	0	0	0	0	0	0	0	0	0	0	0	W	23-10
11/17	Lions	S	6	5	1	0.0	0.0	0	0	0	0	0	0	0	2	0	0	0	0	0	0	0	0	0	0	0	W	37-27
11/24	at Browns	S	2	1	1	1.0	7.0	1	7	1	0	0	0	0	0	0	1	0	8	0	0	0	0	0	0	0	W	27-11
11/28	at Ravens	S	7	2	5	0.0	0.0	1	8	0	0	0	0	0	0	0	0	0	0	0	0	0	0	0	0	0	L	20-22
12/08	Dolphins	S	10	7	3	1.0	8.0	1	8	1	0	0	0	0	1	0	0	0	0	0	0	0	0	0	0	0	L	28-34
12/15	Bengals	S	3	1	2	0.0	0.0	0	0	0	0	0	0	0	0	0	0	0	0	0	0	0	0	0	0	0	W	30-20
12/22	at Packers	S	6	3	3	0.0	0.0	0	0	0	0	0	0	0	1	0	0	0	0	0	0	0	0	0	0	0	W	38-31
12/29	Browns	S	3	2	1	1.0	7.0	2	9	2	0	0	0	0	0	0	0	0	0	0	0	0	0	0	0	0	W	20-7
2013 TC	TALS	16-13	59	35	24	5.0	41.0	7	51	10	0	0	0	0	7	0	1	0	8	0	0	0	0	0	0	0	8-8	

2012 GAME-BY-GAME REGULAR-SEASON STATISTICS (STEELERS)

						Τ.	CKLE	ç			II.	ITERC	FPTI	ONS			n F	UMB				ST			MIS	c I		
DATE	ODDONENT	D/C	TK	-	Α.				VDC	ОВН					PD	FF	FR	-	YDS	TK	S		FF	FR		<u>~</u>	W/L	SCORE
	OPPONENT	P/S		S	Α	SK	YDS	TFL	YDS		NO	YDS	LG	עו	עץ	rr	rĸ	TD	TD2		-	A		rĸ	S	A	W/L	
09/09	at Broncos	Р	3	2	-1	0.0	0.0	0	0	0	0	0	0	0	0	0	0	0	0	0	0	0	0	0	0	0	L	19-31
09/16	Jets	P	1	1	0	1.0	3.0	1	0	1	0	0	0	0	0	0	0	0	0	0	0	0	0	0	0	0	W	27-10
09/23	at Raiders	P	0	0	0	0.0	0.0	0	0	0	0	0	0	0	0	0	0	0	0	0	0	0	0	0	0	0	L	31-34
10/07	Eagles	P	0	0	0	0.0	0.0	0	0	0	0	0	0	0	0	0	0	0	0	0	0	0	0	0	0	0	W	16-14
10/11	at Titans	P	1	0	1	0.0	0.0	0	0	0	0	0	0	0	0	0	0	0	0	0	0	0	0	0	0	0	L	23-26
10/21	at Bengals	P	1	1	0	0.0	0.0	0	0	0	0	0	0	0	0	0	0	0	0	0	0	0	0	0	0	0	W	24-17
10/28	Redskins	P	3	2	1	0.0	0.0	0	0	0	0	0	0	0	0	0	0	0	0	0	0	0	0	0	0	0	W	27-12
11/04	at Giants	P	0	0	0	0.0	0.0	0	0	0	0	0	0	0	0	0	0	0	0	0	0	0	0	0	0	0	W	24-20
11/12	Chiefs	P	0	0	0	0.0	0.0	0	0	0	0	0	0	0	0	0	0	0	0	0	0	0	0	0	0	0	W	16-13+
11/18	Ravens	Р	2	2	0	0.0	0.0	0	0	0	0	0	0	0	0	0	0	0	0	0	0	0	0	0	0	0	L	10-13
11/25	at Browns	P	1	1	0	0.0	0.0	0	0	0	0	0	0	0	0	0	0	0	0	0	0	0	0	0	0	0	L	14-20
12/02	at Ravens	P	0	0	0	0.0	0.0	0	0	0	0	0	0	0	0	0	0	0	0	0	0	0	0	0	0	0	W	23-20
12/09	Chargers	P	1	1	0	0.0	0.0	0	0	1	0	0	0	0	0	0	0	0	0	0	0	0	0	0	0	0	L	24-34
12/16	at Cowboys	P	1	1	0	0.0	0.0	0	0	0	0	0	0	0	0	0	0	0	0	0	0	0	0	0	0	0	L	24-27+
12/23	Bengals	Р	2	1	1	0.0	0.0	1	0	0	0	0	0	0	0	0	0	0	0	0	0	0	0	0	0	0	L	10-13
12/30	Browns	Р	4	1	3	0.5	2.0	0	0	1	0	0	0	0	0	0	0	0	0	0	0	0	0	0	0	0	W	24-10
2012 TO	TALS	16-0	20	13	7	1.5	5.0	2	0	3	0	0	0	0	0	0	0	0	0	0	0	0	0	0	0	0	8-8	

^{+ -} Overtime

																	•											
						T/	CKLE	S			- IN	ITERC	EPTI	ONS			0. F	UMB				ST			MIS	C		
DATE	OPPONENT	P/S	TK	S	Α	SK	YDS	TFL	YDS	QBH	NO	YDS	LG	TD	PD	FF	FR	TD	YDS	TK	S	Α	FF	FR	S	Α	W/L	SCORE
09/11	at Ravens	Р	1	1	0	0.0	0.0	0	0	0	0	0	0	0	0	0	0	0	0	0	0	0	0	0	0	0	L	7-35
09/18	Seahawks	P	0	0	0	0.0	0.0	0	0	0	0	0	0	0	0	0	0	0	0	0	0	0	0	0	0	0	W	24-0
09/25	at Colts	P	0	0	0	0.0	0.0	0	0	0	0	0	0	0	0	0	0	0	0	0	0	0	0	0	0	0	W	23-20
10/02	at Texans	P	2	2	0	0.0	0.0	0	0	1	0	0	0	0	0	0	0	0	0	0	0	0	0	0	0	0	L	10-17
10/09	Titans	P	2	2	0	1.0	8.0	0	0	1	0	0	0	0	0	1	0	0	0	0	0	0	0	0	0	0	W	38-17
10/16	Jaguars	P	0	0	0	0.0	0.0	0	0	0	0	0	0	0	0	0	0	0	0	0	0	0	0	0	0	0	W	17-13
10/23	at Cardinals	P	0	0	0	0.0	0.0	0	0	0	0	0	0	0	0	0	0	0	0	0	0	0	0	0	0	0	W	32-20
10/30	Patriots	P	0	0	0	0.0	0.0	0	0	0	0	0	0	0	0	0	0	0	0	0	0	0	0	0	0	0	W	25-17
11/06	Ravens	P	0	0	0	0.0	0.0	0	0	0	0	0	0	0	0	0	0	0	0	0	0	0	0	0	0	0	L	20-23
11/13	at Bengals	P	0	0	0	0.0	0.0	0	0	0	0	0	0	0	0	0	0	0	0	0	0	0	0	0	0	0	W	24-17
11/27	at Chiefs	P	2	2	0	0.0	0.0	0	0	0	0	0	0	0	0	0	0	0	0	0	0	0	0	0	0	0	W	13-9
12/04	Bengals	P	1	0	1	0.0	0.0	0	0	0	0	0	0	0	0	0	0	0	0	0	0	0	0	0	0	0	W	35-7
12/08	Browns	P	0	0	0	0.0	0.0	0	0	1	0	0	0	0	0	0	0	0	0	0	0	0	0	0	0	0	W	14-3
12/19	at 49ers	P	0	0	0	0.0	0.0	0	0	0	0	0	0	0	1	0	0	0	0	0	0	0	0	0	0	0	L	3-20
12/24	Rams	P	3	3	0	0.0	0.0	0	0	0	0	0	0	0	0	0	0	0	0	0	0	0	0	0	0	0	W	27-0
01/01	at Browns	P	0	0	0	0.0	0.0	0	0	0	0	0	0	0	0	0	0	0	0	0	0	0	0	0	0	0	W	13-9
2011 TO	TALS	16-0	11	10	1	1.0	8.0	0	0	3	0	0	0	0	1	1	0	0	0	0	0	0	0	0	0	0	12-4	



TIGHT END/FULLBACK

HEIGHT: 6-0 WEIGHT: 230 **BORN:** January 22, 1999

COLLEGE: Michigan State

BIRTHPLACE Duluth GA HOW ACQUIRED: D6'22 NFL EXPERIENCE: 2nd year

PRO CAREER

- Has played in 17 games (no starts)
- Made NFL debut in Week 1 of 2022 (at Cincinnati)

2022 (STEELERS)

- Appeared in all 17 regular-season games
- Registered 12 receptions for 151 yards and one touchdown and two rushes for 27 yards
- Added on nine tackles (three solo) on special teams
- Caught the first two passes of his career in Week 5 at Buffalo
- Hauled in a season-long 45-yard reception in the fourth quarter in Week 6 vs. Tampa Bay that set up a Chase Claypool touchdown two plays later
- Caught his first touchdown on a 17-yard pass in Week 13 at Atlanta, his hometown where his late father, Craig Heyward, used to play
- Sealed the victory with a 21-yard run with 25 seconds left in the fourth quarter in Week 16 vs. Las Vegas

CONNOR HEYWARD

TRANSACTIONS

- Signed a four-year contract with Pittsburgh on May 13, 2022
- Drafted in the sixth round (208th overall) of the 2022 NFL Draft

COLLEGE

- Played in 49 career games with the Spartans from 2017-21, including 28 starts (eight in 2018, one in 2019, six in 2020, 13 in 2021; 15 at running back from 2018-20, 13 at tight end in 2021)
- Four-year letterwinner
- Accepted a Senior Bowl invitation
- Made the position switch from running back to tight end during preseason camp in 2021
- Finished his career with 2,265 all-purpose yards (825 rushing, 723 kick return, 711 receiving, 6 punt return)
- Scored 11 career TDs (six receiving, five rushing)
- Finished his career with 825 rushing yards on 211 carries with five TDs
- Recorded 96 career receptions for 711 yards and six TDs
- Returned 33 kickoffs in his career for 723 yards, ranking No. 16 on MSU career kick return yards list and tied for No. 18 on career kick return list
- A finalist for the Paul Hornung Award as a sophomore in 2018

PERSONAL

- Versatile athlete played five different positions (quarterback, receiver, running back, safety, punter) and was a three-year starter on varsity for Coach Mark Fleetwood at Peachtree Ridge High School
- Ranked among the top players in Georgia by ESPN.com (No. 58) and 247Sports (No. 96)
- Listed one of the top all-purpose athletes in the nation by 247Sports (No. 64), Scout.com (No. 67) and ESPN.com (No. 91)
- Rated one of the top all-purpose athletes in Georgia (No. 11) and the South (No. 30) by Scout.com
- Named first-team All-Gwinnett County and was an honorable mention all-state choice
- Selected for the 2016 Gwinnett All-Star Game
- Team captain his senior year
- Recorded 47 receptions for 580 yards, including six TD catches, as a senior in 2016
- Ran for 250 yards on 57 carries and accounted for 10 rushing TDs
- On defense, started every game at safety and totaled 71 tackles, seven pass break-ups and three interceptions
- Recorded a 37.0-yard punting average
- Ended his varsity career with more than 125 receptions and 35 total TDs
- Four-year starter on the basketball team
- Son of Charlotte and the late Craig Heyward
- His late father, Craig, played college football at Pittsburgh before spending 11 years in the NFL with New Orleans (1988-1991), Chicago (1992), Atlanta (1994-95), St. Louis (1997) and Indianapolis (1998); he rushed for 4,301 career yards and was a Pro Bowl selection in 1995 with the Falcons
- His oldest brother, Cameron, was a 2011 NFL first-round draft choice (No. 31 overall) out of Ohio State and is in his 13th season with the Steelers as a defensive end; he has earned Pro Bowl honors four straight years (2017-20) and All-Pro accolades twice (2017, 2019)
- Also has an older brother, Corey, who played basketball at Georgia Tech (2013-17)
- Graduated in May 2021 with a bachelor's degree in communication

REGULAR SEASON COMPARISON: RECEIVING - INDIANAPOLIS COLTS

DATE OPP	W/L	GP/GS	REC	YDS.	AVG.	TD	LG	TGTS	YAC
11/28/22 PIT @ IND	W	Р	0	0	0	0	0	0	0
TOTALS	1/0	1/0	0	0	0	0	0	0	0

		(CONNOR	HEYWARD':	S NFL REGU	LAR SEASOI	N RUSHIN	G/RECEIV	ING STATIS	TICS			
					REC	EIVING				RU:	SHING		
DATE	TEAM	GP	GS	NO.	YDS.	AVG.	LG	TD	NO.	YDS.	AVG.	LG	TD
2022	Steelers	17	0	12	151	12.6	45	1	2	27	13.5	21	0
2023	Steelers	13	3	21	163	7.8	13	0	1	0	0.0	0	0
NFL TO	TALS	30	3	33	314	9.5	45	1	3	27	9.0	21	0

			CONNOR	HEYWARD'S	NFL REGUI	LAR SEAS	ON RETURN S	STATISTICS						
		Steelers 0 0 0.0 0 0 0 0 0.0 0 Steelers 0 0 0.0 0												
DATE	TEAM	RET.	YDS.	AVG.	LG	TD	NO.	FC	YDS.	AVG.	LG	TD		
2022	Steelers	0	0	0.0	0	0	0	0	0	0.0	0	0		
2023	Steelers	0	0	0.0	0	0	0	0	0	0.0	0	0		
NFL TO	TALS	0	0	0.0	0	0	0	0	0	0.0	0	0		

SINGLE-GAME HIGHS: RUSHING/RECEIVING

Longest Runs	21 vs. Las Vegas Raiders, Dec 24, 2022 6 vs. Cleveland Browns, Jan 08, 2023	Longest Receptions	45 vs. Tampa Bay Buccaneers, Oct 16, 2022 27 vs. Cleveland Browns, Jan 08, 2023
Receptions	5 vs. Jacksonville Jaguars, Oct 29, 2023	All-Purpose Yards	51 vs. Cleveland Browns, Jan 08, 2023
	3 vs. Green Bay Packers, Nov 12, 2023		49 vs. Tampa Bay Buccaneers, Oct 16, 2022
	2 more at 3.	Special Teams Tackles	2 at Philadelphia Eagles, Oct 30, 2022
Receiving Yards	49 vs. Tampa Bay Buccaneers, Oct 16, 2022		1 at Baltimore Ravens, Jan 01, 2023
	45 vs. Cleveland Browns, Jan 08, 2023		6 more at 1.
Receiving Average	15.0 vs. Cleveland Browns, Jan 08, 2023	Most TDs	1 at Atlanta Falcons, Dec 04, 2022
	10.7 vs. Green Bay Packers, Nov 12, 2023		

2023 GAME-BY-GAME REGULAR-SEASON STATISTICS (STEELERS)

				REC	EIVING				RUS	HING				
DATE	OPPONENT	P/S	NO.	YDS.	AVG.	LG	TD	NO.	YDS.	AVG.	LG	TD	W/L	SCORE
09/10	49ers	Р	2	19	9.5	11	0	0	0	0.0	0	0	L	7-30
09/18	Browns	Р	0	0	0.0	0	0	0	0	0.0	0	0	W	26-22
09/24	at Raiders	P	0	0	0.0	0	0	1	0	0.0	0	0	W	23-18
10/01	at Texans	Р	0	0	0.0	0	0	0	0	0.0	0	0	L	6-30
10/08	Ravens	Р	3	23	7.7	12	0	0	0	0.0	0	0	W	17-10
10/22	at Rams	S	2	23	11.5	12	0	0	0	0.0	0	0	W	24-17
10/29	Jaguars	S	5	24	4.8	9	0	0	0	0.0	0	0	L	10-20
11/02	Titans	S	2	16	8.0	11	0	0	0	0.0	0	0	W	20-16
11/12	Packers	P	3	32	10.7	13	0	0	0	0.0	0	0	W	23-19
11/19	at Browns	Р	0	0	0.0	0	0	0	0	0.0	0	0	L	10-13
11/26	at Bengals	Р	2	11	5.5	10	0	0	0	0.0	0	0	W	16-10
12/03	Cardinals	P	0	0	0.0	0	0	0	0	0.0	0	0	L	10-24
12/07	Patriots	P	2	15	7.5	10	0	0	0	0.0	0	0	L	18-21
2023 TO	TALS	13-3	21	163	7.8	13	0	1	0	0.0	0	0	7-6	

				REC	EIVING				RU:	SHING				
DATE	OPPONENT	P/S	NO.	YDS.	AVG.	LG	TD	NO.	YDS.	AVG.	LG	TD	W/L	SCORE
09/11	at Bengals	P	0	0	0.0	0	0	0	0	0.0	0	0	W	23-20+
09/18	Patriots	P	0	0	0.0	0	0	0	0	0.0	0	0	L	14-17
09/22	at Browns	P	0	0	0.0	0	0	0	0	0.0	0	0	L	17-29
10/02	Jets	Р	0	0	0.0	0	0	0	0	0.0	0	0	L	20-24
10/09	at Bills	P	2	12	6.0	7	0	0	0	0.0	0	0	L	3-38
10/16	Buccaneers	P	2	49	24.5	45	0	0	0	0.0	0	0	W	20-18
10/23	at Dolphins	Р	1	6	6.0	6	0	0	0	0.0	0	0	L	10-16
10/30	at Eagles	P	0	0	0.0	0	0	0	0	0.0	0	0	L	13-35
11/13	Saints	P	2	9	4.5	8	0	0	0	0.0	0	0	W	20-10
11/20	Bengals	Р	0	0	0.0	0	0	0	0	0.0	0	0	L	30-37
11/28	at Colts	P	0	0	0.0	0	0	0	0	0.0	0	0	W	24-17
12/04	at Falcons	P	1	17	17.0	17t	1	0	0	0.0	0	0	W	19-16
12/11	Ravens	Р	1	13	13.0	13	0	0	0	0.0	0	0	L	14-16
12/18	at Panthers	P	0	0	0.0	0	0	0	0	0.0	0	0	W	24-16
12/24	Raiders	P	0	0	0.0	0	0	1	21	21.0	21	0	W	13-10
01/01	at Ravens	P	0	0	0.0	0	0	0	0	0.0	0	0	W	16-13
01/08	Browns	P	3	45	15.0	27	0	1	6	6.0	6	0	W	28-14
2022 TO	TALS	17-0	12	151	12.6	45	1	2	27	13.5	21	0	9-8	

^{+ -} Overtime



BIRTHPLACE Wilmington NC HOW ACQUIRED: D3 '20 NFL EXPERIENCE: 4th year

PRO CAREER

- Has played in 49 games (38 starts) in his NFL career
- Has registered 179 tackles (110 solo), 32 tackles for loss, 22.5 sacks, 41 quarterback hits, one interception, two passes defensed and six forced fumbles
- Has recorded six tackles (four solo) on special teams
- Ranks first in strip sacks (five), first in forced fumbles (six) and tied for second-most in sacks (17.5) in his last 20 games dating back to Week 16 of the 2021 season
- Has recorded seven multi-sack games in his career
- Made NFL debut in Week 1 of 2020 (at N.Y. Giants)
- Made NFL starting debut in Week 13 of 2020 (vs. Washington)

2022 (STEELERS)

- Played in 17 regular-season games (17 starts)
- Registered 63 tackles (38 solo), 20 quarterback hits, 12 tackles for loss, five forced fumbles, 14.5 sacks and one pass defensed
- Ranked first on the team in sacks and forced fumbles
- Ranked second on the team in tackles for loss and quarterback hits
- His 14.5 sacks were tied for sixth-most in the NFL, fourth-most in the AFC and fifth-most in single-season franchise history
- His five forced fumbles were tied for first in the League
- His four strip sacks were tied for second-most in the League
- Registered career highs in sacks (3.0) and quarterback hits (four) in Week 1 at Cincinnati
- Added on nine tackles (six solo), two tackles for loss and a forced fumble that was recovered by DT Cameron Heyward in Week 1 at Cincinnati
- Recorded the fifth multi-sack game of his career with 1.5 in Week 3 at Cleveland, along with eight tackles (six solo), two quarterback hits and two tackles for loss
- Strip sacked QB Tom Brady in a Week 6 victory vs. Tampa Bay
- Was named the AFC Defensive Player of the Week for his performance in Week 10 vs. New Orleans where he registerered five tackles (three solo), 2.0 sacks, one tackle for loss, one quarterback hit and one forced fumble
- Notched his fourth strip sack of the season in Week 12 at Indianapolis
- Took down QB Deshaun Watson for 2.5 sacks in the season finale vs. Cleveland along with eight tackles (six solo), two tackles for loss and three quarterback hits

2021 (STEELERS)

- Played in 16 regular-season games (16 starts)
- Registered career highs in tackles (74 total, 46 solo) and tackles for loss (15)
- Added on 15 quarterback hits, 6.0 sacks and one forced fumble
- Inactive due to a groin injury in Week 3 vs Cincinnati
- Registered the first multi-sack game of his career with 1.5 takedowns of QB Geno Smith in Week 6 vs Seattle and repeated the feat in Week 11 at the Los Angeles Chargers
- Recorded the first game of his career with double-digit tackles (11) in Week 10 vs Detroit
- Left the Week 14 game at Minnesota with a hamstring injury and did not return
- Notched the first strip sack of his career on QB Patrick Mahomes in Week 16 at Kansas City
- Recorded a career-high 2.0 sacks in Week 17 vs Cleveland

2020 (STEELERS)

- Played in 16 games (five starts)
- Registered 42 tackles, 26 solo stops, five tackles for loss, 2.0 sacks, six quarterback hits, one interception and one pass defensed
- Recorded six tackles (four solo) on special teams
- Reached a career high in special-teams tackles with three in Week 6 vs. Cleveland
- Recorded the first sack of his career in Week 9 at Dallas
- Entered the starting lineup in Week 13 vs. Washington
- Intercepted his first career pass in Week 8 at Baltimore

TRANSACTIONS

- Signed a four-year contract with Pittsburgh on July 21, 2020
- Drafted by the Steelers in the third round (102nd overall) of the 2020 NFL Draft

PITTSBURGH STEELERS

COLLEGE

- ◆ Four-year letterwinner at Charlotte (2015-19)
- ◆ Owns school records for sacks in a game (4.5), season (14.0) and career (20.0) and tackles for loss in a game (5.0) and season (21.5)
- Ranks second in school history with 46.0 tackles for loss and fifth with 185 career tackles
- ♦ 2020 NEL Combine participant
- ♦ Named to the 2020 NFL All-Combine Team as an edge rusher
- 2020 Fast-West Shrine Bowl
- ♦ 2019 Third Team All-American by both AP and Pro Football Focus
- First 49er to earn All-American honors
- ♦ 2020 Fast-West Shrine Bowl
- ◆ 2018 and 2019 First Team All-Conference USA (coaches)
- First 49er to be named first-team All-C-USA twice
- ◆ 2019 First Team All-C-USA by PFF and Phil Steele
- Ranked fourth in the nation in sacks (14.0) and fifth in tackles for loss (21.5) in 2019
- ♦ Named to PFF's 2019 All-Draft Stock Team for those players whose draft stock rose the most this season
 - Starting DE in 49ers' first-ever bowl game (2019 Bahamas Bowl)
 - 2019 Team Captain
- ◆ 2019 Chuck Bednarik Award (Defensive Player of the Year) Watch List
- ◆ 2019 Burlsworth Trophy Semifinalist
- ◆ 2018 first-team all-C-USA by PFF and second team by Phil Steele
- → Joined the 49ers for the 2015 season as a walk-on
- Earned scholarship during the summer of 2017
- Graduated with a degree in exercise science

PERSONAL

- ◆ Attended Eugene Ashley High School (Wilmington, North Carolina)
- Parents are Sam and Pam Highsmith
- Has a sister, Lauryn
- ◆ A/B Honor Roll throughout high school
- ♦ National Honor Society
- ♦ Also played basketball and baseball

COMMUNITY

- Foundation supports development in physical and family involvement, athletic participation, academic support, social/emotional support, and family involvement
- ♦ Has hosted youth football camps during the past three off-season
- ◆ Donated backpacks and school supplies to Clairton Elementary school last season
- ◆ Serves on the Steelers Social Justice Committee and led one of the Social Justice Film Series nights

REGULAR SEASON COMPARISON: DEFENSIVE - INDIANAPOLIS COLTS

				IACKLES									MISC	
DATE OPP	W/L	GP/GS	TOT	SOLO	ASST	SACK	YDS.	INT	TFL	PD	QBH	TD	FF	FR
12/27/20 PIT vs. IND	W	S	7	3	4	0.0	0.0	0	0	0	2	0	0	0
11/28/22 PIT @ IND	W	S	6	4	2	1.0	7.0	0	0	0	2	0	1	0
TOTALS	2/0	2/2	13	7	6	1.0	7.0	0	0	0	4	0	1	0

			ı	ALEX	HIGH	SMI	TH'S	NFL	REGU	LAR SE	ASON	DEF	ENSIN	IE STA	ATIS	TICS											
																SC											
DATE	DATE TEAM GP GS TK S A TFL YDS SK YDS QBH NO YDS LG TD PD FF FR TD YDS TK S A FF FR S A															Α											
2020	Steelers	16	5	42	26	16	5	22	2.0	16.0	6	- 1	2	2	0	1	0	0	0	0	6	4	2	0	0	0	0
2021	Steelers	16	16	74	46	28	15	54	6.0	35.5	15	0	0	0	0	0	1	0	0	0	0	0	0	0	0	0	0
2022	Steelers	17	17	63	38	25	12	91	14.5	118.0	20	0	0	0	0	1	5	0	0	0	0	0	0	0	0	0	0
2023	Steelers	13	13	49	27	22	7	26	6.0	37.5	16	1	30	30t	1	2	2	0	0	0	0	0	0	0	0	0	0
NFL TO	TALS	62	51	228	137	91	39	193	28.5	207.0	57	2	32	30T	1	4	8	0	0	0	6	4	2	0	0	0	0

				AL	EX	HIG	HSM	ITH'S	NFL	POSTS	EASO	N DE	FENSI	VE S	TATIS	STICS	;										
							L	ACKLE	S				NTERO	EPTI	ONS			0. F	UMB				ST			MIS	SC
DATE	TEAM	GP	GS	TK	S	Α	TFL	YDS	SK	YDS	QBH	NO	YDS	LG	TD	PD	FF	FR	TD	YDS	TK	S	Α	FF	FR	S	Α
2020	Steelers	1	1	2	1	1	0	0	0.0	0.0	0	0	0	0	0	0	0	0	0	0	0	0	0	0	0	0	0
2021	Steelers	1	1	3	2	1	1	10	1.0	10.0	1	0	0	0	0	0	0	0	0	0	0	0	0	0	0	0	0
NFL TO	TALS	2	2	5	3	2	1	10	1.0	10.0	1	0	0	0	0	0	0	0	0	0	0	0	0	0	0	0	0

SINGLE-GAME HIGHS: DEFENSIVE

Interceptions

Special Teams Tackles

Total Tackles 11 vs. Detroit Lions, Nov 14, 2021 9 at Cincinnati Bengals, Sep 11, 2022

...1 more at 9.

Solo Tackles 8 vs. Detroit Lions, Nov 14, 2021 7 vs. Cleveland Browns, Jan 03, 2022 3.0 at Cincinnati Bengals, Sep 11, 2022

2.5 vs. Cleveland Browns, Jan 08, 2023 Passes Defensed 1 vs. Green Bay Packers, Nov 12, 2023 1 vs. Cleveland Browns, Sep 18, 2023

...2 more at 1.

Forced Fumbles 1 vs. Baltimore Ravens, Oct 08, 2023

1 vs. Cleveland Browns, Sep 18, 2023

...6 more at 1.

Tackles For Loss 3 vs. Cleveland Browns, Jan 03, 2022

2 vs. Arizona Cardinals, Dec 03, 2023

...8 more at 2.

1 at Baltimore Ravens, Nov 01, 2020 Interception Return Yards 2 at Baltimore Ravens, Nov 01, 2020

3 vs. Cleveland Browns, Oct 18, 2020 1 vs. Indianapolis Colts, Dec 27, 2020

...2 more at 1.

SINGLE-GAME HIGHS - POSTSEASON: DEFENSIVE

Total Tackles 3 at Kansas City Chiefs, Jan 16, 2022

2 vs. Cleveland Browns, Jan 10, 2021 Solo Tackles 2 at Kansas City Chiefs, Jan 16, 2022 1 vs. Cleveland Browns, Jan 10, 2021 Sacks 1.0 at Kansas City Chiefs, Jan 16, 2022 Tackles For Loss 1 at Kansas City Chiefs, Jan 16, 2022

2023 GAME-BY-GAME REGULAR-SEASON STATISTICS (STEELERS)

						TA	CKLES	\$			- 11	NTERO	EPTI	ONS			0. F	UMB				ST			MISC	;		
DATE	OPPONENT	P/S	TK	S	Α	SK	YDS	TFL	YDS	QBH	NO	YDS	LG	TD	PD	FF	FR	TD	YDS	TK	S	Α	FF	FR	S	Α	W/L	SCORE
09/10	49ers	S	7	4	3	0.0	0.0	1	1	0	0	0	0	0	0	0	0	0	0	0	0	0	0	0	0	0	L	7-30
09/18	Browns	S	7	5	2	1.0	4.0	1	0	2	1	30	30	1	1	1	0	0	0	0	0	0	0	0	0	0	W	26-22
09/24	at Raiders	S	0	0	0	0.0	0.0	0	0	2	0	0	0	0	0	0	0	0	0	0	0	0	0	0	0	0	W	23-18
10/01	at Texans	S	3	0	3	0.0	0.0	0	0	3	0	0	0	0	0	0	0	0	0	0	0	0	0	0	0	0	L	6-30
10/08	Ravens	S	2	1	1	1.0	8.0	0	0	0	0	0	0	0	0	1	0	0	0	0	0	0	0	0	0	0	W	17-10
10/22	at Rams	S	2	2	0	0.0	0.0	0	0	0	0	0	0	0	0	0	0	0	0	0	0	0	0	0	0	0	W	24-17
10/29	Jaguars	S	4	3	1	0.5	3.5	1	4	1	0	0	0	0	0	0	0	0	0	0	0	0	0	0	0	0	L	10-20
11/02	Titans	S	4	2	2	2.0	12.0	2	12	5	0	0	0	0	0	0	0	0	0	0	0	0	0	0	0	0	W	20-16
11/12	Packers	S	3	1	2	0.0	0.0	0	0	1	0	0	0	0	1	0	0	0	0	0	0	0	0	0	0	0	W	23-19
11/19	at Browns	S	6	2	4	0.0	0.0	0	0	0	0	0	0	0	0	0	0	0	0	0	0	0	0	0	0	0	L	10-13
11/26	at Bengals	S	1	0	1	0.0	0.0	0	0	0	0	0	0	0	0	0	0	0	0	0	0	0	0	0	0	0	W	16-10
12/03	Cardinals	S	8	5	3	1.5	10.0	2	9	2	0	0	0	0	0	0	0	0	0	0	0	0	0	0	0	0	L	10-24
12/07	Patriots	S	2	2	0	0.0	0.0	0	0	0	0	0	0	0	0	0	0	0	0	0	0	0	0	0	0	0	L	18-21
2023 TO	TALS	13-13	49	27	22	6.0	37.5	7	26	16	1	30	30T	1	2	2	0	0	0	0	0	0	0	0	0	0	7-6	

						TA	CKLES				IN	ITERCI	EPTI	ONS		(O. Fl	JMB				ST			MIS	C		
DATE	OPPONENT	P/S	TK	S	Α	SK	YDS	TFL	YDS	QBH	NO	YDS	LG	TD	PD	FF	FR	TD	YDS	TK	S	Α	FF	FR	S	Α	W/L	SCORE
09/11	at Bengals	S	9	6	3	3.0	23.0	2	14	4	0	0	0	0	0	1	0	0	0	0	0	0	0	0	0	0	W	23-20+
09/18	Patriots	S	3	2	1	0.0	0.0	0	0	1	0	0	0	0	0	0	0	0	0	0	0	0	0	0	0	0	L	14-17
09/22	at Browns	S	8	6	2	1.5	11.0	2	12	2	0	0	0	0	0	0	0	0	0	0	0	0	0	0	0	0	L	17-29
10/02	Jets	S	4	1	3	1.0	4.0	1	4	1	0	0	0	0	0	0	0	0	0	0	0	0	0	0	0	0	L	20-24
10/09	at Bills	S	1	1	0	0.0	0.0	1	4	0	0	0	0	0	0	0	0	0	0	0	0	0	0	0	0	0	L	3-38
10/16	Buccaneers	S	1	1	0	1.0	9.0	0	0	1	0	0	0	0	1	1	0	0	0	0	0	0	0	0	0	0	W	20-18
10/23	at Dolphins	S	1	0	1	0.0	0.0	0	0	0	0	0	0	0	0	0	0	0	0	0	0	0	0	0	0	0	L	10-16
10/30	at Eagles	S	4	2	2	0.0	0.0	1	10	0	0	0	0	0	0	0	0	0	0	0	0	0	0	0	0	0	L	13-35
11/13	Saints	S	5	3	2	2.0	17.0	1	8	1	0	0	0	0	0	1	0	0	0	0	0	0	0	0	0	0	W	20-10
11/20	Bengals	S	1	0	1	0.5	3.0	0	0	3	0	0	0	0	0	0	0	0	0	0	0	0	0	0	0	0	L	30-37
11/28	at Colts	S	6	4	2	1.0	7.0	0	0	2	0	0	0	0	0	1	0	0	0	0	0	0	0	0	0	0	W	24-17
12/04	at Falcons	S	1	1	0	0.0	0.0	0	0	0	0	0	0	0	0	0	0	0	0	0	0	0	0	0	0	0	W	19-16
12/11	Ravens	S	3	1	2	0.0	0.0	0	0	0	0	0	0	0	0	0	0	0	0	0	0	0	0	0	0	0	L	14-16
12/18	at Panthers	S	4	3	1	1.0	8.0	1	8	1	0	0	0	0	0	1	0	0	0	0	0	0	0	0	0	0	W	24-16
12/24	Raiders	S	1	1	0	1.0	13.0	1	13	1	0	0	0	0	0	0	0	0	0	0	0	0	0	0	0	0	W	13-10
01/01	at Ravens	S	3	0	3	0.0	0.0	0	0	0	0	0	0	0	0	0	0	0	0	0	0	0	0	0	0	0	W	16-13
01/08	Browns	S	8	6	2	2.5	23.0	2	18	3	0	0	0	0	0	0	0	0	0	0	0	0	0	0	0	0	W	28-14
2022 TO		17-17	63	38	25	14.5	118.0	12	91	20	0	0	0	0	1	5	0	0	0	0	0	0	0	0	0	0	9-8	

^{+ -} Overtime

																			.,									
						T/	CKLES	S			IN	ITERC	EPTI	ONS			0. F	UMB				ST			MIS	C		
DATE	OPPONENT	P/S	TK	S	Α	SK	YDS	TFL	YDS	QBH	NO	YDS	LG	TD	PD	FF	FR	TD	YDS	TK	S	Α	FF	FR	S	Α	W/L	SCORE
09/12	at Bills	S	4	3	1	0.0	0.0	0	0	0	0	0	0	0	0	0	0	0	0	0	0	0	0	0	0	0	W	23-16
09/19	Raiders	S	4	3	1	0.0	0.0	1	4	0	0	0	0	0	0	0	0	0	0	0	0	0	0	0	0	0	L	17-26
09/26	Bengals											ON IN	ACTI	VE L	IST												L	10-24
10/03	at Packers	S	5	2	3	0.0	0.0	0	0	0	0	0	0	0	0	0	0	0	0	0	0	0	0	0	0	0	L	17-27
10/10	Broncos	S	1	1	0	0.0	0.0	0	0	0	0	0	0	0	0	0	0	0	0	0	0	0	0	0	0	0	W	27-19
10/17	Seahawks	S	7	2	5	1.5	15.5	2	9	4	0	0	0	0	0	0	0	0	0	0	0	0	0	0	0	0	W	23-20+
10/31	at Browns	S	4	1	3	0.0	0.0	1	1	0	0	0	0	0	0	0	0	0	0	0	0	0	0	0	0	0	W	15-10
11/08	Bears	S	3	0	3	0.0	0.0	0	0	2	0	0	0	0	0	0	0	0	0	0	0	0	0	0	0	0	W	29-27
11/14	Lions	S	11	8	3	0.0	0.0	2	9	1	0	0	0	0	0	0	0	0	0	0	0	0	0	0	0	0	T	16-16
11/21	at Chargers	S	6	3	3	1.5	6.0	- 1	4	3	0	0	0	0	0	0	0	0	0	0	0	0	0	0	0	0	L	37-41
11/28	at Bengals	S	5	3	2	0.0	0.0	2	8	0	0	0	0	0	0	0	0	0	0	0	0	0	0	0	0	0	L	10-41
12/05	Ravens	S	3	3	0	0.0	0.0	2	3	0	0	0	0	0	0	0	0	0	0	0	0	0	0	0	0	0	W	20-19
12/09	at Vikings	S	1	1	0	0.0	0.0	1	0	0	0	0	0	0	0	0	0	0	0	0	0	0	0	0	0	0	L	28-36
12/19	Titans	S	4	4	0	0.0	0.0	0	0	1	0	0	0	0	0	0	0	0	0	0	0	0	0	0	0	0	W	19-13
12/26	at Chiefs	S	5	2	3	1.0	0.0	0	0	1	0	0	0	0	0	1	0	0	0	0	0	0	0	0	0	0	L	10-36
01/03	Browns	S	7	7	0	2.0	14.0	3	16	2	0	0	0	0	0	0	0	0	0	0	0	0	0	0	0	0	W	26-14
01/09	at Ravens	S	4	3	1	0.0	0.0	0	0	1	0	0	0	0	0	0	0	0	0	0	0	0	0	0	0	0	W	16-13+
2021 TO	OTALS	16-16	74	46	28	6.0	35.5	15	54	15	0	0	0	0	0	1	0	0	0	0	0	0	0	0	0	0	9-7-1	

+ - Overtime

																	,		,									
						T/	ACKLES	•			IN	TERC	EPTI	ONS		-	0. FI	JMB				ST			MISC	;		
DATE	OPPONENT	P/S	TK	S	Α	SK	YDS	TFL	YDS	QBH	NO	YDS	LG	TD	PD	FF	FR	TD	YDS	TK	S	Α	FF	FR	S	Α	W/L	SCORE
09/14	at Giants	Р	1	1	0	0.0	0.0	0	0	0	0	0	0	0	0	0	0	0	0	0	0	0	0	0	0	0	W	26-16
09/20	Broncos	P	0	0	0	0.0	0.0	0	0	0	0	0	0	0	0	0	0	0	0	0	0	0	0	0	0	0	W	26-21
09/27	Texans	Р	1	1	0	0.0	0.0	- 1	1	0	0	0	0	0	0	0	0	0	0	0	0	0	0	0	0	0	W	28-21
10/11	Eagles	P	1	1	0	0.0	0.0	0	0	0	0	0	0	0	0	0	0	0	0	0	0	0	0	0	0	0	W	38-29
10/18	Browns	P	0	0	0	0.0	0.0	0	0	0	0	0	0	0	0	0	0	0	0	3	2	1	0	0	0	0	W	38-7
10/25	at Titans	P	4	3	1	0.0	0.0	0	0	0	0	0	0	0	0	0	0	0	0	0	0	0	0	0	0	0	W	27-24
11/01	at Ravens	P	2	0	2	0.0	0.0	0	0	0	1	2	2	0	1	0	0	0	0	0	0	0	0	0	0	0	W	28-24
11/08	at Cowboys	P	2	2	0	1.0	6.0	1	6	1	0	0	0	0	0	0	0	0	0	1	1	0	0	0	0	0	W	24-19
11/15	Bengals	P	1	1	0	0.0	0.0	1	1	0	0	0	0	0	0	0	0	0	0	0	0	0	0	0	0	0	W	36-10
11/22	at Jaguars	P	2	2	0	0.0	0.0	0	0	0	0	0	0	0	0	0	0	0	0	0	0	0	0	0	0	0	W	27-3
12/02	Ravens	P	1	0	1	0.0	0.0	0	0	0	0	0	0	0	0	0	0	0	0	1	0	1	0	0	0	0	W	19-14
12/07	Football Team	S	5	2	3	0.0	0.0	0	0	0	0	0	0	0	0	0	0	0	0	0	0	0	0	0	0	0	L	17-23
12/13	at Bills	S	1	1	0	0.0	0.0	1	4	1	0	0	0	0	0	0	0	0	0	0	0	0	0	0	0	0	L	15-26
12/21	at Bengals	S	5	3	2	0.0	0.0	0	0	1	0	0	0	0	0	0	0	0	0	0	0	0	0	0	0	0	L	17-27
12/27	Colts	S	7	3	4	0.0	0.0	0	0	2	0	0	0	0	0	0	0	0	0	1	1	0	0	0	0	0	W	28-24
01/03	at Browns	S	9	6	3	1.0	10.0	1	10	1	0	0	0	0	0	0	0	0	0	0	0	0	0	0	0	0	L	22-24
2020 TO	TALS	16-5	42	26	16	2.0	16.0	5	22	6	1	2	2	0	1	0	0	0	0	6	4	2	0	0	0	0	12-4	



BORN: September 10, 1994 **COLLEGE:** Northwestern

HEIGHT: 6-0

WEIGHT: 213 HOW ACQUIRED: FA '23 NFL EXPERIENCE: 4th year

BIRTHPLACE Columbus OH

RUNNING BACK **GODWIN IGWEBUIKE**

PRO CAREER

- Has appeared in 30 career games (one start) in his four-year NFL career (Tampa Bay 2018; San Francisco 2018; Detroit 2021; Seattle 2022; Atlanta 2023)
- Has totaled 21 carries for 122 rushing yards and one rushing TD
- Has also returned 39 kicks for 1,006 yards
- Made NFL starting debut in Week 14 of 2021 (at Denver)
- Made NFL debut in Week 1 of 2021 (vs. San Francisco)

2023 (STEELERS/FALCONS)

- Played for the Falcons in both Week 1 and 2
- Contributed on offense and helped to record 221 total net yards, including 130 rushing yards in Week 1 vs. Carolina

2022 (SEAHAWKS)

- Played in five games
- Returned 11 kicks for 308 yards, including a career-long 50-yard return

2021 (LIONS)

- Played in all 17 regular-season games (one start)
- Registered 18 rushes for 118 rushing yards and one rushing TD after converting from safety to running back
- Returned 28 kicks for 697 yards

2018 (49ERS/BUCCANEERS)

◆ Appeared in five games with the 49ers and one with the Bucs

TRANSACTIONS

- Signed to the Pittsburgh active roster off the Falcons practice squad on Sept. 20, 2023
- Signed to the Atlanta practice squad on Aug. 30, 2023
- Waived by the Falcons on Aug. 29, 2023
- Signed by Atlanta on July 30, 2023
- Signed to the Seattle active roster on Dec. 26, 2022
- Signed to the Seahawks practice squad on Nov. 8, 2022
- Released by Seattle on Oct. 25, 2022
- Signed to the Seahawks practice squad on Sept. 28, 2022
- Released by Detroit on Aug. 30, 2022
- Signed a Reserve/Futures contract with the Lions on Jan. 14, 2021 Released by the N.Y. lets on Aug. 31, 2019
- Claimed via waivers by the Jets on Aug. 4, 2019
- Released by Philadelphia on Aug. 3, 2019
- Claimed via waivers by the Eagles on April 30, 2019 Released by San Francisco on April 29, 2019
- Claimed via waivers by the 49ers on Nov. 27, 2018
- Released by Tampa Bay on Nov. 26, 2018
- Signed to the Buccaneers practice squad on Sept. 2, 2018
- Released by Tampa Bay on Sept. 1, 2018 Signed as an undrafted free agent by the Buccaneers on May 11, 2018

COLLEGE

- Played four seasons (2014-17) at Northwestern
- Appeared in 50 games (43 starts) and recorded 324 total tackles (214 solo), 31 passes defensed, seven interceptions, three forced fumbles and three fumble recoveries
- Two-time Second-Team All-Big Ten selection
- As a redshirt senior in 2017, played in 13 games (12 starts) and led NU defensive backs and ranked third on the team with 78 total tackles (51 solo). Also had a team-best 11 passes defensed, two interceptions, one forced fumble and one fumble recovery
- Started all 13 games as a redshirt junior in 2016 and led the Wildcats with 108 total tackles (78 solo)
- Also defended nine passes defensed, one forced fumble and one fumble recovery
- As a redshirt sophomore in 2015, started every game and finished second on the team with 87 total tackles (51 solo). Also recorded two passes defensed and forced and recovered a fumble
- In 2014, played in 11 games (five starts) and tied for the team-lead 51 total tackles (34 solo)
- Also tallied six passes defensed and a career-high three interceptions
- Redshirted in 2013 as a freshman

PERSONAL

- ◆ Attended Pickerington North (Ohio) H.S.
- Led Pickerington North to a 12-2 record, a Regional 3 DI Championship and an appearance in the state semifinals after recording 1,985 yards on the ground, 29 TDs and 15 catches for 179 receiving yards
- Also notched five interceptions, including a pick-six, along with 79 tackles and two forced fumbles as a senior
- ♦ Selected as the 2012 Collegiate Sports of America PrepStar Player of the Year for Central Ohio
- → Named First-Team OCC-Ohio Division
- Spent the 2020 season with the Seattle Dragons of the XFL
- Nephew of former NFL K Donald Igwebuike, a Nigerian-born kicker who scored the fourth-most points in Bucs history
 Majored in learning and organizational change
 Full name: Godwin Eric Igwebuike

- Son of Leo and Ebony Igwebuike

		G	ODWIN I	GWEBUIKE	'S NFL REGI	ULAR SEASO	N RUSHIN	G/RECEIV	ING STATIS	TICS			
					RU	SHING				REC	EIVING		
DATE	TEAM	GP	GS	NO.	YDS.	AVG.	LG	TD	NO.	YDS.	AVG.	LG	TD
2018	Buccaneers	1	0	0	0	0.0	0	0	0	0	0.0	0	0
					Went from 1	Fampa Bay to	San Francis	co.					
2018	49ers	5	0	0	0	0.0	0	0	0	0	0.0	0	0
2018	TOTAL	6	0	0	0	0.0	0	0	0	0	0.0	0	0
2021	Lions	17	1	18	118	6.6	42t	1	7	60	8.6	18	0
2022	Seahawks	5	0	3	4	1.3	4	0	1	3	3.0	3	0
2023	Falcons	2	0	0	0	0.0	0	0	0	0	0.0	0	0
					Went fro	om Atlanta to	Pittsburgh.	- 1					
2023	Steelers	0	0	0	0	0.0	0	0	0	0	0.0	0	0
2023	TOTAL	2	0	0	0	0.0	0	0	0	0	0.0	0	0
NFL TO	TALS	30	1	21	122	5.8	42T	1	8	63	7.9	18	0

			GODWI	N IGWEBUII	KE'S NFL PO	OSTSEASON	RUSHING,	/RECEIVII	NG STATISTI	CS			
					RU	SHING				REC	EIVING		
DATE	TEAM	GP	GS	NO.	YDS.	AVG.	LG	TD	NO.	YDS.	AVG.	LG	TD
2022	Seahawks	1	0	0	0	0.0	0	0	0	0	0.0	0	0
NFL TO	TALS	1	0	0	0	0.0	0	0	0	0	0.0	0	0

			GODWIN IG	WEBUIKE'S	NFL REGUI	LAR SEASO	N RETURN	STATISTICS				
			KICKOFF	RETURNS					PUNT RETU	RNS		
DATE	TEAM	RET.	YDS.	AVG.	LG	TD	NO.	FC	YDS.	AVG.	LG	TD
2018	Buccaneers	0	0	0.0	0	0	0	0	0	0.0	0	0
				Went from	n Tampa Ba	y to San Fra	incisco.					
2018	49ers	0	0	0.0	Ò	0	0	0	0	0.0	0	0
2018	TOTAL	0	0	0.0	0	0	0	0	0	0.0	0	0
2021	Lions	28	697	24.9	47	0	0	0	0	0.0	0	0
2022	Seahawks	11	308	28.0	50	o	0	0	0	0.0	0	0
2023	Falcons	0	0	0.0	0	0	0	0	0	0.0	0	0
				Went	from Atlant	a to Pittsbu	rah.					
2023	Steelers	7	161	23.0	36	0	0	0	0	0.0	0	0
2023	TOTAL	7	161	23.0	36	0	0	0	0	0.0	0	0
NFL TO	TALS	46	1,166	25.3	50	0	0	0	0	0.0	0	0

			GODWIN	I IGWEBUIKE	'S NFL PO	STSEASON	I RETURN ST	ATISTICS				
			KICKOFF	RETURNS					PUNT RETU	RNS		
DATE	TEAM	RET.	YDS.	AVG.	LG	TD	NO.	FC	YDS.	AVG.	LG	TD
2022	Seahawks	6	150	25.0	37	0	0	0	0	0.0	0	0
NFL TO	TALS	6	150	25.0	37	0	0	0	0	0.0	0	0

			GO	DWI	NI	GW	EBUI	KE'S I	IFL R	EGUL	AR SE	ASON	I DEF	ENSI	VE ST	ATIS	TICS	5									
							T	ACKLE	S			II.	NTERC	EPTI	ONS			O. FL	JMB				ST			MIS	C
DATE	TEAM	GP	GS	TK	S	Α	TFL	YDS	SK	YDS	QBH	NO	YDS	LG	TD	PD	FF	FR	TD	YDS	TK	S	Α	FF	FR	S	Α
2018	Buccaneers	1	0	0	0	0	0	0	0.0	0.0	0	0	0	0	0	0	0	0	0	0	1	0	1	0	0	0	0
							W	ent fro	m Tai	mpa Ba	y to S	an Fra	ancisc	0.													
2018	49ers	5	0	0	0	0	0	0	0.0	0.0	0	0	0	0	0	0	0	0	0	0	1	1	0	0	0	0	0
2018	TOTAL	6	0	0	0	0	0	0	0.0	0.0	0	0	0	0	0	0	0	0	0	0	2	1	1	0	0	0	0
2021	Lions	17	1	0	0	0	0	0	0.0	0.0	0	0	0	0	0	0	0	0	0	0	7	4	3	0	0	0	0
2022	Seahawks	5	0	0	0	0	0	0	0.0	0.0	0	0	0	0	0	0	0	0	0	0	3	1	2	0	0	0	0
2023	Falcons	2	0	0	0	0	0	0	0.0	0.0	0	0	0	0	0	0	0	0	0	0	0	0	0	0	0	0	0
								Wen	from	Atlant	ta to P	ittsbu	ırgh.														
2023	Steelers	0	0	0	0	0	0	0	0.0	0.0	0	0	0	0	0	0	0	0	0	0	0	0	0	0	0	0	0
2023	TOTAL	2	0	0	0	0	0	0	0.0	0.0	0	0	0	0	0	0	0	0	0	0	0	0	0	0	0	0	0
NFL TO	TALS	30	1	0	0	0	0	0	0.0	0.0	0	0	0	0	0	0	0	0	0	0	12	6	6	0	0	0	0

				GOD	WII	110	GWEB	UIKE'	S NF	L POS	TSEAS	ON E	DEFEN	SIVE	STA	TISTI	CS										
							T.	ACKLE	S				NTER	CEPT	IONS			0. F	UMB				ST			MIS	SC
DATE	TEAM	GP	GS	TK	S	Α	TFL	YDS	SK	YDS	QBH	NO	YDS	LG	TD	PD	FF	FR	TD	YDS	TK	S	Α	FF	FR	S	Α
2022	Seahawks	1	0	0	0	0	0	0	0.0	0.0	0	0	0	0	0	0	0	0	0	0	0	0	0	0	0	0	0
NFL TO	TALS	1	0	0	0	0	0	0	0.0	0.0	0	0	0	0	0	0	0	0	0	0	0	0	0	0	0	0	0

1 at Pittsburgh Steelers, Nov 14, 2021

SINGLE-GAME HIGHS: RUSHING/RECEIVING

Rush Attempts 8 at Denver Broncos, Dec 12, 2021 Longest Receptions 18 vs. Philadelphia Eagles, Oct 31, 2021 3 vs. New York Jets, Jan 01, 2023 17 vs. Philadelphia Eagles, Oct 31, 2021 ..1 more at 3. All-Purpose Yards 184 vs. Philadelphia Eagles, Oct 31, 2021 Rushing Yards 56 at Pittsburgh Steelers, Nov 14, 2021 178 at Pittsburgh Steelers, Nov 14, 2021 25 at Denver Broncos, Dec 12, 2021 **Kickoff Returns** 5 at Pittsburgh Steelers, Nov 14, 2021 Rushing Average 3.1 at Denver Broncos, Dec 12, 2021 4 vs. Philadelphia Eagles, Oct 31, 2021 42t at Pittshurgh Steelers, Nov 14, 2021 1 more at 4 Longest Runs 14 at Pittsburgh Steelers, Nov 14, 2021 Kickoff Return Yards 126 vs. Philadelphia Eagles, Oct 31, 2021 Rushing TDs 1 at Pittsburgh Steelers, Nov 14, 2021 122 at Pittsburgh Steelers, Nov 14, 2021 Receptions 3 vs. Philadelphia Eagles, Oct 31, 2021 Longest Kickoff Return 50 vs. Carolina Panthers, Dec 11, 2022 2 vs. Arizona Cardinals, Dec 19, 2021 48 at Kansas City Chiefs, Dec 24, 2022 Receiving Yards 40 vs. Philadelphia Eagles, Oct 31, 2021 34.7 vs. Carolina Panthers, Dec 11, 2022 Kickoff Return Average 13 vs. Minnesota Vikings, Dec 05, 2021 31.5 vs. Philadelphia Eagles, Oct 31, 2021 Receiving Average 13.3 vs. Philadelphia Eagles, Oct 31, 2021 Special Teams Tackles 1 at Seattle Seahawks, Jan 02, 2022 1 vs. Minnesota Vikings, Dec 05, 2021 ...7 more at 1.

SINGLE-GAME HIGHS - POSTSEASON: RUSHING/RECEIVING

Most TDs

All-Purpose Yards 150 at San Francisco 49ers, Jan 14, 2023 Longest Kickoff Return 37 at San Francisco 49ers, Jan 14, 2023 27 at San Francisco 49ers, Jan 14, 2023 27 at San Francisco 49ers, Jan 14, 2023 28 25 at San Francisco 49ers, Jan 14, 2023 28 at San Francisco 49ers, Jan 14, 2023 29 at San Francisco 49ers, Jan 14, 2023 20 at San Francisco 49ers, Jan 14, 2023 2

SINGLE-GAME HIGHS: DEFENSIVE

Special Teams Tackles 1 at Seattle Seahawks, Jan 02, 2022

1 vs. Minnesota Vikings, Dec 05, 2021

...7 more at 1.

				RU:	SHING				REC	EIVING				
DATE	OPPONENT	P/S	NO.	YDS.	AVG.	LG	TD	NO.	YDS.	AVG.	LG	TD	W/L	SCORE
09/10	Panthers	Р	0	0	0.0	0	0	0	0	0.0	0	0	W	24-10
09/17	Packers					PI	RACTICE	SQUAD					W	25-24
09/24	at Lions		İ			PI	RACTICE	SQUAD					L	6-20
10/01	at Jaguars		ĺ			PI	RACTICE	SQUAD					L	7-23
10/08	Texans					PI	RACTICE	SQUAD					W	21-19
10/15	Commanders		İ			PI	RACTICE	SQUAD					L	16-24
10/22	at Buccaneers		ĺ			PI	RACTICE	SQUAD					W	16-13
10/29	at Titans					PI	RACTICE	SQUAD					L	23-28
11/05	Vikings		ĺ			PI	RACTICE	SQUAD					L	28-31
11/12	at Cardinals					PI	RACTICE	SQUAD					L	23-25
						Went fro	m Falcon	s to Steelers						
11/19	at Browns					01	INACTIV	/E LIST					L	10-13
								rs to Falcons						
11/26	Saints						RACTICE						W	24-15
12/03	at Jets					PI					W	13-8		
12/10	Buccaneers					PI	RACTICE	SQUAD					L	25-29
2023 TO	TALS	1-0	0	0	0.0	0	0	0	0	0.0	0	0	6-8	

2022 GAME-BY-GAME REGULAR-SEASON STATISTICS (SEAHAWKS)

				RUS	SHING				RECE	IVING				
DATE	OPPONENT	P/S	NO.	YDS.	AVG.	LG	TD	NO.	YDS.	AVG.	LG	TD	W/L	SCORE
09/12	Broncos					PI	RACTICE SQ	UAD					W	17-16
09/18	at 49ers					PI	RACTICE SQ	UAD					L	7-27
09/25	Falcons					PI	RACTICE SQ	UAD					L	23-27
10/02	at Lions					PI	RACTICE SQ	UAD					W	48-45
10/09	at Saints					PI	RACTICE SQ	UAD					L	32-39
10/16	Cardinals					PI	RACTICE SQ	UAD					W	19-9
10/23	at Chargers					PI	RACTICE SQ	UAD					W	37-23
10/30	Giants					N	OT ON ROS	TER					W	27-13
11/06	at Cardinals					N	OT ON ROS	TER					W	31-21
11/13	at Buccaneers					PI	RACTICE SQ	UAD					L	16-21
11/27	Raiders					PI	RACTICE SQ	UAD					L	34-40+
12/04	at Rams					PI	RACTICE SQ	UAD					W	27-23
12/11	Panthers	P	0	0	0.0	0	0	0	0	0.0	0	0	L	24-30
12/15	49ers	P	0	0	0.0	0	0	0	0	0.0	0	0	L	13-21
12/24	at Chiefs					PI	RACTICE SQ	UAD					L	10-24
01/01	Jets	P	3	4	1.3	4	0	1	3	3.0	3	0	W	23-6
01/08	Rams	P	0	0	0.0	0	0	0	0	0.0	0	0	W	19-16+
2022 TO	TALS	4-0	3	4	1.3	4	0	1	3	3.0	3	0	9-8	

2021 GAME-BY-GAME REGULAR-SEASON STATISTICS (LIONS)

									, ,					
				RU	SHING				REC	EIVING				
DATE	OPPONENT	P/S	NO.	YDS.	AVG.	LG	TD	NO.	YDS.	AVG.	LG	TD	W/L/T	SCORE
09/12	49ers	P	0	0	0.0	0	0	0	0	0.0	0	0	L	33-41
09/20	at Packers	Р	0	0	0.0	0	0	0	0	0.0	0	0	L	17-35
09/26	Ravens	Р	0	0	0.0	0	0	0	0	0.0	0	0	L	17-19
10/03	at Bears	Р	0	0	0.0	0	0	0	0	0.0	0	0	L	14-24
10/10	at Vikings	P	0	0	0.0	0	0	0	0	0.0	0	0	L	17-19
10/17	Bengals	Р	0	0	0.0	0	0	0	0	0.0	0	0	L	11-34
10/24	at Rams	Р	0	0	0.0	0	0	0	0	0.0	0	0	L	19-28
10/31	Eagles	Р	3	18	6.0	9	0	3	40	13.3	18	0	L	6-44
11/14	at Steelers	P	2	56	28.0	42t	1	0	0	0.0	0	0	T	16-16
11/21	at Browns	Р	0	0	0.0	0	0	1	-4	-4.0	-4	0	L	10-13
11/25	Bears	Р	1	11	11.0	11	0	0	0	0.0	0	0	L	14-16
12/05	Vikings	P	2	8	4.0	6	0	1	13	13.0	13	0	W	29-27
12/12	at Broncos	S	8	25	3.1	6	0	0	0	0.0	0	0	L	10-38
12/19	Cardinals	Р	2	0	0.0	0	0	2	11	5.5	13	0	w	30-12
12/26	at Falcons	Р	0	0	0.0	0	0	0	0	0.0	0	0	L	16-20
01/02	at Seahawks	Р	0	0	0.0	0	0	0	0	0.0	0	0	L	29-51
01/09	Packers	Р	0	0	0.0	0	0	0	0	0.0	0	0	w	37-30
2021 TO	TALS	17-1	18	118	6.6	42T	1	7	60	8.6	18	0	3-13-1	

				RU:	SHING				REC	EIVING				
DATE	OPPONENT	P/S	NO.	YDS.	AVG.	LG	TD	NO.	YDS.	AVG.	LG	TD	W/L	SCORE
09/13	at Bills					1	NO TOP	ROSTER					L	17-27
09/20	49ers					1	NOT ON F	ROSTER					L	13-31
09/27	at Colts					1	NOT ON F	ROSTER					L	7-36
10/01	Broncos					1	NOT ON F	ROSTER					L	28-37
10/11	Cardinals					1	NOT ON F	ROSTER					L	10-30
10/18	at Dolphins					1	NOT ON F	ROSTER					L	0-24
10/25	Bills	I				1	NO TOP	ROSTER					L	10-18
11/01	at Chiefs					1	NOT ON F	ROSTER					L	9-35
11/09	Patriots					1	NOT ON F	ROSTER					L	27-30
11/22	at Chargers	I				1	NO TOP	ROSTER					L	28-34
11/29	Dolphins					1	NO TOP	ROSTER					L	3-20
12/06	Raiders					1	NOT ON F	ROSTER					L	28-31
12/13	at Seahawks	I				1	NO TOP	ROSTER					L	3-40
12/20	at Rams	I				1	NOT ON F	ROSTER					W	23-20
12/27	Browns					1	NOT ON F	ROSTER					W	23-16
01/03	at Patriots					1	NO TOP	ROSTER					L	14-28
2020 TO	TALS	0-0	0	0	0.0	0	0	0	0	0.0	0	0	2-14	

				RU:	SHING				REC	EIVING				
DATE	OPPONENT	P/S	NO.	YDS.	AVG.	LG	TD	NO.	YDS.	AVG.	LG	TD	W/L	SCORE
09/08	Bills					N	IOT ON RO	STER					L	16-17
09/16	Browns					N	IOT ON RO	STER					L	3-23
09/22	at Patriots					N	IOT ON RO	STER					L	14-30
10/06	at Eagles					N	IOT ON RO	STER					L	6-31
10/13	Cowboys					N	IOT ON RO	STER					W	24-22
10/21	Patriots					N	IOT ON RO	STER					L	0-33
10/27	at Jaguars					N	IOT ON RO	STER					L	15-29
11/03	at Dolphins					N	IOT ON RO	STER					L	18-26
11/10	Giants					N	IOT ON RO	STER					W	34-27
11/17	at Redskins					N	IOT ON RO	STER					W	34-17
11/24	Raiders					N	IOT ON RO	STER					W	34-3
12/01	at Bengals					N	IOT ON RO	STER					L	6-22
12/08	Dolphins					N	IOT ON RO	STER					W	22-21
12/12	at Ravens					N	IOT ON RO	STER					L	21-42
12/22	Steelers					N	IOT ON RO	STER					W	16-10
12/29	at Bills					N	IOT ON RO	STER					W	13-6
2019 TO	TALS	0-0	0	0	0.0	0	0	0	0	0.0	0	0	7-9	

2018 GAME-BY-GAME REGULAR-SEASON STATISTICS (BUCCANEERS/49FRS)

			2010 0	init bi an					mineral in	o Litto j				
				RU:	SHING				RECE	IVING				
DATE	OPPONENT	P/S	NO.	YDS.	AVG.	LG	TD	NO.	YDS.	AVG.	LG	TD	W/L	SCORE
09/09	at Saints					PI	RACTICE SQ	UAD					W	48-40
09/16	Eagles					PI	RACTICE SQ	UAD					W	27-21
09/24	Steelers					PI	RACTICE SQ	UAD					L	27-30
09/30	at Bears					PI	RACTICE SQ	UAD					L	10-48
10/14	at Falcons					PI	RACTICE SQ	UAD					L	29-34
10/21	Browns					PI	RACTICE SQ	UAD					W	26-23+
10/28	at Bengals					PI	RACTICE SQ	UAD					L	34-37
11/04	at Panthers					PI	RACTICE SQ	UAD					L	28-42
11/11	Redskins					PI	RACTICE SQ	UAD					L	3-16
11/18	at Giants	P	0	0	0.0	0	0	0	0	0.0	0	0	L	35-38
11/25	49ers					IN	JURED RESI	RVE					W	27-9
						Went from	n Buccanee	rs to 49ers	i.					
12/02	at Seahawks						JURED RESI						L	16-43
12/09	Broncos					IN	JURED RESI	RVE					W	20-14
12/16	Seahawks					IN	JURED RESI	RVE					W	26-23+
12/23	Bears					IN	JURED RESI	RVE					L	9-14
12/30	at Rams					IN	JURED RESI	RVE					L	32-48
2018 TO	TALS	1-0	0	0	0.0	0	0	0	0	0.0	0	0	6-10	
+ - Overtin	ne													

2022 GAME-BY-GAME POSTSEASON STATISTICS (SEAHAWKS)

								•						
				RU	SHING				REC	EIVING				
DATE	OPPONENT	P/S	NO.	YDS.	AVG.	LG	TD	NO.	YDS.	AVG.	LG	TD	W/L	SCORE
01/14	at 49ers	Р	0	0	0.0	0	0	0	0	0.0	0	0	L	23-41
2022 TO	PIATO	1-0	n	n	0.0	n	n	0	n	0.0	n	n	0-1	

						T.	ACKLE	S			I	NTERC	EPTI	ONS		-	0. F	UMB				ST			MIS	C		
DATE	OPPONENT	P/S	TK	S	Α	SK	YDS	TFL	YDS	QBI	H NO	YDS	LG	TD	PD	FF	FR	TD	YDS	TK	S	Α	FF	FR	S	Α	W/L	SCORE
09/10	Panthers	P	0	0	0	0.0	0.0	0	0	- (0 (0	0	0	0	0	0	0	0	0	0	0	0	0	0	0	0	W	24-10
09/17	Packers											PRA	CTIC	E SQL	JAD												W	25-24
09/24	at Lions											PRA	CTIC	E SQL	JAD												L	6-20
10/01	at Jaguars											PRA	CTIC	E SQL	JAD												L	7-23
10/08	Texans											PRA	CTIC	E SQL	JAD												W	21-19
10/15	Commanders											PRA	CTIC	E SQL	JAD												L	16-24
10/22	at Buccaneers											PRA	CTIC	E SQL	JAD												W	16-13
10/29	at Titans											PRA	CTIC	E SQL	JAD												L	23-28
11/05	Vikings											PRA	CTIC	E SQL	JAD												L	28-31
11/12	at Cardinals													E SQL													L	23-25
											Wen	t from				elers	S .											
11/19	at Browns													LIVE L													L	10-13
											Wen	t from				Icons	6.											
11/26	Saints													E SQL													W	24-15
12/03	at Jets													E SQL													W	13-8
12/10	Buccaneers											PRA	CTIC	E SQL	JAD												L	25-29
2023 TO	TALS	1-0	0	0	0	0.0	0.0	0	0	-	0 0	0	0	0	0	0	0	0	0	0	0	0	0	0	0	0	6-8	

2022 GAME-BY-GAME REGULAR-SEASON STATISTICS (SEAHAWKS)

							ACKLI	e			- 10	ITERC	EDTI	ONE	_		0. FL	IMR				ST			MIS	r		
DATE	ODDONENT	D/C	TI						VDC	OBU					PD				YDS	TK	S		FF	FR	S	Α	W/L	COORE
DATE	OPPONENT	P/S	TK	S	Α	SK	YDS	TFL	YDS	QBH	NU					FF	FK	עו	YUS	IK	5	Α	FF	FK	5	Α		SCORE
09/12	Broncos													E SQL													W	17-16
09/18	at 49ers											PRA	CTIC	E SQL	IAD												L	7-27
09/25	Falcons											PRA	CTIC	E SQL	IAD												L	23-27
10/02	at Lions											PRA	CTIC	E SQL	IAD												W	48-45
10/09	at Saints		l									PRA	CTIC	E SQL	IAD												L	32-39
10/16	Cardinals											PRA	CTIC	E SOL	IAD											- 1	W	19-9
10/23	at Chargers		l									PRA	CTIC	E SQL	IAD											- 1	W	37-23
10/30	Giants		İ											ROST													W	27-13
11/06	at Cardinals											NO.	ΓON	ROST	FR												W	31-21
11/13	at Buccaneers													E SOL													ï	16-21
11/27	Raiders													E SOL													ĩ	34-40+
12/04	at Rams													E SQL													W	27-23
12/04	Panthers	Р	۱ ۵	0	٥	0.0	0.0	0	0	ol	0	0	0	0	ol	0	0	0	ol	0	٥	0	0	ol	0	0	**	24-30
		P	١ ٢						0		-	0	0	-		U	-			- 0	0	0				- 1		
12/15	49ers	Р	0	0	0	0.0	0.0	0	U	0	0	•	•	0	0	U	0	0	0	- 1	0	- 1	0	0	0	0	L	13-21
12/24	at Chiefs											PRA		E SQL													L	10-24
01/01	Jets	P	0	0 (0	0.0	0.0	0	0	0	0	0	0	0	0	0	0	0	0	1	0	1	0	0	0	0	W	23-6
01/08	Rams	P	0	0	0	0.0	0.0	0	0	0	0	0	0	0	0	0	0	0	0	1	1	0	0	0	0	0	W	19-16+
2022 TO	TALS	4-0	0	0	0	0.0	0.0	0	0	0	0	0	0	0	0	0	0	0	0	3	1	2	0	0	0	0	9-8	
+ - Overtim	ne																											'

2021 GAME-BY-GAME REGULAR-SEASON STATISTICS (LIONS)

								(-		-,																		
						T.	ACKLE	ES			- II	ITERC	EPTI	ONS			0. FI	UMB				ST			MIS	C		
DATE	OPPONENT	P/S	TK	S	Α	SK	YDS	TFL	YDS	QBH	NO	YDS	LG	TD	PD	FF	FR	TD	YDS	TK	S	Α	FF	FR	S	Α	W/L	SCORE
09/12	49ers	Р	0	0	0	0.0	0.0	0	0	0	0	0	0	0	0	0	0	0	0	1	1	0	0	0	0	0	L	33-41
09/20	at Packers	P	0	0	0	0.0	0.0	0	0	0	0	0	0	0	0	0	0	0	0	1	1	0	0	0	0	0	L	17-35
09/26	Ravens	P	0	0	0	0.0	0.0	0	0	0	0	0	0	0	0	0	0	0	0	0	0	0	0	0	0	0	L	17-19
10/03	at Bears	P	0	0	0	0.0	0.0	0	0	0	0	0	0	0	0	0	0	0	0	0	0	0	0	0	0	0	L	14-24
10/10	at Vikings	P	0	0	0	0.0	0.0	0	0	0	0	0	0	0	0	0	0	0	0	1	0	1	0	0	0	0	L	17-19
10/17	Bengals	P	0	0	0	0.0	0.0	0	0	0	0	0	0	0	0	0	0	0	0	1	1	0	0	0	0	0	L	11-34
10/24	at Rams	P	0	0	0	0.0	0.0	0	0	0	0	0	0	0	0	0	0	0	0	1	1	0	0	0	0	0	L	19-28
10/31	Eagles	P	0	0	0	0.0	0.0	0	0	0	0	0	0	0	0	0	0	0	0	0	0	0	0	0	0	0	L	6-44
11/14	at Steelers	P	0	0	0	0.0	0.0	0	0	0	0	0	0	0	0	0	0	0	0	0	0	0	0	0	0	0	T	16-16
11/21	at Browns	P	0	0	0	0.0	0.0	0	0	0	0	0	0	0	0	0	0	0	0	0	0	0	0	0	0	0	L	10-13
11/25	Bears	P	0	0	0	0.0	0.0	0	0	0	0	0	0	0	0	0	0	0	0	0	0	0	0	0	0	0	L	14-16
12/05	Vikings	P	0	0	0	0.0	0.0	0	0	0	0	0	0	0	0	0	0	0	0	1	0	1	0	0	0	0	W	29-27
12/12	at Broncos	S	0	0	0	0.0	0.0	0	0	0	0	0	0	0	0	0	0	0	0	0	0	0	0	0	0	0	L	10-38
12/19	Cardinals	P	0	0	0	0.0	0.0	0	0	0	0	0	0	0	0	0	0	0	0	0	0	0	0	0	0	0	W	30-12
12/26	at Falcons	P	0	0	0	0.0	0.0	0	0	0	0	0	0	0	0	0	0	0	0	0	0	0	0	0	0	0	L	16-20
01/02	at Seahawks	P	0	0	0	0.0	0.0	0	0	0	0	0	0	0	0	0	0	0	0	1	0	1	0	0	0	0	L	29-51
01/09	Packers	P	0	0	0	0.0	0.0	0	0	0	0	0	0	0	0	0	0	0	0	0	0	0	0	0	0	0	W	37-30
2021 TO	TALS	17-1	0	0	0	0.0	0.0	0	0	0	0	0	0	0	0	0	0	0	0	7	4	3	0	0	0	0	3-13-1	

2020 GAME-BY-GAME REGULAR-SEASON STATISTICS (JETS)

																	(-1									
						T/	ACKLI	ES			I	NTERC	EPTIC	DNS		0. F	JMB				ST			MIS	C		
DATE	OPPONENT	P/S	TK	S	Α	SK	YDS	TFL	YDS	QBH	NO	YDS	LG	TD PD	FF	FR	TD	YDS	TK	S	Α	FF	FR	S	Α	W/L	SCORE
09/13	at Bills											NO	T ON I	ROSTER												L	17-27
09/20	49ers											NO	T ON I	ROSTER												L	13-31
09/27	at Colts											NO	T ON I	ROSTER												L	7-36
10/01	Broncos											NO	T ON I	ROSTER												L	28-37
10/11	Cardinals											NO	T ON I	ROSTER												L	10-30
10/18	at Dolphins											NO	T ON I	ROSTER												L	0-24
10/25	Bills											NO	T ON I	ROSTER												L	10-18
11/01	at Chiefs											NO	T ON I	ROSTER												L	9-35
11/09	Patriots											NO	T ON I	ROSTER												L	27-30
11/22	at Chargers											NO	T ON I	ROSTER												L	28-34
11/29	Dolphins											NO	T ON I	ROSTER												L	3-20
12/06	Raiders											NO	T ON I	ROSTER												L	28-31
12/13	at Seahawks											NO	T ON I	ROSTER												L	3-40
12/20	at Rams											NO	T ON I	ROSTER												W	23-20
12/27	Browns		l									NO	T ON I	ROSTER												W	23-16
01/03	at Patriots											NO	T ON I	ROSTER												L	14-28
2020 TO	OTALS		0	0	0	0.0	0.0	0	0	0	0	0	0	0 0	0	0	0	0	0	0	0	0	0	0	0	2-14	

					T	ACKLE	S			ı	NTERC	EPTIO	NS	•	o. Fun	ИB			ST			MIS	C		
DATE	OPPONENT	P/S	TK	S	A SK	YDS	TFL	YDS	QBH	NO	YDS	LG 1	D PD	FF	FR T	D YD	S T	(S	Α	FF	FR	S	Α	W/L	SCORE
09/08	Bills										NOT	ON R	OSTER											L	16-17
09/16	Browns										NOT	ON R	OSTER											L	3-23
09/22	at Patriots										NOT	ON R	OSTER											L	14-30
10/06	at Eagles										NOT	ON R	OSTER											L	6-31
10/13	Cowboys										NOT	ON R	OSTER											W	24-22
10/21	Patriots										NOT	ON R	OSTER											L	0-33
10/27	at Jaguars										NOT	ON R	OSTER											L	15-29
11/03	at Dolphins										NOT	ON R	OSTER											L	18-26
11/10	Giants										NOT	ON R	OSTER											W	34-27
11/17	at Redskins										NOT	ON R	OSTER											W	34-17
11/24	Raiders										NOT	ON R	OSTER											W	34-3
12/01	at Bengals										NOT	ON R	OSTER											L	6-22
12/08	Dolphins										NOT	ON R	OSTER											W	22-21
12/12	at Ravens										NOT	ON R	OSTER											L	21-42
12/22	Steelers										NOT	ON R	OSTER											W	16-10
12/29	at Bills										NOT	ON R	OSTER											W	13-6
2019 TO	TALS		0	0 (0.0	0.0	0	0	0	0	0	0	0 0	0	0	0	0	0 0	0	0	0	0	0	7-9	

2018 GAME-BY-GAME REGULAR-SEASON STATISTICS (BUCCANEERS/49ERS)

																•												
						Τ.	ACKLI	S				INT	ERCE	PTIC	INS		0. F	UMB				ST			MIS	C		
DATE	OPPONENT	P/S	TK	S	Α	SK	YDS	TFL	YDS	QBH	I N	0 Y	DS I	LG	TD PD	FF	FR	TD	YDS	TK	S	Α	FF	FR	S	Α	W/L	SCORE
09/09	at Saints											F	PRAC	TICE	SQUAD												W	48-40
09/16	Eagles											F	PRAC	TICE	SQUAD												W	27-21
09/24	Steelers											F	PRAC	TICE	SQUAD												L	27-30
09/30	at Bears											F	PRAC	TICE	SQUAD												L	10-48
10/14	at Falcons											F	PRAC	TICE	SQUAD												L	29-34
10/21	Browns											F	PRAC	TICE	SQUAD												W	26-23+
10/28	at Bengals											F	PRAC	TICE	SQUAD												L	34-37
11/04	at Panthers											F	PRAC	TICE	SQUAD												L	28-42
11/11	Redskins											F	PRAC	TICE	SQUAD												L	3-16
11/18	at Giants	P	0	0	0	0.0	0.0	0	0	0)	0	0	0	0 0	0	0	0	0	1	0	1	0	0	0	0	L	35-38
11/25	49ers														RESERVI												W	27-9
											Wer				neers to		rs.											
12/02	at Seahawks														RESERVI												L	16-43
12/09	Broncos														RESERVI												W	20-14
12/16	Seahawks														RESERVI												W	26-23+
12/23	Bears											- 11	NJUR	RED F	RESERVI	Ξ											L	9-14
12/30	at Rams											- 11	NJUR	RED F	RESERVI												L	32-48
2018 TO	TALS	1-0	0	0	0	0.0	0.0	0	0	0)	0	0	0	0 0	0	0	0	0	1	0	1	0	0	0	0	6-10	
+ - Overtin	ne																											

2022 GAME-BY-GAME POSTSEASON STATISTICS (SEAHAWKS)

							ACKL	ES			ll ll	NTERC	EPT	IONS			0. F	UMB				ST			MIS			
DATE	OPPONENT	P/S	TK	S	Α	SK	YDS	TFL	YDS	QBH	NO	YDS	LG	TD	PD	FF	FR	TD	YDS	TK	S	Α	FF	FR	S	Α	W/L	SCORE
01/14	at 49ers	Р	0	0	0	0.0	0.0	0	0	0	0	0	0	0	0	0	0	0	0	0	0	0	0	0	0	0	L	23-41
2022 TO	TALS	1-0	0	0	0	0.0	0.0	0	0	0	0	0	0	0	0	0	0	0	0	0	0	0	0	0	0	0	0-1	

HEIGHT: 5-10

WEIGHT: 183

BORN: July 5, 1996

COLLEGE: Toledo



WIDE RECEIVER

BIRTHPLACE Ruskin FL HOW ACQUIRED: D3a'19 NFL EXPERIENCE: 5th year



PRO CAREER

- Named to the 2021 Pro Bowl
- Has played in 64 games (56 starts) over his four-year NFL career (all with Steelers)
- Has caught 340 passes for 3,646 yards and 20 TDs and rushed 19 times for 134 yards
- Recorded five or more catches in 15 straight games (10/17/21 to 9/22/22), which is second-longest streak in franchise history and the 14th longest streak in League history
- Has registered at least 85 receptions for three consecutive seasons (2020-22), tied for the second-longest streak in the NFL
- Has caught five or more passes in 43 games, tied for fifth-most since he entered the League in 2019
- His 340 repections in his first four years in the NFL are the most in Steelers history and fourth-most in League history
- His 340 receptions are eighth-most in the NFL since he entered the League in 2019
- His 3,646 receiving yards are fourth-most by a player in franchise history over their first four years in the NFL

DIONTAE JOHNSON

- Led the NFL in punt return average (12.4) in 2019, making him the fifth Steeler in franchise history to lead the League and first since the 1970 AFL-
- Ranked among the rookie leaders in 2019 in receptions (59, 1st), receiving yards (680, 6th) and TD grabs (5, t-7th)
- Third Steelers rookie in franchise history with 50 or more receptions in a season (Troy Edwards, 61, 1999; JuJu Smith-Schuster, 58, 2017)
- First rookie in franchise history with a punt return for a TD since Santonio Holmes (vs. Carolina on 12/17/06)
- Fourth player in franchise history with a punt return for a TD and TD reception in the same game (Antonio Brown-3; Louis Lipps-2; Roy Jefferson), and first to do so since Antonio Brown (vs. Indianapolis 12/6/15)
- Second rookie in franchise history with a punt return for a TD and TD reception in the same game and first to do so since Louis Lipps (at New Orleans 11/19/84)
- Made NFL debut in Week 1 of 2019 (at New England)
- Made NFL starting debut in Week 3 of 2019 (at San Francisco)

2022 (STEELERS)

- Played in and started all 17 regular-season games
- Ranked first on the team in receptions (86) and receiving yards (882)
- Rushed seven times for 25 yards
- Reached 300 career receptions in his 56th game in the NFL, which was the fewest games needed to reach that milestone in franchise history and tied for 11th-fewest in League history
- Eclipsed 3,000 career receiving yards in his 52nd game in the NFL, which is tied for the sixth-fewest games needed to reach the milestone in franchise history
- Caught five or more passes in 12 of 17 games
- Hauled in six passes for 82 yards (13.7 average) including a season-long 27-yard reception vs. Baltimore in Week 14
- Caught a season-high 10 passes (on 10 targets) for 98 yards in Week 15 at Carolina, making him the first Pittsburgh wideout to catch at least 10 targets without a drop or incompletion since Antonio Brown in 2017

2021 (STEELERS)

- Appeared in 16 games with 14 starts
- Registered his first career 1,000 yard receiving season
- Led the Steelers in targets (169), receptions (107), receiving yards (1,161), yards after the catch (527), TD receptions (eight) and first downs by reception (59)
- Ranked among the top-10 wideouts in the NFL in targets (t-second), receptions (t-fifth), receiving yards (10th) and yards after catch (eighth)
- Inactive with a knee injury in Week 3 vs Cincinnati
- Recorded three 100-yard receiving games vs Las Vegas, at L.A. Chargers, and vs Baltimore Recorded the second multi-TD game of his career and his first of the season in Week 13 (vs Baltimore)

2020 (STEELERS)

- Saw action in 15 regular-season games with 13 starts
- Finished season with 88 receptions for 923 yards and seven TD catches and three rushes for 15 yards
- Caught six passes for 116 yards and one TD and registered first career 100-yard receiving game vs. Cincinnati in Week 10
- Registered a career-high 12 receptions for 111 yards (second most in his career) at Jacksonville in Week 11
- His 12 receptions were the most by a Steelers player since Jaylen Samuels had 13 vs. Indianapolis on Nov. 3, 2019 First Steelers wideout with back-to-back 100-yard receiving games since JuJu Smith-Schuster in Weeks 11 and 12 of 2018
- Caught six or more passes in five straight games (Week 9-13) for the Steelers
- Fifth Steelers player in the Super Bowl era to record such a streak, joining WR Hines Ward, WR Santonio Holmes, WR Antonio Brown and RB Le'Veon Bell

2019 (STEELERS)

- Saw action in all 16 regular-season games with 12 starts
- Finished his rookie campaign with 59 receptions for 680 yards and five TD catches
- Rushed four times for for 41 yards
- Returned 20 punts on special teams for 248 yards, including an 85-yard TD return
- His 59 catches ranked second in franchise history among rookies and led all rookies in 2019
- His 85-yard punt return for a TD was Pittsburgh's first since Dec. 6, 2015 (Antonio Brown vs IND), and the longest punt return for a TD in franchise
- Led the NFL in punt-return average (12.4) in 2019

TRANSACTIONS

- Signed a two-year contract extension with Pittsburgh on Aug. 4, 2022
- Signed a four-year contract with Pittsburgh on May 8, 2019
- Drafted by the Steelers in the third round (66th overall) of the 2019 NFL Draft

COLLEGE

- Totaled 137 receptions for 2,276 yards and 24 TDs in 38 games played at Toledo
- Ranks fifth in school history in TD receptions
- Returned 79 kickoffs (1,849 yards) for a 23.4 return average and two TDs and 17 punt returns (243 yards) with two return scores
- Garnered MAC Special Teams Player of the Year honors in his last year at Toledo
- First-Team All-MAC selection as a wide receiver and punt returner and Second-Team as a kickoff returner
- Led offense in receptions (43) and receiving yards (663) with seven TD catches, along with a punt return and kickoff return for a TD
- In his junior year, tabbed First-Team All-MAC as a wide receiver and punt returner and second-team as a kickoff returner
- Hauled in 74 catches for a school-record 1,278 yards and 13 TDs, adding 683 kickoff return yards
- Averaged 148.0 all-purpose yards per game, most in the MAC and seventh in the nation
- Redshirted due to injury in his sophomore season
- Saw action as a freshman in 11 games, making 14 receptions for 237 yards and three TDs
- Graduated with a degree in interdisciplinary studies

PERSONAL

- Played wide receiver and quarterback at Lennard High School (Ruskin, Fla.)
- Caught 35 passes for 1,017 yards and nine TDs as a senior at wide receiver, scoring TDs by kickoff returns (three), punt returns (two) and interception-return (one)
- Threw for 988 yards and seven TDs in his junior campaign
- Threw for 430 yards and three TDs as a sophomore
- Son of Leo Johnson and Felicia Boyer
- Full name: Diontae Lamarcus Johnson

REGULAR SEASON COMPARISON: RECEIVING - INDIANAPOLIS COLTS

DATE OPP	W/L	GP/GS	REC	YDS.	AVG.	TD	LG	TGTS	YAC
11/3/19 PIT vs. IND	W	S	1	3	3.0	0	3	2	2
12/27/20 PIT vs. IND	W	S	8	74	9.3	1	39t	14	14
11/28/22 PIT @ IND	W	S	5	49	9.8	0	11	8	16
TOTALS	3/0	3/3	14	126	9.0	1	39t	24	32

			DIONTAI	E JOHNSON'	S NFL REGU	LAR SEASON	N RUSHING	/RECEIVI	NG STATIST	TCS			
					REC	EIVING				RU:	SHING		
DATE	TEAM	GP	GS	NO.	YDS.	AVG.	LG	TD	NO.	YDS.	AVG.	LG	TD
2019	Steelers	16	12	59	680	11.5	45t	5	4	41	10.3	17	0
2020	Steelers	15	13	88	923	10.5	47	7	3	15	5.0	9	0
2021	Steelers	16	14	107	1,161	10.9	50t	8	5	53	10.6	25	0
2022	Steelers	17	17	86	882	10.3	37	0	7	25	3.6	8	0
2023	Steelers	9	9	37	475	12.8	39	3	0	0	0.0	0	0
NFL TO	TALS	73	65	377	4,121	10.9	50T	23	19	134	7.1	25	0

			DION	TAE JOHNSO	N'S NFL PO	STSEASON F	RUSHING/	RECEIVIN	G STATISTIC	S				
	RECEIVING RUSHING													
DATE	TEAM	GP	GS	NO.	YDS.	AVG.	LG	TD	NO.	YDS.	AVG.	LG	TD	
2020	Steelers	1	1	11	117	10.6	19	0	0	0	0.0	0	0	
2021	Steelers	1	1	5	34	6.8	13t	1	0	0	0.0	0	0	
NFL TO	TALS	2	2	16	151	9.4	19	1	0	0	0.0	0	0	

			DIONTAE .	JOHNSON'S	NFL REGU	LAR SEASO	ON RETURN	STATISTICS	i i			
			KICKOFF	RETURNS					PUNT RETU	RNS		
DATE	TEAM	RET.	YDS.	AVG.	LG	TD	NO.	FC	YDS.	AVG.	LG	TD
2019	Steelers	0	0	0.0	0	0	20	7	248	12.4	85t	1
2020	Steelers	1	24	24.0	24	0	8	2	58	7.3	18	0
2021	Steelers	0	0	0.0	0	0	0	0	0	0.0	0	0
2022	Steelers	0	0	0.0	0	0	0	0	0	0.0	0	0
2023	Steelers	0	0	0.0	0	0	0	0	0	0.0	0	0
NFL TO	TALS	1	24	24.0	24	0	28	9	306	10.9	85T	1

			DIONTA	E JOHNSON'	S NFL POS	TSEASON	RETURN STA	TISTICS				
		PUNT RETUR	RNS									
DATE	TEAM	RET.	YDS.	AVG.	LG	TD	NO.	FC	YDS.	AVG.	LG	TD
2020	Steelers	0	0	0.0	0	0	0	0	0	0.0	0	0
2021	Steelers	0	0	0.0	0	0	0	0	0	0.0	0	0
NFL TO	TALS	0	0	0.0	0	0	0	0	0	0.0	0	0

SINGLE-GAME HIGHS: RUSHING/RECEIVING

Rush Attempts 2 vs. Tampa Bay Buccaneers, Oct 16, 2022 2 vs. New York Jets, Oct 02, 2022

...1 more at 2.

Rushing Yards 25 vs. Seattle Seahawks, Oct 17, 2021 17 vs. Cleveland Browns, Dec 01, 2019

Longest Runs 25 vs. Seattle Seahawks, Oct 17, 2021 17 vs. Cleveland Browns, Dec 01, 2019 Receptions 12 at Jacksonville Jaguars, Nov 22, 2020 10 at Carolina Panthers, Dec 18, 2022

Receiving Yards 116 vs. Cincinnati Bengals, Nov 15, 2020 111 at Jacksonville Jaguars, Nov 22, 2020

Receiving Average 32.0 at Cleveland Browns, Jan 03, 2021 19.3 vs. Cincinnati Bengals, Nov 15, 2020 Longest Receptions 50 at Cleveland Browns, Oct 31, 2021

50t vs. Denver Broncos, Oct 10, 2021 Receiving TDs 2 vs. Baltimore Ravens, Dec 05, 2021

2 at Tennessee Titans, Oct 25, 2020 All-Purpose Yards 162 at Arizona Cardinals, Dec 08, 2019 141 vs. Denver Broncos, Sep 20, 2020 Kickoff Returns 1 vs. Denver Broncos, Sen 20, 2020.

Kickoff Return Yards 24 vs. Denver Broncos, Sep 20, 2020

Longest Kickoff Return

24 vs. Denver Broncos, Sep 20, 2020 Fair Catches 3 vs. Buffalo Bills, Dec 15, 2019 2 at Cincinnati Bengals, Nov 24, 2019

Punt Return Yards 86 at Arizona Cardinals, Dec 08, 2019 40 at New York Jets, Dec 22, 2019 Longest Punt Return 85t at Arizona Cardinals, Dec 08, 2019 18 vs. Denver Broncos, Sen 20, 2020. Punt Returns 4 at Cincinnati Bengals, Nov 24, 2019

3 at New York Giants, Sep 14, 2020 2 more at 3

Punt Return TDs 1 at Arizona Cardinals, Dec 08, 2019 Punt Return Average 13.3 at New York Jets. Dec 22, 2019 7.3 vs. Los Angeles Rams, Nov 10, 2019 Most TDs 2 vs. Baltimore Ravens, Dec 05, 2021

2 at Tennessee Titans, Oct 25, 2020 ...1 more at 2.

Miscellaneous Tackles 1 vs. Baltimore Ravens, Dec 11, 2022 1 at Buffalo Bills, Oct 09, 2022

...4 more at 1. Longest Own Fumble Return 4 vs. Indianapolis Colts, Dec 27, 2020

1 at Kansas City Chiefs, Jan 16, 2022

SINGLE-GAME HIGHS - POSTSEASON: RECEIVING

Most TDs

Receptions 11 vs. Cleveland Browns, Jan 10, 2021 5 at Kansas City Chiefs, Jan 16, 2022

Receiving Yards 117 vs. Cleveland Browns, Jan 10, 2021 34 at Kansas City Chiefs, Jan 16, 2022 Receiving Average 10.6 vs. Cleveland Browns, Jan 10, 2021

6.8 at Kansas City Chiefs, Jan 16, 2022 Longest Receptions 19 vs. Cleveland Browns, Jan 10, 2021

15 vs. Cleveland Browns, Jan 10, 2021 15 vs. Cleveland Browns, Jan 10, 2021 15 vs. Cleveland Browns, Jan 10, 2021 13t at Kansas City Chiefs, Jan 16, 2022 Receiving TDs 1 at Kansas City Chiefs, Jan 16, 2022 All-Purpose Yards 117 vs. Cleveland Browns, Jan 10, 2021 34 at Kansas City Chiefs, Jan 16, 2022

100-YARD RECEIVING GAMES (5): REGULAR SEASON

DATE	TEAM	NO.	YDS.	AVG.	LG	TD
11/15/20	BENGALS	6	116	19.3	46	1
11/22/20	at Jaguars	12	111	9.3	23	0
09/19/21	RAIDERS	9	105	11.7	41	0
11/21/21	at Chargers	7	101	14.4	32	1
12/05/21	RAVENS	8	105	13.1	29t	2

100-YARD RECEIVING GAMES (1): POSTSEASON

DATE	TEAM	NO.	YDS.	AVG.	LG	TD
01/10/21	BROWNS	11	117	10.6	19	0

				REC	EIVING				RUS	SHING				
DATE	OPPONENT	P/S	NO.	YDS.	AVG.	LG	TD	NO.	YDS.	AVG.	LG	TD	W/L	SCORE
09/10	49ers	S	3	48	16.0	26	0	0	0	0.0	0	0	L	7-30
09/24	at Raiders					IN.	JURED RES	SERVE					W	23-18
10/01	at Texans					IN.	JURED RES	SERVE					L	6-30
10/08	Ravens					IN	JURED RES	SERVE					W	17-10
10/22	at Rams	S	5											
10/29	Jaguars	S	8	85	10.6	16	0	0	0	0.0	0	0	L	10-20
11/02	Titans	S	7	90	12.9	32	1	0	0	0.0	0	0	W	20-16
11/12	Packers	S	1	17	17.0	17	0	0	0	0.0	0	0	W	23-19
11/19	at Browns	S	2	16	8.0	7	0	0	0	0.0	0	0	L	10-13
11/26	at Bengals	S	4	50	12.5	39	0	0	0	0.0	0	0	W	16-10
12/03	Cardinals	S	4	33	8.3	26	1	0	0	0.0	0	0	L	10-24
12/07	Patriots	S	3	57	19.0	25t	1	0	0	0.0	0	0	L	18-21
2023 TC	TALS	9-9	37	475	12.8	39	3	0	0	0.0	0	0	6-6	

				REC	EIVING				RUS	HING				
DATE	OPPONENT	P/S	NO.	YDS.	AVG.	LG	TD	NO.	YDS.	AVG.	LG	TD	W/L	SCORE
09/11	at Bengals	S	7	55	7.9	25	0	0	0	0.0	0	0	W	23-20+
09/18	Patriots	S	6	57	9.5	17	0	0	0	0.0	0	0	L	14-17
09/22	at Browns	S	8	84	10.5	16	0	0	0	0.0	0	0	L	17-29
10/02	Jets	S	2	11	5.5	6	0	2	11	5.5	8	0	L	20-24
10/09	at Bills	s	5	60	12.0	23	0	0	0	0.0	0	0	L	3-38
10/16	Buccaneers	S	5	28	5.6	9	0	2	8	4.0	5	0	W	20-18
10/23	at Dolphins	S	5	42	8.4	14	0	1	3	3.0	3	0	L	10-16
10/30	at Eagles	s	5	35	7.0	14	0	0	0	0.0	0	0	L	13-35
11/13	Saints	S	4	63	15.8	36	0	0	0	0.0	0	0	W	20-10
11/20	Bengals	S	4	21	5.3	8	0	1	1	1.0	1	0	L	30-37
11/28	at Colts	s	5	49	9.8	11	0	0	0	0.0	0	0	W	24-17
12/04	at Falcons	S	5	60	12.0	20	0	0	0	0.0	0	0	W	19-16
12/11	Ravens	S	6	82	13.7	37	0	0	0	0.0	0	0	L	14-16
12/18	at Panthers	s	10	98	9.8	19	0	1	2	2.0	2	0	W	24-16
12/24	Raiders	s	5	64	12.8	15	0	0	0	0.0	0	0	W	13-10
01/01	at Ravens	s	2	35	17.5	21	0	0	0	0.0	0	0	W	16-13
01/08	Browns	s	2	38	19.0	32	0	0	0	0.0	0	0	W	28-14
2022 TO	TALS	17-17	86	882	10.3	37	0	7	25	3.6	8	0	9-8	

2021 GAME-BY-GAME REGULAR-SEASON STATISTICS (STEELERS)

									(0/					
				REC	EIVING				RU:	SHING				
DATE	OPPONENT	P/S	NO.	YDS.	AVG.	LG	TD	NO.	YDS.	AVG.	LG	TD	W/L/T	SCORE
09/12	at Bills	S	5	36	7.2	14	1	0	0	0.0	0	0	W	23-16
09/19	Raiders	S	9	105	11.7	41	0	0	0	0.0	0	0	L	17-26
09/26	Bengals					ON	INACTIVE	E LIST					L	10-24
10/03	at Packers	S	9	92	10.2	45t	1	0	0	0.0	0	0	L	17-27
10/10	Broncos	S	2	72	36.0	50t	1	0	0	0.0	0	0	W	27-19
10/17	Seahawks	S	9	71	7.9	23	0	1	25	25.0	25	0	W	23-20+
10/31	at Browns	S	6	98	16.3	50	0	0	0	0.0	0	0	W	15-10
11/08	Bears	Р	5	56	11.2	22	0	2	11	5.5	11	0	W	29-27
11/14	Lions	S	7	83	11.9	36	0	0	0	0.0	0	0	T	16-16
11/21	at Chargers	S	7	101	14.4	32	1	0	0	0.0	0	0	L	37-41
11/28	at Bengals	S	9	95	10.6	16	0	0	0	0.0	0	0	L	10-41
12/05	Ravens	S	8	105	13.1	29t	2	0	0	0.0	0	0	W	20-19
12/09	at Vikings	S	5	76	15.2	37	0	1	7	7.0	7	0	L	28-36
12/19	Titans	S	5	38	7.6	16	0	1	10	10.0	10	0	W	19-13
12/26	at Chiefs	S	6	51	8.5	18	1	0	0	0.0	0	0	L	10-36
01/03	Browns	S	8	31	3.9	10	1	0	0	0.0	0	0	W	26-14
01/09	at Ravens	Р	7	51	7.3	16	0	0	0	0.0	0	0	W	16-13+
2021 TC	TALS	16-14	107	1,161	10.9	50T	8	5	53	10.6	25	0	9-7-1	

				REC	EIVING				RUS	HING				
DATE	OPPONENT	P/S	NO.	YDS.	AVG.	LG	TD	NO.	YDS.	AVG.	LG	TD	W/L	SCORE
09/14	at Giants	S	6	57	9.5	18	0	0	0	0.0	0	0	W	26-16
09/20	Broncos	S	8	92	11.5	28t	1	0	0	0.0	0	0	W	26-21
09/27	Texans	S	0	0	0.0	0	0	1	9	9.0	9	0	W	28-21
10/11	Eagles	S	1	-2	-2.0	-2	0	0	0	0.0	0	0	W	38-29
10/18	Browns					10	INACTIV	E LIST					W	38-7
10/25	at Titans	S	9	80	8.9	14	2	0	0	0.0	0	0	W	27-24
11/01	at Ravens	S	1	6	6.0	6	0	0	0	0.0	0	0	W	28-24
11/08	at Cowboys	S	6	77	12.8	42	0	1	4	4.0	4	0	W	24-19
11/15	Bengals	S	6	116	19.3	46	1	0	0	0.0	0	0	W	36-10
11/22	at Jaguars	S	12	111	9.3	23	0	0	0	0.0	0	0	W	27-3
12/02	Ravens	S	8	46	5.8	11	0	0	0	0.0	0	0	W	19-14
12/07	Football Team	Р	8	71	8.9	17	1	0	0	0.0	0	0	L	17-23
12/13	at Bills	S	4	40	10.0	17	0	0	0	0.0	0	0	L	15-26
12/21	at Bengals	S	8	59	7.4	23t	1	0	0	0.0	0	0	L	17-27
12/27	Colts	S	8	74	9.3	39t	1	1	2	2.0	2	0	W	28-24
01/03	at Browns	Р	3	96	32.0	47	0	0	0	0.0	0	0	L	22-24
2020 TO	TALS	15-13	88	923	10.5	47	7	3	15	5.0	9	0	12-4	

									(
				REC	CEIVING				RU:	SHING				
DATE	OPPONENT	P/S	NO.	YDS.	AVG.	LG	TD	NO.	YDS.	AVG.	LG	TD	W/L	SCORE
09/08	at Patriots	Р	3	25	8.3	9	0	0	0	0.0	0	0	L	3-33
09/15	Seahawks	Р	1	17	17.0	17	0	0	0	0.0	0	0	L	26-28
09/22	at 49ers	S	3	52	17.3	39t	1	1	6	6.0	6	0	L	20-24
09/30	Bengals	S	6	77	12.8	43t	1	0	0	0.0	0	0	W	27-3
10/06	Ravens	S	5	27	5.4	13	0	0	0	0.0	0	0	L	23-26+
10/13	at Chargers	S	2	14	7.0	7	0	0	0	0.0	0	0	W	24-17
10/28	Dolphins	S	5	84	16.8	45t	1	0	0	0.0	0	0	W	27-14
11/03	Colts	S	1	3	3.0	3	0	1	2	2.0	2	0	W	26-24
11/10	Rams	S	4	64	16.0	30	0	0	0	0.0	0	0	W	17-12
11/14	at Browns	S	2	17	8.5	13	0	0	0	0.0	0	0	L	7-21
11/24	at Bengals	Р	3	29	9.7	14	0	0	0	0.0	0	0	W	16-10
12/01	Browns	S	1	14	14.0	14	0	1	17	17.0	17	0	W	20-13
12/08	at Cardinals	S	6	60	10.0	18	1	1	16	16.0	16	0	W	23-17
12/15	Bills	Р	5	62	12.4	29	0	0	0	0.0	0	0	L	10-17
12/22	at Jets	S	8	81	10.1	29t	1	0	0	0.0	0	0	L	10-16
12/29	at Ravens	S	4	54	13.5	21	0	0	0	0.0	0	0	L	10-28
2019 TO	TALS	16-12	59	680	11.5	45T	5	4	41	10.3	17	0	8-8	

^{+ -} Overtime

2021 GAME-BY-GAME REGULAR-SEASON STATISTICS (STEELERS)

			_					• •	(0.	,					
				KICKOFI	F RETURNS					PUNT RETU	JRNS				
DATE	OPPONENT	P/S	RET	YDS	AVG	LG	TD	NO	FC	YDS	AVG	LG	TD	W/L	SCORE
09/12	at Bills	S	0	0	0.0	0	0	0	0	0	0.0	0	0	W	23-16
09/19	Raiders	S	0	0	0.0	0	0	0	0	0	0.0	0	0	L	17-26
09/26	Bengals						ON INA	CTIVE LIST						L	10-24
10/03	at Packers	S	0	0	0.0	0	0	0	0	0	0.0	0	0	L	17-27
10/10	Broncos	S	0	0	0.0	0	0	0	0	0	0.0	0	0	W	27-19
10/17	Seahawks	S	0	0	0.0	0	0	0	0	0	0.0	0	0	W	23-20+
10/31	at Browns	s	0	0	0.0	0	0	0	0	0	0.0	0	0	W	15-10
11/08	Bears	P	0	0	0.0	0	0	0	0	0	0.0	0	0	W	29-27
11/14	Lions	s	0	0	0.0	0	0	0	0	0	0.0	0	0	T	16-16
11/21	at Chargers	S	0	0	0.0	0	0	0	0	0	0.0	0	0	L	37-41
11/28	at Bengals	s	0	0	0.0	0	0	0	0	0	0.0	0	0	L	10-41
12/05	Ravens	S	0	0	0.0	0	0	0	0	0	0.0	0	0	W	20-19
12/09	at Vikings	S	0	0	0.0	0	0	0	0	0	0.0	0	0	L	28-36
12/19	Titans	s	0	0	0.0	0	0	0	0	0	0.0	0	0	W	19-13
12/26	at Chiefs	s	0	0	0.0	0	0	0	0	0	0.0	0	0	L	10-36
01/03	Browns	s	0	0	0.0	0	0	0	0	0	0.0	0	0	W	26-14
01/09	at Ravens	P	0	0	0.0	0	0	0	0	0	0.0	0	0	W	16-13+
2021 TO	OTALS	16-14	0	0	0.0	0	0	0	0	0	0.0	0	0	9-7	

^{+ -} Overtime

				KICKOF	F RETURNS					PUNT RETI	JRNS				
DATE	OPPONENT	P/S	RET	YDS	AVG	LG	TD	NO	FC	YDS	AVG	LG	TD	W/L	SCORE
09/14	at Giants	S	0	0	0.0	0	0	3	1	13	4.3	12	0	W	26-16
09/20	Broncos	S	1	24	24.0	24	0	2	0	25	12.5	18	0	W	26-21
09/27	Texans	S	0	0	0.0	0	0	0	1	0	0.0	0	0	W	28-21
10/11	Eagles	S	0	0	0.0	0	0	2	0	12	6.0	6	0	W	38-29
10/18	Browns						ON INA	CTIVE LIST						W	38-7
10/25	at Titans	S	0	0	0.0	0	0	0	0	0	0.0	0	0	W	27-24
11/01	at Ravens	S	0	0	0.0	0	0	0	0	0	0.0	0	0	W	28-24
11/08	at Cowboys	S	0	0	0.0	0	0	0	0	0	0.0	0	0	W	24-19
11/15	Bengals	S	0	0	0.0	0	0	0	0	0	0.0	0	0	W	36-10
11/22	at Jaguars	S	0	0	0.0	0	0	0	0	0	0.0	0	0	W	27-3
12/02	Ravens	S	0	0	0.0	0	0	0	0	0	0.0	0	0	W	19-14
12/07	Football Team	Р	0	0	0.0	0	0	0	0	0	0.0	0	0	L	17-23
12/13	at Bills	S	0	0	0.0	0	0	0	0	0	0.0	0	0	L	15-26
12/21	at Bengals	S	0	0	0.0	0	0	0	0	0	0.0	0	0	L	17-27
12/27	Colts	S	0	0	0.0	0	0	1	0	8	8.0	8	0	W	28-24
01/03	at Browns	Р	0	0	0.0	0	0	0	0	0	0.0	0	0	L	22-24
2020 TO	TAIS	15-13	1	24	24 0	24	0	8	2	58	7.3	18	0	12-4	

				KICKOFF	RETURNS					PUNT RET	URNS				
DATE	OPPONENT	P/S	RET	YDS	AVG	LG	TD	NO	FC	YDS	AVG	LG	TD	W/L	SCORE
09/08	at Patriots	Р	0	0	0.0	0	0	0	0	0	0.0	0	0	L	3-33
09/15	Seahawks	Р	0	0	0.0	0	0	1	0	11	11.0	11	0	L	26-28
09/22	at 49ers	S	0	0	0.0	0	0	0	0	0	0.0	0	0	L	20-24
09/30	Bengals	S	0	0	0.0	0	0	0	0	0	0.0	0	0	W	27-3
10/06	Ravens	S	0	0	0.0	0	0	0	0	0	0.0	0	0	L	23-26+
10/13	at Chargers	S	0	0	0.0	0	0	0	0	0	0.0	0	0	W	24-17
10/28	Dolphins	S	0	0	0.0	0	0	0	0	0	0.0	0	0	W	27-14
11/03	Colts	S	0	0	0.0	0	0	0	0	0	0.0	0	0	W	26-24
11/10	Rams	S	0	0	0.0	0	0	3	0	22	7.3	14	0	W	17-12
11/14	at Browns	S	0	0	0.0	0	0	1	1	10	10.0	10	0	L	7-21
11/24	at Bengals	Р	0	0	0.0	0	0	4	2	21	5.3	7	0	W	16-10
12/01	Browns	S	0	0	0.0	0	0	2	0	14	7.0	13	0	W	20-13
12/08	at Cardinals	S	0	0	0.0	0	0	2	1	86	43.0	85t	1	W	23-17
12/15	Bills	Р	0	0	0.0	0	0	2	3	20	10.0	13	0	L	10-17
12/22	at Jets	S	0	0	0.0	0	0	3	0	40	13.3	17	0	L	10-16
12/29	at Ravens	S	0	0	0.0	0	0	2	0	24	12.0	13	0	L	10-28
2019 TO	TALS	16-12	0	0	0.0	0	0	20	7	248	12.4	85T	1	8-8	

^{+ -} Overtime



HEIGHT: 6-5 WEIGHT: 311 BORN: May 16, 2001 **COLLEGE:** Georgia OFFENSIVE TACKLE

BRODERICK JONES

BIRTHPLACE Lithonia GA HOW ACQUIRED: D1'23 NFL EXPERIENCE: R

PRO CAREER

Has yet to make NFL debut

TRANSACTIONS

- Signed four-year contract with Pittsburgh on June 23, 2023
- Drafted by the Steelers in the first round (14th overall) of the 2023 NFL Draft

COLLEGE

- Appeared in 32 games (19 starts) at Georgia (2020-22)
- Helped the Bulldogs to consecutive National Championships (2021, 2022)
- Named Associated Press All-SEC First-Team in 2022
- Allowed just two sacks (both in 2021) on 636 career pass block snaps
 - Named Coaches' Freshman All-SEC Team in 2021
- Played in every game, starting the last four games of the regular season at left tackle for Georgia's nation title-winning season in 2021

PERSONAL

- Selected to represent Team Pressure in the 2020 Under Armour All-America Game, where he was regarded as one of the top offensive linemen
- 247sports.com composite five-star prospect
- Ranked as the No. 11 prospect nationally, the No. 2 offensive tackle prospect and No. 3 prospect from the state of Georgia
- ESPN.com five-star prospect, the No. 9 prospect nationally, No. 1 offensive tackle prospect nationally, No. 5 prospect in the Southeast region and No. 3 in Georgia
- PrepStar Magazine five-star prospect, ranked No. 18 prospect nationally, the No. 2 offensive tackle and a member of the Team 150 Dream Team
- Rivals.com five-star prospect, No. 5 prospect nationally, No. 2 offensive tackle nationally, No. 2 player from Georgia
- Named a unanimous selection to the 2019 Class 5A All-State First Team offense by the Georgia Sports Writers Association and the Atlanta Journal-Constitution
- As a senior, he led the Bulldogs to wins in three of their last four region games to claim a No. 3 seed in the GHSA Class 5A playoffs
- Paved the way for a Lithonia offense that averaged 25.1 points per game in the regular season, as well as 3,106 yards of offense (282.4 yards per Registered 11 pancake blocks on the line, as well as 17 tackles, five tackles for loss and four sacks for 36 yards lost as a defensive tackle
- 2019 AJC Super 11 selection, joining 28 previous Super 11 honorees to play under head coach Kirby Smart at Georgia
- Named to the USA Today 2018 ALL-USA Georgia First Team offense following his junior campaign, as well as a Class 5A first team selection by the Georgia Association of Coaches
- Tabbed for the 2018 MaxPreps Preseason Junior All-American Second Team offense
- Competed at the 2019 Under Armour Future 50 event as a junior, emerging as one of the nation's top offensive linemen
- Skilled post player on the Lithonia varsity basketball team, helping lead the Bulldogs to the Class 5A Final Four with a 21-10 record (10-3 in Region 5) as a junior
- Full name Broderick Bernard Jones
- Recipient of the Heyward Allen Football Scholarship

				BRO	DER	ICH	JON	ES' NI	FL RE	GULA	R SEA	SON	DEFE	VSIV	E ST/	ATIST	ICS										
							T.	ACKLE	S				NTERO	EPT	ONS			0. F	UMB				ST			MIS	SC
DATE	TEAM	GP	GS	TK	S	Α	TFL	YDS	SK	YDS	QBH	NO	YDS	LG	TD	PD	FF	FR	TD	YDS	TK	S	Α	FF	FR	S	Α
2023	Steelers	13	7	0	0	0	0	0	0.0	0.0	0	0	0	0	0	0	0	0	0	0	0	0	0	0	0	0	1
NFL TO	TALS	13	7	0	0	0	0	0	0.0	0.0	0	0	0	0	0	0	0	0	0	0	0	0	0	0	0	0	1

2023 GAME-BY-GAME REGULAR-SEASON STATISTICS (STEELERS)

						T.	ACKLE	ES			l)	ITERC	EPTI	ONS			0. F	UMB				ST			MIS	C		
DATE	OPPONENT	P/S	TK	S	Α	SK	YDS	TFL	YDS	QBH	NO	YDS	LG	TD	PD	FF	FR	TD	YDS	TK	S	Α	FF	FR	S	Α	W/L	SCORE
09/10	49ers	Р	0	0	0	0.0	0.0	0	0	0	0	0	0	0	0	0	0	0	0	0	0	0	0	0	0	0	L	7-30
09/18	Browns	P	0	0	0	0.0	0.0	0	0	0	0	0	0	0	0	0	0	0	0	0	0	0	0	0	0	0	W	26-22
09/24	at Raiders	P	0	0	0	0.0	0.0	0	0	0	0	0	0	0	0	0	0	0	0	0	0	0	0	0	0	0	W	23-18
10/01	at Texans	P	0	0	0	0.0	0.0	0	0	0	0	0	0	0	0	0	0	0	0	0	0	0	0	0	0	0	L	6-30
10/08	Ravens	S	0	0	0	0.0	0.0	0	0	0	0	0	0	0	0	0	0	0	0	0	0	0	0	0	0	0	W	17-10
10/22	at Rams	P	0	0	0	0.0	0.0	0	0	0	0	0	0	0	0	0	0	0	0	0	0	0	0	0	0	0	W	24-17
10/29	Jaguars	P	0	0	0	0.0	0.0	0	0	0	0	0	0	0	0	0	0	0	0	0	0	0	0	0	0	0	L	10-20
11/02	Titans	S	0	0	0	0.0	0.0	0	0	0	0	0	0	0	0	0	0	0	0	0	0	0	0	0	0	0	W	20-16
11/12	Packers	S	0	0	0	0.0	0.0	0	0	0	0	0	0	0	0	0	0	0	0	0	0	0	0	0	0	0	W	23-19
11/19	at Browns	S	0	0	0	0.0	0.0	0	0	0	0	0	0	0	0	0	0	0	0	0	0	0	0	0	0	0	L	10-13
11/26	at Bengals	S	0	0	0	0.0	0.0	0	0	0	0	0	0	0	0	0	0	0	0	0	0	0	0	0	0	0	W	16-10
12/03	Cardinals	S	0	0	0	0.0	0.0	0	0	0	0	0	0	0	0	0	0	0	0	0	0	0	0	0	0	0	L	10-24
12/07	Patriots	S	0	0	0	0.0	0.0	0	0	0	0	0	0	0	0	0	0	0	0	0	0	0	0	0	0	1	L	18-21
2023 TO	TALS	13-7	0	0	0	0.0	0.0	0	0	0	0	0	0	0	0	0	0	0	0	0	0	0	0	0	0	1	7-6	



HEIGHT: 5-11 WEIGHT: 174 BORN: June 5, 1993

COLLEGE: San Diego State

BIRTHPLACE San Bernardino CA HOW ACQUIRED: FA '22 NFL EXPERIENCE: 7th year

DAMONTAE KAZEE

PRO CAREER

- Has played in 78 games (53 starts) in his six-year NFL career (Atlanta, 2017-20; Dallas, 2021; Pittsburgh, 2022)
- Has registered 257 tackles (172 solo), three tackles for loss, 19 passes defensed, 14 interceptions and seven forced fumbles
- As a rookie in 2017, played in all 16 games before earning the starting role in his second season (2018), where he started the final 15 games
- Finished with career-highs in tackles (80), interceptions (seven) and passes defensed (10) in 2018
- His seven interceptions in 2018 were tied for the most in the NFL
- Made NFL debut in Week 1 of 2017 (at Chicago)
- Made NFL starting debut in Week 4 of 2017 (vs. Buffalo)

2022 (STEELERS)

- Played in nine games (four starts) after spending the first 10 weeks of the season on the Reserve/Injured List
- Registered 19 tackles (11 solo), two interceptions and two passes defensed
- Picked off Saints QB Andy Dalton is his first game with Pittsburgh in Week 10
- Caught an interception from Browns QB Deshaun Watson and returned it for 12 yards in Week 18

2021 (COWBOYS)

- Played in 17 games (15 starts)
- Recorded 51 tackles (34 solo), four passes defensed, two forced fumbles and two interceptions
- Registered eight tackles (three solo) in one postseason start vs. San Francisco

2020 (FALCONS)

- Started the first four games of the season, recording 20 tackles and a forced fumble before an Achilles injury forced him on Reserve/Injured for the remainder of the season
- Registered a season-best eight tackles at Dallas (9/20) and forced a fumble against Chicago (9/27)
- Recorded seven tackles in two quarters at Green Bay (10/5) before suffering the Achilles injury

2019 (FALCONS)

- Played in all 16 regular-season games for the third straight season (14 starts)
- Registered 69 tackles, two tackles for loss, three interceptions and three breakups with five tackles and a forced fumble on special teams
- Recorded an interception at Carolina (11/17), then tied his career-best with nine tackles against Tampa Bay (11/24)
- Notched his first career multi-interception game, picking off two while also forcing a fumble on special teams against Carolina (12/8).

2018 (FALCONS)

- + Played in all 16 regular-season games (15 starts) and registered career-highs in tackles (80), interceptions (seven tied for the NFL lead) and pass breakups (10) along with a forced fumble on defense while adding two tackles on special teams
- Tied his career-high with nine tackles in a game against New Orleans (9/23) before starting a string of three consecutive games with an interception the first of his career coming against Cincinnati (9/30), followed by one each at Pittsburgh (10/7) and against Tampa Bay (10/14)
- Had a pick in back-to-back games at Washington (11/4) and at Cleveland (11/11) then had one more at New Orleans (11/22)
- Ended the season at Tampa Bay (12/30) with five tackles and his seventh interception

2017 (FALCONS)

- Played in all 16 regular-season games (one start), and tallied 18 tackles and a forced fumble while tallying five stops and a forced fumble on special teams
- Added three special teams stops and a forced fumble in three postseason games played
- Made his NFL debut in the opener at Chicago (9/10) and had a tackle, a stop and forced fumble on special teams
- Made his first career start in the game against Buffalo (10/1) and led the team with a career-best nine tackles along with a forced fumble
- Notched a five-tackle game against Tampa Bay (11/26)
- Appeared in his first postseason contest, finishing the Wild Card Game at the LA Rams (1/6/18) with three tackles and a forced fumble on special teams

TRANSACTIONS

- Signed a two-year contract with Pittsburgh on Mar. 14, 2023
- Signed a one-year contract with Pittsburgh on May 1, 2022
- Signed a one-year contract with Dallas on Mar. 26, 2021
- Signed a four-year contract with Atlanta on May 9, 2017
- Drafted by the Falcons in the fifth round (149th overall) of the 2017 NFL Draft

COLLEGE

- Played in 53 games (41 starts)
- Started the final 41 games he played at cornerback for San Diego State and left as the school's all-time interceptions leader (17), while ranking sixth with 30 breakups, tied for sixth with six forced fumbles and seventh with 214 interception yards
- Became the first player in program history with six-or-more picks in consecutive seasons and was a two-time Mountain West Defensive Player of the Year as a junior and senior (2015-16)
- Became the first cornerback in Mountain West Conference history to win the defensive player of the year award twice and the fifth player overall, joining Tank Carder (2010-11 at TCU), Jerry Hughes (2008-09 at TCU), Eric Weddle (2005-06 at Utah) and Kirk Morrison (2003-04 at San Diego State)
- Ended his senior campaign with 65 tackles, three for loss, seven interceptions (one returned for a touchdown), eight breakups and a hurry
- Picked off a team-high eight passes to go along with 75 tackles, 5.5 for loss, seven breakups and two forced fumbles in 14 starts in 2015
- As a sophomore, earned All-Conference second-team honors, starting all 13 games and posting 58 tackles while leading the team with 13 breakups to go with an interception, a fumble recovery, four stops for losses and two hurries
- Notched 41 tackles, four forced fumbles, two breakups, an interception, a sack and a blocked kick as a redshirt freshman
- Redshirted as a true freshman in 2012

PERSONAL

- Three-time all-CIF athlete who played both sides of the ball at Cajon High in San Bernardino, Calif.
- Helped the Cowboys to a 9-2 overall record in 2011, including a 6-1 mark in league play
- Recorded 27 tackles, two interceptions and a forced fumble on defense during his senior year
- Scouts, Inc. rated him as a three-star recruit and gave him a grade of 75 In high school, he lettered in football, basketball and track
- Full name is Damontae T. Kazee
- Born June 5, 1993, in San Bernardino, Calif.
- Son of La-trease and Walter Kazee
- Has three brothers and two sisters
- Brother, Walter, was a four-year running back for the Aztecs from 2009-12

9 vs. Tampa Bay Buccaneers, Nov 24, 2019

1 vs. New York Giants, Oct 22, 2018

Graduated with a degree in criminal justice

REGULAR SEASON COMPARISON: DEFENSIVE - INDIANAPOLIS COLTS

			1	ACKLES									MISC	
DATE OPP	W/L	GP/GS	TOT	SOLO	ASST	SACK	YDS.	INT	TFL	PD	QBH	TD	FF	FR
9/22/19 ATL @ IND	L	S	6	4	2	0.0	0.0	0	0	0	0	0	0	0
11/28/22 PIT @ IND	W	P	1	1	0	0.0	0.0	0	0	0	0	0	0	0
TOTALS	1/1	2/1	7	5	2	0.0	0.0	0	0	0	0	0	0	0

DAMONTAE KAZEE'S NFL REGULAR SEASON DEFENSIVE STATISTICS																											
							TAC	KLES				III	ITERC	EPTI	ONS			0. Fl	JMB				ST			MIS	SC
DATE	TEAM	GP	GS	TK	S	Α	TFL	YDS	SK	YDS	QBH	NO	YDS	LG	TD	PD	FF	FR	TD	YDS	TK	S	Α	FF	FR	S	A
2017	Falcons	16	1	18	10	8	0	0	0.0	0.0	0	0	0	0	0	0	1	0	0	0	5	4	1	1	0	0	0
2018	Falcons	16	15	80	58	22	1	1	0.0	0.0	0	7	54	33	0	10	1	0	0	0	2	2	0	0	0	0	0
2019	Falcons	16	14	69	42	27	2	1	0.0	0.0	0	3	53	22	0	3	0	0	0	0	5	4	1	1	0	0	0
2020	Falcons	4	4	20	17	3	0	0	0.0	0.0	0	0	0	0	0	0	1	0	0	0	0	0	0	0	0	0	0
2021	Cowboys	17	15	51	34	17	0	0	0.0	0.0	0	2	8	8	0	4	2	0	0	0	1	1	0	0	0	0	0
2022	Steelers	9	4	19	11	8	0	0	0.0	0.0	0	2	14	12	0	2	0	0	0	0	1	0	1	0	0	0	0
2023	Steelers	13	8	56	42	14	0	0	0.0	0.0	0	2	37	30	0	3	0	2	0	1	0	0	0	0	0	0	0
NFL TO	TALS	91	61	313	214	99	3	2	0.0	0.0	0	16	166	33	0	22	5	2	0	1	14	11	3	2	0	0	0

				DA	MO	NTA	E KA	ZEE'S	NFL	POSTS	SEASO	N DE	FENS	IVE S	STATI	STIC	S										
	DAMONTAE KAZEE'S NFL POSTSEASON DEFENSIVE STATISTICS TACKLES CKLES TACKLES															SC											
DATE	TEAM	GP	GS	TK	S	Α	TFL	YDS	SK	YDS	QBH	NO	YDS	LG	TD	PD	FF	FR	TD	YDS	TK	S	Α	FF	FR	S	Α
2017	Falcons	2	0	0	0	0	0	0	0.0	0.0	0	0	0	0	0	0	0	0	0	0	3	3	0	1	0	0	0
2021	Cowboys	1	1	8	3	5	0	0	0.0	0.0	0	0	0	0	0	0	0	0	0	0	0	0	0	0	0	0	0
NFL TO	TALS	3	1	8	3	5	0	0	0.0	0.0	0	0	0	0	0	0	0	0	0	0	3	3	0	1	0	0	0

SINGLE-GAME HIGHS: DEFENSIVE

Interceptions

Total Tackles	9 vs. rampa Bay Buccaneers, Nov 24, 2019	interceptions	2 vs. Carolina Pantners, Dec 08, 2019
	9 vs. New Orleans Saints, Sep 23, 2018		1 vs. Green Bay Packers, Nov 12, 2023
	1 more at 9.		13 more at 1.
Solo Tackles	7 at Dallas Cowboys, Sep 20, 2020	Interception Return Yards	43 vs. Carolina Panthers, Dec 08, 2019
	7 vs. Cincinnati Bengals, Sep 30, 2018		33 at Cleveland Browns, Nov 11, 2018
	1 more at 7.	Special Teams Tackles	2 at Philadelphia Eagles, Jan 08, 2022
Passes Defensed	2 vs. Carolina Panthers, Dec 08, 2019		2 vs. Philadelphia Eagles, Sep 15, 2019
	1 at Cincinnati Bengals, Nov 26, 2023		1 more at 2.
	19 more at 1.	Special Teams Forced Fumbles	1 vs. Carolina Panthers, Dec 08, 2019
Forced Fumbles	1 vs. Washington Football Team, Dec 26, 2021		1 at Chicago Bears, Sep 10, 2017
	1 at Tampa Bay Buccaneers, Sep 09, 2021	Longest Opp Fumble Return	1 vs. Baltimore Ravens, Oct 08, 2023
	3 more at 1.		
Fumble Recoveries	1 vs. Cleveland Browns, Sep 18, 2023		
Tackles For Loss	2 vs. Los Angeles Rams, Oct 20, 2019		

Total Tackles

2 vs. Carolina Panthers, Dec 08, 2019

SINGLE-GAME HIGHS - POSTSEASON: DEFENSIVE

 Total Tackles
 9 vs. San Francisco 49ers, Jan 16, 2022
 Special Teams Tackles
 3 at Los Angeles Rams, Jan 06, 2018

 Solo Tackles
 5 vs. San Francisco 49ers, Jan 16, 2022
 Special Teams Forced Fumbles
 1 at Los Angeles Rams, Jan 06, 2018

2023 GAME-BY-GAME REGULAR-SEASON STATISTICS (STEELERS)

						TA	CKLE	S			IN	TERC	EPTI	ONS			0. F	UMB				ST			MIS	C		
DATE	OPPONENT	P/S	TK	S	Α	SK	YDS	TFL	YDS	QBH	NO	YDS	LG	TD	PD	FF	FR	TD	YDS	TK	S	Α	FF	FR	S	Α	W/L	SCORE
09/10	49ers	Р	4	3	1	0.0	0.0	0	0	0	0	0	0	0	0	0	0	0	0	0	0	0	0	0	0	0	L	7-30
09/18	Browns	S	6	6	0	0.0	0.0	0	0	0	0	0	0	0	0	0	1	0	0	0	0	0	0	0	0	0	W	26-22
09/24	at Raiders	P	2	2	0	0.0	0.0	0	0	0	0	0	0	0	0	0	0	0	0	0	0	0	0	0	0	0	W	23-18
10/01	at Texans	P	3	3	0	0.0	0.0	0	0	0	0	0	0	0	0	0	0	0	0	0	0	0	0	0	0	0	L	6-30
10/08	Ravens	P	3	1	2	0.0	0.0	0	0	0	0	0	0	0	0	0	1	0	1	0	0	0	0	0	0	0	W	17-10
10/22	at Rams	S	7	4	3	0.0	0.0	0	0	0	0	0	0	0	0	0	0	0	0	0	0	0	0	0	0	0	W	24-17
10/29	Jaguars	P	5	5	0	0.0	0.0	0	0	0	1	7	7	0	1	0	0	0	0	0	0	0	0	0	0	0	L	10-20
11/02	Titans	S	4	3	1	0.0	0.0	0	0	0	0	0	0	0	0	0	0	0	0	0	0	0	0	0	0	0	W	20-16
11/12	Packers	S	5	4	1	0.0	0.0	0	0	0	1	30	30	0	1	0	0	0	0	0	0	0	0	0	0	0	W	23-19
11/19	at Browns	S	5	3	2	0.0	0.0	0	0	0	0	0	0	0	0	0	0	0	0	0	0	0	0	0	0	0	L	10-13
11/26	at Bengals	S	5	2	3	0.0	0.0	0	0	0	0	0	0	0	1	0	0	0	0	0	0	0	0	0	0	0	W	16-10
12/03	Cardinals	S	4	3	1	0.0	0.0	0	0	0	0	0	0	0	0	0	0	0	0	0	0	0	0	0	0	0	L	10-24
12/07	Patriots	S	3	3	0	0.0	0.0	0	0	0	0	0	0	0	0	0	0	0	0	0	0	0	0	0	0	0	L	18-21
2023 TO	TALS	13-8	56	42	14	0.0	0.0	0	0	0	2	37	30	0	3	0	2	0	1	0	0	0	0	0	0	0	7-6	

2022 GAME-BY-GAME REGULAR-SEASON STATISTICS (STEELERS)

																	,		,									
						T.	ACKLE	S			l II	ITERC	EPTI	ONS			0. FL	JMB				ST			MIS			
DATE	OPPONENT	P/S	TK	S	Α	SK	YDS	TFL	YDS	QBH	NO	YDS	LG	TD	PD	FF	FR	TD	YDS	TK	S	Α	FF	FR	S	Α	W/L	SCORE
09/11	at Bengals											INJL	JRED	RESE	RVE												W	23-20+
09/18	Patriots		l									INJU	JRED	RESE	RVE											- 1	L	14-17
09/22	at Browns		l									INJU	JRED	RESE	RVE												L	17-29
10/02	Jets		l									INJU	JRED	RESE	RVE												L	20-24
10/09	at Bills		l									INJU	JRED	RESE	RVE												L	3-38
10/16	Buccaneers		l									INJU	JRED	RESE	RVE												W	20-18
10/23	at Dolphins		l									INJU	JRED	RESE	RVE											- 1	L	10-16
10/30	at Eagles											INJU	JRED	RESE	RVE												L	13-35
11/13	Saints											INJU	JRED	RESE	RVE												W	20-10
11/20	Bengals	P	1	0	1	0.0	0.0	0	0	0	0	0	0	0	0	0	0	0	0	0	0	0	0	0	0	0	L	30-37
11/28	at Colts	P	1	1	0	0.0	0.0	0	0	0	0	0	0	0	0	0	0	0	0	0	0	0	0	0	0	0	W	24-17
12/04	at Falcons	S	1	1	0	0.0	0.0	0	0	0	0	0	0	0	0	0	0	0	0	0	0	0	0	0	0	0	W	19-16
12/11	Ravens	S	3	2	1	0.0	0.0	0	0	0	0	0	0	0	0	0	0	0	0	1	0	1	0	0	0	0	L	14-16
12/18	at Panthers	P	1	0	1	0.0	0.0	0	0	0	0	0	0	0	0	0	0	0	0	0	0	0	0	0	0	0	W	24-16
12/24	Raiders	S	4	4	0	0.0	0.0	0	0	0	0	0	0	0	0	0	0	0	0	0	0	0	0	0	0	0	W	13-10
01/01	at Ravens	P	2	0	2	0.0	0.0	0	0	0	0	0	0	0	0	0	0	0	0	0	0	0	0	0	0	0	W	16-13
01/08	Browns	Р	2	0	2	0.0	0.0	0	0	0	1	12		0	1	0	0	0	0	0	0	0	0	0	0	0	W	28-14
2022 TO	TALS	8-3	15	8	7	0.0	0.0	0	0	0	1	12	12	0	1	0	0	0	0	1	0	1	0	0	0	0	9-8	

^{+ -} Overtime

2021 GAME-BY-GAME REGULAR-SEASON STATISTICS (COWBOYS)

						TA	CKLES				IN	TERC	EPTI	ONS			0. FL	JMB				ST			MIS	C		
DATE	OPPONENT	P/S	TK	S	Α	SK	YDS	TFL	YDS	QBH	NO	YDS	LG	TD	PD	FF	FR	TD	YDS	TK	S	Α	FF	FR	S	Α	W/L	SCORE
09/09	at Buccaneers	S	2	2	0	0.0	0.0	0	0	0	0	0	0	0	1	1	0	0	0	0	0	0	0	0	0	0	L	29-31
09/19	at Chargers	S	2	1	1	0.0	0.0	0	0	0	1	0	0	0	1	0	0	0	0	0	0	0	0	0	0	0	W	20-17
09/27	Eagles	S	3	1	2	0.0	0.0	0	0	0	0	0	0	0	1	0	0	0	0	0	0	0	0	0	0	0	W	41-21
10/03	Panthers	S	4	3	1	0.0	0.0	0	0	0	0	0	0	0	0	0	0	0	0	0	0	0	0	0	0	0	W	36-28
10/10	Giants	S	3	3	0	0.0	0.0	0	0	0	0	0	0	0	0	0	0	0	0	0	0	0	0	0	0	0	W	44-20
10/17	at Patriots	S	3	3	0	0.0	0.0	0	0	0	0	0	0	0	0	0	0	0	0	0	0	0	0	0	0	0	W	35-29+
10/31	at Vikings	S	2	2	0	0.0	0.0	0	0	0	0	0	0	0	0	0	0	0	0	0	0	0	0	0	0	0	W	20-16
11/07	Broncos	S	1	0	1	0.0	0.0	0	0	0	0	0	0	0	0	0	0	0	0	0	0	0	0	0	0	0	L	16-30
11/14	Falcons	P	2	2	0	0.0	0.0	0	0	0	0	0	0	0	0	0	0	0	0	0	0	0	0	0	0	0	W	43-3
11/21	at Chiefs	P	1	1	0	0.0	0.0	0	0	0	0	0	0	0	0	0	0	0	0	0	0	0	0	0	0	0	L	9-19
11/25	Raiders	S	4	3	1	0.0	0.0	0	0	0	0	0	0	0	0	0	0	0	0	0	0	0	0	0	0	0	L	33-36+
12/02	at Saints	S	2	1	1	0.0	0.0	0	0	0	1	8	8	0	1	0	0	0	0	0	0	0	0	0	0	0	W	27-17
12/12	at Football	S	3	2	1	0.0	0.0	0	0	0	0	0	0	0	0	0	0	0	0	0	0	0	0	0	0	0	W	27-20
	Team																											
12/19	at Giants	S	7	3	4		0.0	0	0	0	0	0	0	0	0	0	0	0	0	0	0	0	0	0	0	0	W	21-6
12/26	Football Team	S	5	3	2		0.0	0	0	0	0	0	0	0	0	1	0	0	0	0	0	0	0	0	0	0	W	56-14
01/02	Cardinals	S	1	0	1	0.0	0.0	0	0	0	0	0	0	0	0	0	0	0	0	0	0	0	0	0	0	0	L	22-25
01/08	at Eagles	S	6	4	2	0.0	0.0	0	0	0	0	0	0	0	0	0	0	0	0	1	1	0	0	0	0	0	W	51-26
2021 TO	TALS	17-15	51	34	17	0.0	0.0	0	0	0	2	8	8	0	4	2	0	0	0	1	1	0	0	0	0	0	12-5	

^{+ -} Overtime

2020 GAME-BY-GAME REGULAR-SEASON STATISTICS (FALCONS)

																			,									
						T/	ACKLE	S			- IN	TERC	EPTI	ONS		-	0. F	UMB				ST			MIS	C		
DATE	OPPONENT	P/S	TK	S	Α	SK	YDS	TFL	YDS	QBH	NO	YDS	LG	TD	PD	FF	FR	TD	YDS	TK	S	Α	FF	FR	S	Α	W/L	SCORE
09/13	Seahawks	S	4	4	0	0.0	0.0	0	0	0	0	0	0	0	0	0	0	0	0	0	0	0	0	0	0	0	L	25-38
09/20	at Cowboys	S	8	7	1	0.0	0.0	0	0	0	0	0	0	0	0	0	0	0	0	0	0	0	0	0	0	0	L	39-40
09/27	Bears	S	3	3	0	0.0	0.0	0	0	0	0	0	0	0	0	1	0	0	0	0	0	0	0	0	0	0	L	26-30
10/05	at Packers	S	5	3	2	0.0	0.0	0	0	0	0	0	0	0	0	0	0	0	0	0	0	0	0	0	0	0	L	16-30
10/11	Panthers											INJU	RED F	RESER	RVE												L	16-23
10/18	at Vikings											INJU	RED F	RESER	RVE												W	40-23
10/25	Lions											INJU	RED F	RESER	RVE												L	22-23
10/29	at Panthers											INJU	RED F	RESEF	RVE												W	25-17
11/08	Broncos											INJU	RED F	RESEF	RVE												W	34-27
11/22	at Saints											INJU	RED F	RESEF	RVE												L	9-24
11/29	Raiders											INJU	RED F	RESEF	RVE												W	43-6
12/06	Saints											INJU	RED F	RESEF	RVE												L	16-21
12/13	at Chargers											INJU	RED F	RESEF	RVE												L	17-20
12/20	Buccaneers											INJU	RED F	RESER	RVE												L	27-31
12/27	at Chiefs											INJU	RED F	RESEF	RVE												L	14-17
01/03	at Buccaneers											INJU	RED F	RESEF	RVE												L	27-44
2020 TC	TALS	4-4	20	17	3	0.0	0.0	0	0	0	0	0	0	0	0	1	0	0	0	0	0	0	0	0	0	0	4-12	

2019 GAME-BY-GAME REGULAR-SEASON STATISTICS (FALCONS)

					_	.010	ariiii.							• • • • •			٠		,									
						TA	CKLES	3			IN	TERC	EPTI	ONS		-	0. F	UMB				ST			MIS	0		í
DATE	OPPONENT	P/S	TK	S	Α	SK	YDS	TFL	YDS	QBH	NO	YDS	LG	TD	PD	FF	FR	TD	YDS	TK	S	Α	FF	FR	S	Α	W/L	SCORE
09/08	at Vikings	Р	1	1	0	0.0	0.0	0	0	0	0	0	0	0	0	0	0	0	0	0	0	0	0	0	0	0	L	12-28
09/15	Eagles	S	6	3	3	0.0	0.0	0	0	0	0	0	0	0	0	0	0	0	0	2	1	1	0	0	0	0	W	24-20
09/22	at Colts	S	6	4	2	0.0	0.0	0	0	0	0	0	0	0	0	0	0	0	0	0	0	0	0	0	0	0	L	24-27
09/29	Titans	S	1	1	0	0.0	0.0	0	0	0	0	0	0	0	0	0	0	0	0	0	0	0	0	0	0	0	L	10-24
10/06	at Texans	S	2	0	2	0.0	0.0	0	0	0	0	0	0	0	0	0	0	0	0	0	0	0	0	0	0	0	L	32-53
10/13	at Cardinals	S	4	2	2	0.0	0.0	0	0	0	0	0	0	0	0	0	0	0	0	0	0	0	0	0	0	0	L	33-34
10/20	Rams	S	8	6	2	0.0	0.0	2	1	0	0	0	0	0	0	0	0	0	0	0	0	0	0	0	0	0	L	10-37
10/27	Seahawks	S	5	5	0	0.0	0.0	0	0	0	0	0	0	0	0	0	0	0	0	- 1	1	0	0	0	0	0	L	20-27
11/10	at Saints	Р	5	2	3	0.0	0.0	0	0	0	0	0	0	0	0	0	0	0	0	- 1	1	0	0	0	0	0	W	26-9
11/17	at Panthers	S	3	3	0	0.0	0.0	0	0	0	1	10	10	0	1	0	0	0	0	0	0	0	0	0	0	0	W	29-3
11/24	Buccaneers	S	9	2	7	0.0	0.0	0	0	0	0	0	0	0	0	0	0	0	0	0	0	0	0	0	0	0	L	22-35
11/28	Saints	S	4	3	1	0.0	0.0	0	0	0	0	0	0	0	0	0	0	0	0	0	0	0	0	0	0	0	L	18-26
12/08	Panthers	S	2	1	1	0.0	0.0	0	0	0	2	43	22	0	2	0	0	0	0	- 1	1	0	1	0	0	0	W	40-20
12/15	at 49ers	S	7	4	3	0.0	0.0	0	0	0	0	0	0	0	0	0	0	0	0	0	0	0	0	0	0	0	W	29-22
12/22	Jaguars	S	1	1	0	0.0	0.0	0	0	0	0	0	0	0	0	0	0	0	0	0	0	0	0	0	0	0	W	24-12
12/29	at Buccaneers	S	5	4	1	0.0	0.0	0	0	0	0	0	0	0	0	0	0	0	0	0	0	0	0	0	0	0	W	28-22+
2019 TO	TALS	16-14	69	42	27	0.0	0.0	2	1	0	3	53	22	0	3	0	0	0	0	5	4	1	1	0	0	0	7-9	

2018 GAME-BY-GAME REGULAR-SEASON STATISTICS (FALCONS)

						TA	CKLES	S			IN	TERC	EPTI	ONS			0. FI	UMB			- 1	ST			MIS	C		
DATE	OPPONENT	P/S	TK	S	Α	SK	YDS	TFL	YDS	QBH	NO	YDS	LG	TD	PD	FF	FR	TD	YDS	TK	S	Α	FF	FR	S	Α	W/L	SCORE
09/06	at Eagles	P	2	2	0	0.0	0.0	0	0	0	0	0	0	0	1	0	0	0	0	1	1	0	0	0	0	0	L	12-18
09/16	Panthers	S	3	3	0	0.0	0.0	0	0	0	0	0	0	0	0	0	0	0	0	0	0	0	0	0	0	0	W	31-24
09/23	Saints	S	9	7	2	0.0	0.0	0	0	0	0	0	0	0	0	0	0	0	0	1	1	0	0	0	0	0	L	37-43+
09/30	Bengals	S	7	7	0	0.0	0.0	0	0	0	1	23	23	0	1	0	0	0	0	0	0	0	0	0	0	0	L	36-37
10/07	at Steelers	S	6	5	1	0.0	0.0	0	0	0	1	0	0	0	1	1	0	0	0	0	0	0	0	0	0	0	L	17-41
10/14	Buccaneers	S	4	3	1	0.0	0.0	0	0	0	1	-4	-4	0	1	0	0	0	0	0	0	0	0	0	0	0	W	34-29
10/22	Giants	S	5	3	2	0.0	0.0	1	1	0	0	0	0	0	1	0	0	0	0	0	0	0	0	0	0	0	W	23-20
11/04	at Redskins	S	5	3	2	0.0	0.0	0	0	0	1	0	0	0	1	0	0	0	0	0	0	0	0	0	0	0	W	38-14
11/11	at Browns	S	3	1	2	0.0	0.0	0	0	0	1	33	33	0	1	0	0	0	0	0	0	0	0	0	0	0	L	16-28
11/18	Cowboys	S	5	2	3	0.0	0.0	0	0	0	0	0	0	0	0	0	0	0	0	0	0	0	0	0	0	0	L	19-22
11/22	at Saints	S	5	4	1	0.0	0.0	0	0	0	1	0	0	0	1	0	0	0	0	0	0	0	0	0	0	0	L	17-31
12/02	Ravens	S	6	3	3	0.0	0.0	0	0	0	0	0	0	0	0	0	0	0	0	0	0	0	0	0	0	0	L	16-26
12/09	at Packers	S	5	4	1	0.0	0.0	0	0	0	0	0	0	0	0	0	0	0	0	0	0	0	0	0	0	0	L	20-34
12/16	Cardinals	S	6	4	2	0.0	0.0	0	0	0	0	0	0	0	0	0	0	0	0	0	0	0	0	0	0	0	W	40-14
12/23	at Panthers	S	4	3	1	0.0	0.0	0	0	0	0	0	0	0	1	0	0	0	0	0	0	0	0	0	0	0	W	24-10
12/30	at Buccaneers	S	5	4	1	0.0	0.0	0	0	0	1	2	2	0	1	0	0	0	0	0	0	0	0	0	0	0	W	34-32
2018 TO	TALS	16-15	80	58	22	0.0	0.0	1	1	0	7	54	33	0	10	1	0	0	0	2	2	0	0	0	0	0	7-9	

^{+ -} Overtime

2017 GAME-BY-GAME REGULAR-SEASON STATISTICS (FALCONS)

						T#	CKLE	S			IN	TERC	EPTI	ONS		-	0. Fl	JMB				ST			MIS	;		
DATE	OPPONENT	P/S	TK	S	Α	SK	YDS	TFL	YDS	QBH	NO	YDS	LG	TD	PD	FF	FR	TD	YDS	TK	S	Α	FF	FR	S	Α	W/L	SCORE
09/10	at Bears	P	1	1	0	0.0	0.0	0	0	0	0	0	0	0	0	0	0	0	0	1	1	0	1	0	0	0	W	23-17
09/17	Packers	P	0	0	0	0.0	0.0	0	0	0	0	0	0	0	0	0	0	0	0	0	0	0	0	0	0	0	W	34-23
09/24	at Lions	P	0	0	0	0.0	0.0	0	0	0	0	0	0	0	0	0	0	0	0	0	0	0	0	0	0	0	W	30-26
10/01	Bills	S	9	4	5	0.0	0.0	0	0	0	0	0	0	0	0	1	0	0	0	0	0	0	0	0	0	0	L	17-23
10/15	Dolphins	P	0	0	0	0.0	0.0	0	0	0	0	0	0	0	0	0	0	0	0	0	0	0	0	0	0	0	L	17-20
10/22	at Patriots	P	0	0	0	0.0	0.0	0	0	0	0	0	0	0	0	0	0	0	0	0	0	0	0	0	0	0	L	7-23
10/29	at Jets	P	0	0	0	0.0	0.0	0	0	0	0	0	0	0	0	0	0	0	0	0	0	0	0	0	0	0	W	25-20
11/05	at Panthers	P	0	0	0	0.0	0.0	0	0	0	0	0	0	0	0	0	0	0	0	0	0	0	0	0	0	0	L	17-20
11/12	Cowboys	P	0	0	0	0.0	0.0	0	0	0	0	0	0	0	0	0	0	0	0	0	0	0	0	0	0	0	W	27-7
11/20	at Seahawks	P	1	1	0	0.0	0.0	0	0	0	0	0	0	0	0	0	0	0	0	1	1	0	0	0	0	0	W	34-31
11/26	Buccaneers	P	5	3	2	0.0	0.0	0	0	0	0	0	0	0	0	0	0	0	0	0	0	0	0	0	0	0	W	34-20
12/03	Vikings	P	2	1	1	0.0	0.0	0	0	0	0	0	0	0	0	0	0	0	0	0	0	0	0	0	0	0	L	9-14
12/07	Saints	P	0	0	0	0.0	0.0	0	0	0	0	0	0	0	0	0	0	0	0	2	1	1	0	0	0	0	W	20-17
12/18	at Buccaneers	P	0	0	0	0.0	0.0	0	0	0	0	0	0	0	0	0	0	0	0	1	1	0	0	0	0	0	W	24-21
12/24	at Saints	P	0	0	0	0.0	0.0	0	0	0	0	0	0	0	0	0	0	0	0	0	0	0	0	0	0	0	L	13-23
12/31	Panthers	Р	0	0	0	0.0	0.0	0	0	0	0	0	0	0	0	0	0	0	0	0	0	0	0	0	0	0	W	22-10
2017 TO	TALS	16-1	18	10	8	0.0	0.0	0	0	0	0	0	0	0	0	1	0	0	0	5	4	1	1	0	0	0	10-6	



28

HEIGHT: 6-2 WEIGHT: 222 BORN: May 10, 1993

COLLEGE: Southern Utah

BIRTHPLACE Henderson, NV HOW ACQUIRED: FA '22 NFL EXPERIENCE: 8th year

SAFETY MILES KILLEBREW

PRO CAREER

- ♦ Has played in 112 games (four starts) over his six-year NFL career (with Lions, 2016-20, Steelers 2021-22)
- Has registered 62 tackles (50 solo), six passes defensed, two interceptions, two tackles for loss, one quarterback hit, one forced fumble and one
 interception return for TD
- ◆ Since entering the NFL in 2016, Killebrew has 48 solo special teams' tackles, the third-most in the League in that span
- + Ranked tied for second in the NFL with 13 solo special teams' tackles in 2019, while his 15 total special teams' tackles ranked fourth
- Ranks third-most in special-teams snaps since he entered the League in 2016 with 2,254
- ♦ His 15 special teams' tackles in 2019 were a career-high and the most by a Lion since DB Don Carey had 16 in 2015
- Recorded his first-career interception for a touchdown and notched three tackles in Week 1 of 2017 vs. Arizona
- Appeared in all 16 games his rookie season in 2016 and recorded his first career interception against Saints QB Drew Brees in Week 13 at New Orleans
- Highest draft pick in Southern Utah history
- → Made NFL debut in Week 1 of 2016 (at Indianapolis)
- → Made NFL starting debut in Week 3 of 2017 (vs. Atlanta)

2022 (STEELERS)

- ◆ Played in all 17 games (no starts) primarily on special teams, recording four tackles
- ★ Was named a 2022 team captain for his role on special teams

2021 (STEELERS)

- + Playing in all 17 regular-season games
- Recorded the second blocked punt of his career in Week 1 at Buffalo the punt was recovered and returned by LB Ulysees Gilbert for a Steelers touchdown
- Recorded the third blocked punt of his career in Week 11 at L.A. Chargers, which led to a Steelers touchdown
- → The first player in Steelers to block multiple punts in the same season since 1960

2020 (LIONS)

- ♦ Appeared in 15 games
- + Recorded 12 tackles on special teams
- ★ Recorded two special-teams tackles in Week 4 at New Orleans
- ♦ Blocked a punt for the first time in his career, which lead to a Detroit TD, in Week 8 vs. Indianapolis

2019 (LIONS)

- Appeared in 15 games (one start)
- ◆ Accumulated a career-high 15 total special teams' tackles, marking the most by a Lions player since 2015 (DB Don Carey, 16)
- ♦ Saw action on special teams, recording two special teams tackles in Week 1 at Arizona
- ◆ Saw action on defense for an injured S Tavon Wilson, recording two solo tackles in Week 8 vs. the N.Y. Giants
- Played his most defensive snaps of the season (57) and recorded a season-best three solo tackles in Week 17 vs. Green Bay

2018 (LIONS)

- ♦ Played in all 16 regular-season games
- * Recorded one special teams' tackle against the New England Patriots in Week 3
- ◆ Posted two special teams' tackles, tying a career-best, against the Rams in Week 13

2017 (LIONS)

- Played in 16 games (three starts)
- Recorded three tackles and first career interception for a TD in Week 1 against Arizona
- Appeared in Week 2 at N.Y. Giants and registered three tackles and a pass defensed
 Recorded first career start in Week 3 against Atlanta and tied for a game-high eight tackles
- Totaled three tackles and tied a career-high with two passes defensed in Week 4 at Minnesota
- Totaled two tackles and a forced fumble in Week 6 at New Orleans
- Totaled two tackles in Week 8 against Pittsburgh
- Recorded a tackle on defense and special teams in Week 9 at Green Bay
- Recorded two tackles, one quarterback hit, and one tackle on special teams in Week 12 against Minnesota
- ◆ Totaled three tackles in Week 13 at Baltimore

2016 (LIONS)

- Played in all 16 regular-season games
- Made his NFL debut by contributing on special teams in Week 1 at Indianapolis
- Played 17 snaps on special teams in Week 3 at Green Bay
- Recorded his first NFL tackle in Week 4 at Chicago
- Played 19 snaps on special teams and six on defense in Week 6 vs. Los Angeles
- Contributed on both defense and special teams, recording one tackle in Week 7 vs. Washington
- Continued to make his presence known on special teams in Week 9 at Minnesota, tallying two tackles against the Vikings return men
- Totaled a career-high five tackles (four solo) in Week 11 vs. Jacksonville
- All over the field in Week 12 vs. Minnesota, contributing four solo tackles on defense and one on special teams
- Two of his four solo tackles came on crucial third-down stops in the second half of Detroit's 16-13 win over the visiting Vikings
- Picked off Saints QB Drew Brees late in the fourth quarter of Week 13 at New Orleans for his first career interception that secured Detroit's eighth victory of 2016
- Added two solo tackles on defense and one on special teams
- Registered four total tackles (three solo) in Week 17 vs. Green Bay

TRANSACTIONS

- Signed a two-year contract with Pittsburgh on Mar. 11, 2022
- Signed a one-year contract with Pittsburgh on Mar. 20, 2021
- Signed a one-year contract with Detroit on Mar. 20, 2020 Signed a four-year contract with the Lions on May 6, 2016
- Drafted by Detroit in the fourth round (111th overall) of the 2016 NFL Draft

COLLEGE

- Finished his Southern Utah career with 356 tackles (210 solo), 6.5 tackles for loss, four forced fumbles, three fumble recoveries, three interceptions, seven pass defenses and two defensive touchdowns
- Named All-Big Sky Honorable Mention twice (2012, 2013), All-Big Sky Second Team once (2014) and All-Big Sky First Team once (2015)
- Named team captain as a senior in 2015 and led the team with 132 tackles (74 solo)
- Played in all 12 games in 2014 and finished second on the team with 101 tackles (62 solo) and recorded two tackles for loss, four forced fumbles and three interceptions
- Notched a season-high 15 tackles and returned an interception 105 yards for a TD against Nevada
- In 2013 totaled 54 tackles (32 solo), 4.5 tackles for loss, two pass defenses and two fumble recoveries, including an 89-yard return for a TD the second longest fumble return in school history

PERSONAL

- Played running back and wide receiver at Foothill H.S. (Henderson, N.V.)
- Carried the ball 86 times for 392 yards and five TDs
- Had three receiving TDs
- Tallied 77 tackles with three sacks and six interceptions while playing as a defensive back
- Earned all-state and all-city honors and won defensive MVP
- Two-time first-team all-league and academic all-state honoree
- Nevada African-American student union Top-One Percenter In the 2018 offseason, Killebrew went back to Utah to light the torch at the opening ceremony of the Utah Summer Games
- Serves on the advisory board for Playworks Michigan
- He and wife, Kaila, welcomed their first child in 2020, a girl named Stormi

REGULAR SEASON COMPARISON: DEFENSIVE - INDIANAPOLIS COLTS

				TACKLES									MISC	
DATE OPP	W/L	GP/GS	TOT	SOLO	ASST	SACK	YDS.	INT	TFL	PD	QBH	TD	FF	FR
9/11/16 DET @ IND	W	Р	0	0	0	0.0	0.0	0	0	0	0	0	0	0
11/1/20 DET vs. IND	L	P	0	0	0	0.0	0.0	0	0	0	0	0	0	0
11/28/22 PIT @ IND	W	P	0	0	0	0.0	0.0	0	0	0	0	0	0	0
TOTALS	2/1	3/0	0	0	0	0.0	0.0	0	0	0	0	0	0	0

			١	AILE	S KI	LLEB	REW	'S NF	L RE	GULAI	R SEAS	SON	DEFE	ISIVE	STA	TIST	ICS										
							TA	CKLES					INTER	EPTIC	ONS			0. F	UMB				ST			MIS	C
DATE	TEAM	GP	GS	TK	S	Α	TFL	YDS	SK	YDS	QBH	NO	YDS	LG	TD	PD	FF	FR	TD	YDS	TK	S	Α	FF	FR	S	Α
2016	Lions	16	0	20	15	5	0	0	0.0	0.0	0	- 1	7	7	0	1	0	0	0	0	8	8	0	0	0	0	0
2017	Lions	16	3	31	25	6	1	4	0.0	0.0	1	- 1	35	35t	1	5	1	0	0	0	7	7	0	0	0	0	0
2018	Lions	16	0	0	0	0	0	0	0.0	0.0	0	0	0	0	0	0	0	0	0	0	7	5	2	0	0	0	0
2019	Lions	15	1	5	5	0	0	0	0.0	0.0	0	0	0	0	0	0	0	0	0	0	15	13	2	0	0	0	0
2020	Lions	15	0	0	0	0	0	0	0.0	0.0	0	0	0	0	0	0	0	0	0	0	12	10	2	0	0	0	0
2021	Steelers	17	0	6	5	1	1	0	0.0	0.0	0	0	0	0	0	0	0	0	0	0	7	4	3	0	0	0	0
2022	Steelers	17	0	0	0	0	0	0	0.0	0.0	0	0	0	0	0	0	0	0	0	0	4	1	3	0	0	0	0
2023	Steelers	13	1	3	3	0	1	1	0.0	0.0	0	0	0	0	0	0	0	0	0	0	11	10	1	0	0	0	0
NFL TO	TALS	125	5	65	53	12	3	5	0.0	0.0	1	2	42	35T	1	6	1	0	0	0	71	58	13	0	0	0	0

				MI	LES	KII	LLEBF	REW'S	NFL	POSTS	SEASO	N DI	EFENS	IVE S	STATI	STIC	S										
							T	ACKLE	S			I	NTER	CEPTI	IONS			0. F	UMB				ST			MIS	C
DATE	TEAM	GP	GS	TK	S	Α	TFL	YDS	SK	YDS	QBH	NO	YDS	LG	TD	PD	FF	FR	TD	YDS	TK	S	Α	FF	FR	S	Α
2016	Lions	1	0	1	1	0	0	0	0.0	0.0	0	0	0	0	0	0	0	0	0	0	0	0	0	0	0	0	0
2021	Steelers	1	0	1	0	1	0	0	0.0	0.0	0	0	0	0	0	0	0	0	0	0	2	1	1	0	0	0	0
NFL TO	TALS	2	0	2	1	1	0	0	0.0	0.0	0	0	0	0	0	0	0	0	0	0	2	1	1	0	0	0	0

SINGLE-GAME HIGHS: DEFENSIVE

Total Tackles 8 vs. Atlanta Falcons, Sep 24, 2017 5 vs. Jacksonville Jaguars, Nov 20, 2016 Solo Tackles 7 vs. Atlanta Falcons, Sep 24, 2017

4 vs. Minnesota Vikings, Nov 24, 2016 ...1 more at 4.

Passes Defensed 2 at Minnesota Vikings, Oct 01, 2017 2 vs. Arizona Cardinals, Sep 10, 2017

Forced Fumbles 1 at New Orleans Saints, Oct 15, 2017 Tackles For Loss 1 vs. Jacksonville Jaguars, Oct 29, 2023 1 at Minnesota Vikings, Dec 09, 2021

...1 more at 1.

Interceptions

Safeties

1 vs. Arizona Cardinals, Sep 10, 2017 1 at New Orleans Saints, Dec 04, 2016 Interception Return Yards 35 vs. Arizona Cardinals, Sep 10, 2017

2 at Las Vegas Raiders, Sep 24, 2023

7 at New Orleans Saints, Dec 04, 2016 1 vs. Baltimore Ravens, Oct 08, 2023 Special Teams Tackles 2 vs. Arizona Cardinals, Dec 03, 2023

...14 more at 2.

SINGLE-GAME HIGHS - POSTSEASON: DEFENSIVE

Total Tackles 1 at Kansas City Chiefs, Jan 16, 2022 Special Teams Tackles 2 at Kansas City Chiefs, Jan 16, 2022

1 at Seattle Seahawks, Jan 07, 2017 1 at Seattle Seahawks, Jan 07, 2017 Solo Tackles

2023 GAME-BY-GAME REGULAR-SEASON STATISTICS (STEELERS)

						T.	ACKLE	ES			- II	ITERC	EPTI	ONS			0. F	JMB			5	T			MIS	C		
DATE	OPPONENT	P/S	TK	S	Α	SK	YDS	TFL	YDS	QBH	NO	YDS	LG	TD	PD	FF	FR	TD	YDS	TK	S	Α	FF	FR	S	Α	W/L	SCORE
09/10	49ers	Р	0	0	0	0.0	0.0	0	0	0	0	0	0	0	0	0	0	0	0	2	1	1	0	0	0	0	L	7-30
09/18	Browns	P	0	0	0	0.0	0.0	0	0	0	0	0	0	0	0	0	0	0	0	0	0	0	0	0	0	0	W	26-22
09/24	at Raiders	P	0	0	0	0.0	0.0	0	0	0	0	0	0	0	0	0	0	0	0	2	2	0	0	0	0	0	W	23-18
10/01	at Texans	P	0	0	0	0.0	0.0	0	0	0	0	0	0	0	0	0	0	0	0	1	1	0	0	0	0	0	L	6-30
10/08	Ravens	P	0	0	0	0.0	0.0	0	0	0	0	0	0	0	0	0	0	0	0	1	1	0	0	0	0	0	W	17-10
10/22	at Rams	P	0	0	0	0.0	0.0	0	0	0	0	0	0	0	0	0	0	0	0	0	0	0	0	0	0	0	W	24-17
10/29	Jaguars	P	2	2	0	0.0	0.0	1	1	0	0	0	0	0	0	0	0	0	0	1	1	0	0	0	0	0	L	10-20
11/02	Titans	P	0	0	0	0.0	0.0	0	0	0	0	0	0	0	0	0	0	0	0	0	0	0	0	0	0	0	W	20-16
11/12	Packers	P	0	0	0	0.0	0.0	0	0	0	0	0	0	0	0	0	0	0	0	0	0	0	0	0	0	0	W	23-19
11/19	at Browns	P	1	1	0	0.0	0.0	0	0	0	0	0	0	0	0	0	0	0	0	1	1	0	0	0	0	0	L	10-13
11/26	at Bengals	S	0	0	0	0.0	0.0	0	0	0	0	0	0	0	0	0	0	0	0	1	1	0	0	0	0	0	W	16-10
12/03	Cardinals	P	0	0	0	0.0	0.0	0	0	0	0	0	0	0	0	0	0	0	0	2	2	0	0	0	0	0	L	10-24
12/07	Patriots	P	0	0	0	0.0	0.0	0	0	0	0	0	0	0	0	0	0	0	0	0	0	0	0	0	0	0	L	18-21
2023 TO	TALS	13-1	3	3	0	0.0	0.0	1	1	0	0	0	0	0	0	0	0	0	0	11	10	1	0	0	0	0	7-6	

2022 GAME-BY-GAME REGULAR-SEASON STATISTICS (STEELERS)

						T.	ACKLE	S			- IN	ITERC	EPTI	ONS			0. F	UMB				ST			MIS	C		
DATE	OPPONENT	P/S	TK	S	Α	SK	YDS	TFL	YDS	QBH	NO	YDS	LG	TD	PD	FF	FR	TD	YDS	TK	S	Α	FF	FR	S	Α	W/L	SCORE
09/11	at Bengals	Р	0	0	0	0.0	0.0	0	0	0	0	0	0	0	0	0	0	0	0	0	0	0	0	0	0	0	W	23-20+
09/18	Patriots	P	0	0	0	0.0	0.0	0	0	0	0	0	0	0	0	0	0	0	0	0	0	0	0	0	0	0	L	14-17
09/22	at Browns	P	0	0	0	0.0	0.0	0	0	0	0	0	0	0	0	0	0	0	0	1	1	0	0	0	0	0	L	17-29
10/02	Jets	P	0	0	0	0.0	0.0	0	0	0	0	0	0	0	0	0	0	0	0	0	0	0	0	0	0	0	L	20-24
10/09	at Bills	P	0	0	0	0.0	0.0	0	0	0	0	0	0	0	0	0	0	0	0	0	0	0	0	0	0	0	L	3-38
10/16	Buccaneers	P	0	0	0	0.0	0.0	0	0	0	0	0	0	0	0	0	0	0	0	1	0	1	0	0	0	0	W	20-18
10/23	at Dolphins	P	0	0	0	0.0	0.0	0	0	0	0	0	0	0	0	0	0	0	0	1	0	1	0	0	0	0	L	10-16
10/30	at Eagles	P	0	0	0	0.0	0.0	0	0	0	0	0	0	0	0	0	0	0	0	0	0	0	0	0	0	0	L	13-35
11/13	Saints	P	0	0	0	0.0	0.0	0	0	0	0	0	0	0	0	0	0	0	0	0	0	0	0	0	0	0	W	20-10
11/20	Bengals	P	0	0	0	0.0	0.0	0	0	0	0	0	0	0	0	0	0	0	0	0	0	0	0	0	0	0	L	30-37
11/28	at Colts	P	0	0	0	0.0	0.0	0	0	0	0	0	0	0	0	0	0	0	0	0	0	0	0	0	0	0	W	24-17
12/04	at Falcons	P	0	0	0	0.0	0.0	0	0	0	0	0	0	0	0	0	0	0	0	0	0	0	0	0	0	0	W	19-16
12/11	Ravens	P	0	0	0	0.0	0.0	0	0	0	0	0	0	0	0	0	0	0	0	0	0	0	0	0	0	0	L	14-16
12/18	at Panthers	P	0	0	0	0.0	0.0	0	0	0	0	0	0	0	0	0	0	0	0	0	0	0	0	0	0	0	W	24-16
12/24	Raiders	P	0	0	0	0.0	0.0	0	0	0	0	0	0	0	0	0	0	0	0	0	0	0	0	0	0	0	W	13-10
01/01	at Ravens	P	0	0	0	0.0	0.0	0	0	0	0	0	0	0	0	0	0	0	0	0	0	0	0	0	0	0	W	16-13
01/08	Browns	P	0	0	0	0.0	0.0	0	0	0	0	0	0	0	0	0	0	0	0	1	0	1	0	0	0	0	W	28-14
2022 TO	TALS	17-0	0	0	0	0.0	0.0	0	0	0	0	0	0	0	0	0	0	0	0	4	1	3	0	0	0	0	9-8	

^{+ -} Overtime

2021 GAME-BY-GAME REGULAR-SEASON STATISTICS (STEELERS)

						T.	ACKLE	S			II.	ITERC	EPTI	ONS			0. F	JMB				ST			MIS	C		
DATE	OPPONENT	P/S	TK	S	Α	SK	YDS	TFL	YDS	QBH	NO	YDS	LG	TD	PD	FF	FR	TD	YDS	TK	S	Α	FF	FR	S	Α	W/L	SCORE
09/12	at Bills	Р	0	0	0	0.0	0.0	0	0	0	0	0	0	0	0	0	0	0	0	0	0	0	0	0	0	0	W	23-16
09/19	Raiders	P	0	0	0	0.0	0.0	0	0	0	0	0	0	0	0	0	0	0	0	0	0	0	0	0	0	0	L	17-26
09/26	Bengals	P	0	0	0	0.0	0.0	0	0	0	0	0	0	0	0	0	0	0	0	0	0	0	0	0	0	0	L	10-24
10/03	at Packers	P	0	0	0	0.0	0.0	0	0	0	0	0	0	0	0	0	0	0	0	2	1	1	0	0	0	0	L	17-27
10/10	Broncos	P	0	0	0	0.0	0.0	0	0	0	0	0	0	0	0	0	0	0	0	0	0	0	0	0	0	0	W	27-19
10/17	Seahawks	Р	0	0	0	0.0	0.0	0	0	0	0	0	0	0	0	0	0	0	0	1	0	1	0	0	0	0	W	23-20+
10/31	at Browns	P	0	0	0	0.0	0.0	0	0	0	0	0	0	0	0	0	0	0	0	2	2	0	0	0	0	0	W	15-10
11/08	Bears	P	0	0	0	0.0	0.0	0	0	0	0	0	0	0	0	0	0	0	0	0	0	0	0	0	0	0	W	29-27
11/14	Lions	P	1	1	0	0.0	0.0	0	0	0	0	0	0	0	0	0	0	0	0	0	0	0	0	0	0	0	T	16-16
11/21	at Chargers	P	0	0	0	0.0	0.0	0	0	0	0	0	0	0	0	0	0	0	0	- 1	1	0	0	0	0	0	L	37-41
11/28	at Bengals	P	0	0	0	0.0	0.0	0	0	0	0	0	0	0	0	0	0	0	0	0	0	0	0	0	0	0	L	10-41
12/05	Ravens	P	0	0	0	0.0	0.0	0	0	0	0	0	0	0	0	0	0	0	0	- 1	0	1	0	0	0	0	W	20-19
12/09	at Vikings	P	2	2	0	0.0	0.0	1	0	0	0	0	0	0	0	0	0	0	0	0	0	0	0	0	0	0	L	28-36
12/19	Titans	P	1	1	0	0.0	0.0	0	0	0	0	0	0	0	0	0	0	0	0	0	0	0	0	0	0	0	W	19-13
12/26	at Chiefs	P	0	0	0	0.0	0.0	0	0	0	0	0	0	0	0	0	0	0	0	0	0	0	0	0	0	0	L	10-36
01/03	Browns	Р	0	0	0	0.0	0.0	0	0	0	0	0	0	0	0	0	0	0	0	0	0	0	0	0	0	0	W	26-14
01/09	at Ravens	Р	2	1	1	0.0	0.0	0	0	0	0	0	0	0	0	0	0	0	0	0	0	0	0	0	0	0	W	16-13+
2021 TO	TALS	17-0	6	5	1	0.0	0.0	1	0	0	0	0	0	0	0	0	0	0	0	7	4	3	0	0	0	0	9-7-1	

^{+ -} Overtime

2020 GAME-BY-GAME REGULAR-SEASON STATISTICS (LIONS)

														• • • •	•		٠- ١		,									
						T.	ACKLI	ES			- 10	ITERC	EPTI	ONS			0. F	JMB				ST.			MIS	C		
DATE	OPPONENT	P/S	TK	S	Α	SK	YDS	TFL	YDS	QBH	NO	YDS	LG	TD	PD	FF	FR	TD	YDS	TK	S	Α	FF	FR	S	Α	W/L	SCORE
09/13	Bears	Р	0	0	0	0.0	0.0	0	0	0	0	0	0	0	0	0	0	0	0	0	0	0	0	0	0	0	L	23-27
09/20	at Packers	P	0	0	0	0.0	0.0	0	0	0	0	0	0	0	0	0	0	0	0	0	0	0	0	0	0	0	L	21-42
09/27	at Cardinals	Р	0	0	0	0.0	0.0	0	0	0	0	0	0	0	0	0	0	0	0	1	1	0	0	0	0	0	W	26-23
10/04	Saints	P	0	0	0	0.0	0.0	0	0	0	0	0	0	0	0	0	0	0	0	2	2	0	0	0	0	0	L	29-35
10/18	at Jaguars	P	0	0	0	0.0	0.0	0	0	0	0	0	0	0	0	0	0	0	0	2	0	2	0	0	0	0	W	34-16
10/25	at Falcons											ON	INAC	TIVE	LIS	Γ											W	23-22
11/01	Colts	P	0	0	0	0.0	0.0	0	0	0	0	0	0	0	0	0	0	0	0	1	1	0	0	0	0	0	L	21-41
11/08	at Vikings	P	0	0	0	0.0	0.0	0	0	0	0	0	0	0	0	0	0	0	0	1	1	0	0	0	0	0	L	20-34
11/15	Football Team	P	0	0	0	0.0	0.0	0	0	0	0	0	0	0	0	0	0	0	0	1	1	0	0	0	0	0	W	30-27
11/22	at Panthers	P	0	0	0	0.0	0.0	0	0	0	0	0	0	0	0	0	0	0	0	1	1	0	0	0	0	0	L	0-20
11/26	Texans	P	0	0	0	0.0	0.0	0	0	0	0	0	0	0	0	0	0	0	0	0	0	0	0	0	0	0	L	25-41
12/06	at Bears	P	0	0	0	0.0	0.0	0	0	0	0	0	0	0	0	0	0	0	0	1	1	0	0	0	0	0	W	34-30
12/13	Packers	P	0	0	0	0.0	0.0	0	0	0	0	0	0	0	0	0	0	0	0	0	0	0	0	0	0	0	L	24-31
12/20	at Titans	P	0	0	0	0.0	0.0	0	0	0	0	0	0	0	0	0	0	0	0	1	1	0	0	0	0	0	L	25-46
12/26	Buccaneers	Р	0	0	0	0.0	0.0	0	0	0	0	0	0	0	0	0	0	0	0	1	1	0	0	0	0	0	L	7-47
01/03	Vikings	Р	0	0	0	0.0	0.0	0	0	0	0	0	0	0	0	0	0	0	0	0	0	0	0	0	0	0	L	35-37
2020 TO	TALS	15-0	0	0	0	0.0	0.0	0	0	0	0	0	0	0	0	0	0	0	0	12	10	2	0	0	0	0	5-11	

2019 GAME-BY-GAME REGULAR-SEASON STATISTICS (LIONS)

																	(,									
						T.	ACKL	ES			- 10	ITERC	EPTI	ONS			0. Fl	JMB				ŧΤ			MIS	C		
DATE	OPPONENT	P/S	TK	S	Α	SK	YDS	TFL	YDS	QBH	NO	YDS	LG	TD	PD	FF	FR	TD	YDS	TK	S	Α	FF	FR	S	Α	W/L	SCORE
09/08	at Cardinals	Р	0	0	0	0.0	0.0	0	0	0	0	0	0	0	0	0	0	0	0	2	2	0	0	0	0	0	T	27-27+
09/15	Chargers	P	0	0	0	0.0	0.0	0	0	0	0	0	0	0	0	0	0	0	0	0	0	0	0	0	0	0	W	13-10
09/22	at Eagles	P	0	0	0	0.0	0.0	0	0	0	0	0	0	0	0	0	0	0	0	2	2	0	0	0	0	0	W	27-24
09/29	Chiefs	P	0	0	0	0.0	0.0	0	0	0	0	0	0	0	0	0	0	0	0	0	0	0	0	0	0	0	L	30-34
10/14	at Packers	P	0	0	0	0.0	0.0	0	0	0	0	0	0	0	0	0	0	0	0	1	1	0	0	0	0	0	L	22-23
10/20	Vikings	P	0	0	0	0.0	0.0	0	0	0	0	0	0	0	0	0	0	0	0	2	2	0	0	0	0	0	L	30-42
10/27	Giants	P	2	2	0	0.0	0.0	0	0	0	0	0	0	0	0	0	0	0	0	2	1	1	0	0	0	0	W	31-26
11/03	at Raiders	P	0	0	0	0.0	0.0	0	0	0	0	0	0	0	0	0	0	0	0	1	1	0	0	0	0	0	L	24-31
11/10	at Bears												INAC	TIVE													L	13-20
11/17	Cowboys	P	0	0	0	0.0	0.0	0	0	0	0	0	0	0	0	0	0	0	0	1	1	0	0	0	0	0	L	27-35
11/24	at Redskins	P	0	0	0	0.0	0.0	0	0	0	0	0	0	0	0	0	0	0	0	0	0	0	0	0	0	0	L	16-19
11/28	Bears	P	0	0	0	0.0	0.0	0	0	0	0	0	0	0	0	0	0	0	0	1	1	0	0	0	0	0	L	20-24
12/08	at Vikings	P	0	0	0	0.0	0.0	0	0	0	0	0	0	0	0	0	0	0	0	0	0	0	0	0	0	0	L	7-20
12/15	Buccaneers	Р	0	0	0	0.0	0.0	0	0	0	0	0	0	0	0	0	0	0	0	1	1	0	0	0	0	0	L	17-38
12/22	at Broncos	Р	0	0	0	0.0	0.0	0	0	0	0	0	0	0	0	0	0	0	0	1	0	1	0	0	0	0	L	17-27
12/29	Packers	S	3	3	0	0.0	0.0	0	0	0	0	0	0	0	0	0	0	0	0	1	1	0	0	0	0	0	L	20-23
2019 TO	TALS	15-1	5	5	0	0.0	0.0	0	0	0	0	0	0	0	0	0	0	0	0	15	13	2	0	0	0	0	3-12-1	

2018 GAME-BY-GAME REGULAR-SEASON STATISTICS (LIONS)

																			.,									
						T.	ACKLE	ES			II.	ITERC	EPTI	ONS			0. F	UMB				ST			MIS	C		
DATE	OPPONENT	P/S	TK	S	Α	SK	YDS	TFL	YDS	QBH	NO	YDS	LG	TD	PD	FF	FR	TD	YDS	TK	S	Α	FF	FR	S	Α	W/L	SCORE
09/10	Jets	Р	0	0	0	0.0	0.0	0	0	0	0	0	0	0	0	0	0	0	0	0	0	0	0	0	0	0	L	17-48
09/16	at 49ers	P	0	0	0	0.0	0.0	0	0	0	0	0	0	0	0	0	0	0	0	0	0	0	0	0	0	0	L	27-30
09/23	Patriots	P	0	0	0	0.0	0.0	0	0	0	0	0	0	0	0	0	0	0	0	1	1	0	0	0	0	0	W	26-10
09/30	at Cowboys	P	0	0	0	0.0	0.0	0	0	0	0	0	0	0	0	0	0	0	0	0	0	0	0	0	0	0	L	24-26
10/07	Packers	P	0	0	0	0.0	0.0	0	0	0	0	0	0	0	0	0	0	0	0	0	0	0	0	0	0	0	W	31-23
10/21	at Dolphins	P	0	0	0	0.0	0.0	0	0	0	0	0	0	0	0	0	0	0	0	1	0	1	0	0	0	0	W	32-21
10/28	Seahawks	P	0	0	0	0.0	0.0	0	0	0	0	0	0	0	0	0	0	0	0	0	0	0	0	0	0	0	L	14-28
11/04	at Vikings	P	0	0	0	0.0	0.0	0	0	0	0	0	0	0	0	0	0	0	0	1	0	1	0	0	0	0	L	9-24
11/11	at Bears	P	0	0	0	0.0	0.0	0	0	0	0	0	0	0	0	0	0	0	0	0	0	0	0	0	0	0	L	22-34
11/18	Panthers	P	0	0	0	0.0	0.0	0	0	0	0	0	0	0	0	0	0	0	0	0	0	0	0	0	0	0	W	20-19
11/22	Bears	P	0	0	0	0.0	0.0	0	0	0	0	0	0	0	0	0	0	0	0	0	0	0	0	0	0	0	L	16-23
12/02	Rams	P	0	0	0	0.0	0.0	0	0	0	0	0	0	0	0	0	0	0	0	2	2	0	0	0	0	0	L	16-30
12/09	at Cardinals	P	0	0	0	0.0	0.0	0	0	0	0	0	0	0	0	0	0	0	0	0	0	0	0	0	0	0	W	17-3
12/16	at Bills	P	0	0	0	0.0	0.0	0	0	0	0	0	0	0	0	0	0	0	0	0	0	0	0	0	0	0	L	13-14
12/23	Vikings	P	0	0	0	0.0	0.0	0	0	0	0	0	0	0	0	0	0	0	0	0	0	0	0	0	0	0	L	9-27
12/30	at Packers	Р	0	0	0	0.0	0.0	0	0	0	0	0	0	0	0	0	0	0	0	2	2	0	0	0	0	0	W	31-0
2018 TO	TALS	16-0	0	0	0	0.0	0.0	0	0	0	0	0	0	0	0	0	0	0	0	7	5	2	0	0	0	0	6-10	

2017 GAME-BY-GAME REGULAR-SEASON STATISTICS (LIONS)

						T/	CKLE	S			II.	ITERC	EPTIC	ONS			0. F	UMB				ST			MIS	C		
DATE	OPPONENT	P/S	TK	S	Α	SK	YDS	TFL	YDS	QBH	NO	YDS	LG	TD	PD	FF	FR	TD	YDS	TK	S	Α	FF	FR	S	Α	W/L	SCORE
09/10	Cardinals	P	2	2	0	0.0	0.0	1	4	0	1	35	35	1	2	0	0	0	0	1	1	0	0	0	0	0	W	35-23
09/18	at Giants	P	4	3	1	0.0	0.0	0	0	0	0	0	0	0	1	0	0	0	0	0	0	0	0	0	0	0	W	24-10
09/24	Falcons	S	8	7	1	0.0	0.0	0	0	0	0	0	0	0	0	0	0	0	0	1	1	0	0	0	0	0	L	26-30
10/01	at Vikings	S	3	3	0	0.0	0.0	0	0	0	0	0	0	0	2	0	0	0	0	0	0	0	0	0	0	0	W	14-7
10/08	Panthers	S	2	1	1	0.0	0.0	0	0	0	0	0	0	0	0	0	0	0	0	0	0	0	0	0	0	0	L	24-27
10/15	at Saints	Р	2	1	1	0.0	0.0	0	0	0	0	0	0	0	0	1	0	0	0	0	0	0	0	0	0	0	L	38-52
10/29	Steelers	Р	2	2	0	0.0	0.0	0	0	0	0	0	0	0	0	0	0	0	0	0	0	0	0	0	0	0	L	15-20
11/06	at Packers	Р	1	1	0	0.0	0.0	0	0	0	0	0	0	0	0	0	0	0	0	1	1	0	0	0	0	0	W	30-17
11/12	Browns	Р	1	1	0	0.0	0.0	0	0	0	0	0	0	0	0	0	0	0	0	0	0	0	0	0	0	0	W	38-24
11/19	at Bears	Р	1	1	0	0.0	0.0	0	0	0	0	0	0	0	0	0	0	0	0	0	0	0	0	0	0	0	W	27-24
11/23	Vikings	Р	2	2	0	0.0	0.0	0	0	1	0	0	0	0	0	0	0	0	0	1	1	0	0	0	0	0	L	23-30
12/03	at Ravens	Р	3	1	2	0.0	0.0	0	0	0	0	0	0	0	0	0	0	0	0	0	0	0	0	0	0	0	L	20-44
12/10	at Buccaneers	Р	0	0	0	0.0	0.0	0	0	0	0	0	0	0	0	0	0	0	0	1	1	0	0	0	0	0	W	24-21
12/16	Bears	Р	0	0	0	0.0	0.0	0	0	0	0	0	0	0	0	0	0	0	0	0	0	0	0	0	0	0	W	20-10
12/24	at Bengals	Р	0	0	0	0.0	0.0	0	0	0	0	0	0	0	0	0	0	0	0	0	0	0	0	0	0	0	L	17-26
12/31	Packers	P	0	0	0	0.0	0.0	0	0	0	0	0	0	0	0	0	0	0	0	2	2	0	0	0	0	0	W	35-11
2017 TO	TALS	16-3	31	25	6	0.0	0.0	1	4	1	1	35	35T	1	5	1	0	0	0	7	7	0	0	0	0	0	9-7	

2016 GAME-BY-GAME REGULAR-SEASON STATISTICS (LIONS)

						T/	ACKLE	S			- IN	ITERC	EPTI	ONS			0. F	UMB				ST			MISC	;		
DATE	OPPONENT	P/S	TK	S	Α	SK	YDS	TFL	YDS	QBH	NO	YDS	LG	TD	PD	FF	FR	TD	YDS	TK	S	Α	FF	FR	S	Α	W/L	SCORE
09/11	at Colts	P	0	0	0	0.0	0.0	0	0	0	0	0	0	0	0	0	0	0	0	0	0	0	0	0	0	0	W	39-35
09/18	Titans	P	0	0	0	0.0	0.0	0	0	0	0	0	0	0	0	0	0	0	0	0	0	0	0	0	0	0	L	15-16
09/25	at Packers	P	0	0	0	0.0	0.0	0	0	0	0	0	0	0	0	0	0	0	0	0	0	0	0	0	0	0	L	27-34
10/02	at Bears	P	1	1	0	0.0	0.0	0	0	0	0	0	0	0	0	0	0	0	0	0	0	0	0	0	0	0	L	14-17
10/09	Eagles	P	0	0	0	0.0	0.0	0	0	0	0	0	0	0	0	0	0	0	0	0	0	0	0	0	0	0	W	24-23
10/16	Rams	P	0	0	0	0.0	0.0	0	0	0	0	0	0	0	0	0	0	0	0	0	0	0	0	0	0	0	W	31-28
10/23	Redskins	P	1	0	1	0.0	0.0	0	0	0	0	0	0	0	0	0	0	0	0	0	0	0	0	0	0	0	W	20-17
10/30	at Texans	P	2	1	1	0.0	0.0	0	0	0	0	0	0	0	0	0	0	0	0	2	2	0	0	0	0	0	L	13-20
11/06	at Vikings	P	0	0	0	0.0	0.0	0	0	0	0	0	0	0	0	0	0	0	0	2	2	0	0	0	0	0	W	22-16+
11/20	Jaguars	P	5	4	1	0.0	0.0	0	0	0	0	0	0	0	0	0	0	0	0	0	0	0	0	0	0	0	W	26-19
11/24	Vikings	P	4	4	0	0.0	0.0	0	0	0	0	0	0	0	0	0	0	0	0	- 1	1	0	0	0	0	0	W	16-13
12/04	at Saints	P	2	2	0	0.0	0.0	0	0	0	1	7	7	0	1	0	0	0	0	- 1	1	0	0	0	0	0	W	28-13
12/11	Bears	P	0	0	0	0.0	0.0	0	0	0	0	0	0	0	0	0	0	0	0	0	0	0	0	0	0	0	W	20-17
12/18	at Giants	P	1	0	1	0.0	0.0	0	0	0	0	0	0	0	0	0	0	0	0	1	1	0	0	0	0	0	L	6-17
12/26	at Cowboys	P	0	0	0	0.0	0.0	0	0	0	0	0	0	0	0	0	0	0	0	1	1	0	0	0	0	0	L	21-42
01/01	Packers	P	4	3	1	0.0	0.0	0	0	0	0	0	0	0	0	0	0	0	0	0	0	0	0	0	0	0	L	24-31
2016 TO	TALS	16-0	20	15	5	0.0	0.0	0	0	0	1	7	7	0	1	0	0	0	0	8	8	0	0	0	0	0	9-7	

^{+ -} Overtime



LONG SNAPPER

CHRISTIAN KUNTZ

BIRTHPLACE Pittsburgh, PA HOW ACQUIRED: FA '20 NFL EXPERIENCE: 3rd year

PRO CAREER

HEIGHT: 6-1

WEIGHT: 228

BORN: April 13, 1994

COLLEGE: Duquesne

- Has played in 34 regular-season games, all for the Steelers
- Made his NFL debut in Week 1 of 2021 (at Buffalo)

2022 (STEELERS)

+ Played in all 17 regular-season games

2021 (STEELERS)

+ Played in all 17 regular-season games

TRANSACTIONS

- Signed a contract extension with Pittsburgh on Feb. 22, 2023
- Signed a reserve/future contract with Pittsburgh on Jan. 19, 2022
- Signed a reserve/future contract with Pittsburgh on Jan. 14, 2021
- Signed to the Steelers practice squad on Dec. 29, 2020
- Waived by the Steelers on Dec. 23, 2020
- Signed to the Pittsburgh practice squad on Nov. 24, 2020
- Waived by the Steelers on Aug. 2, 2020
- Signed with Pittsburgh as a free agent on March 30, 2020
- Played for the XFL's Dallas Renegades in the spring of 2020 Waived by the Steelers on Aug. 31, 2019
- Signed by Pittsburgh on Aug. 15, 2019
- Waived by Jacksonville on June 13, 2019
- Signed to the Jaguars practice squad on Dec. 17, 2018
- Waived by Denver on June 14, 2018
- Signed by the Broncos on March 21, 2018
- Released by New England on Aug. 29, 2017
- Signed with the Patriots as an undrafted free agent on Aug. 28, 2017

COLLEGE

- Played in 45 games for Duquesne (2012-16)
- Northeast Conference career sacks leader with 30.5
- His 71.5 career TFLs rank fourth on the NCAA all-time FCS list
- Two-time NEC Defensive Player of the Year
- First Duquesne player to earn All-American honors three times (STATS FCS third team as a sophomore and first team as a junior & senior)
- Named Second Team Associated Press All-American in 2015 and 2016
- Team captain in 2016
- Started all 11 games at outside linebacker as a redshirt senior
- Led the NEC in sacks (11.5) and tackles for loss (24.0) in helping the Dukes to a share of the conference title
- Suffered an injury that led to redshirting his junior year

PERSONAL

- Played football and basketball at Chartiers Valley High School
- Graduated with a degree from Duquesne in supply chain management

REGULAR SEASON COMPARISON: DEFENSIVE - INDIANAPOLIS COLTS

			1	TACKLES									MISC	
DATE OPP	W/L	GP/GS	TOT	SOLO	ASST	SACK	YDS.	INT	TFL	PD	QBH	TD	FF	FR
11/28/22 PIT @ IND	W	Р	0	0	0	0.0	0.0	0	0	0	0	0	0	0
TOTALS	1/0	1/0	0	0	0	0.0	0.0	0	0	0	0	0	0	0

			CHRISTIAN KUNTZ'S NFL REGULAR SEASON STATISTICS
DATE	TEAM	GP	
2021	Steelers	17	
2022	Steelers	17	
2023	Steelers	13	
NFL TO	TALS	47	

			CHRISTIAN KUNTZ'S NFL POSTSEASON STATISTICS
DATE	TEAM	GP	
2021	Steelers	1	
NFL TO	TALS	1	

			(HRI	STI	AN	KUNT	Z'S NI	FL RE	GULA	R SEA	SON	DEFEN	ISIV	E ST	ATIST	ICS										
							T/	ACKLE	S				NTERC	EPT	IONS			0. F	UMB				ST			MIS	SC
DATE	TEAM	GP	GS	TK	S	Α	TFL	YDS	SK	YDS	QBH	NO	YDS	LG	TD	PD	FF	FR	TD	YDS	TK	S	Α	FF	FR	S	Α
2021	Steelers	17	0	0	0	0	0	0	0.0	0.0	0	0	0	0	0	0	0	0	0	0	2	2	0	0	0	0	0
2022	Steelers	17	0	0	0	0	0	0	0.0	0.0	0	0	0	0	0	0	0	0	0	0	1	1	0	0	0	0	0
2023	Steelers	13	0	0	0	0	0	0	0.0	0.0	0	0	0	0	0	0	0	0	0	0	4	2	2	0	0	0	0
NFL TO	TALS	47	0	0	0	0	0	0	0.0	0.0	0	0	0	0	0	0	0	0	0	0	7	5	2	0	0	0	0

				CH	RIS	TIA	N KU	NTZ'S	NFL	POST:	SEASO	N DE	FENS	IVE S	TATI	STIC	S										
							T/	ACKLE	S				NTERO	EPTI	ONS			0. F	UMB				ST			MI	SC
DATE	TEAM	GP	GS	TK	S	Α	TFL	YDS	SK	YDS	QBH	NO	YDS	LG	TD	PD	FF	FR	TD	YDS	TK	S	Α	FF	FR	S	Α
2021	Steelers	1	0	0	0	0	0	0	0.0	0.0	0	0	0	0	0	0	0	0	0	0	0	0	0	0	0	0	0
NFL TO	TALS	1	0	0	0	0	0	0	0.0	0.0	0	0	0	0	0	0	0	0	0	0	0	0	0	0	0	0	0

SINGLE-GAME HIGHS: DEFENSIVE

Special Teams Tackles 2 vs. San Francisco 49ers, Sep 10, 2023 1 vs. Jacksonville Jaguars, Oct 29, 2023

...4 more at 1.

2023 GAME-BY-GAME REGULAR-SEASON STATISTICS (STEELERS)

DATE	OPPONENT	
09/10	49ers	Р
09/18	Browns	P
09/24	at Raiders	P
10/01	at Texans	P
10/01	Ravens	P
10/22	at Rams	P
10/29	Jaguars	P
11/02	Titans	P
11/12	Packers	P
11/19	at Browns	P
11/26	at Bengals	P
12/03	Cardinals	Р
12/07	Patriots	Р
2023 TO	TALS	13

2023 GAME-BY-GAME REGULAR-SEASON STATISTICS (STEFLERS)

																	,		,									
						T.	ACKLI	ES			- 1	ITERC	EPTI	ONS			0. Fl	JMB				ST			MIS	:		
DATE	OPPONENT	P/S	TK	S	Α	SK	YDS	TFL	YDS	QBH	NO	YDS	LG	TD	PD	FF	FR	TD	YDS	TK	S	Α	FF	FR	S	Α	W/L	SCORE
09/10	49ers	P	0	0	0	0.0	0.0	0	0	0	0	0	0	0	0	0	0	0	0	2	2	0	0	0	0	0	L	7-30
09/18	Browns	P	0	0	0	0.0	0.0	0	0	0	0	0	0	0	0	0	0	0	0	0	0	0	0	0	0	0	W	26-22
09/24	at Raiders	P	0	0	0	0.0	0.0	0	0	0	0	0	0	0	0	0	0	0	0	0	0	0	0	0	0	0	W	23-18
10/01	at Texans	P	0	0	0	0.0	0.0	0	0	0	0	0	0	0	0	0	0	0	0	0	0	0	0	0	0	0	L	6-30
10/08	Ravens	P	0	0	0	0.0	0.0	0	0	0	0	0	0	0	0	0	0	0	0	1	0	1	0	0	0	0	W	17-10
10/22	at Rams	P	0	0	0	0.0	0.0	0	0	0	0	0	0	0	0	0	0	0	0	0	0	0	0	0	0	0	W	24-17
10/29	Jaguars	P	0	0	0	0.0	0.0	0	0	0	0	0	0	0	0	0	0	0	0	1	0	1	0	0	0	0	L	10-20
11/02	Titans	P	0	0	0	0.0	0.0	0	0	0	0	0	0	0	0	0	0	0	0	0	0	0	0	0	0	0	W	20-16
11/12	Packers	P	0	0	0	0.0	0.0	0	0	0	0	0	0	0	0	0	0	0	0	0	0	0	0	0	0	0	W	23-19
11/19	at Browns	P	0	0	0	0.0	0.0	0	0	0	0	0	0	0	0	0	0	0	0	0	0	0	0	0	0	0	L	10-13
11/26	at Bengals	P	0	0	0	0.0	0.0	0	0	0	0	0	0	0	0	0	0	0	0	0	0	0	0	0	0	0	W	16-10
12/03	Cardinals	P	0	0	0	0.0	0.0	0	0	0	0	0	0	0	0	0	0	0	0	0	0	0	0	0	0	0	L	10-24
12/07	Patriots	P	0	0	0	0.0	0.0	0	0	0	0	0	0	0	0	0	0	0	0	0	0	0	0	0	0	0	L	18-21
2023 TO	TALS	13-0	0	0	0	0.0	0.0	0	0	0	0	0	0	0	0	0	0	0	0	4	2	2	0	0	0	0	7-6	

2022 GAME-BY-GAME REGULAR-SEASON STATISTICS (STEELERS)

																	,		,									
						T.	ACKLI	ES			- II	ITERC	EPTI	ONS			0. F	UMB				ST			MIS			
DATE	OPPONENT	P/S	TK	S	Α	SK	YDS	TFL	YDS	QBH	NO	YDS	LG	TD	PD	FF	FR	TD	YDS	TK	S	Α	FF	FR	S	Α	W/L	SCORE
09/11	at Bengals	Р	0	0	0	0.0	0.0	0	0	0	0	0	0	0	0	0	0	0	0	0	0	0	0	0	0	0	W	23-20+
09/18	Patriots	P	0	0	0	0.0	0.0	0	0	0	0	0	0	0	0	0	0	0	0	0	0	0	0	0	0	0	L	14-17
09/22	at Browns	P	0	0	0	0.0	0.0	0	0	0	0	0	0	0	0	0	0	0	0	0	0	0	0	0	0	0	L	17-29
10/02	Jets	P	0	0	0	0.0	0.0	0	0	0	0	0	0	0	0	0	0	0	0	0	0	0	0	0	0	0	L	20-24
10/09	at Bills	P	0	0	0	0.0	0.0	0	0	0	0	0	0	0	0	0	0	0	0	0	0	0	0	0	0	0	L	3-38
10/16	Buccaneers	P	0	0	0	0.0	0.0	0	0	0	0	0	0	0	0	0	0	0	0	0	0	0	0	0	0	0	W	20-18
10/23	at Dolphins	P	0	0	0	0.0	0.0	0	0	0	0	0	0	0	0	0	0	0	0	0	0	0	0	0	0	0	L	10-16
10/30	at Eagles	P	0	0	0	0.0	0.0	0	0	0	0	0	0	0	0	0	0	0	0	0	0	0	0	0	0	0	L	13-35
11/13	Saints	P	0	0	0	0.0	0.0	0	0	0	0	0	0	0	0	0	0	0	0	0	0	0	0	0	0	0	W	20-10
11/20	Bengals	P	0	0	0	0.0	0.0	0	0	0	0	0	0	0	0	0	0	0	0	0	0	0	0	0	0	0	L	30-37
11/28	at Colts	P	0	0	0	0.0	0.0	0	0	0	0	0	0	0	0	0	0	0	0	0	0	0	0	0	0	0	W	24-17
12/04	at Falcons	P	0	0	0	0.0	0.0	0	0	0	0	0	0	0	0	0	0	0	0	0	0	0	0	0	0	0	W	19-16
12/11	Ravens	P	0	0	0	0.0	0.0	0	0	0	0	0	0	0	0	0	0	0	0	0	0	0	0	0	0	0	L	14-16
12/18	at Panthers	P	0	0	0	0.0	0.0	0	0	0	0	0	0	0	0	0	0	0	0	0	0	0	0	0	0	0	W	24-16
12/24	Raiders	P	0	0	0	0.0	0.0	0	0	0	0	0	0	0	0	0	0	0	0	1	1	0	0	0	0	0	W	13-10
01/01	at Ravens	P	0	0	0	0.0	0.0	0	0	0	0	0	0	0	0	0	0	0	0	0	0	0	0	0	0	0	W	16-13
01/08	Browns	Р	0	0	0	0.0	0.0	0	0	0	0	0	0	0	0	0	0	0	0	0	0	0	0	0	0	0	W	28-14
2022 TO	TALS	17-0	0	0	0	0.0	0.0	0	0	0	0	0	0	0	0	0	0	0	0	1	1	0	0	0	0	0	9-8	

^{+ -} Overtime

2021 GAME-BY-GAME REGULAR-SEASON STATISTICS (STEELERS)

																	,		,									
						T.	ACKLE	ES			ll ll	ITERC	EPTI	ONS			0. F	UMB				ST			MIS	;		
DATE	OPPONENT	P/S	TK	S	Α	SK	YDS	TFL	YDS	QBH	NO	YDS	LG	TD	PD	FF	FR	TD	YDS	TK	S	Α	FF	FR	S	Α	W/L	SCORE
09/12	at Bills	Р	0	0	0	0.0	0.0	0	0	0	0	0	0	0	0	0	0	0	0	0	0	0	0	0	0	0	W	23-16
09/19	Raiders	P	0	0	0	0.0	0.0	0	0	0	0	0	0	0	0	0	0	0	0	0	0	0	0	0	0	0	L	17-26
09/26	Bengals	Р	0	0	0	0.0	0.0	0	0	0	0	0	0	0	0	0	0	0	0	0	0	0	0	0	0	0	L	10-24
10/03	at Packers	P	0	0	0	0.0	0.0	0	0	0	0	0	0	0	0	0	0	0	0	1	1	0	0	0	0	0	L	17-27
10/10	Broncos	P	0	0	0	0.0	0.0	0	0	0	0	0	0	0	0	0	0	0	0	1	1	0	0	0	0	0	W	27-19
10/17	Seahawks	P	0	0	0	0.0	0.0	0	0	0	0	0	0	0	0	0	0	0	0	0	0	0	0	0	0	0	W	23-20+
10/31	at Browns	P	0	0	0	0.0	0.0	0	0	0	0	0	0	0	0	0	0	0	0	0	0	0	0	0	0	0	W	15-10
11/08	Bears	P	0	0	0	0.0	0.0	0	0	0	0	0	0	0	0	0	0	0	0	0	0	0	0	0	0	0	W	29-27
11/14	Lions	P	0	0	0	0.0	0.0	0	0	0	0	0	0	0	0	0	0	0	0	0	0	0	0	0	0	0	T	16-16
11/21	at Chargers	P	0	0	0	0.0	0.0	0	0	0	0	0	0	0	0	0	0	0	0	0	0	0	0	0	0	0	L	37-41
11/28	at Bengals	P	0	0	0	0.0	0.0	0	0	0	0	0	0	0	0	0	0	0	0	0	0	0	0	0	0	0	L	10-41
12/05	Ravens	P	0	0	0	0.0	0.0	0	0	0	0	0	0	0	0	0	0	0	0	0	0	0	0	0	0	0	W	20-19
12/09	at Vikings	P	0	0	0	0.0	0.0	0	0	0	0	0	0	0	0	0	0	0	0	0	0	0	0	0	0	0	L	28-36
12/19	Titans	P	0	0	0	0.0	0.0	0	0	0	0	0	0	0	0	0	0	0	0	0	0	0	0	0	0	0	W	19-13
12/26	at Chiefs	P	0	0	0	0.0	0.0	0	0	0	0	0	0	0	0	0	0	0	0	0	0	0	0	0	0	0	L	10-36
01/03	Browns	P	0	0	0	0.0	0.0	0	0	0	0	0	0	0	0	0	0	0	0	0	0	0	0	0	0	0	W	26-14
01/09	at Ravens	P	0	0	0	0.0	0.0	0	0	0	0	0	0	0	0	0	0	0	0	0	0	0	0	0	0	0	W	16-13+
2021 TO	TALS	17-0	0	0	0	0.0	0.0	0	0	0	0	0	0	0	0	0	0	0	0	2	2	0	0	0	0	0	9-7-1	

^{+ -} Overtime

2021 GAME-BY-GAME POSTSEASON STATISTICS (STEELERS)

						T.	ACKLE	S			ll ll	ITERC	EPTI	ONS			0. F	UMB				ST			MIS	C		
DATE	OPPONENT	P/S	TK	S	Α	SK	YDS	TFL	YDS	QBH	NO	YDS	LG	TD	PD	FF	FR	TD	YDS	TK	S	Α	FF	FR	S	Α	W/L	SCORE
01/16	at Chiefs	Р	0	0	0	0.0	0.0	0	0	0	0	0	0	0	0	0	0	0	0	0	0	0	0	0	0	0	L	21-42
2021 TO	PIATO	1-0	n	n	n	0.0	0.0	n	n	n	n	n	n	Λ	n	n	n	Λ	n	n	n	n	n	n	n	n	0-1	



WEIGHT: 290 BORN: July 1, 2000

HEIGHT: 6-4

COLLEGE: Texas A&M

BIRTHPLACE San Antonio TX HOW ACQUIRED: D3'22 NFL EXPERIENCE: 2nd year

DEFENSIVE END **DEMARVIN LEAL**

PRO CAREER

- Has played in 11 games (two starts)
- Made NFL debut in Week 1 of 2022 (at Cincinnati)
- Made NFL starting debut in Week 5 of 2022 (at Buffalo)

2022 (STEELERS)

- Registered 14 tackles (eight solo), three passes defensed and one tackle for loss
- Had a season-high four tackles along with one tackle for loss in Week 4 vs. New York Jets
- Blocked a field goal in Week 5 at Buffalo
- Missed Weeks 6 through 12 after being placed on the Reserve/Injured List

- Signed a four-year contract with Pittsburgh on May 20, 2022
- Drafted by the Steelers in the third round (84th overall) of the 2022 NFL Draft

COLLEGE

- Played in 35 games at Texas A&M
- Tallied 133 tackles (59 solo), 25.0 tackles for loss, 13.0 sacks, one interception, six passes defensed, two forced fumbles and one fumble
- Recorded a season-high seven tackles at Ole Miss
- Recorded a season-high two sacks vs Mississippi St.
- Started 12 games (2021)
- Finished the season tied for fifth in the SEC with 8.5 sacks and tied for ninth with 12.5 tackles for loss, leading the Aggies in both categories Started all 10 games (2020)
- Led the defense in hurries with eight and ranked fifth in tackles with 37
- Played in all 13 games, making seven starts (2019)
- Was second on the team with five QB hurries
- 2021 Ted Hendricks Award Finalist
- 2021 AP All-America First Team
- 2021 Sporting News All-America First Team
- 2021 AP and Coaches' All-SEC First Team
- 2021 FWAA All-America Second Team 2021 Walter Camp All-America Second Team
- 2021 The Athletic All-America Second Team

PERSONAL

- Was coached by Sean McAuliffe at Judson High School
- Was an Army All-American
- Named to Dave Campbell's Texas Football Tops in Texas First Team
- As a junior, was named to AP All-State Second Team
- Tallied 83 tackles, 16 tackles for loss, 13 quarterback hits, six sacks, six pass breakups, four forced fumbles, two fumble recoveries and a blocked punt in 2018
- Hometown: San Antonio, Texas

DEMARVIN LEAL'S NFL REGULAR SEASON DEFENSIVE STATISTICS TEAM 0 2022 Steelers 11 0 0.0 0.0 0 0 0 0 0 2023 Steelers NFL TOTALS 22

SINGLE-GAME HIGHS: DEFENSIVE

Tackles For Loss

Total Tackles 4 vs. New York Jets, Oct 02, 2022

3 vs. Cleveland Browns, Sep 18, 2023

2 more at 3

2 at Houston Texans, Oct 01, 2023

2 at Las Vegas Raiders, Sep 24, 2023

...4 more at 2.

Passes Defensed 2 at Buffalo Bills, Oct 09, 2022

1 vs. New England Patriots, Sep 18, 2022 1 vs. San Francisco 49ers, Sep 10, 2023

1 vs. New York Jets, Oct 02, 2022

Solo Tackles

2023 GAME-BY-GAME REGULAR-SEASON STATISTICS (STEELERS)

																			.,									
						T/	ACKLE	S			II.	ITERC	EPTI	ONS			0. F	UMB				ST			MIS	C		
DATE	OPPONENT	P/S	TK	S	Α	SK	YDS	TFL	YDS	QBH	NO	YDS	LG	TD	PD	FF	FR	TD	YDS	TK	S	Α	FF	FR	S	Α	W/L	SCORE
09/10	49ers	Р	3	2	1	0.0	0.0	1	0	1	0	0	0	0	0	0	0	0	0	0	0	0	0	0	0	0	L	7-30
09/18	Browns	S	3	2	1	1.0	2.0	1	2	1	0	0	0	0	0	0	0	0	0	0	0	0	0	0	0	0	W	26-22
09/24	at Raiders	S	2	2	0	0.0	0.0	0	0	0	0	0	0	0	0	0	0	0	0	0	0	0	0	0	0	0	W	23-18
10/01	at Texans	S	2	2	0	0.0	0.0	0	0	0	0	0	0	0	1	0	0	0	0	0	0	0	0	0	0	0	L	6-30
10/08	Ravens											N IN	NACT	IVE L	IST												W	17-10
10/22	at Rams	P	2	0	2	0.0	0.0	0	0	0	0	0	0	0	0	0	0	0	0	0	0	0	0	0	0	0	W	24-17
10/29	Jaguars	S	1	1	0	0.0	0.0	0	0	0	0	0	0	0	0	0	0	0	0	0	0	0	0	0	0	0	L	10-20
11/02	Titans	P	2	1	1	0.0	0.0	0	0	0	0	0	0	0	0	0	0	0	0	0	0	0	0	0	0	0	W	20-16
11/12	Packers	P	0	0	0	0.0	0.0	0	0	0	0	0	0	0	0	0	0	0	0	0	0	0	0	0	0	0	W	23-19
11/19	at Browns	P	0	0	0	0.0	0.0	0	0	0	0	0	0	0	0	0	0	0	0	0	0	0	0	0	0	0	L	10-13
11/26	at Bengals	P	0	0	0	0.0	0.0	0	0	0	0	0	0	0	0	0	0	0	0	0	0	0	0	0	0	0	W	16-10
12/03	Cardinals	P	0	0	0	0.0	0.0	0	0	0	0	0	0	0	0	0	0	0	0	0	0	0	0	0	0	0	L	10-24
12/07	Patriots											- 1	NAC'	ΓΙΥΕ													L	18-21
2023 TO	TALS	11-4	15	10	5	1.0	2.0	2	2	2	0	0	0	0	1	0	0	0	0	0	0	0	0	0	0	0	7-6	

2022 GAME-BY-GAME REGULAR-SEASON STATISTICS (STEELERS)

							_ 0,111		u u i i		uon	02					10.		,									
						T.	ACKLE	S			- 11	ITERC	EPTI	ONS		- 1	0. FI	JMB				ST			MIS	C		
DATE	OPPONENT	P/S	TK	S	Α	SK	YDS	TFL	YDS	QBH	NO	YDS	LG	TD	PD	FF	FR	TD	YDS	TK	S	Α	FF	FR	S	Α	W/L	SCORE
09/11	at Bengals	Р	1	0	1	0.0	0.0	0	0	0	0	0	0	0	0	0	0	0	0	0	0	0	0	0	0	0	W	23-20+
09/18	Patriots	P	2	1	1	0.0	0.0	0	0	0	0	0	0	0	1	0	0	0	0	0	0	0	0	0	0	0	L	14-17
09/22	at Browns	P	1	1	0	0.0	0.0	0	0	0	0	0	0	0	0	0	0	0	0	0	0	0	0	0	0	0	L	17-29
10/02	Jets	P	4	2	2	0.0	0.0	1	0	0	0	0	0	0	0	0	0	0	0	0	0	0	0	0	0	0	L	20-24
10/09	at Bills	S	1	1	0	0.0	0.0	0	0	0	0	0	0	0	2	0	0	0	0	0	0	0	0	0	0	0	L	3-38
10/16	Buccaneers											INJU	IRED	RESE	RVE												W	20-18
10/23	at Dolphins											INJU	IRED	RESE	RVE												L	10-16
10/30	at Eagles											INJU	IRED	RESE	RVE												L	13-35
11/13	Saints											INJU	IRED	RESE	RVE												W	20-10
11/20	Bengals											INJU	IRED	RESE	RVE												L	30-37
11/28	at Colts											INJU	IRED	RESE	RVE												W	24-17
12/04	at Falcons	P	0	0	0	0.0	0.0	0	0	0	0	0	0	0	0	0	0	0	0	0	0	0	0	0	0	0	W	19-16
12/11	Ravens	P	0	0	0	0.0	0.0	0	0	0	0	0	0	0	0	0	0	0	0	0	0	0	0	0	0	0	L	14-16
12/18	at Panthers	P	0	0	0	0.0	0.0	0	0	0	0	0	0	0	0	0	0	0	0	0	0	0	0	0	0	0	W	24-16
12/24	Raiders	P	0	0	0	0.0	0.0	0	0	0	0	0	0	0	0	0	0	0	0	0	0	0	0	0	0	0	W	13-10
01/01	at Ravens	S	3	2	1	0.0	0.0	0	0	0	0	0	0	0	0	0	0	0	0	0	0	0	0	0	0	0	W	16-13
01/08	Browns	P	2	1	1	0.0	0.0	0	0	0	0	0	0	0	0	0	0	0	0	0	0	0	0	0	0	0	W	28-14
2022 TO	TALS	11-2	14	8	6	0.0	0.0	1	0	0	0	0	0	0	3	0	0	0	0	0	0	0	0	0	0	0	9-8	

^{+ -} Overtime



HEIGHT: 6-7 WEIGHT: 293 **BORN:** October 10, 1997

COLLEGE: Wisconsin

BIRTHPLACE Howard KS HOW ACQUIRED: D5 '21 NFL EXPERIENCE: 3rd year

DEFENSIVE TACKLE ISAIAHH LOUDERMILK

PRO CAREER

- Has played in 26 career games (five starts)
- Has registered 30 tackles (20 solo), 1.0 sack, three passes defensed and one tackle for loss
- Made NFL debut in Week 2 of 2021 (vs. Las Vegas)
- Made NFL starting debut in Week 16 of 2021 (at Kansas City)

2022 (STEELERS)

- Played in 11 games (three starts)
- Recorded seven tackles (four solo)
- Blocked a field goal in Week 12 at Indianapolis
- Had his first tackle for loss in Week 15 at Carolina

2021 (STEELERS)

- Played in 15 games (two starts)
- Recorded 23 tackles (16 solo), three passes defensed and 1.0 sack
- Registered his first NFL sack taking down Baker Mayfield in Week 8 at Cleveland
- Registered a career-high six tackles at Kansas City in Week 15

TRANSACTIONS

- Signed a four-year contract with Pittsburgh on May 15, 2021
- Drafted by the Steelers in the fifth round (156th overall) in the 2021 NFL Draft

- Played in 40 games (26 starts) at defensive end for Wisconsin (2016-20)
- Recorded 63 tackles, 11.5 tackles for loss, 7.5 sacks, two forced fumbles and nine pass breakups
- Graduated in December 2019 with bachelor's degree in personal finance
- Named All-Big Ten third team (media) and All-Big Ten honorable mention (coaches) in 2020
- Selected to participate in the 2021 East-West Shrine Bowl
- Played in all six games (six starts) at defensive end in 2020; recorded 13 tackles, nine solo stops, 2.5 tackles for loss and 2.0 sacks
- Started 14 games at defensive end in 2019; recorded 24 tackles, including 5.0 tackles for loss and 3.0 sacks, forced two fumbles and batted down five passes
- Set a career high with five tackles vs. Ohio State in 2019 Big Ten Football Championship Game, also recording 1.0 sack and forcing a fumble

- Three-star prospect by 247 Sports, ESPN and Rivals
- First-team all-state in 8-man football by Kansas Football Coaches Association and Wichita Eagle as a senior; recorded 97 tackles, 2.0 sacks and two interceptions along with five TD receptions
- Helped 10-1 West Elk earn its first-ever playoff win as a senior
- First-team All-South Central Border League as a sophomore, junior and senior Three-time all-district and all-area selection
- Finished career with 267 tackles, 22.0 sacks and three interceptions on defense and registered eight TD receptions on offense
- Two-year team MVP
- First-team all-state in basketball by Kansas Basketball Coaches Association as a junior, averaging 19.2 points, 14.7 rebounds and 5.5 blocks per game
- Three-time All-SCBL in basketball
- Also competed in baseball and track and field, winning conference title in shot put as a junior
- Parents are Stacy Howell and Carteze Loudermilk
- Father played basketball at Independence Community College and Creighton.

REGULAR SEASON COMPARISON: DEFENSIVE - INDIANAPOLIS COLTS

			- 1	TACKLES									MISC	
DATE OPP	W/L	GP/GS	TOT	SOLO	ASST	SACK	YDS.	INT	TFL	PD	QBH	TD	FF	FR
11/28/22 PIT @ IND	W	Р	0	0	0	0.0	0.0	0	0	0	0	0	0	0
TOTALS	1/0	1/0	0	0	0	0.0	0.0	0	0	0	0	0	0	0

1.0 at Cleveland Browns, Oct 31, 2021

			ISA	IAHI	H LO	UDE	RMIL	K'S N	FL R	EGULA	AR SE/	SON	DEFE	NSI	VE S	TATIS	STIC	6									
							TA	CKLES				ll ll	NTERC	EPTI	ONS			O. Fl	JMB				ST			MIS	SC
DATE	TEAM	GP	GS	TK	S	Α	TFL	YDS	SK	YDS	QBH	NO	YDS	LG	TD	PD	FF	FR	TD	YDS	TK	S	Α	FF	FR	S	Α
2021	Steelers	15	2	23	16	7	0	0	1.0	0.0	0	0	0	0	0	3	0	0	0	0	0	0	0	0	0	0	0
2022	Steelers	11	3	7	4	3	1	1	0.0	0.0	0	0	0	0	0	0	0	0	0	0	0	0	0	0	0	0	0
2023	Steelers	13	0	14	6	8	0	0	0.0	0.0	0	0	0	0	0	2	0	0	0	0	0	0	0	0	0	0	0
NFL TO	TALS	39	5	44	26	18	1	1	1.0	0.0	0	0	0	0	0	5	0	0	0	0	0	0	0	0	0	0	0

				SAIA	\HH	LO	UDEF	RMILK	'S NI	L PO	STSEA	SON	DEFE	ISIVI	E ST/	ATIST	ICS										
							T/	ACKLE	S				NTERO	EPTI	ONS			0. F	UMB				ST			MI	SC
DATE	TEAM	GP	GS	TK	S	Α	TFL	YDS	SK	YDS	QBH	NO	YDS	LG	TD	PD	FF	FR	TD	YDS	TK	S	Α	FF	FR	S	Α
2021	Steelers	1	0	3	1	2	0	0	0.0	0.0	0	0	0	0	0	0	0	0	0	0	0	0	0	0	0	0	0
NFL TO	TALS	1	0	3	1	2	0	0	0.0	0.0	0	0	0	0	0	0	0	0	0	0	0	0	0	0	0	0	0

SINGLE-GAME HIGHS: DEFENSIVE

 Total Tackles
 6 at Kansas City Chiefs, Dec 26, 2021
 Passes Defensed
 2 vs. San Francisco 49ers, Sep 10, 2023

 4 vs. Tennessee Titans, Dec 19, 2021
 1 vs. Cleveland Browns, Jan 03, 2022

 Solo Tackles
 4 vs. Tennessee Titans, Dec 19, 2021
 ...2 more at 1.

 3 at Kansas City Chiefs, Dec 26, 2021
 Tackles For Loss
 1 at Carolina Panthers, Dec 18, 2022

SINGLE-GAME HIGHS - POSTSEASON: DEFENSIVE

Total Tackles 3 at Kansas City Chiefs, Jan 16, 2022 Solo Tackles 1 at Kansas City Chiefs, Jan 16, 2022

2023 GAME-BY-GAME REGULAR-SEASON STATISTICS (STEELERS)

																	,,		,									
						T	ACKL	S			l II	NTERC	EPTI	ONS			0. F	UMB				ST			MISC	;		
DATE	OPPONENT	P/S	TK	S	Α	SK	YDS	TFL	YDS	QBH	NO	YDS	LG	TD	PD	FF	FR	TD	YDS	TK	S	Α	FF	FR	S	Α	W/L	SCORE
09/10	49ers	P	1	0	1	0.0	0.0	0	0	0	0	0	0	0	2	0	0	0	0	0	0	0	0	0	0	0	L	7-30
09/18	Browns	P	0	0	0	0.0	0.0	0	0	0	0	0	0	0	0	0	0	0	0	0	0	0	0	0	0	0	W	26-22
09/24	at Raiders	P	0	0	0	0.0	0.0	0	0	0	0	0	0	0	0	0	0	0	0	0	0	0	0	0	0	0	W	23-18
10/01	at Texans	P	1	1	0	0.0	0.0	0	0	0	0	0	0	0	0	0	0	0	0	0	0	0	0	0	0	0	L	6-30
10/08	Ravens	P	2	0	2	0.0	0.0	0	0	0	0	0	0	0	0	0	0	0	0	0	0	0	0	0	0	0	W	17-10
10/22	at Rams	P	0	0	0	0.0	0.0	0	0	0	0	0	0	0	0	0	0	0	0	0	0	0	0	0	0	0	W	24-17
10/29	Jaguars	P	2	1	1	0.0	0.0	0	0	0	0	0	0	0	0	0	0	0	0	0	0	0	0	0	0	0	L	10-20
11/02	Titans	P	2	0	2	0.0	0.0	0	0	0	0	0	0	0	0	0	0	0	0	0	0	0	0	0	0	0	W	20-16
11/12	Packers	P	2	2	0	0.0	0.0	0	0	0	0	0	0	0	0	0	0	0	0	0	0	0	0	0	0	0	W	23-19
11/19	at Browns	P	1	0	1	0.0	0.0	0	0	0	0	0	0	0	0	0	0	0	0	0	0	0	0	0	0	0	L	10-13
11/26	at Bengals	P	0	0	0	0.0	0.0	0	0	0	0	0	0	0	0	0	0	0	0	0	0	0	0	0	0	0	W	16-10
12/03	Cardinals	P	3	2	1	0.0	0.0	0	0	0	0	0	0	0	0	0	0	0	0	0	0	0	0	0	0	0	L	10-24
12/07	Patriots	P	0	0	0	0.0	0.0	0	0	0	0	0	0	0	0	0	0	0	0	0	0	0	0	0	0	0	L	18-21
2023 TC	TALS	13-0	14	6	8	0.0	0.0	0	0	0	0	0	0	0	2	0	0	0	0	0	0	0	0	0	0	0	7-6	

2022 GAME-BY-GAME REGULAR-SEASON STATISTICS (STEFLERS)

						202	Z UMI	ML-D	I-UAI	ML KL	uuL	IIV-DE	nJUI	N JI	IIIJ	11163	(31	LLLI	LNJ									
						T.	ACKLE	S			ll ll	ITERC	EPTI	ONS			0. F	JMB				ST			MIS	C		
DATE	OPPONENT	P/S	TK	S	Α	SK	YDS	TFL	YDS	QBH	NO	YDS	LG	TD	PD	FF	FR	TD	YDS	ΤK	S	Α	FF	FR	S	Α	W/L	SCORE
09/11	at Bengals											ONI	NACT	ΓIVE	LIST												W	23-20+
09/18	Patriots		l									ONI	NACT	ΠVE	LIST												L	14-17
09/22	at Browns		l										INAC	TIVE													L	17-29
10/02	Jets		l									ONI	NACT	ΠVE	LIST												L	20-24
10/09	at Bills											ONI	NACT	ΠVE	LIST												L	3-38
10/16	Buccaneers	S	2	1	1	0.0	0.0	0	0	0	0	0	0	0	0	0	0	0	0	0	0	0	0	0	0	0	W	20-18
10/23	at Dolphins	S	0	0	0	0.0	0.0	0	0	0	0	0	0	0	0	0	0	0	0	0	0	0	0	0	0	0	L	10-16
10/30	at Eagles	S	3	1	2	0.0	0.0	0	0	0	0	0	0	0	0	0	0	0	0	0	0	0	0	0	0	0	L	13-35
11/13	Saints	P	0	0	0	0.0	0.0	0	0	0	0	0	0	0	0	0	0	0	0	0	0	0	0	0	0	0	W	20-10
11/20	Bengals	P	0	0	0	0.0	0.0	0	0	0	0	0	0	0	0	0	0	0	0	0	0	0	0	0	0	0	L	30-37
11/28	at Colts	P	0	0	0	0.0	0.0	0	0	0	0	0	0	0	0	0	0	0	0	0	0	0	0	0	0	0	W	24-17
12/04	at Falcons											ONI	NACT	ΠVE	LIST												W	19-16
12/11	Ravens	P	0	0	0	0.0	0.0	0	0	0	0	0	0	0	0	0	0	0	0	0	0	0	0	0	0	0	L	14-16
12/18	at Panthers	P	1	1	0	0.0	0.0	1	1	0	0	0	0	0	0	0	0	0	0	0	0	0	0	0	0	0	W	24-16
12/24	Raiders	P	0	0	0	0.0	0.0	0	0	0	0	0	0	0	0	0	0	0	0	0	0	0	0	0	0	0	W	13-10
01/01	at Ravens	P	0	0	0	0.0	0.0	0	0	0	0	0	0	0	0	0	0	0	0	0	0	0	0	0	0	0	W	16-13
01/08	Browns	Р	1	1	0	0.0	0.0	0	0	0	0	0	0	0	0	0	0	0	0	0	0	0	0	0	0	0	W	28-14
2022 TO	TALS	11-3	7	4	3	0.0	0.0	1	1	0	0	0	0	0	0	0	0	0	0	0	0	0	0	0	0	0	9-8	

^{+ -} Overtime

Sacks

2021 GAME-BY-GAME REGULAR-SEASON STATISTICS (STEELERS)

																	•											
						T.A	CKLE					TERC						<u>UMB</u>				ST			MIS	С		
DATE	OPPONENT	P/S	TK	S	Α	SK	YDS	TFL	YDS	QBH	NO	YDS	LG	TD	PD	FF	FR	TD	YDS	TK	S	Α	FF	FR	S	Α	W/L	SCORE
09/12	at Bills											ONIN	IACT	IVE L	IST												W	23-16
09/19	Raiders	P	1	0	1	0.0	0.0	0	0	0	0	0	0	0	0	0	0	0	0	0	0	0	0	0	0	0	L	17-26
09/26	Bengals	P	1	1	0	0.0	0.0	0	0	0	0	0	0	0	0	0	0	0	0	0	0	0	0	0	0	0	L	10-24
10/03	at Packers	P	0	0	0	0.0	0.0	0	0	0	0	0	0	0	1	0	0	0	0	0	0	0	0	0	0	0	L	17-27
10/10	Broncos	P	0	0	0	0.0	0.0	0	0	0	0	0	0	0	0	0	0	0	0	0	0	0	0	0	0	0	W	27-19
10/17	Seahawks	P	1	1	0	0.0	0.0	0	0	0	0	0	0	0	0	0	0	0	0	0	0	0	0	0	0	0	W	23-20+
10/31	at Browns	P	2	2	0	1.0	0.0	0	0	0	0	0	0	0	0	0	0	0	0	0	0	0	0	0	0	0	W	15-10
11/08	Bears	P	0	0	0	0.0	0.0	0	0	0	0	0	0	0	0	0	0	0	0	0	0	0	0	0	0	0	W	29-27
11/14	Lions	P	2	2	0	0.0	0.0	0	0	0	0	0	0	0	0	0	0	0	0	0	0	0	0	0	0	0	T	16-16
11/21	at Chargers											ONIN	IACT	IVE L	IST												L	37-41
11/28	at Bengals	P	1	0	1	0.0	0.0	0	0	0	0	0	0	0	1	0	0	0	0	0	0	0	0	0	0	0	L	10-41
12/05	Ravens	P	1	1	0	0.0	0.0	0	0	0	0	0	0	0	0	0	0	0	0	0	0	0	0	0	0	0	W	20-19
12/09	at Vikings	P	2	1	1	0.0	0.0	0	0	0	0	0	0	0	0	0	0	0	0	0	0	0	0	0	0	0	L	28-36
12/19	Titans	P	4	4	0	0.0	0.0	0	0	0	0	0	0	0	0	0	0	0	0	0	0	0	0	0	0	0	W	19-13
12/26	at Chiefs	S	6	3	3	0.0	0.0	0	0	0	0	0	0	0	0	0	0	0	0	0	0	0	0	0	0	0	L	10-36
01/03	Browns	S	1	0	1	0.0	0.0	0	0	0	0	0	0	0	1	0	0	0	0	0	0	0	0	0	0	0	W	26-14
01/09	at Ravens	P	1	1	0	0.0	0.0	0	0	0	0	0	0	0	0	0	0	0	0	0	0	0	0	0	0	0	W	16-13+
2021 TO	TALS	15-2	23	16	7	1.0	0.0	0	0	0	0	0	0	0	3	0	0	0	0	0	0	0	0	0	0	0	9-7-1	
+ - Overtim	ne																											



LINERACKER

BIRTHPLACE Tueson A7 HOW ACQUIRED: FA '23 NFL EXPERIENCE: 8th year

PRO CAREER

Has played in 84 games (78 starts) in his eight-year NFL career (Green Bay 2016-19; N.Y. Giants 2020-21; Las Vegas Raiders 2022; Carolina 2023)

HEIGHT: 6-2

WEIGHT: 237

BORN: January 9, 1994

COLLEGE: Stanford

- Has registered 700 tackles (437 solo), 39 tackles for loss, 13.0 sacks, 18 quarterback hits, four interceptions, 22 passes defensed, four forced fumbles and three fumble recoveries
- Ranked first in the NFL in tackles (592) from 2017-2020
- Only player to post at least 500 tackles, 30 tackles for loss and 10 sacks from 2017-2020

BLAKE MARTINEZ

- His 151 tackles in 2020 ranked third in the NFL
- His 155 tackles in 2019 ranked second in the NFL
- His 144 tackles in 2018 ranked second in the NFL
- Made NFL debut in Week 1 of 2016 (at Jacksonville) Made NFL starting debut in Week 1 of 2016 (at Jacksonville)

2023 (PANTHERS/STEELERS)

→ Signed to the Carolina practice squad in November

2022 (RAIDERS)

♣ Appeared in four games (two starts) and totaled 20 tackles (14 solo)

2021 (GIANTS)

◆ Started three games and registered 23 tackles (11 solo) and one tackle for loss

- Started all 16 games and recorded 151 tackles (86 solo), nine tackles for loss, five passes defensed, 3.0 sacks, two forced fumbles, one fumble recovery and one interception
- His 151 tackles ranked third in the NFL

2019 (PACKERS)

- Started all 16 games and registered 155 tackles (97 solo), five tackles for loss, 3.0 sacks, two passes defensed, one interception and one forced fumble
- His 155 tackles ranked second in the NFL

2018 (PACKERS)

- Started all 16 games and recorded 144 tackles (91 solo), 10 tackles for loss, 5.0 sacks and three passes defensed
- His 144 tackles ranked second in the NEL
- One of four players to post at least 100 tackles and 5.0 sacks

2017 (PACKERS)

- Started all 16 games and recorded 142 tackles (94 solo), 10 tackles for loss, eight passes defensed, two fumble recoveries, one forced fumble, one interception and 1.0 sack
- His 142 tackles ranked tied for the second in the NFL

2016 (PACKERS)

+ Appeared in 13 games (nine starts) and totaled 65 tackles (44 solo), four tackles for loss, four passes defensed, 1.0 sack and one interception

TRANSACTIONS

- Signed with Pittsburgh on Aug. 1, 2023
- Signed to the Carolina practice squad on Nov. 7, 2023
- Retired on Nov. 10, 2022
- Signed to the Las Vegas practice squad on Oct. 4, 2022 Released by the N.Y. Giants on Sept. 1, 2022
- Signed a three-year contract with the N.Y. Giants on March 18, 2020
- Signed a four-year contract with Green Bay on May 6, 2016
- Drafted by the Packers in the fourth round (131st overall) of the 2016 NFL Draft

PITTSBURGH STEELERS

COLLEGE

- Played four seasons at Stanford from 2012-2015
- Appearied in 51 career games
- Totaled 257 tackles (135 solo), 13.5 tackles for loss, 13 passes defensed, 6.0 sacks, five interceptions and four forced fumbles
- As a senior, earned AP All-America third team, USA Today All-America second team, Phil Steele All-America second team and All-Pac-12 first team honors after appearing in 14 games
- Tallied 141 tackles (73 solo), seven passes defensed, 6.5 tackles for loss, 1.5 sacks, one interception and one forced fumble
- Helped lead Stanford to a Pac-12 title and a Rose Bowl win over Iowa
- In his junior season, earned All-Pac-12 honorable mention and Phil Steele All-Pac-12 third team honors after appearing in 13 games
- ◆ Compiled 102 tackles (53 solo), seven tackles for loss, five passes defensed, 4.5 sacks, three interceptions and two forced fumbles
- + As a sophomore season, played in 10 games while totaling 11 tackles (seven solo), one tackle for loss, one interception and one forced fumble
- In his freshman season, appeared in 14 games while tallying three tackles (two solo)

PERSONAL

- ♦ Native of Tucson, Ariz.
- ★ Attended Canyon Del Oro H.S.

REGULAR SEASON COMPARISON: DEFENSIVE - INDIANAPOLIS COLTS

			T	ACKLES									MISC	
DATE OPP	W/L	GP/GS	TOT	SOLO	ASST	SACK	YDS.	INT	TFL	PD	QBH	TD	FF	FR
11/6/16 GB vs. INI) L	S	7	4	3	0.0	0.0	0	0	0	0	0	0	0
TOTALS	0/1	1/1	7	4	3	0.0	0.0	0	0	0	0	0	0	0

			ا	BLAKE	MAI	RTINE	Z'S N	IFL RI	EGUL/	IR SEA	ISON	DEFE	NSIV	E ST	ATIS	TICS											
							TAC	KLES				- 11	NTERC	EPT	ONS			0. FI	UMB				ST			MI	ISC
DATE	TEAM	GP	GS	TK	S	Α	TFL	YDS	SK	YDS	QBH	NO	YDS	LG	TD	PD	FF	FR	TD	YDS	TK	S	Α	FF	FR	S	Г
2016	016 Packers 13 9 65 44 21 4 12 1.0 5.0 1 1 4 4															4	0	0	0	0	4	3	1	0	0	0	Г
2017	Packers	16	16	142	94	48	10	26	1.0	8.0	2	1	3	3	0	8	1	2	0	0	2	2	0	0	0	0	1
2018	Packers	16	16	144	91	53	10	46	5.0	34.0	6	0	0	0	0	3	0	0	0	0	0	0	0	0	0	0	1
2019	Packers	16	16	155	97	58	5	29	3.0	20.0	3	1	22	22	0	2	1	0	0	0	0	0	0	0	0	0	
2020	Giants	16	16	151	86	65	9	28	3.0	18.0	6	1	2	2	0	5	2	1	0	0	0	0	0	0	0	0	1
2021	Giants	3	3	23	11	12	1	1	0.0	0.0	0	0	0	0	0	0	0	0	0	0	0	0	0	0	0	0	
2022	Raiders	4	2	20	14	6	0	0	0.0	0.0	0	0	0	0	0	0	0	0	0	0	0	0	0	0	0	0	1
2023	Panthers	0	0	0	0	0	0	0	0.0	0.0	0	0	0	0	0	0	0	0	0	0	0	0	0	0	0	0	
NFL TO	TALS	84	78	700	437	263	39	142	13.0	85.0	18	4	31	22	0	22	4	3	0	0	6	5	1	0	0	0	Г

				BL	AKE	MA	RTIN	EZ'S I	IFL P	OSTSI	EASON	I DEF	ENSI	IE S	IATIS	STICS											
							TA	CKLES	3				NTERC	EPT	ONS			0. F	UMB				ST			MI:	SC
DATE	TEAM	GP	GS	TK	S	Α	TFL	YDS	SK	YDS	QBH	NO	YDS	LG	TD	PD	FF	FR	TD	YDS	TK	S	Α	FF	FR	S	Α
2016	Packers	3	1	4	3	1	1	2	0.0	0.0	0	0	0	0	0	0	0	0	0	0	1	1	0	0	0	0	0
2019	Packers	2	2	19	13	6	0	0	0.0	0.0	0	0	0	0	0	0	0	0	0	0	0	0	0	0	0	0	0
NFL TO	TALS	5	3	23	16	7	1	2	0.0	0.0	0	0	0	0	0	0	0	0	0	0	1	1	0	0	0	0	0

SINGLE-GAME HIGHS: DEFENSIVE

	JINULL-UNIIL I	IIIIIIJ. DEI ENJIVE	
Total Tackles	16 vs. Oakland Raiders, Oct 20, 2019 15 vs. Philadelphia Eagles, Sep 26, 2019 2 more at 15.	Fumble Recoveries	1 at Dallas Cowboys, Oct 11, 2020 1 at Pittsburgh Steelers, Nov 26, 2017 1 more at 1.
Solo Tackles	12 vs. New Orleans Saints, Oct 22, 2017 11 vs. Atlanta Falcons, Dec 09, 2018 1 more at 11.	Tackles For Loss	2 vs. Cleveland Browns, Dec 20, 2020 2 vs. San Francisco 49ers, Sep 27, 2020 7 more at 2.
Sacks	2.0 at Detroit Lions, Oct 07, 2018 1.0 vs. Dallas Cowboys, Jan 03, 2021 10 more at 1.0.	Interceptions	1 at Washington Football Team, Nov 08, 2020 1 at Detroit Lions, Dec 29, 2019 2 more at 1.
Passes Defensed	2 at Washington Football Team, Nov 08, 2020 2 at Detroit Lions, Dec 31, 2017 1 more at 2.		22 at Detroit Lions, Dec 29, 2019 4 vs. Chicago Bears, Oct 20, 2016
Forced Fumbles	1 more at 2. 1 at Seattle Seahawks, Dec 06, 2020 1 vs. Tampa Bay Buccaneers, Nov 02, 20202 more at 1.	Special Teams Tackles	1 vs. Tampa Bay Buccaneers, Dec 03, 2017 1 vs. New Orleans Saints, Oct 22, 2017 4 more at 1.

SINGLE-GAME HIGHS - POSTSEASON: DEFENSIVE

	SINGLE-GAME I	HIGHS - POSTSEASON: DEFENSIVE	
Total Tackles	10 vs. Seattle Seahawks, Jan 12, 2020	Tackles For Loss	1 at Atlanta Falcons, Jan 22, 2017
	9 at San Francisco 49ers, Jan 19, 2020	Special Teams Tackles	1 vs. New York Giants, Jan 08, 2017
	2 at Atlanta Falcons, Jan 22, 2017		
	2 vs. New York Giants, Jan 08, 2017		
Solo Tackles	7 vs. Seattle Seahawks, Jan 12, 2020		

6 at San Francisco 49ers, Jan 19, 2020 2 at Atlanta Falcons, Jan 22, 2017 1 vs. New York Giants, Jan 08, 2017

2023 GAME-BY-GAME REGULAR-SEASON STATISTICS (PANTHERS)

						T	ACKL	ES			I	NTERC	EPTI	ONS			0. F	UMB				ST			MIS	C		1
DATE	OPPONENT	P/S	TK	S	Α	SK	YDS	TFL	YDS	QBH	NO	YDS	LG	TD	PD	FF	FR	TD	YDS	TK	S	Α	FF	FR	S	Α	W/L	SCORE
11/09	at Bears											PRA	CTIC	E SQ	UAD												L	13-16
11/19	Cowboys											PRA	CTIC	E SQ	UAD												L	10-33
11/26	at Titans											PRA	CTIC	E SQ	UAD												L	10-17
12/03	at Buccaneers											PRA	CTIC	E SQ	UAD												L	18-21
12/10	at Saints											PRA	CTIC	E SQ	UAD												L	6-28
2023 TC	TALS		0	0	0	0.0	0.0	0	0	0	0	0	0	0	0	0	0	0	0	0	0	0	0	0	0	0	0-5	

2022 GAME-BY-GAME REGULAR-SEASON STATISTICS (RAIDERS)

																	,		,									
						TA	CKLE	S			1	NTERC	EPTI	ONS			0. F	UMB				ST			MIS	C		
DATE	OPPONENT	P/S	TK	S	Α	SK	YDS	TFL	YDS	QBH	NO	YDS	LG	TD	PD	FF	FR	TD	YDS	TK	S	Α	FF	FR	S	Α	W/L	SCORE
09/11	at Chargers											NOT	ON I	ROST	ER												L	19-24
09/18	Cardinals		l									NOT	ONI	ROST	ER												L	23-29+
09/25	at Titans											NOT	ONI	ROST	ER												L	22-24
10/02	Broncos											NOT	ONI	ROST	ER												W	32-23
10/10	at Chiefs	Р	1	1	0	0.0	0.0	0	0	0	0	0	0	0	0	0	0	0	0	0	0	0	0	0	0	0	L	29-30
10/23	Texans	S	4	3	1	0.0	0.0	0	0	0	0	0	0	0	0	0	0	0	0	0	0	0	0	0	0	0	W	38-20
10/30	at Saints	S	4	2	2	0.0	0.0	0	0	0	0	0	0	0	0	0	0	0	0	0	0	0	0	0	0	0	L	0-24
11/06	at Jaguars	P	11	8	3	0.0	0.0	0	0	0	0	0	0	0	0	0	0	0	0	0	0	0	0	0	0	0	L	20-27
11/13	Colts											RESE	RVE/	RETIF	RED												L	20-25
11/20	at Broncos											RESE	RVE/	RETIF	RED												W	22-16+
11/27	at Seahawks											RESE	RVE/	RETIF	RED												W	40-34+
12/04	Chargers											RESE	RVE/	RETIF	RED												W	27-20
12/08	at Rams											RESE	RVE/	RETIF	RED												L	16-17
12/18	Patriots											RESE	RVE/	RETIF	RED												W	30-24
12/24	at Steelers											RESE	RVE/	RETIF	RED												L	10-13
01/01	49ers											RESE	RVE/	RETIF	RED												L	34-37+
01/07	Chiefs											RESE	RVE/	RETIF	RED												L	13-31
2022 TO	TALS	4-2	20	14	6	0.0	0.0	0	0	0	0	0	0	0	0	0	0	0	0	0	0	0	0	0	0	0	6-11	
+ - Overtin	ne																											

2021 GAME-BY-GAME REGULAR-SEASON STATISTICS (GIANTS)

						TA	CKLE	3			- IN	TERC	EPTI	ONS			0. F	UMB				ST			MIS	C		
DATE	OPPONENT	P/S	TK	S	Α	SK	YDS	TFL	YDS	QBH	NO	YDS	LG	TD	PD	FF	FR	TD	YDS	TK	S	Α	FF	FR	S	Α	W/L	SCORE
09/12	Broncos	S	9	6	3	0.0	0.0	1	1	0	0	0	0	0	0	0	0	0	0	0	0	0	0	0	0	0	L	13-27
09/16	at Football Team	S	12	5	7	0.0	0.0	0	0	0	0	0	0	0	0	0	0	0	0	0	0	0	0	0	0	0	L	29-30
09/26	Falcons	S	2	0	2	0.0	0.0	0	0	0	0	0	0	0	0	0	0	0	0	0	0	0	0	0	0	0	L	14-17
10/03	at Saints											DID	NOT	PLA'	Υ												W	27-21+
10/10	at Cowboys											DID	NOT	PLA'	Υ												L	20-44
10/17	Rams											DID	NOT	PLA'	Υ												L	11-38
10/24	Panthers											NOT	ON F	OSTI	ER												W	25-3
11/01	at Chiefs											NOT	ON F	OSTI	ER												L	17-20
11/07	Raiders										1	RESER	RVE/C	OVID)-19												W	23-16
11/22	at Buccaneers										1	RESER	RVE/C	OVID)-19												L	10-30
11/28	Eagles										1	RESER	RVE/C	OVID)-19												W	13-7
12/05	at Dolphins										1	RESER	RVE/C	OVID)-19												L	9-20
12/12	at Chargers										- 1	RESER	RVE/C	OVID)-19												L	21-37
12/19	Cowboys										- 1	RESER	RVE/C	OVID)-19												L	6-21
12/26	at Eagles										1	RESER	RVE/C	OVID)-19												L	10-34
01/02	at Bears										- 1	RESER	RVE/C	OVID)-19												L	3-29
01/09	Football Team										- 1	RESER	RVE/C	OVID)-19												L	7-22
2021 TO	TALS	3-3	23	11	12	0.0	0.0	1	1	0	0	0	0	0	0	0	0	0	0	0	0	0	0	0	0	0	4-13	
+ - Overtin	ne																											

2020 GAME-BY-GAME REGULAR-SEASON STATISTICS (GIANTS)

						TA	CKLES				- II	ITERC	EPTI	ONS			0. FI	JMB				ST			MIS	С		
DATE	OPPONENT	P/S	TK	S	Α	SK	YDS	TFL	YDS	QBH	NO	YDS	LG	TD	PD	FF	FR	TD	YDS	TK	S	Α	FF	FR	S	Α	W/L	SCORE
09/14	Steelers	S	13	8	5	0.0	0.0	1	2	0	0	0	0	0	0	0	0	0	0	0	0	0	0	0	0	0	L	16-26
09/20	at Bears	S	8	6	2	1.0	1.0	1	1	1	0	0	0	0	0	0	0	0	0	0	0	0	0	0	0	0	L	13-17
09/27	49ers	S	9	4	5	1.0	9.0	2	9	1	0	0	0	0	0	0	0	0	0	0	0	0	0	0	0	0	L	9-36
10/04	at Rams	S	13	8	5	0.0	0.0	1	1	0	0	0	0	0	0	0	0	0	0	0	0	0	0	0	0	0	L	9-17
10/11	at Cowboys	S	7	4	3	0.0	0.0	0	0	0	0	0	0	0	0	0	1	0	0	0	0	0	0	0	0	0	L	34-37
10/18	Football Team	S	14	8	6	0.0	0.0	0	0	1	0	0	0	0	0	0	0	0	0	0	0	0	0	0	0	0	W	20-19
10/22	at Eagles	S	9	7	2	0.0	0.0	0	0	2	0	0	0	0	1	0	0	0	0	0	0	0	0	0	0	0	L	21-22
11/02	Buccaneers	S	9	6	3	0.0	0.0	1	2	0	0	0	0	0	0	1	0	0	0	0	0	0	0	0	0	0	L	23-25
11/08	at Football Team	S	10	3	7	0.0	0.0	0	0	0	1	2	2	0	2	0	0	0	0	0	0	0	0	0	0	0	W	23-20
11/15	Eagles	S	4	2	2	0.0	0.0	0	0	0	0	0	0	0	0	0	0	0	0	0	0	0	0	0	0	0	W	27-17
11/29	at Bengals	S	5	2	3	0.0	0.0	0	0	0	0	0	0	0	1	0	0	0	0	0	0	0	0	0	0	0	W	19-17
12/06	at Seahawks	S	10	5	5	0.0	0.0	0	0	0	0	0	0	0	1	1	0	0	0	0	0	0	0	0	0	0	W	17-12
12/13	Cardinals	S	7	5	2	0.0	0.0	0	0	0	0	0	0	0	0	0	0	0	0	0	0	0	0	0	0	0	L	7-26
12/20	Browns	S	10	5	5	0.0	0.0	2	5	0	0	0	0	0	0	0	0	0	0	0	0	0	0	0	0	0	L	6-20
12/27	at Ravens	S	12	7	5	0.0	0.0	0	0	0	0	0	0	0	0	0	0	0	0	0	0	0	0	0	0	0	L	13-27
01/03	Cowboys	S	11	6	5	1.0	8.0	1	8	1	0	0	0	0	0	0	0	0	0	0	0	0	0	0	0	0	W	23-19
2020 TO	TALS	16-16	151	86	65	3.0	18.0	9	28	6	1	2	2	0	5	2	1	0	0	0	0	0	0	0	0	0	6-10	

2019 GAME-BY-GAME REGULAR-SEASON STATISTICS (PACKERS)

														•			٠	••••	,									
						TA	CKLES				- IN	ITERC	EPTI	ONS		-	0. F	UMB				ST			MIS	C		
DATE	OPPONENT	P/S	TK	S	Α	SK	YDS	TFL	YDS	QBH	NO	YDS	LG	TD	PD	FF	FR	TD	YDS	TK	S	Α	FF	FR	S	Α	W/L	SCORE
09/05	at Bears	S	7	5	2	1.0	6.0	1	6	1	0	0	0	0	0	0	0	0	0	0	0	0	0	0	0	0	W	10-3
09/15	Vikings	S	13	10	3	0.0	0.0	0	0	0	0	0	0	0	0	0	0	0	0	0	0	0	0	0	0	0	W	21-16
09/22	Broncos	S	12	8	4	0.0	0.0	2	9	0	0	0	0	0	0	0	0	0	0	0	0	0	0	0	0	0	W	27-16
09/26	Eagles	S	15	10	5	0.0	0.0	0	0	0	0	0	0	0	0	0	0	0	0	0	0	0	0	0	0	0	L	27-34
10/06	at Cowboys	S	8	4	4	0.0	0.0	0	0	0	0	0	0	0	0	0	0	0	0	0	0	0	0	0	0	0	W	34-24
10/14	Lions	S	5	3	2	0.0	0.0	0	0	0	0	0	0	0	0	0	0	0	0	0	0	0	0	0	0	0	W	23-22
10/20	Raiders	S	16	8	8	0.0	0.0	0	0	0	0	0	0	0	0	1	0	0	0	0	0	0	0	0	0	0	W	42-24
10/27	at Chiefs	S	7	4	3	0.0	0.0	0	0	0	0	0	0	0	0	0	0	0	0	0	0	0	0	0	0	0	W	31-24
11/03	at Chargers	S	12	5	7	0.0	0.0	0	0	0	0	0	0	0	0	0	0	0	0	0	0	0	0	0	0	0	L	11-26
11/10	Panthers	S	7	6	1	0.0	0.0	0	0	0	0	0	0	0	0	0	0	0	0	0	0	0	0	0	0	0	W	24-16
11/24	at 49ers	S	6	4	2	1.0	7.0	1	7	1	0	0	0	0	0	0	0	0	0	0	0	0	0	0	0	0	L	8-37
12/01	at Giants	S	10	7	3	0.0	0.0	0	0	0	0	0	0	0	0	0	0	0	0	0	0	0	0	0	0	0	W	31-13
12/08	Redskins	S	11	5	6	0.0	0.0	0	0	0	0	0	0	0	1	0	0	0	0	0	0	0	0	0	0	0	W	20-15
12/15	Bears	S	11	9	2	0.0	0.0	0	0	0	0	0	0	0	0	0	0	0	0	0	0	0	0	0	0	0	W	21-13
12/23	at Vikings	S	8	4	4	0.0	0.0	0	0	0	0	0	0	0	0	0	0	0	0	0	0	0	0	0	0	0	W	23-10
12/29	at Lions	S	7	5	2	1.0	7.0	1	7	1	1	22	22	0	1	0	0	0	0	0	0	0	0	0	0	0	W	23-20
2019 TO	TALS	16-16	155	97	58	3.0	20.0	5	29	3	1	22	22	0	2	1	0	0	0	0	0	0	0	0	0	0	13-3	

2018 GAME-BY-GAME REGULAR-SEASON STATISTICS (PACKERS)

09/99 Bears S 6 6 0 0.0 0.0 1 5 0 0 0 0 0 0 0 0 0 0 0 0 0 0 0 0 0																_		`		<u> </u>							_		
09/99 Bears S 6 6 0 0.0 0.0 1 5 0 0 0 0 0 0 0 0 0 0 0 0 0 0 0 0 0							TA	CKLES				IN	ITERC	EPTI				0. F					ST			MIS	C		
09/16 Vikings S 9 4 5 0.0 0.0 0 0 0 0 0 0 0 0 0 0 0 0 0 0 0	DATE	OPPONENT	P/S	TK	S	Α	SK	YDS	TFL	YDS	QBH	NO	YDS	LG	TD	PD	FF	FR	TD	YDS	TK	S	Α	FF	FR	S	Α	W/L	SCORE
90/23 at Redskins S 9 4 5 0.0 0.0 0 0 0 0 0 0 0 0 0 0 0 0 0 0 0	09/09		S	6	6	0	0.0	0.0	1	5	0	0	0	0	0	0	0	0	0	0	0	0	0	0	0	0	0	W	24-23
09/30 Bills S 10 7 3 1.0 8.0 2 10 2 0 0 0 0 0 0 0 0 0 0 0 0 0 0 0 0	09/16	Vikings	S	9	4	5	0.0	0.0	0	0	0	0	0	0	0	1	0	0	0	0	0	0	0	0	0	0	0	T	29-29
10/07 at Lions S	09/23	at Redskins	S	9	4	5	0.0	0.0	0	0	0	0	0	0	0	1	0	0	0	0	0	0	0	0	0	0	0	L	17-31
10/15 49ers S 12 9 3 0.0 0.0 1 1 0 0 0 0 0 0 0 0 0 0 0 0 0 0	09/30	Bills	S	10	7	3	1.0	8.0	2	10	2	0	0	0	0	0	0	0	0	0	0	0	0	0	0	0	0	W	22-0
10/28 at Rams S 12 7 5 1.0 10.0 2 12 1 0 0 0 0 0 0 0 0 0 0 0 0 0 0 0 0	10/07	at Lions	S	5	4	1	2.0	8.0	2	8	2	0	0	0	0	0	0	0	0	0	0	0	0	0	0	0	0	L	23-31
11/01 at Patriots S 7 3 4 0.0 0.0 0 0 0 0 0 0 0 0 0 0 0 0 0 0 0	10/15	49ers	S	12	9	3	0.0	0.0	1	1	0	0	0	0	0	0	0	0	0	0	0	0	0	0	0	0	0	W	33-30
11/11 Dolphins S 8 8 8 0 0.0 0.0 0 0 0 0 0 0 0 0 0 0 0 0	10/28	at Rams	S	12	7	5	1.0	10.0	2	12	1	0	0	0	0	0	0	0	0	0	0	0	0	0	0	0	0	L	27-29
11/15 at Seahawks S 6 2 4 0.0 0.0 1 2 0 0 0 0 0 0 0 0 0 0 0 0 0 0 0 0 0	11/04	at Patriots	S	7	3	4	0.0	0.0	0	0	0	0	0	0	0	0	0	0	0	0	0	0	0	0	0	0	0	L	17-31
11/25 at Vikings S 12 6 6 0.0 0.0 0 0 0 0 0 0 0 0 0 0 0 0 0 0	11/11	Dolphins	S	8	8	0	0.0	0.0	0	0	0	0	0	0	0	0	0	0	0	0	0	0	0	0	0	0	0	W	31-12
12/02 Cardinals S 10 5 5 0.0 0.0 0 0 0 0 0 0 0 0 0 0 0 0 0	11/15	at Seahawks	S	6	2	4	0.0	0.0	1	2	0	0	0	0	0	0	0	0	0	0	0	0	0	0	0	0	0	L	24-27
12/09 Falcons S 12 11 1 0.0 0.0 0 0 0 0 0 0 0 0 0 0 0 0 0	11/25	at Vikings	S	12	6	6	0.0	0.0	0	0	0	0	0	0	0	0	0	0	0	0	0	0	0	0	0	0	0	L	17-24
12/16 at Bears S 7 4 3 0.0 0.0 0 0 0 0 0 0 0 0 0 0 0 0 0 0 0	12/02	Cardinals	S	10	5	5	0.0	0.0	0	0	0	0	0	0	0	0	0	0	0	0	0	0	0	0	0	0	0	L	17-20
12/23 at Jets S 7 6 1 1.0 8.0 1 8 1 0 0 0 0 0 0 0 0 0 0 0 0 0 0 0 0	12/09	Falcons	S	12	11	1	0.0	0.0	0	0	0	0	0	0	0	0	0	0	0	0	0	0	0	0	0	0	0	W	34-20
12/30 Lions S 12 5 7 0.0 0.0 0 0 0 0 0 0 1 0 0 0 0 0 0 0 0 0	12/16	at Bears	S	7	4	3	0.0	0.0	0	0	0	0	0	0	0	0	0	0	0	0	0	0	0	0	0	0	0	L	17-24
2018 TOTALS 16-16 144 91 53 5.0 34.0 10 46 6 0 0 0 0 3 0 0 0 0 0 0 0 0 0 0 6-9-1	12/23	at Jets	S	7	6	1	1.0	8.0	1	8	1	0	0	0	0	0	0	0	0	0	0	0	0	0	0	0	0	W	44-38+
	12/30	Lions	S	12	5	7	0.0	0.0	0	0	0	0	0	0	0	1	0	0	0	0	0	0	0	0	0	0	0	L	0-31
- Outside -	2018 TO	TALS	16-16	144	91	53	5.0	34.0	10	46	6	0	0	0	0	3	0	0	0	0	0	0	0	0	0	0	0	6-9-1	
+ - Overtime	+ - Overtim	ė																		,									

2017 GAME-BY-GAME REGULAR-SEASON STATISTICS (PACKERS)

						TA	CKLES				II.	ITERC	ЕРТІ	ONS			0. F	UMB				ST			MIS	C		
DATE	OPPONENT	P/S	TK	S	Α	SK	YDS	TFL	YDS	QBH	NO	YDS	LG	TD	PD	FF	FR	TD	YDS	TK	S	Α	FF	FR	S	Α	W/L	SCORE
09/10	Seahawks	S	2	2	0	0.0	0.0	1	0	0	0	0	0	0	0	0	0	0	0	0	0	0	0	0	0	0	W	17-9
09/17	at Falcons	S	5	5	0	1.0	8.0	2	9	1	0	0	0	0	0	0	0	0	0	0	0	0	0	0	0	0	L	23-34
09/24	Bengals	S	11	7	4	0.0	0.0	1	2	0	0	0	0	0	0	0	0	0	0	0	0	0	0	0	0	0	W	27-24+
09/28	Bears	S	7	5	2	0.0	0.0	0	0	0	0	0	0	0	0	0	1	0	0	0	0	0	0	0	0	0	W	35-14
10/08	at Cowboys	S	12	7	5	0.0	0.0	0	0	0	0	0	0	0	1	0	0	0	0	0	0	0	0	0	0	0	W	35-31
10/15	at Vikings	S	11	8	3	0.0	0.0	2	4	0	0	0	0	0	1	0	0	0	0	0	0	0	0	0	0	0	L	10-23
10/22	Saints	S	15	12	3	0.0	0.0	0	0	0	0	0	0	0	0	0	0	0	0	1	1	0	0	0	0	0	L	17-26
11/06	Lions	S	10	8	2	0.0	0.0	0	0	0	0	0	0	0	0	1	0	0	0	0	0	0	0	0	0	0	L	17-30
11/12	at Bears	S	2	1	1	0.0	0.0	0	0	0	0	0	0	0	1	0	0	0	0	0	0	0	0	0	0	0	W	23-16
11/19	Ravens	S	8	5	3	0.0	0.0	1	6	0	0	0	0	0	0	0	0	0	0	0	0	0	0	0	0	0	L	0-23
11/26	at Steelers	S	15	11	4	0.0	0.0	1	3	0	1	3	3	0	1	0	1	0	0	0	0	0	0	0	0	0	L	28-31
12/03	Buccaneers	S	10	5	5	0.0	0.0	0	0	1	0	0	0	0	1	0	0	0	0	1	1	0	0	0	0	0	W	26-20+
12/10	at Browns	S	9	4	5	0.0	0.0	1	1	0	0	0	0	0	0	0	0	0	0	0	0	0	0	0	0	0	W	27-21+
12/17	at Panthers	S	8	4	4	0.0	0.0	0	0	0	0	0	0	0	1	0	0	0	0	0	0	0	0	0	0	0	L	24-31
12/23	Vikings	S	11	6	5	0.0	0.0	0	0	0	0	0	0	0	0	0	0	0	0	0	0	0	0	0	0	0	L	0-16
12/31	at Lions	S	6	4	2	0.0	0.0	1	1	0	0	0	0	0	2	0	0	0	0	0	0	0	0	0	0	0	L	11-35
2017 TO		16-16	142	94	48	1.0	8.0	10	26	2	1	3	3	0	8	1	2	0	0	2	2	0	0	0	0	0	7-9	

^{+ -} Overtime

2016 GAME-BY-GAME REGULAR-SEASON STATISTICS (PACKERS)

																	•		•									
						TA	CKLE	S			- 11	ITERC	EPTI	ONS			0. F	UMB				ST			MIS	C		
DATE	OPPONENT	P/S	TK	S	Α	SK	YDS	TFL	YDS	QBH	NO	YDS	LG	TD	PD	FF	FR	TD	YDS	TK	S	Α	FF	FR	S	Α	W/L	SCORE
09/11	at Jaguars	S	5	4	1	0.0	0.0	0	0	0	0	0	0	0	0	0	0	0	0	1	1	0	0	0	0	0	W	27-23
09/18	at Vikings	S	5	4	1	0.0	0.0	1	2	0	0	0	0	0	0	0	0	0	0	0	0	0	0	0	0	0	L	14-17
09/25	Lions	S	6	5	1	0.0	0.0	0	0	0	0	0	0	0	0	0	0	0	0	1	0	1	0	0	0	0	W	34-27
10/09	Giants	S	3	1	2	0.0	0.0	0	0	0	0	0	0	0	0	0	0	0	0	0	0	0	0	0	0	0	W	23-16
10/16	Cowboys	P	8	4	4	0.0	0.0	0	0	0	0	0	0	0	0	0	0	0	0	0	0	0	0	0	0	0	L	16-30
10/20	Bears	S	5	2	3	0.0	0.0	0	0	0	1	4	4	0	2	0	0	0	0	0	0	0	0	0	0	0	W	26-10
10/30	at Falcons	S	5	5	0	0.0	0.0	0	0	0	0	0	0	0	1	0	0	0	0	1	1	0	0	0	0	0	L	32-33
11/06	Colts	S	7	4	3	0.0	0.0	0	0	0	0	0	0	0	0	0	0	0	0	1	1	0	0	0	0	0	L	26-31
11/13	at Titans	S	10	7	3	0.0	0.0	0	0	0	0	0	0	0	0	0	0	0	0	0	0	0	0	0	0	0	L	25-47
11/20	at Redskins	S	5	3	2	0.0	0.0	1	4	0	0	0	0	0	1	0	0	0	0	0	0	0	0	0	0	0	L	24-42
11/28	at Eagles											11	NAC1	IVE													W	27-13
12/04	Texans											11	NAC1	IVE													W	21-13
12/11	Seahawks											11	NAC1	IVE													W	38-10
12/18	at Bears	P	1	0	1	0.0	0.0	0	0	0	0	0	0	0	0	0	0	0	0	0	0	0	0	0	0	0	W	30-27
12/24	Vikings	P	2	2	0	0.0	0.0	0	0	0	0	0	0	0	0	0	0	0	0	0	0	0	0	0	0	0	W	38-25
01/01	at Lions	Р	3	3	0	1.0	5.0	2	6	1	0	0	0	0	0	0	0	0	0	0	0	0	0	0	0	0	W	31-24
2016 TO	TALS	13-9	65	44	21	1.0	5.0	4	12	1	1	4	4	n	4	n	n	n	n	4	3	1	n	n	0	n	10-6	

UPDATED PLAYER BIOS Steelers

2019 GAME-BY-GAME POSTSEASON STATISTICS (PACKERS)

																			,									
						T	ACKLE	S			ll ll	ITERC	EPT	IONS			0. F	UMB				ST			MIS	C		
DATE	OPPONENT	P/S	TK	S	Α	SK	YDS	TFL	YDS	QBH	NO	YDS	LG	TD	PD	FF	FR	TD	YDS	TK	S	Α	FF	FR	S	Α	W/L	SCORE
01/12	Seahawks	S	10	7	3	0.0	0.0	0	0	0	0	0	0	0	0	0	0	0	0	0	0	0	0	0	0	0	W	28-23
01/19	at 49ers	S	9	6	3	0.0	0.0	0	0	0	0	0	0	0	0	0	0	0	0	0	0	0	0	0	0	0	L	20-37
2019 TO	PIATO	2-2	19	13	6	0.0	0.0	n	n	n	n	n	n	n	n	Λ	Λ	Λ	n	n	n	n	n	U	Λ	n	1-1	

2016 GAME-BY-GAME POSTSEASON STATISTICS (PACKERS)

						T	ACKL	S			ll ll	ITERC	EPT	IONS			0. F	UMB				ST			MIS	C		
DATE	OPPONENT	P/S	TK	S	Α	SK	YDS	TFL	YDS	QBH	NO	YDS	LG	TD	PD	FF	FR	TD	YDS	TK	S	Α	FF	FR	S	Α	W/L	SCORE
01/08	Giants	S	2	1	1	0.0	0.0	0	0	0	0	0	0	0	0	0	0	0	0	1	1	0	0	0	0	0	W	38-13
01/15	at Cowboys	P	0	0	0	0.0	0.0	0	0	0	0	0	0	0	0	0	0	0	0	0	0	0	0	0	0	0	W	34-31
01/22	at Falcons	P	2	2	0	0.0	0.0	1	2	0	0	0	0	0	0	0	0	0	0	0	0	0	0	0	0	0	L	21-44
2016 TO	PIATO	2-1	1	2	1	0.0	0.0	1	2	n	0	Λ	0	0	0	n	n	n	n	1	1	n	n	n	n	n	2-1	



RUNNING BACK

BIRTHPLACE Hvattsville, MD HOW ACQUIRED: D4a '20 NFL EXPERIENCE: 4th year

PRO CAREER

HEIGHT: 5-8

WEIGHT: 193

BORN: March 4, 1999

COLLEGE: Maryland

- Played in 14 games (no starts) in his career
- Has rushed for 146 yards on 42 carries (3.5 yards per rush)
- Has caught nine passes for 76 yards
- Made NFL debut in Week 3 of 2020 (vs. Houston)

2022 (STEELERS)

- Played in Week 12 at Indianapolis after being elevated off of the practice squad
- Rushed six times for 30 yards (5.0 yard average) and caught two passes for 11 yards

2021 (STEELERS)

- Played his first game of 2021 after returning from the Reserve/Injured list in Week 8 at Cleveland, rushing once
- Saw action Week 12 at Cincinnati, rushing twice for two yards and added one reception for 11 yards

2020 (STEELERS)

- Played in 11 regular-season games (no starts)
- Rushed for 113 yards on 33 carries (3.4 yards per carry) and added six receptions for 54 yards
- Ran for a career-best 42 yards on six carries in Week 3 vs. Houston

TRANSACTIONS

- Signed a reserve/future contract with Pittsburgh on Jan. 12, 2023
- Signed to the practice squad by Pittsburgh on Aug. 31, 2022
- Waived by Pittsburgh on Aug. 31, 2022
- Signed a four-year contract with Pittsburgh on July 25, 2020
- Drafted by the Steelers in the fourth round (124th overall) of the 2020 NFL Draft

COLLEGE

- Two-year letterwinner at Maryland (2018-19)
- Finished his Maryland career third in school history with 6.7 yards per rush
- Ninth in Maryland history with six 100-yard rushing games
- 21st in Maryland history with 1,648 career rushing yards
- 2019 Maxwell Award Watch List 2019 Doak Walker Award Candidate
- 2019 Phil Steele Preseason All-Big Ten Second Team
- 2018 FWAA Freshman All-American
- 2018 All-Big Ten Second Team (Media)
- 2018 All-Big Ten Third Team (Coaches) 2018 Associated Press All-Big Ten Second Team
- 2018 Phil Steele All-Big Ten Second Team
- Big Ten Freshman of the Week (9/24/18, 11/19/18)
- Set the Maryland record for single-season rushing yards by a freshman (1,034)

PERSONAL

- Attended DeMatha Catholic HS (Hyattsville, Md.)
- Consensus 4-star recruit according to all major recruiting databases
- Rated the third-best running back nationally and second-best player in the state of Maryland by 247 Sports and Rivals
- 2016 Under Armour All-American
- Missed senior season due to injury
- 2015 Second Team Washington Post All-Metro
- Ran for 527 yards and eight TDs (8.5 yards/carry) as a junior, while also catching 25 passes for 386 yards and four TDs
- 2014 Honorable Mention Washington Post All-Metro
- Rushed for 1,124 yards (10.1 yards/carry) as a sophomore, in addition to catching 15 passes for 312 yards and 12 TDs

REGULAR SEASON COMPARISON: RECEIVING - INDIANAPOLIS COLTS

DATE OPP	W/L	GP/GS	REC	YDS.	AVG.	TD	LG	TGTS	YAC
11/28/22 PIT @ IND	W	Р	2	11	5.5	0	12	2	15
TOTALS	1/0	1/0	2	11	5.5	0	12	2	15

		ANT	HONY MC	FARLAND J	IR.'S NFL R	EGULAR SEA	SON RUS	HING/REC	EIVING STA	TISTICS			
					RU	SHING				REC	EIVING		
DATE	TEAM	GP	GS	NO.	YDS.	AVG.	LG	TD	NO.	YDS.	AVG.	LG	TD
2020	Steelers	11	0	33	113	3.4	20	0	6	54	9.0	17	0
2021	Steelers	2	0	3	3	1.0	3	0	1	11	11.0	11	0
2022	Steelers	1	0	6	30	5.0	14	0	2	11	5.5	12	0
2023	Steelers	3	0	0	0	0.0	0	0	2	11	5.5	6	0
NFL TO	TALS	17	0	42	146	3.5	20	0	11	87	7.9	17	0

		A	NTHONY I	MCFARLANI	D JR.'S NFL	POSTSEASO	N RUSHII	NG/RECEI	VING STATIS	STICS			
					RU:	SHING				REC	EIVING		
DATE	TEAM	GP	GS	NO.	YDS.	AVG.	LG	TD	NO.	YDS.	AVG.	LG	TD
2020	Steelers	0	0	0	0	0.0	0	0	0	0	0.0	0	0
2021	Steelers	0	0	0	0	0.0	0	0	0	0	0.0	0	0
NFL TO	TALS	0	0	0	0	0.0	0	0	0	0	0.0	0	0

		A	NTHONY MC	FARLAND JR	'S NFL RE	GULAR SE/	ASON RETU	RN STATIST	TCS			
			KICKOFF	RETURNS					PUNT RETUR	RNS		
DATE	TEAM	RET.	YDS.	AVG.	LG	TD	NO.	FC	YDS.	AVG.	LG	TD
2020	Steelers	0	0	0.0	0	0	0	0	0	0.0	0	0
2021	Steelers	3	73	24.3	25	0	0	0	0	0.0	0	0
2022	Steelers	0	0	0.0	0	0	0	0	0	0.0	0	0
2023	Steelers	6	164	27.3	37	0	0	0	0	0.0	0	0
NFL TO	TALS	9	237	26.3	37	0	0	0	0	0.0	0	0

			ANTHONY I	MCFARLAND	JR.'S NFL	POSTSEAS	ON RETURN	STATISTIC	S			
			KICKOFF	RETURNS					PUNT RETUR	RNS		
DATE	TEAM	RET.	YDS.	AVG.	LG	TD	NO.	FC	YDS.	AVG.	LG	TD
2020	Steelers	0	0	0.0	0	0	0	0	0	0.0	0	0
2021	Steelers	0	0	0.0	0	0	0	0	0	0.0	0	0
NFL TO	TALS	0	0	0.0	0	0	0	0	0	0.0	0	0

SINGLE-GAME HIGHS: RUSHING/RECEIVING

Rush Attempts	6 at Indianapolis Colts, Nov 28, 2022 6 vs. Houston Texans, Sep 27, 2020	All-Purpose Yards	102 vs. San Francisco 49ers, Sep 10, 2023 86 at Cincinnati Bengals, Nov 28, 2021
Rushing Yards	42 vs. Houston Texans, Sep 27, 2020 30 at Indianapolis Colts, Nov 28, 2022	Kickoff Returns	3 vs. Green Bay Packers, Nov 12, 2023 3 vs. San Francisco 49ers, Sep 10, 2023
Longest Runs	20 vs. Houston Texans, Sep 27, 2020		1 more at 3.
	14 at Indianapolis Colts, Nov 28, 2022	Kickoff Return Yards	91 vs. San Francisco 49ers, Sep 10, 2023
Receptions	2 vs. San Francisco 49ers, Sep 10, 2023		73 vs. Green Bay Packers, Nov 12, 2023
	2 at Indianapolis Colts, Nov 28, 2022		1 more at 73.
	1 more at 2.	Longest Kickoff Return	37 vs. Green Bay Packers, Nov 12, 2023
Receiving Yards	17 vs. Baltimore Ravens, Dec 02, 2020		34 vs. San Francisco 49ers, Sep 10, 2023
	15 at Dallas Cowboys, Nov 08, 2020	Kickoff Return Average	30.3 vs. San Francisco 49ers, Sep 10, 2023
Longest Receptions	17 vs. Baltimore Ravens, Dec 02, 2020		24.3 vs. Green Bay Packers, Nov 12, 2023
	12 at Indianapolis Colts, Nov 28, 2022		1 more at 24.3.

2023 GAME-BY-GAME REGULAR-SEASON STATISTICS (STEELERS)

				RUS	SHING				REC	EIVING						
DATE	OPPONENT	P/S	NO.	YDS.	AVG.	LG	TD	NO.	YDS.	AVG.	LG	TD	W/L	SCORE		
09/10	49ers	Р	0	0	0.0	0	0	2	11	5.5	6	0	L	7-30		
09/24	at Raiders					IN	JURED RES	ERVE					W	23-18		
10/01	at Texans					IN	JURED RES	ERVE					L	6-30		
10/08	Ravens					IN	JURED RES	ERVE					W	17-10		
10/22	at Rams			INJURED RESERVE - DESIGNATED FOR RETURN												
10/29	Jaguars			INJURED RESERVE - DESIGNATED FOR RETURN												
11/02	Titans			INJURED RESERVE - DESIGNATED FOR RETURN INJURED RESERVE - DESIGNATED FOR RETURN												
11/12	Packers	P	0	0	0.0	0	0	0	0	0.0	0	0	W	23-19		
11/19	at Browns	P	0	0	0.0	0	0	0	0	0.0	0	0	L	10-13		
11/26	at Bengals					10	NINACTIVE	LIST					W	16-10		
12/03	Cardinals					L	10-24									
12/07	Patriots				L	18-21										
2023 TOTALS 3-0 0 0 0 0 0 2 11 5.5 6										n	6-6					

2022 GAME-BY-GAME REGULAR-SEASON STATISTICS (STEELERS)

				RU:	SHING				REC	EIVING				
DATE	OPPONENT	P/S	NO.	YDS.	AVG.	LG	TD	NO.	YDS.	AVG.	LG	TD	W/L	SCOR
09/11	at Bengals					P	RACTICE SC	QUAD					W	23-20-
09/18	Patriots					P	RACTICE SC	UAD					L	14-17
09/22	at Browns					P	RACTICE SC	QUAD					L	17-29
10/02	Jets					P	RACTICE SC	QUAD					L	20-24
10/09	at Bills					P	RACTICE SC	QUAD					L	3-38
10/16	Buccaneers					P	RACTICE SC	QUAD					W	20-18
10/23	at Dolphins		PRACTICE SQUAD PRACTICE SQUAD											10-16
10/30	at Eagles				L	13-35								
11/13	Saints		PRACTICE SQUAD											20-10
11/20	Bengals		PRACTICE SQUAD PRACTICE SQUAD											30-37
11/28	at Colts					P	RACTICE SC	QUAD					W	24-17
12/04	at Falcons					P	RACTICE SC	QUAD					W	19-16
12/11	Ravens					P	RACTICE SC	QUAD					L	14-16
12/18	at Panthers					P	RACTICE SC	QUAD					W	24-16
12/24	Raiders					P	RACTICE SC	QUAD					W	13-10
01/01	at Ravens		PRACTICE SQUAD PRACTICE SQUAD										W	16-13
01/08	Browns					P	RACTICE SC	QUAD					W	28-14
2022 TO	TALS	0-0	0	0	0.0	0	0	0	0	0.0	0	0	9-8	

2021 GAME-BY-GAME REGULAR-SEASON STATISTICS (STEELERS)

									(,						
				RU:	SHING				REC	EIVING						
DATE	OPPONENT	P/S	NO.	YDS.	AVG.	LG	TD	NO.	YDS.	AVG.	LG	TD	W/L/T	SCORE		
09/12	at Bills					IN	JURED RES	SERVE					W	23-16		
09/19	Raiders					IN	JURED RES	SERVE					L	17-26		
09/26	Bengals					IN	JURED RES	SERVE					L	10-24		
10/03	at Packers					IN	JURED RES	SERVE					L	17-27		
10/10	Broncos					IN	JURED RES	SERVE					W	27-19		
10/17	Seahawks				INJUR	ED RESERV	/E - DESIGI	NATED FOR	RETURN				W	23-20+		
10/31	at Browns	Р	1	1	1.0	1	0	0	0	0.0	0	0	W	15-10		
11/08	Bears			ON INACTIVE LIST W 29-2												
11/14	Lions			ON INACTIVE LIST W 29-27 ON INACTIVE LIST T 16-16												
11/21	at Chargers					10	INACTIVE	E LIST					L	37-41		
11/28	at Bengals	P	2	2	1.0	3	0	1	11	11.0	11	0	L	10-41		
12/05	Ravens					10	INACTIVI	E LIST					W	20-19		
12/09	at Vikings						INACTIV	Έ					L	28-36		
12/19	Titans					10	INACTIVE	E LIST					W	19-13		
12/26	at Chiefs					RE	SERVE/CO	VID-19					L	10-36		
01/03	Browns					RE	SERVE/CO	VID-19					W	26-14		
01/09	at Ravens					10	INACTIVE	E LIST					w	16-13+		
2021 TO	TALS	2-0	3	3	1.0	3	0	1	11	11.0	11	0	9-7-1			

2021 GAME-BY-GAME POSTSEASON STATISTICS (STEELERS)

				RU:	SHING				REC	EIVING				
DATE	OPPONENT	P/S	NO.	YDS.	AVG.	LG	TD	NO.	YDS.	AVG.	LG	TD	W/L	SCORE
01/16	at Chiefs						INAC	ΓΙΥΕ					L	21-42
2021 TO	TALS	0-0	0	0	0.0	0	0	0	0	0.0	0	0	0-1	

2020 GAME-BY-GAME POSTSEASON STATISTICS (STEELERS)

				RUS	SHING				REC	EIVING				
DATE	OPPONENT	P/S	NO.	YDS.	AVG.	LG	TD	NO.	YDS.	AVG.	LG	TD	W/L	SCORE
01/10 Browns						10	NINACTIV	E LIST					L	37-48
2020 TC	2020 TOTALS 0-0		0	0	0.0	0	0	0	0	0.0	0	0	0-1	



HEIGHT: 6-5 WEIGHT: 315

BORN: September 28, 1998 COLLEGE: Texas A&M

HOW ACQUIRED: D4a 21 NFL EXPERIENCE: 3rd year

BIRTHPLACE Beaumont TX

OFFENSIVE TACKLE DAN MOORE JR.

PRO CAREER

- Has started at left tackle in 33 games
- Became the first Steelers rookie to start at left tackle since the 1970 AFL-NFL merger
- Made NFL debut in Week 1 of 2021 (at Buffalo)
- Made NFL starting debut in Week 1 of 2021 (at Buffalo)

2022 (STEELERS)

- Started all 17 regular-season games at left tackle
- Blocked for RB Najee Harris to run for 1,000-plus yards for a second consecutive season, including a season-high 111 yards in Week 17 at Baltimore
- Saw signficant improvement after the Bye Week, blocking for an average of 147 rushing yards per game and allowing the team to be held under 100 yards on the ground just once in Weeks 10 through 18
- Part of an offensive line that did not allow a sack in two games and just one sack in four games
- ◆ Played all 1,160 offensive snaps

2021 (STEELERS)

- Started 16 regular-season games at left tackle
- Blocked for 1,000-plus-yard rusher Najee Harris
- Was one of five rookie starters, marking the first time the Steelers started at least five rookies in a season opener since 1991
- Blocked for a 100-yard rusher three times (Week 5 vs. Denver; Week 10 vs. Detroit; Week 17 vs. Cleveland)
- Joined C Maurkice Pouncey to become one of two offensive linemen in franchise history to start 16 games their rookie season

- Signed a four-year contract with Pittsburgh on May 18, 2021
- Drafted by the Steelers in the fourth round (128th overall) in the 2021 NFL Draft

COLLEGE

- Played in 44 games (37 starts) at Texas A&M (2017-20)
- Started the final 36 games of his collegiate career
- Named Second-Team All-SEC as a senior in 2020 Started all 10 games and logged 691 snaps at left tackle
- Earned SEC Offensive Lineman of the Week honors for his performance against the Gamecocks
- Rolled over the Tigers defense for a season-high 313 yards rushing in the victory at Auburn
- Texas A&M offensive line was named a finalist for the Joe Moore Award

PERSONAL

- Coached by Kevin Flanigan at Beaumont West Brook Senior High School
- Rated a three-star recruit by PrepStar
- Named to the PrepStar All-Midlands Region Team
- Three-star prospect by Rivals
- Three-star by ESPN
- Rated the No. 73 offensive guard in the nation
- No. 150 in the state of Texas and No. 194 in the Midlands Region

				DAN MOORE JR.'S NFL REGULAR SEASON STATISTICS
DATE	TEAM	GP	GS	
2021	Steelers	16	16	
2022	Steelers	17	17	
2023	Steelers	12	12	
NFL TO	TALS	45	45	

				DAN MOORE JR.'S NFL POSTSEASON STATISTICS
DATE	TEAM	GP	GS	
2021	Steelers	1	1	
NFL TO	TALS	1	1	

2023 GAME-BY-GAME REGULAR-SEASON STATISTICS (STEELERS)

						T	ACKL	ES			- 1	ITERC	EPTI	ONS			0. F	UMB				ST			MIS	C		
DATE	OPPONENT	P/S	TK	S	Α	SK	YDS	TFL	YDS	QBH	NO	YDS	LG	TD	PD	FF	FR	TD	YDS	TK	S	Α	FF	FR	S	Α	W/L	SCORE
09/10	49ers	S	0	0	0	0.0	0.0	0	0	0	0	0	0	0	0	0	0	0	0	0	0	0	0	0	0	0	L	7-30
09/18	Browns	S	0	0	0	0.0	0.0	0	0	0	0	0	0	0	0	0	0	0	0	0	0	0	0	0	0	0	W	26-22
09/24	at Raiders	S	0	0	0	0.0	0.0	0	0	0	0	0	0	0	0	0	0	0	0	0	0	0	0	0	0	0	W	23-18
10/01	at Texans	S	0	0	0	0.0	0.0	0	0	0	0	0	0	0	0	0	0	0	0	0	0	0	0	0	0	0	L	6-30
10/08	Ravens											ONI	NAC'	TIVE	LIST												W	17-10
10/22	at Rams	S	0	0	0	0.0	0.0	0	0	0	0	0	0	0	0	0	0	0	0	0	0	0	0	0	0	0	W	24-17
10/29	Jaguars	S	0	0	0	0.0	0.0	0	0	0	0	0	0	0	0	0	0	0	0	0	0	0	0	0	0	0	L	10-20
11/02	Titans	S	0	0	0	0.0	0.0	0	0	0	0	0	0	0	0	0	0	0	0	0	0	0	0	0	0	0	W	20-16
11/12	Packers	S	0	0	0	0.0	0.0	0	0	0	0	0	0	0	0	0	0	0	0	0	0	0	0	0	0	0	W	23-19
11/19	at Browns	S	0	0	0	0.0	0.0	0	0	0	0	0	0	0	0	0	0	0	0	0	0	0	0	0	0	0	L	10-13
11/26	at Bengals	S	0	0	0	0.0	0.0	0	0	0	0	0	0	0	0	0	0	0	0	0	0	0	0	0	0	0	W	16-10
12/03	Cardinals	S	0	0	0	0.0	0.0	0	0	0	0	0	0	0	0	0	0	0	0	0	0	0	0	0	0	0	L	10-24
12/07	Patriots	S	0	0	0	0.0	0.0	0	0	0	0	0	0	0	0	0	0	0	0	0	0	0	0	0	0	0	L	18-21
2023 TC	TALS	12-12	0	0	0	0.0	0.0	0	0	0	0	0	0	0	0	0	0	0	0	0	0	0	0	0	0	0	7-6	

2023 GAME-BY-GAME REGULAR-SEASON STATISTICS (STEELERS)

DATE	OPPONENT	P/S		W/L	SCO
09/10	49ers	S		L	7-3
09/18	Browns	S		w	26-2
09/24	at Raiders	S		w	23-1
10/01	at Texans	S		L	6-3
10/08	Ravens		ON INACTIVE LIST	w	17-1
10/22	at Rams	S		w	24-1
10/29	Jaguars	S		L	10-2
11/02	Titans	S		w	20-1
11/12	Packers	S		w	23-1
11/19	at Browns	S		L	10-1
11/26	at Bengals	S		w	16-1
12/03	Cardinals	S		L	10-2
12/07	Patriots	S		L	18-2
2023 TO	TALS	12-12		7-6	



HEIGHT: 6-3 WEIGHT: 305 BORN: June 3, 1994

COLLEGE: Charlotte

BIRTHPLACE Greenshorn NC HOW ACQUIRED: FA '22 NFL EXPERIENCE: 7th year

DEFENSIVE TACKLE ARRY OGUNJOBI

PRO CAREER

- Has played in 92 games (79 starts) over his six-year NFL career (Cleveland, 2017-20; Cinicinnati, 2021; Pittsburgh, 2022)
- Has registered 277 tackles (162 solo), 64 quarterback hits, 48 tackles for loss, 23.0 sacks, one pass defensed and two forced fumbles
- Made NFL debut in Week 1 of 2017 (vs. Pittsburgh)
- Made NFL starting debut in Week 14 of 2017 (vs. Green Bay)
- A familiar face after spending his first five NFL seasons with the Browns (2017-20) and Bengals (2021), Ogunjobi joined Pittsburgh in June of 2022 as a free agent

2022 (STEELERS)

- Played in and started 16 games
- Registered 48 tackles (25 solo), 11 quarterback hits, seven passes defensed and 1.5 sacks
- Recorded sacks against his former team, the Cleveland Browns, in Weeks 3 (0.5) and 18 (1.0)
- Was inactive for Week 8 at Philadelphia due to injury
- Had five tackles (three solo), two tackles for loss and a quarterback hit in Week 15 at Carolina

2021 (BENGALS)

- Played and started 16 regular-season games for Cincinnati
- Totaled 49 tackles (29 solo), 12 tackles for loss, a career-high 7.0 sacks and 16 quarterback hits
- Registered sacks against Minnesota (Week 1), N.Y. Jets (Week 8), L.A. Chargers (Week 13) and San Francisco (Week 14)
- Recorded multi-sack games (1.5) against Baltimore (Week 7) and Denver (Week 15)
- Started one of Cincinnati's playoff games (Wild Card)
- Had a fumble recovery after Trey Hendrickson's strip-sack of Raiders QB Derek Carr to set up a field goal during the Bengals' playoff win against Las Vegas
- Missed the remainder of the playoffs with a foot injury

2020 (BROWNS)

- Played and started 15 regular-season games for Cleveland
- Totaled 46 tackles (23 solo), six quarterback hits, five tackles for loss, 2.5 sacks and a forced fumble
- Forced the second fumble of his career in Week 1 at Baltimore
- Recorded only full sack of the season in Week 13 at Tennessee with a seven-yard takedown of QB Ryan Tannehill in the third quarter
- Started both of Cleveland's playoff games and totaled four tackles

2019 (BROWNS)

- Played and started 15 regular-season games for Cleveland
- Missed one game (Week 12 vs. Miami) while on Reserve/Suspended by Commissioner list
- Registered 50 tackles, 5.5 sacks, 13 quarterback hits, 10 tackles for loss and one pass defensed
- Set a career-high in single-game tackles with nine in Week 14 vs. Cincinnati and added on three quarterback hits

2018 (BROWNS)

- Started all 16 regular-season games for Cleveland
- Registered a career-high 52 tackles (33 solo), 16 quarterback hits, 10 tackles for loss, 5.5 sacks and a forced fumble
- Opened the season with seven tackles, 1.0 sack, one quarterback hit and one tackle for loss vs. Pittsburgh
- Recorded first-career multi-sack game in Week 2 at New Orleans with two third-down takedowns of QB Drew Brees
- Had a season-high eight tackles, including two for loss, in Week 3 vs. N.Y. Jets
- Forced his first fumble in Week 17 at Baltimore

2017 (BROWNS)

- Played in 14 regular-season games (one start) as a rookie for Cleveland
- Registered 32 tackles (17 solo), 1.0 sack, four tackles for loss and three quarterback hits
- Made NFL debut in season opener vs. Pittsburgh and recorded four tackles
- Inactive for Week 8 vs. Minnesota and Week 10 at Detroit (groin)
- Recorded a season-high five tackles in his return from injury in Week 11 vs. Jacksonville
- Notched first career sack in Week 16 at Chicago, taking down QB Mitch Trubisky for a seven-yard loss

TRANSACTIONS

- Signed a three-year contract with Pittsburgh on March 14, 2023
- Signed a one-year contract with Pittsburgh on June 21, 2022
- Signed a one-year contract with Cincinnati on March 19, 2021 Signed a four-year contract with Cleveland on May 18, 2017
- Drafted by the Browns in the third round (65th overall) of the 2017 NFL Draft

PITTSBURGH STEELERS

COLLEGE

- ◆ Spent five seasons (2012-16) at the University of North Carolina Charlotte, with a redshirt year in 2012
- Was part of Charlotte's first-ever recruiting class; the 49ers did not have a football season during his redshirt year in 2012, as the program's inaugural football season was in 2013
- First player ever drafted into the NFL from Charlotte's football program
- Finished college career with 217 tackles, including 49 for loss, and 13.0 sacks

PERSONAL

- ✦ Hometown is Greensboro, N.C.
- Attended Ragsdale H.S. in Jamestown, N.C.
- Has gained notoriety for how he got into football he says he started playing as a 350-pound sophomore in high school because his mother took away his X-box, and then went on to lose roughly 100 pounds before his junior season and eventually earned multiple scholarship offers
- His parents, Larry and Mercy Ogunjobi, immigrated to the United States from Nigeria
- Taught himself to play the piano
- ♦ Double-major at Charlotte computer science and biology
- Last name is pronounced "0-gunn-J0-bee"

COMMUNITY

- NFL Waterboys Unites professional athletes and fans in support of a single shared cause: providing clean, accessible drinking water to communities in need.
- ♦ In March 2020, donated 100,00 meals to Greater Cleveland Food Bank
- ♦ 2018 and 2019 hosted Christmas shopping for youth
- Participated in Thanksgiving drives
- Lighthouse Youth Services System of care for 0-24 to guide and trace progress over time (mental health service, youth housing, emergency shelter, community juvenile justice services, residential treatment and foster care and adoption)
- Freestore Foodbank Provides meals to hungry children and families
- ♦ Hosts a youth football camp at former school Ragsdale High School

1 at Cincinnati Bengals, Nov 26, 2023

...1 more at 1.

Children's Camp in Guam in 2018 and 2020 with Zach Banner

REGULAR SEASON COMPARISON: DEFENSIVE - INDIANAPOLIS COLTS

			- 1	ACKLES									MISC	
DATE OPP	W/L	GP/GS	TOT	SOLO	ASST	SACK	YDS.	INT	TFL	PD	QBH	TD	FF	FR
9/24/17 CLV @ IND	L	P	2	0	2	0.0	0.0	0	0	0	0	0	0	0
11/28/22 PIT @ IND	W	S	5	3	2	0.0	0.0	0	0	0	0	0	0	0
TOTALS	1/1	2/1	7	3	4	0.0	0.0	0	0	0	0	0	0	0

			ı	LARR)	/ OGI	JNJO	BI'S I	NFL R	EGUL	AR SEA	SON I)EFE	NSIVE	E ST/	\TIS	TICS										
							TAC	CKLES				IN	ITERC	EPTI	ONS			0. F	UMB			ST			MIS	SC
DATE TEAM GP GS TK S A TFL YDS SK YDS QBH NO YDS LG TD PD FF R TD YDS TK S A FF FR 2017 Browns 14 1 32 17 15 4 21 1.0 7.0 3 0 <td< th=""><th>S</th><th>Α</th></td<>															S	Α										
2017 Browns 14 1 32 17 15 4 21 1.0 7.0 3 0 0 0 0 0 0 0 0 0 0 0 0 0 0 0 0 0															0	0										
2017 Browns 14 1 32 17 15 4 21 1.0 7.0 3 0 0 0 0 0 0 0 0 0 0 0 0 0 0 0 0 0 0															0	0										
2019	Browns	15	15	50	35	15	10	55	5.5	40.0	13	0	0	0	0	1	0	0	0	0	0 0	0 (0	0	0	0	0
2020	Browns	15	15	46	23	23	5	15	2.5	18.0	6	0	0	0	0	0	1	0	0	0	0 0	0 0	0	0	0	0
2021	Bengals	16	16	49	29	20	12	55	7.0	51.5	16	0	0	0	0	0	0	0	0	0	0 0	0 0	0	0	0	0
2022	Steelers	16	16	48	25	23	7	14	1.5	10.0	11	0	0	0	0	0	0	0	0	0	0 0	0 0	0	0	0	0
2023	Steelers	13	13	33	16	17	2	13	2.0	13.0	6	0	0	0	0	2	1	1	0	0	0 0	0	0	0	0	0
NFL TO	TALS	105	92	310	178	132	50	226	25.0	191.0	70	0	0	0	0	3	3	1	0	0	0 (0	0	0	0	0

				LA	RR۱	/ 00	GUNJ	OBI'S	NFL	POSTS	SEASO	N DE	FENS	VE S	TATI	STIC	S										
							T	ACKLE	S			- 1	NTERC	EPTI	ONS			0. F	UMB				ST			MI	SC
DATE	TEAM	GP	GS	TK	S	Α	TFL	YDS	SK	YDS	QBH	NO	YDS	LG	TD	PD	FF	FR	TD	YDS	TK	S	Α	FF	FR	S	Α
2020	Browns	2	2	4	1	3	0	0	0.0	0.0	0	0	0	0	0	0	0	0	0	0	0	0	0	0	0	0	0
2021	Bengals	1	1	0	0	0	0	0	0.0	0.0	0	0	0	0	0	0	0	1	0	11	0	0	0	0	0	0	0
NFL TO	TALS	3	3	4	1	3	0	0	0.0	0.0	0	0	0	0	0	0	0	1	0	11	0	0	0	0	0	0	0

SINGLE-GAME HIGHS: DEFENSIVE

Total Tackles	9 vs. Cincinnati Bengals, Dec 08, 2019 8 vs. New York Jets, Sep 20, 2018	Forced Fumbles	1 at Baltimore Ravens, Sep 13, 2020 1 at Baltimore Ravens, Dec 30, 2018
Solo Tackles	5 at Baltimore Ravens, Oct 24, 2021	Fumble Recoveries	1 vs. Cleveland Browns, Sep 18, 2023
	5 at Cincinnati Bengals, Dec 29, 2019	Tackles For Loss	2 at Carolina Panthers, Dec 18, 2022
Sacks	2.0 at New Orleans Saints, Sep 16, 2018		2 vs. San Francisco 49ers, Dec 12, 2021
	1.5 at Denver Broncos, Dec 19, 2021		8 more at 2.
	1 more at 1.5.		
Passes Defensed	1 vs. Arizona Cardinals, Dec 03, 2023		

SINGLE-GAME HIGHS - POSTSEASON: DEFENSIVE

Total Tackles	3 at Pittsburgh Steelers, Jan 10, 2021	Fumble Recoveries	1 vs. Las Vegas Raiders, Jan 15, 2022
	1 at Kansas City Chiefs, Jan 17, 2021	Longest Opp Fumble Return	11 vs. Las Vegas Raiders, Jan 15, 2022
Solo Tackles	1 at Kansas City Chiefs, Jan 17, 2021		

2023 GAME-BY-GAME REGULAR-SEASON STATISTICS (STEELERS)

						T/	ACKLES	3			- IN	TERC	EPT	IONS			0. F	UMB				ST			MIS	C		
DATE	OPPONENT	P/S	TK	S	Α	SK	YDS	TFL	YDS	QBH	NO	YDS	LG	TD	PD	FF	FR	TD	YDS	TK	S	Α	FF	FR	S	Α	W/L	SCORE
09/10	49ers	S	2	2	0	0.0	0.0	0	0	0	0	0	0	0	0	0	0	0	0	0	0	0	0	0	0	0	L	7-30
09/18	Browns	S	4	3	1	1.0	7.0	1	7	2	0	0	0	0	0	0	1	0	0	0	0	0	0	0	0	0	W	26-22
09/24	at Raiders	S	1	0	1	0.0	0.0	0	0	0	0	0	0	0	0	0	0	0	0	0	0	0	0	0	0	0	W	23-18
10/01	at Texans	S	4	2	2	0.0	0.0	0	0	0	0	0	0	0	0	0	0	0	0	0	0	0	0	0	0	0	L	6-30
10/08	Ravens	S	1	1	0	0.0	0.0	0	0	0	0	0	0	0	0	1	0	0	0	0	0	0	0	0	0	0	W	17-10
10/22	at Rams	S	4	2	2	1.0	6.0	1	6	1	0	0	0	0	0	0	0	0	0	0	0	0	0	0	0	0	W	24-17
10/29	Jaguars	S	5	3	2	0.0	0.0	0	0	0	0	0	0	0	0	0	0	0	0	0	0	0	0	0	0	0	L	10-20
11/02	Titans	S	5	3	2	0.0	0.0	0	0	1	0	0	0	0	0	0	0	0	0	0	0	0	0	0	0	0	W	20-16
11/12	Packers	S	1	0	1	0.0	0.0	0	0	0	0	0	0	0	0	0	0	0	0	0	0	0	0	0	0	0	W	23-19
11/19	at Browns	S	1	0	1	0.0	0.0	0	0	1	0	0	0	0	0	0	0	0	0	0	0	0	0	0	0	0	L	10-13
11/26	at Bengals	S	0	0	0	0.0	0.0	0	0	1	0	0	0	0	1	0	0	0	0	0	0	0	0	0	0	0	W	16-10
12/03	Cardinals	S	3	0	3	0.0	0.0	0	0	0	0	0	0	0	1	0	0	0	0	0	0	0	0	0	0	0	L	10-24
12/07	Patriots	S	2	0	2	0.0	0.0	0	0	0	0	0	0	0	0	0	0	0	0	0	0	0	0	0	0	0	L	18-21
2023 TC	TALS	13-13	33	16	17	2.0	13.0	2	13	6	0	0	0	0	2	1	1	0	0	0	0	0	0	0	0	0	7-6	

2022 GAME-BY-GAME REGULAR-SEASON STATISTICS (STEELERS)

										-			-						.,									
						TA	CKLES	8			IN	TERC	EPTI	ONS			0. F	UMB				ST			MIS	C		
DATE	OPPONENT	P/S	TK	S	Α	SK	YDS	TFL	YDS	QBH	NO	YDS	LG	TD	PD	FF	FR	TD	YDS	TK	S	Α	FF	FR	S	Α	W/L	SCORE
09/11	at Bengals	S	4	3	1	0.0	0.0	1	0	1	0	0	0	0	0	0	0	0	0	0	0	0	0	0	0	0	W	23-20+
09/18	Patriots	S	3	0	3	0.0	0.0	0	0	0	0	0	0	0	0	0	0	0	0	0	0	0	0	0	0	0	L	14-17
09/22	at Browns	S	2	0	2	0.5	4.0	0	0	2	0	0	0	0	0	0	0	0	0	0	0	0	0	0	0	0	L	17-29
10/02	Jets	S	3	1	2	0.0	0.0	0	0	2	0	0	0	0	0	0	0	0	0	0	0	0	0	0	0	0	L	20-24
10/09	at Bills	S	0	0	0	0.0	0.0	0	0	0	0	0	0	0	0	0	0	0	0	0	0	0	0	0	0	0	L	3-38
10/16	Buccaneers	S	4	3	1	0.0	0.0	1	0	2	0	0	0	0	0	0	0	0	0	0	0	0	0	0	0	0	W	20-18
10/23	at Dolphins	S	3	2	1	0.0	0.0	0	0	0	0	0	0	0	0	0	0	0	0	0	0	0	0	0	0	0	L	10-16
10/30	at Eagles										-	ON IN	ACTI	VE L	IST .												L	13-35
11/13	Saints	S	3	1	2	0.0	0.0	0	0	0	0	0	0	0	0	0	0	0	0	0	0	0	0	0	0	0	W	20-10
11/20	Bengals	S	1	0	1	0.0	0.0	0	0	1	0	0	0	0	0	0	0	0	0	0	0	0	0	0	0	0	L	30-37
11/28	at Colts	S	5	3	2	0.0	0.0	0	0	0	0	0	0	0	0	0	0	0	0	0	0	0	0	0	0	0	W	24-17
12/04	at Falcons	S	4	4	0	0.0	0.0	1	3	0	0	0	0	0	0	0	0	0	0	0	0	0	0	0	0	0	W	19-16
12/11	Ravens	S	2	0	2	0.0	0.0	0	0	0	0	0	0	0	0	0	0	0	0	0	0	0	0	0	0	0	L	14-16
12/18	at Panthers	S	5	3	2	0.0	0.0	2	2	1	0	0	0	0	0	0	0	0	0	0	0	0	0	0	0	0	W	24-16
12/24	Raiders	S	4	3	1	0.0	0.0	1	3	1	0	0	0	0	0	0	0	0	0	0	0	0	0	0	0	0	W	13-10
01/01	at Ravens	S	2	1	1	0.0	0.0	0	0	0	0	0	0	0	0	0	0	0	0	0	0	0	0	0	0	0	W	16-13
01/08	Browns	S	3	1	2		6.0	1	6	1	0	0	0	0	0	0	0	0	0	0	0	0	0	0	0	0	W	28-14
2022 TO	TALS	16-16	48	25	23	1.5	10.0	7	14	11	0	0	0	0	0	0	0	0	0	0	0	0	0	0	0	0	9-8	
+ - Overtin	ne																											

2021 GAME-BY-GAME REGULAR-SEASON STATISTICS (BENGALS)

						T/	CKLES				IN	TERC	EPTI	ONS			0. F	UMB				ST			MIS	C		
DATE	OPPONENT	P/S	TK	S	Α	SK	YDS	TFL	YDS	QBH	NO	YDS	LG	TD	PD	FF	FR	TD	YDS	TK	S	Α	FF	FR	S	Α	W/L	SCORE
09/12	Vikings	S	6	4	2	1.0	9.0	2	12	1	0	0	0	0	0	0	0	0	0	0	0	0	0	0	0	0	W	27-24+
09/19	at Bears	S	4	1	3	0.0	0.0	1	5	0	0	0	0	0	0	0	0	0	0	0	0	0	0	0	0	0	L	17-20
09/26	at Steelers	S	3	2	1	0.0	0.0	1	0	0	0	0	0	0	0	0	0	0	0	0	0	0	0	0	0	0	W	24-10
09/30	Jaguars	S	3	2	1	0.0	0.0	0	0	0	0	0	0	0	0	0	0	0	0	0	0	0	0	0	0	0	W	24-21
10/10	Packers	S	0	0	0	0.0	0.0	0	0	0	0	0	0	0	0	0	0	0	0	0	0	0	0	0	0	0	L	22-25+
10/17	at Lions	S	3	2	1	0.0	0.0	0	0	0	0	0	0	0	0	0	0	0	0	0	0	0	0	0	0	0	W	34-11
10/24	at Ravens	S	6	5	1	1.5	5.5	2	5	2	0	0	0	0	0	0	0	0	0	0	0	0	0	0	0	0	W	41-17
10/31	at Jets	S	5	3	2	1.0	5.0	1	5	2	0	0	0	0	0	0	0	0	0	0	0	0	0	0	0	0	L	31-34
11/07	Browns	S	2	1	1	0.0	0.0	0	0	0	0	0	0	0	0	0	0	0	0	0	0	0	0	0	0	0	L	16-41
11/21	at Raiders	S	2	0	2	0.0	0.0	0	0	1	0	0	0	0	0	0	0	0	0	0	0	0	0	0	0	0	W	32-13
11/28	Steelers	S	1	1	0	0.0	0.0	0	0	1	0	0	0	0	0	0	0	0	0	0	0	0	0	0	0	0	W	41-10
12/05	Chargers	S	2	1	1	1.0	9.0	1	9	2	0	0	0	0	0	0	0	0	0	0	0	0	0	0	0	0	L	22-41
12/12	49ers	S	4	3	1	1.0	9.0	2	10	1	0	0	0	0	0	0	0	0	0	0	0	0	0	0	0	0	L	23-26+
12/19	at Broncos	S	4	1	3	1.5	14.0	1	9	3	0	0	0	0	0	0	0	0	0	0	0	0	0	0	0	0	W	15-10
12/26	Ravens	S	0	0	0	0.0	0.0	0	0	1	0	0	0	0	0	0	0	0	0	0	0	0	0	0	0	0	W	41-21
01/02	Chiefs	S	4	3	1	0.0	0.0	1	0	2	0	0	0	0	0	0	0	0	0	0	0	0	0	0	0	0	W	34-31
01/09	at Browns											DID	NOT	PLA'	′ ′												L	16-21
2021 TO		16-16	49	29	20	7.0	51.5	12	55	16	0	0	0	0	0	0	0	0	0	0	0	0	0	0	0	0	10-7	
+ - Overtin	ne																											

2020 GAME-BY-GAME REGULAR-SEASON STATISTICS (BROWNS)

																	•		•									
						TA	CKLE	S			IN	ITERC	EPT	ONS		1	0. F	UMB				ST.			MIS	C		
DATE	OPPONENT	P/S	TK	S	Α	SK	YDS	TFL	YDS	QBH	NO	YDS	LG	TD	PD	FF	FR	TD	YDS	TK	S	Α	FF	FR	S	Α	W/L	SCORE
09/13	at Ravens	S	3	3	0	0.0	0.0	1	2	0	0	0	0	0	0	1	0	0	0	0	0	0	0	0	0	0	L	6-38
09/17	Bengals	S	1	0	1	0.0	0.0	0	0	0	0	0	0	0	0	0	0	0	0	0	0	0	0	0	0	0	W	35-30
09/27	Football Team	S	4	2	2	0.0	0.0	1	0	0	0	0	0	0	0	0	0	0	0	0	0	0	0	0	0	0	W	34-20
10/04	at Cowboys	S	2	0	2	0.0	0.0	0	0	0	0	0	0	0	0	0	0	0	0	0	0	0	0	0	0	0	W	49-38
10/11	Colts											- 11	IACT	IVE													W	32-23
10/18	at Steelers	S	5	4	1	0.0	0.0	1	3	0	0	0	0	0	0	0	0	0	0	0	0	0	0	0	0	0	L	7-38
10/25	at Bengals	S	4	2	2	0.0	0.0	0	0	0	0	0	0	0	0	0	0	0	0	0	0	0	0	0	0	0	W	37-34
11/01	Raiders	S	4	2	2	0.0	0.0	0	0	0	0	0	0	0	0	0	0	0	0	0	0	0	0	0	0	0	L	6-16
11/15	Texans	S	2	1	1	0.5	2.5	0	0	1	0	0	0	0	0	0	0	0	0	0	0	0	0	0	0	0	W	10-7
11/22	Eagles	S	3	0	3	0.5	5.0	0	0	1	0	0	0	0	0	0	0	0	0	0	0	0	0	0	0	0	W	22-17
11/29	at Jaguars	S	3	2	1	0.0	0.0	0	0	0	0	0	0	0	0	0	0	0	0	0	0	0	0	0	0	0	W	27-25
12/06	at Titans	S	2	1	1	1.0	7.0	1	7	1	0	0	0	0	0	0	0	0	0	0	0	0	0	0	0	0	W	41-35
12/14	Ravens	S	4	2	2	0.0	0.0	0	0	0	0	0	0	0	0	0	0	0	0	0	0	0	0	0	0	0	L	42-47
12/20	at Giants	S	3	1	2	0.5	3.5	1	3	2	0	0	0	0	0	0	0	0	0	0	0	0	0	0	0	0	W	20-6
12/27	at Jets	S	4	2	2	0.0	0.0	0	0	0	0	0	0	0	0	0	0	0	0	0	0	0	0	0	0	0	L	16-23
01/03	Steelers	S	2	1	1	0.0	0.0	0	0	1	0	0	0	0	0	0	0	0	0	0	0	0	0	0	0	0	W	24-22
2020 TO	TAIS	15-15	46	23	23	2.5	18 0	5	15	6	0	0	0	n	n	1	0	0	0	n	n	n	n	0	n	n	11-5	

2019 GAME-BY-GAME REGULAR-SEASON STATISTICS (BROWNS)

																	•											
						TA	CKLES	3			IN	TERC	EPTI	ONS			0. F	UMB				ST			MIS	C		
DATE	OPPONENT	P/S	TK	S	Α	SK	YDS	TFL	YDS	QBH	NO	YDS	LG	TD	PD	FF	FR	TD	YDS	TK	S	Α	FF	FR	S	Α	W/L	SCORE
09/08	Titans	S	4	3	1	1.0	10.0	1	10	1	0	0	0	0	0	0	0	0	0	0	0	0	0	0	0	0	L	13-43
09/16	at Jets	S	4	2	2	0.0	0.0	0	0	1	0	0	0	0	0	0	0	0	0	0	0	0	0	0	0	0	W	23-3
09/22	Rams	S	3	2	1	1.0	9.0	- 1	9	1	0	0	0	0	0	0	0	0	0	0	0	0	0	0	0	0	L	13-20
09/29	at Ravens	S	4	4	0	1.0	0.0	- 1	2	1	0	0	0	0	0	0	0	0	0	0	0	0	0	0	0	0	W	40-25
10/07	at 49ers	S	3	3	0	0.0	0.0	2	8	1	0	0	0	0	0	0	0	0	0	0	0	0	0	0	0	0	L	3-31
10/13	Seahawks	S	1	1	0	0.0	0.0	0	0	1	0	0	0	0	0	0	0	0	0	0	0	0	0	0	0	0	L	28-32
10/27	at Patriots	S	3	3	0	0.0	0.0	0	0	0	0	0	0	0	0	0	0	0	0	0	0	0	0	0	0	0	L	13-27
11/03	at Broncos	S	3	3	0	1.0	7.0	- 1	7	1	0	0	0	0	1	0	0	0	0	0	0	0	0	0	0	0	L	19-24
11/10	Bills	S	2	1	1	0.0	0.0	0	0	1	0	0	0	0	0	0	0	0	0	0	0	0	0	0	0	0	W	19-16
11/14	Steelers	S	1	1	0	1.0	10.0	- 1	10	2	0	0	0	0	0	0	0	0	0	0	0	0	0	0	0	0	W	21-7
11/24	Dolphins		l									DID	NOT	PLA'	Ϋ́											- 1	W	41-24
12/01	at Steelers	S	3	1	2	0.0	0.0	0	0	0	0	0	0	0	0	0	0	0	0	0	0	0	0	0	0	0	L	13-20
12/08	Bengals	S	9	4	5	0.5	4.0	0	0	3	0	0	0	0	0	0	0	0	0	0	0	0	0	0	0	0	W	27-19
12/15	at Cardinals	S	4	2	2	0.0	0.0	- 1	3	0	0	0	0	0	0	0	0	0	0	0	0	0	0	0	0	0	L	24-38
12/22	Ravens	S	0	0	0	0.0	0.0	0	0	0	0	0	0	0	0	0	0	0	0	0	0	0	0	0	0	0	L	15-31
12/29	at Bengals	S	6	5	1	0.0	0.0	2	6	0	0	0	0	0	0	0	0	0	0	0	0	0	0	0	0	0	L	23-33
2019 TO	TALS	15-15	50	35	15	5.5	40.0	10	55	13	0	0	0	0	1	0	0	0	0	0	0	0	0	0	0	0	6-10	

2018 GAME-BY-GAME REGULAR-SEASON STATISTICS (BROWNS)

																	-											
						TA	CKLES	3			IN	TERC	EPTI	ONS		- 1	0. F	UMB				ST			MIS	C		
DATE	OPPONENT	P/S	TK	S	Α	SK	YDS	TFL	YDS	QBH	NO	YDS	LG	TD	PD	FF	FR	TD	YDS	TK	S	Α	FF	FR	S	Α	W/L	SCORE
09/09	Steelers	S	7	3	4	1.0	10.0	1	10	1	0	0	0	0	0	0	0	0	0	0	0	0	0	0	0	0	T	21-21
09/16	at Saints	S	3	3	0	2.0	21.0	2	21	2	0	0	0	0	0	0	0	0	0	0	0	0	0	0	0	0	L	18-21
09/20	Jets	S	8	4	4	0.0	0.0	2	5	0	0	0	0	0	0	0	0	0	0	0	0	0	0	0	0	0	W	21-17
09/30	at Raiders	S	3	3	0	0.0	0.0	- 1	0	2	0	0	0	0	0	0	0	0	0	0	0	0	0	0	0	0	L	42-45+
10/07	Ravens	S	0	0	0	0.0	0.0	0	0	3	0	0	0	0	0	0	0	0	0	0	0	0	0	0	0	0	W	12-9+
10/14	Chargers	S	4	3	1	0.5	6.0	0	0	1	0	0	0	0	0	0	0	0	0	0	0	0	0	0	0	0	L	14-38
10/21	at Buccaneers	S	2	1	1	0.5	3.5	0	0	1	0	0	0	0	0	0	0	0	0	0	0	0	0	0	0	0	L	23-26+
10/28	at Steelers	S	2	2	0	0.0	0.0	0	0	0	0	0	0	0	0	0	0	0	0	0	0	0	0	0	0	0	L	18-33
11/04	Chiefs	S	2	2	0	0.0	0.0	- 1	1	1	0	0	0	0	0	0	0	0	0	0	0	0	0	0	0	0	L	21-37
11/11	Falcons	S	4	2	2	0.5	3.0	0	0	2	0	0	0	0	0	0	0	0	0	0	0	0	0	0	0	0	W	28-16
11/25	at Bengals	S	3	2	1	0.0	0.0	- 1	4	0	0	0	0	0	0	0	0	0	0	0	0	0	0	0	0	0	W	35-20
12/02	at Texans	S	0	0	0	0.0	0.0	0	0	0	0	0	0	0	0	0	0	0	0	0	0	0	0	0	0	0	L	13-29
12/09	Panthers	S	4	0	4	0.0	0.0	0	0	0	0	0	0	0	0	0	0	0	0	0	0	0	0	0	0	0	W	26-20
12/15	at Broncos	S	3	3	0	0.0	0.0	0	0	1	0	0	0	0	0	0	0	0	0	0	0	0	0	0	0	0	W	17-16
12/23	Bengals	S	4	4	0	1.0	8.0	2	12	1	0	0	0	0	0	0	0	0	0	0	0	0	0	0	0	0	W	26-18
12/30	at Ravens	S	3	1	2	0.0	0.0	0	0	0	0	0	0	0	0	1	0	0	0	0	0	0	0	0	0	0	L	24-26
2018 TO	TALS	16-16	52	33	19	5.5	51.5	10	53	15	0	0	0	0	0	1	0	0	0	0	0	0	0	0	0	0	7-8-1	

+ - Overtime

2017 GAME-BY-GAME REGULAR-SEASON STATISTICS (BROWNS)

						TA	CKLE	S			IN	TERCI	EPTI	ONS		-	O. Fl	JMB				ST			MIS	C		
DATE	OPPONENT	P/S	TK	S	Α	SK	YDS	TFL	YDS	QBH	NO	YDS	LG	TD	PD	FF	FR	TD	YDS	TK	S	Α	FF	FR	S	Α	W/L	SCORE
09/10	Steelers	Р	4	2	2	0.0	0.0	0	0	0	0	0	0	0	0	0	0	0	0	0	0	0	0	0	0	0	L	18-21
09/17	at Ravens	P	0	0	0	0.0	0.0	0	0	1	0	0	0	0	0	0	0	0	0	0	0	0	0	0	0	0	L	10-24
09/24	at Colts	P	2	0	2	0.0	0.0	0	0	0	0	0	0	0	0	0	0	0	0	0	0	0	0	0	0	0	L	28-31
10/01	Bengals	P	3	1	2	0.0	0.0	1	5	0	0	0	0	0	0	0	0	0	0	0	0	0	0	0	0	0	L	7-31
10/08	Jets	P	1	1	0	0.0	0.0	0	0	1	0	0	0	0	0	0	0	0	0	0	0	0	0	0	0	0	L	14-17
10/15	at Texans	P	1	1	0	0.0	0.0	0	0	0	0	0	0	0	0	0	0	0	0	0	0	0	0	0	0	0	L	17-33
10/22	Titans	P	1	0	1	0.0	0.0	0	0	0	0	0	0	0	0	0	0	0	0	0	0	0	0	0	0	0	L	9-12+
10/29	Vikings											IN	IACT	IVE													L	16-33
11/12	at Lions											ON IN	ACT	VE L	ST												L	24-38
11/19	Jaguars	P	5	2	3	0.0	0.0	0	0	0	0	0	0	0	0	0	0	0	0	0	0	0	0	0	0	0	L	7-19
11/26	at Bengals	P	0	0	0	0.0	0.0	0	0	0	0	0	0	0	0	0	0	0	0	0	0	0	0	0	0	0	L	16-30
12/03	at Chargers	P	3	2	1	0.0	0.0	1	4	0	0	0	0	0	0	0	0	0	0	0	0	0	0	0	0	0	L	10-19
12/10	Packers	S	2	1	1	0.0	0.0	0	0	0	0	0	0	0	0	0	0	0	0	0	0	0	0	0	0	0	L	21-27+
12/17	Ravens	Р	4	3	1	0.0	0.0	0	0	0	0	0	0	0	0	0	0	0	0	0	0	0	0	0	0	0	L	10-27
12/24	at Bears	Р	4	3	1	1.0	7.0	2	12	1	0	0	0	0	0	0	0	0	0	0	0	0	0	0	0	0	L	3-20
12/31	at Steelers	P	2	1	1	0.0	0.0	0	0	0	0	0	0	0	0	0	0	0	0	0	0	0	0	0	0	0	L	24-28
2017 TO	TALS	14-1	32	17	15	1.0	7.0	4	21	3	0	0	0	0	0	0	0	0	0	0	0	0	0	0	0	0	0-16	

^{+ -} Overtime



OFFENSIVE LINEMAN

HEIGHT: 6-6 WEIGHT: 320 **BORN:** August 8, 1997

CHUKWUMA OKORAFOR

COLLEGE: Western Michigan

BIRTHPLACE Southfield MI HOW ACQUIRED: D3h18 NFL EXPERIENCE: 6th year

PRO CAREER

- Has played in 63 games (52 starts) over his five-year career
- Made NFL debut in Week 1 of 2018 (at Cleveland)
- Made NFL starting debut in Week 1 of 2018 (at Cleveland)

2022 (STEELERS)

- Started all 17 regular-season games at right tackle
- Blocked for RB Najee Harris to run for 1,000-plus yards for a second consecutive season, including a season-high 111 yards in Week 17 at
- Saw signficant improvement after the Bye Week, blocking for an average of 147 rushing yards per game and allowing the team to be held under 100 yards on the ground just once in Weeks 10 through 18
- Part of an offensive line that did not allow a sack in two games and just one sack in four games
- Missed just one of 1,160 offensive snaps

2021 (STEELERS)

- Played in and started 16 regular-season games
- Left the Week 3 game vs Cincinnati with a possible concussion and did not return
- Inactive in Week 4 at Green Bay due to a concussion

2020 (STEELERS)

- Played in 16 regular-season games (15 starts)
- Part of an offensive line that surrendered just 14 sacks, which was the lowest total in the NFL
- The 14 sacks allowed by the Steelers were the fewest allowed by the team and tied for the ninth fewest allowed in the League since 1982 when sacks became an official statistic
 - Steelers allowed 1.0 sack or less in 12 games this season, including six games without a sack
- Pittsburgh did not allow a sack over a five-game stretch (Nov. 8-Dec. 7)
- The five-game streak without surrendering a sack is the franchise's longest streak since 1982 when sacks became an official statistic
- The five-game streak without allowing a sack is tied for the third longest in the NFL since 1982 when sacks became an official statistic

2019 (STEELERS)

◆ Started at right tackle in his only appearance of the season in Week 10 vs. L.A. Rams

2018 (STEELERS)

- Played in 13 regular-season games (three starts)
- Started in Week 1 at Cleveland, Week 8 vs. Cleveland and Week 12 at Denver

TRANSACTIONS

- Signed a three-year extension with Pittsburgh on March 14, 2022
- Signed a four-year contract with Pittsburgh on May 22, 2018
- Drafted by the Steelers with the second of their two third-round selections (92nd overall) of the 2018 NFL Draft

COLLEGE

- Started 39 consecutive games of his last three years at Western Michigan (2015-17)
- Tabbed a first-team All-American selection by FWAA and Phil Steele in 2017, adding second-team All-American honors by Sports Illustrated
- One of six semifinalists for the Outland Trophy in 2017
- Started all 12 games at left tackle in 2017, helping pave the way for seven different players to record 26 total rushing TDs Made 14 starts at left tackle in 2016, earning first team All-Mid-American Conference honors
- Part of an offensive line that yielded just 16 sacks in 2016, the 13th-fewest in the country
- started all 13 games at right tackle in 2015, helping block for MAC Freshman of the Year Jamauri Bogan, who finished with 1,051 rushing yards and
- 16 TD runs
- Played in 12 games in 2014 freshman year

PERSONAL

- Attended Southfield High School (Southfield, Mich.)
- Ranked as the 11th best recruit in the state of Michigan
- Named an All-American in 2013
- Full name: Chukwuma Okorafor

CHUKWUMA OKORAFOR'S NFL REGULAR SEASON STATISTICS							
DATE	TEAM	GP	GS				
2018	Steelers	13	3				
2019	Steelers	1	1				
2020	Steelers	16	15				
2021	Steelers	16	16				
2022	Steelers	17	17				
2023	Steelers	11	7				
NFL TO	NFL TOTALS 74 59		59				

CHUKWUMA OKORAFOR'S NFL POSTSEASON STATISTICS								
DATE	TEAM	GP	GS					
2020 2021	Steelers	1	1					
2021	Steelers	1	1					
NFL TO	NFL TOTALS 2		2					

2023 GAME-BY-GAME REGULAR-SEASON STATISTICS (STEELERS)

DATE	OPPONENT	P/S		W/L	SCORE
09/10	49ers	S		1.72	7-30
09/18	Browns	S		l w	26-22
09/24	at Raiders	S		W	23-18
10/01	at Texans	S		L	6-30
10/08	Ravens	S		W	17-10
10/22	at Rams	S		w	24-17
10/29	Jaguars	S		L	10-20
11/02	Titans	P		W	20-16
11/12	Packers	P		W	23-19
11/19	at Browns		DID NOT PLAY (NON-INJURY)	L	10-13
11/26	at Bengals		DID NOT PLAY (NON-INJURY)	w	16-10
12/03	Cardinals	Р		L	10-24
12/07	Patriots	Р		L	18-21
2023 TOTALS		11-7		7-6	



BIRTHPLACE Pompano Beach FL HOW ACQUIRED: FA '23 NFL EXPERIENCE: 13th year

> AP AP AP 91 93 95 91 92 93 94 95 96 97 98

PRO CAREER

- Has played in 184 games (184 starts) over his 12-year NFL career (Arizona, 2011-20; Minnesota, 2021-22)
- Has registered 607 tackles (534 solo), 111 passes defensed, 34 interceptions, 15 tackles for loss, two forced fumbles, four quarterback hurries, 4.0 sacks and 12 fumble recoveries
- Was named to the Pro Bowl in eight-consecutive seasons (2011-18) and First-Team All-Pro in three seasons (2011, 2013, 2015)
- His 34 interceptions are tied with Minnesota's Harrison Smith for the most by any active player
- His 111 passes defensed rank third-most by any active player
- His 28 regular-season interceptions for Arizona rank sixth-most in Cardinals history
- Named to the 2010s All-Decade Team by the Pro Football Hall of Fame's 48-member selection committee
- Has at least one interception each of his 11 seasons, the NFL's second-longest active streak
- Has played in at least 16 regular-season games in 10 of his 12 years in the League Five-time team captain (2013, 2015-18)
- Named Arizona's Walter Payton NFL Man of the Year nominee in 2015 and 2017
- Arizona's recipient of the 2016 Ed Block Courage Award
- Nominated for the 2017 Art Rooney Sportsmanship Award
- Made NFL and starting debut in Week 1 of 2011 (vs. Carolina)

2022 (VIKINGS)

- ◆ Played in and started all 17 regular-season games
- Registered 66 tackles (56 solo), five INTs and three TFL
- His five INTs were his second-most in a single season and the most he's recorded in a single season since 2012
- Only player in the League with 15 or more PD, five INTs and three TFL
- Recorded the third blocked field goal of his career in Week 2 at Philadelphia
- Tallied his 100th career pass defensed in Week 4 vs. New Orleans
- Tied a single-game career-high for PD (three) in Weeks 6 and 8, marking eight times in his career where he has recorded at least three PD in a game
- ◆ Recorded a career-high 10 PD through the first seven games of the season
- Finished Week 10 at Buffalo with four tackles, two INTs and two PD, the third game in his career with multiple INTs
- Recorded a career-high two TFL in Week 11 vs. Dallas

2021 (VIKINGS)

- Played in and started 13 games
- Finished with 45 tackles (34 solo), five PD, two TFL and one INT returned for a TD
- Spent Weeks 7 through 10 on injured reserve
- Missed Week 13 on the Reserve/COVID-19 list
- Returned an interception 66 yards for a touchdown in Week 18 vs. Chicago to mark his 11th-consecutive season with an INT and the 29th pick-six of his career

2020 (CARDINALS)

- Started all 16 regular-season games
- Recording 61 tackles (52 solo), 8 PD and 3 INTs

2019 (CARDINALS)

- Played in and started 10 regular-season games after being activated in Week 7
- Totaled 53 tackles, three TFL, 1.0 sack, two INTs, seven PBUs and a FF
- Earned NFC Defensive Player of the Week honors in Week 15 vs. Cleveland after intercepting a QB Baker Mayfield pass in the end zone and allowing just five receptions for 38 yards and a 15.3 passer rating on 12 targets with three tackles and one TFL

2018 (CARDINALS)

- Started all 16 games for the eighth-straight year
- Recorded 51 tackles, two TFL, 1.0 sack, two INTs, five PD and one FR
- Selected as a team captain for the fourth consecutive season (fifth time in his career)
- Became the first player in franchise history selected to the Pro Bowl in each of his opening eight NFL seasons, joining HOFers Jim Brown and Barry Sanders as the only players in NFL history named to eight Pro Bowls before their 29th birthday
- Played the second-most snaps (1,107) among NFL CBs and allowed just 364 receiving yards and two TDs on 30 receptions, the fewest catches allowed among CBs who played at least 80 percent of defensive snaps, according to Pro Football Focus

2017 (CARDINALS)

- Started all 16 games for the seventh consecutive year
- Totaled 33 tackles, one INT, nine PD and one FR for the NFL's sixth-ranked defense
- Selected as a team captain for the third straight season (fourth time in his career)
- Earned seventh consecutive Pro Bowl selection and sixth straight as a CB, joining HOF RBs Jim Brown and Barry Sanders as the only players in NFL history to be named to the Pro Bowl eight times before their 28th birthday
- Selected as Cardinals nominee for the 2017 Art Rooney Sportsmanship Award and the Arizona Cardinals' Walter Payton NFL Man of the Year for the second time (2015)
- Faced the fewest targets (60) and allowed the fewest receptions (28) among CBs with 500-plus snaps in 2017, according to PFF

UPDATED PLAYER BIOS Steelers

2016 (CARDINALS)

- ♦ Started all 16 games for the sixth consecutive year since being drafted
- * Recorded 46 tackles, three INTs, and eight PD
- ♦ Voted a team captain for the third time overall and second straight season
- Earned sixth consecutive Pro Bowl and fifth straight at CB
- ◆ Joined Hall of Fame HB Ollie Matson as only players in franchise history selected to the Pro Bowl each of their first six NFL seasons
- Became fifth player in Cardinals history to be selected to six-straight Pro Bowls
- Selected as Cardinals Ed Block Courage Award Winner for his battle with diabetes

2015 (CARDINALS)

- Started every game for the fifth-straight season
- ♦ Notched 35 tackles, two INTs, 10 PD and one FF
- ◆ Added three tackles, one INT and one PD in two playoff games
- Selected as a team captain for the second time in his career (2013)
- ◆ Named the Arizona Cardinals' Walter Payton NFL Man of the Year
- ♦ Selected to fifth consecutive Pro Bowl (fourth-straight at CB); joined Hall of Famer Ollie Matson as only players in franchise history to earn Pro Bowls in each of their first five NFL seasons
- ◆ A First-Team AP All-Pro selection, his third career All-Pro honor (2011 at KR, 2013 at CB), and earned PFWA All-NFL honors
- Led the team with five solo tackles and added one PD and his first career forced fumble at St. Louis in Week 13
- ◆ Had three tackles, an INT that he returned 72 yards and one PD in the NFC Championship Game at Carolina

2014 (CARDINALS)

- ♦ Started all 16 games for the fourth consecutive season
- Totaled 46 tackles, three INTs, eight PD, 1.0 sack and one QB hit
- His three INTs tied for second on the team
- ★ Earned fourth-straight Pro Bowl selection overall and third at CB
- Recorded two INTs in the fourth quarter on back-to-back possessions vs. St. Louis (11/9), returning the second one 30 yards for his first career INT return TD, marking his second career multi-INT game
- ♦ Became the sixth player in franchise history with multiple INTs in each of his first four seasons
- + Added two tackles and one PD to be named NFC Defensive Player of the Week for the second time in his career

2013 (CARDINALS)

- Started all 16 games for the third straight season
- Chosen by his teammates as a team captain for the first time in his career
- Selected to the Pro Bowl for third straight year and was named First-Team AP All-Pro at CB, his second career All-Pro honor after being named as a kick returner in 2011
- Tied for second on the team with three INTs.
- Recorded a team-leading and career-high 30 passes defensed
- · Served as team's top punt returner
- Also saw action on offense throughout the season, catching six passes for 54 yards, running for 21 yards on four carries and completing a 17-yard pass
- Caught a 17-yard pass and completed a 17-yard pass to WR Kerry Taylor in Week 2 vs. Detroit, making him the first NFL defender to catch a pass and complete a pass in the same game since the 1970 merger

2012 (CARDINALS)

- ♦ Started all 16 games for the second straight season
- Led the team and finished fourth in the NFL with seven INTs
- Selected to the Pro Bowl as a CB, joining Hall of Famer Rod Woodson as the only players in NFL history to be named to the Pro Bowl as both a
 defender and kick returner
- ◆ Totaled 59 tackles, a team-high 17 PD and one FR
- Added on 51 punt returns for 426 yards (8.4 avg.), three catches for 11 yards and two carries for 13 yards on offense
- Recovered a fumble by WR Legedu Naanee and returned it 60 yards in the fourth quarter vs. Miami in Week 4, the first fumble recovery of his career
- Recorded an INT in his fourth-straight game vs. Detroit in Week 15, picking off QB Matthew Stafford in the second quarter to set up a go-ahead TD to become the first Cardinals player with an INT in four straight games since Aeneas Williams in 1994

2011 (CARDINALS)

- Started all 16 games at CB and had a record-setting season returning punts, with four TDs and 699 yards on 44 returns
- → Tied the NFL single-season record and set the franchise all-time record with four punt return TDs
- Established an NFL rookie record with 699 punt return yards, which is also a franchise single-season record and ranks as the second highest single-season total in NFL history (Desmond Howard, 875, 1996)
- Led the league with four punt-return TDs and 699 yards and ranked second with a 15.9 average
- Selected to the Pro Bowl as a kick returner, becoming the 1st Cardinals rookie since Anguan Boldin (2003) to earn Pro Bowl honors; joined Johnny Bailey (1992) and Vai Sikahema (1986-87) as the only players in franchise history to be named to the Pro Bowl as a kick returner
- Named to the AP All-Pro team as a kick returner, the only rookie named to the team
- ♦ Blocked two FGs, helping the Cardinals lead the NFL with five blocked FGs on the season

TRANSACTIONS

- Signed a two-year contract with Pittsburgh on March 13, 2023
- Signed a one-year contract with Minnesota on March 30, 2022
- Signed a one-year contract with Minnesota on March 17, 2021
- Signed a five-year extension with Arizona on July 30, 2014
- Arizona exercised their fifth-year option on April 21, 2014
 Signed a four-year contract with Arizona on July 30, 2011
- Drafted by Arizona in the first round (fifth overall) of the 2011 NFL Draft

COLLEGE

- Played in 39 games (30 starts) as a three-year starter at LSU (2008-10)
- Finished with 135 tackles, 22 pass breakups, seven interceptions, three tackles for loss, two quarterback hits, one forced fumble and one fumble
- Scored touchdowns three different ways during his LSU career; punt return (two), interception and return of a blocked field goal
- One of the nation's most decorated collegiate players in 2010, winning both the Bednarik Award (nation's top defender) and the Thorpe Award (nation's top defensive back) as well as a unanimous First Team All-American selection
- First LSU player to win either award and the first defensive back to win the Bednarik Award since Michigan's Charles Woodson in 1997
- Earned SEC Defensive Player of the Year and Special Teams Player of the Year honors from the league's coaches in 2010
- Doubled as a return specialist for the Tigers in 2010, ranking first in the SEC and fourth in the nation in punt returns with a 16.1 average and led the league and ranked ninth in the country in kickoff returns with a 29.1 average
- Established school records with 32 kickoff returns for 932 yards, ranking first in the SEC and ninth in the country with an average of 29.1 yards per return in 2010
- His 932 kick-return yards ranked as the fifth-best total in SEC history and shattered the previous school record of 618 yards

PERSONAL

- Attended Blanche Ely High School (FL)
- Named the USA Today Defensive Player of the Year as a senior in 2007, as well as being named to the Parade All-America team and the USA Today All-America Team
- Played in the U.S. Army All-American Bowl and was one of six finalists for the U.S. Army Player of the Year Award
- Totaled 21 tackles and five interceptions as a senior, adding 733 yards rushing and 11 touchdowns on offense
- As a junior, earned All-Broward County first-team and 5A All-State second-team honors after totaling seven interceptions and 37 tackles
- Scored six touchdowns as a junior, three on kickoff returns, two as a receiver and one on the ground Rushed for 213 yards on just 10 carries as a running back
- Cousin of former NFL CB Bryant McFadden, CB Walter McFadden, WR Santana Moss and WR Sinorice Moss

- Established the Patrick Peterson Foundation for Success in 2013, which aims to provide low-income and inner-city youth with opportunities and resources to reach their full potential
- Two-time Walter Payton Man of the Year with the Arizona Cardinals (2015, 2017)
- Nominated for the 2017 Art Rooney Sportsmanship Award
- Arizona's recipient of the 2016 Ed Block Courage Award
- Launched the foundation's signature program. "Patrick's Corner," a literacy program that has placed 14 libraries in schools and inner-city community
- Donated \$1 million to LSU's weight room that is now named after him
- Launched the "Pick Up a Book" initiative within the Phoenix community, designed to bring families, schools and communities together to support children's literacy development
- In 2020, kicked off his "P2 Tuesdays" to help fight hunger and homelessness in the Phoenix community through a year-long meal distribution program set out to feed more than 400 people in the Greater-Phoenix area
- Expanded upon the foundation's signature program through a community partnership with Arizona non-profit Furnishing Dignity, implementing mini Patrick's Corners into the homes of families who need furnishings and other essential household items
- Visited Haiti in 2017 with his wife, Antonique, as guests of Mission of Hope to visit schools, help children read and write and play soccer and
- Hosts an annual "Shop with a Jock" event at Walmart for 50 low-income and at-risk inner-city families
- Hosts an annual Celebrity Golf Tournament to raise funds for his foundation
- Joined forces with Tyrann Mathieu to purchase school supplies and clothing for 700 children, including 100 kids from the Boys & Girls Club of Baton Rouge, after floods ravaged Louisiana in 2016
- Helped raise more than \$40,000 for the Baton Rouge Area Foundation
- Hosts an annual "Thanksgiving Giveaway" where he partners with the United Food Bank of Arizona to provide Thanksgiving meals to 221 Arizona families in need

REGILIAR SEASON COMPARISON: DEFENSIVE - INDIANAPOLIS COLTS

			1	TACKLES									MISC	
DATE OPP	W/L	GP/GS	TOT	SOLO	ASST	SACK	YDS.	INT	TFL	PD	QBH	TD	FF	FR
11/24/13 ARZ vs. IND	W	S	3	3	0	0.0	0.0	0	0	1	0	0	0	0
9/17/17 ARZ @ IND	W	S	3	3	0	0.0	0.0	0	0	0	0	0	0	0
12/17/22 MIN vs. IND	W	S	4	3	1	0.0	0.0	0	0	1	0	0	0	0
TOTALS	3/0	3/3	10	9	1	0.0	0.0	0	0	2	0	0	0	0

	PATRICK PETERSON'S NFL REGULAR SEASON DEFENSIVE STATISTICS TACKLES INTERCEPTIONS OF FIME ST. MI															ISTIC	S										
								KLES					NTER	CEPTI	ONS			0. F					ST			MIS	C
DATE	TEAM	GP	GS	TK	S	Α	TFL	YDS	SK	YDS	QBH	NO	YDS	LG	TD	PD	FF	FR	TD	YDS	TK	S	Α	FF	FR	S	Α
2011	Cardinals	16	16	64	59	5	1	0	1.0	4.0	1	2	1	1	0	13	0	1	0	0	0	0	0	0	1	0	0
2012	Cardinals	16	16	55	52	3	2	0	0.0	0.0	0	7	64	31	0	16	0	1	0	60	0	0	0	0	4	0	0
2013	Cardinals	16	16	42	40	2	0	0	0.0	0.0	0	3	59	43	0	13	0	0	0	0	0	0	0	0	2	0	0
2014	Cardinals	16	16	50	43	7	0	0	1.0	0.0	1	3	30	30t	1	7	0	0	0	0	0	0	0	0	0	0	0
2015	Cardinals	16	16	33	33	0	1	1	0.0	0.0	0	2	41	40	0	8	1	0	0	0	2	2	0	0	0	0	0
2016	Cardinals	16	16	50	44	6	1	1	0.0	0.0	0	3	27	25	0	6	0	0	0	0	1	1	0	0	1	0	0
2017	Cardinals	16	16	34	30	4	0	0	0.0	0.0	0	1	22	22	0	8	0	1	0	47	0	0	0	0	0	0	0
2018	Cardinals	16	16	54	45	9	2	4	1.0	0.0	1	2	0	0	0	5	0	1	0	49	0	0	0	0	0	0	0
2019	Cardinals	10	10	53	46	7	3	29	1.0	13.0	1	2	0	0	0	7	1	0	0	0	0	0	0	0	0	0	0
2020	Cardinals	16	16	61	52	9	0	0	0.0	0.0	0	3	7	7	0	8	0	0	0	0	0	0	0	0	0	0	0
2021	Vikings	13	13	45	34	11	2	3	0.0	0.0	0	1	66	66t	1	5	0	0	0	0	0	0	0	0	0	0	0
2022	Vikings	17	17	66	56	10	3	6	0.0	0.0	0	5	92	39	0	15	0	0	0	0	0	0	0	0	0	0	0
2023	Steelers	13	12	33	27	6	0	0	0.0	0.0	0	1	0	0	0	10	0	0	0	0	0	0	0	0	0	0	0
NFL TO	TALS	197	196	640	561	79	15	44	4.0	17.0	4	35	409	66T	2	121	2	4	0	156	3	3	0	0	8	0	0

2 at Buffalo Bills, Nov 13, 2022

Solo Tackles

Passes Defensed

1 at Carolina Panthers, Jan 24, 2016

				PAT	RIC	(Pl	ETERS	ON'S	NFL	POSTS	SEASO	N DI	FENS	IVE S	STAT	ISTIC	S										
							T/	CKLES					NTERC	EPTI	ONS			0. F	UMB				ST			MIS	SC
DATE	TEAM	GP	GS	TK	S	Α	TFL	YDS	SK	YDS	QBH	NO	YDS	LG	TD	PD	FF	FR	TD	YDS	TK	S	Α	FF	FR	S	Α
2014	Cardinals	1	1	4	4	0	0	0	0.0	0.0	0	0	0	0	0	0	0	0	0	0	0	0	0	0	0	0	0
2015	Cardinals	2	2	5	4	1	0	0	0.0	0.0	0	1	72	72	0	1	0	0	0	0	0	0	0	0	0	0	0
2022	Vikings	1	1	5	5	0	0	0	0.0	0.0	0	0	0	0	0	0	0	0	0	0	0	0	0	0	0	0	0
NFL TO	TALS	4	4	14	13	1	0	0	0.0	0.0	0	1	72	72	0	1	0	0	0	0	0	0	0	0	0	0	0

SINGLE-GAME HIGHS: DEFENSIVE

Interceptions

Total Tackles 8 at Dallas Cowbovs, Oct 19, 2020 Tackles For Loss 2 vs. Dallas Cowbovs, Nov 20, 2022 8 vs. Los Angeles Rams, Dec 01, 2019 1 at Philadelphia Eagles, Sep 19, 2022

...11 more at 1. 8 vs. Kansas City Chiefs, Dec 07, 2014

7 at Dallas Cowboys, Oct 19, 2020 2 vs. St. Louis Rams, Nov 09, 2014 ...6 more at 7. ...1 more at 2.

Sacks 1.0 at New York Giants, Oct 20, 2019 Interception Return Yards 66 vs. Chicago Bears, Jan 09, 2022 1.0 vs. Washington Redskins, Sep 09, 2018 46 at Buffalo Bills, Nov 13, 2022

...2 more at 1.0. 1 at Los Angeles Rams, Jan 01, 2017 Special Teams Tackles 3 vs. Arizona Cardinals, Oct 30, 2022 Paccae Defenced 1 vs. Green Bay Packers, Dec 27, 2015

3 at Miami Dolphins, Oct 16, 2022 ...1 more at 1. Special Teams Fumble Recoveries 3 vs. Miami Dolphins, Sep 30, 2012 6 more at 3

Forced Fumbles 1 at New York Giants, Oct 20, 2019 1 at Los Angeles Rams, Jan 01, 2017 1 at St. Louis Rams, Dec 06, 2015 ...4 more at 1.

Fumble Recoveries 1 at San Francisco 49ers, Oct 07, 2018 Longest Opp Fumble Return 60 vs. Miami Dolphins, Sep 30, 2012 1 at San Francisco 49ers, Nov 05, 2017 49 at San Francisco 49ers, Oct 07, 2018 ...48 more at 1.

SINGLE-GAME HIGHS - POSTSEASON: DEFENSIVE

Total Tackles 4 at Carolina Panthers, Jan 03, 2015 1 at Carolina Panthers, Jan 24, 2016 3 at Carolina Panthers, Jan 24, 2016 Interception Return Yards 72 at Carolina Panthers, Jan 24, 2016 Solo Tackles 4 at Carolina Panthers, Jan 03, 2015 3 at Carolina Panthers, Jan 24, 2016

2023 GAME-BY-GAME REGULAR-SEASON STATISTICS (STEELERS)

						T/	CKLE	S			IN	TERC	EPTI	ONS			0. F	UMB				ST			MIS	C		
DATE	OPPONENT	P/S	TK	S	Α	SK	YDS	TFL	YDS	QBH	NO	YDS	LG	TD	PD	FF	FR	TD	YDS	TK	S	Α	FF	FR	S	Α	W/L	SCORE
09/10	49ers	S	2	0	2	0.0	0.0	0	0	0	0	0	0	0	2	0	0	0	0	0	0	0	0	0	0	0	L	7-30
09/18	Browns	S	2	2	0	0.0	0.0	0	0	0	0	0	0	0	1	0	0	0	0	0	0	0	0	0	0	0	W	26-22
09/24	at Raiders	S	5	4	1	0.0	0.0	0	0	0	1	0	0	0	1	0	0	0	0	0	0	0	0	0	0	0	W	23-18
10/01	at Texans	S	5	3	2	0.0	0.0	0	0	0	0	0	0	0	1	0	0	0	0	0	0	0	0	0	0	0	L	6-30
10/08	Ravens	S	1	1	0	0.0	0.0	0	0	0	0	0	0	0	1	0	0	0	0	0	0	0	0	0	0	0	W	17-10
10/22	at Rams	S	3	3	0	0.0	0.0	0	0	0	0	0	0	0	0	0	0	0	0	0	0	0	0	0	0	0	W	24-17
10/29	Jaguars	S	2	2	0	0.0	0.0	0	0	0	0	0	0	0	0	0	0	0	0	0	0	0	0	0	0	0	L	10-20
11/02	Titans	S	3	3	0	0.0	0.0	0	0	0	0	0	0	0	1	0	0	0	0	0	0	0	0	0	0	0	W	20-16
11/12	Packers	S	2	2	0	0.0	0.0	0	0	0	0	0	0	0	1	0	0	0	0	0	0	0	0	0	0	0	W	23-19
11/19	at Browns	S	3	3	0	0.0	0.0	0	0	0	0	0	0	0	1	0	0	0	0	0	0	0	0	0	0	0	L	10-13
11/26	at Bengals	P	2	1	1	0.0	0.0	0	0	0	0	0	0	0	1	0	0	0	0	0	0	0	0	0	0	0	W	16-10
12/03	Cardinals	S	0	0	0	0.0	0.0	0	0	0	0	0	0	0	0	0	0	0	0	0	0	0	0	0	0	0	L	10-24
12/07	Patriots	S	3	3	0	0.0	0.0	0	0	0	0	0	0	0	0	0	0	0	0	0	0	0	0	0	0	0	L	18-21
2023 TO	TALS	13-12	33	27	6	0.0	0.0	0	0	0	1	0	0	0	10	0	0	0	0	0	0	0	0	0	0	0	7-6	

2022 GAME-BY-GAME REGULAR-SEASON STATISTICS (VIKINGS)

						TA	CKLES	3			IN	TERC	EPTI	ONS			0. Fl	JMB				ST			MISC	;		
DATE	OPPONENT	P/S	TK	S	Α	SK	YDS	TFL	YDS	QBH	NO	YDS	LG	TD	PD	FF	FR	TD	YDS	TK	S	Α	FF	FR	S	Α	W/L	SCORE
09/11	Packers	S	6	4	2	0.0	0.0	0	0	0	0	0	0	0	0	0	0	0	0	0	0	0	0	0	0	0	W	23-7
09/19	at Eagles	S	3	3	0	0.0	0.0	1	1	0	0	0	0	0	0	0	0	0	0	0	0	0	0	0	0	0	L	7-24
09/25	Lions	S	5	5	0	0.0	0.0	0	0	0	0	0	0	0	2	0	0	0	0	0	0	0	0	0	0	0	W	28-24
10/02	at Saints	S	3	2	1	0.0	0.0	0	0	0	0	0	0	0	2	0	0	0	0	0	0	0	0	0	0	0	W	28-25
10/09	Bears	S	4	4	0	0.0	0.0	0	0	0	0	0	0	0	0	0	0	0	0	0	0	0	0	0	0	0	W	29-22
10/16	at Dolphins	S	4	3	1	0.0	0.0	0	0	0	1	6	6	0	3	0	0	0	0	0	0	0	0	0	0	0	W	24-16
10/30	Cardinals	S	4	4	0	0.0	0.0	0	0	0	0	0	0	0	3	0	0	0	0	0	0	0	0	0	0	0	W	34-26
11/06	at Commanders	S	1	1	0	0.0	0.0	0	0	0	0	0	0	0	0	0	0	0	0	0	0	0	0	0	0	0	W	20-17
11/13	at Bills	S	4	3	1	0.0	0.0	0	0	0	2	46	39	0	2	0	0	0	0	0	0	0	0	0	0	0	W	33-30+
11/20	Cowboys	S	5	5	0	0.0	0.0	2	5	0	0	0	0	0	0	0	0	0	0	0	0	0	0	0	0	0	L	3-40
11/24	Patriots	S	3	2	1	0.0	0.0	0	0	0	0	0	0	0	0	0	0	0	0	0	0	0	0	0	0	0	W	33-26
12/04	Jets	S	3	2	1	0.0	0.0	0	0	0	0	- 1	1	0	0	0	0	0	0	0	0	0	0	0	0	0	W	27-22
12/11	at Lions	S	5	5	0	0.0	0.0	0	0	0	0	0	0	0	0	0	0	0	0	0	0	0	0	0	0	0	L	23-34
12/17	Colts	S	4	3	1	0.0	0.0	0	0	0	0	0	0	0	1	0	0	0	0	0	0	0	0	0	0	0	W	39-36+
12/24	Giants	S	4	4	0	0.0	0.0	0	0	0	1	11	11	0	1	0	0	0	0	0	0	0	0	0	0	0	W	27-24
01/01	at Packers	S	6	4	2	0.0	0.0	0	0	0	0	0	0	0	0	0	0	0	0	0	0	0	0	0	0	0	L	17-41
01/08	at Bears	S	2	2	0	0.0	0.0	0	0	0	1	28	28	0	1	0	0	0	0	0	0	0	0	0	0	0	W	29-13
2022 TO	TALS	17-17	66	56	10	0.0	0.0	3	6	0	5	92	39	0	15	0	0	0	0	0	0	0	0	0	0	0	13-4	

2021 GAME-BY-GAME REGULAR-SEASON STATISTICS (VIKINGS)

							CI III		W/IIII			02		0			٠		,									
						TA	CKLE	S			ll.	NTER	CEPTI	DNS			0. F	UMB				ST			MIS	C		
DATE	OPPONENT	P/S	TK	S	Α	SK	YDS	TFL	YDS	QBH	NO	YDS	LG	TD	PD	FF	FR	TD	YDS	TK	S	Α	FF	FR	S	Α	W/L	SCORE
09/12	at Bengals	S	1	1	0	0.0	0.0	0	0	0	0	0	0	0	0	0	0	0	0	0	0	0	0	0	0	0	L	24-27+
09/19	at Cardinals	S	2	- 1	1	0.0	0.0	0	0	0	0	0	0	0	0	0	0	0	0	0	0	0	0	0	0	0	L	33-34
09/26	Seahawks	S	2	1	1	0.0	0.0	0	0	0	0	0	0	0	0	0	0	0	0	0	0	0	0	0	0	0	W	30-17
10/03	Browns	S	2	2	0	0.0	0.0	0	0	0	0	0	0	0	0	0	0	0	0	0	0	0	0	0	0	0	L	7-14
10/10	Lions	S	3	1	2	0.0	0.0	0	0	0	0	0	0	0	2	0	0	0	0	0	0	0	0	0	0	0	W	19-17
10/17	at Panthers	S	3	2	1	0.0	0.0	1	0	0	0	0	0	0	0	0	0	0	0	0	0	0	0	0	0	0	W	34-28+
10/31	Cowboys											DID	NOT	PLAY	, .												L	16-20
11/07	at Ravens											DID	NOT	PLAY	,												L	31-34+
11/14	at Chargers											DID	NOT	PLAY	,												W	27-20
11/21	Packers											INJU	RED R	ESER'	٧E												W	34-31
11/28	at 49ers											INJU	RED R	ESER'	٧E												L	26-34
12/05	at Lions											INJU	RED R	ESER'	٧E												L	27-29
12/09	Steelers	S	5	3	2	0.0	0.0	0	0	0	0	0	0	0	0	0	0	0	0	0	0	0	0	0	0	0	W	36-28
12/20	at Bears	S	6	5	1	0.0	0.0	0	0	0	0	0	0	0	1	0	0	0	0	0	0	0	0	0	0	0	W	17-9
12/26	Rams	S	2	1	1	0.0	0.0	0	0	0	0	0	0	0	1	0	0	0	0	0	0	0	0	0	0	0	L	23-30
01/02	at Packers	S	4	3	1	0.0	0.0	0	0	0	0	0	0	0	0	0	0	0	0	0	0	0	0	0	0	0	L	10-37
01/09	Bears	S	7	6	1	0.0	0.0	0	0	0	1	66	66	1	1	0	0	0	0	0	0	0	0	0	0	0	W	31-17
2021 TO	TALS	11-11	37	26	11	0.0	0.0	1	0	0	1	66	66T	1	5	0	0	0	0	0	0	0	0	0	0	0	8-9	
+ - Overtin	ne																											

2020 GAME-BY-GAME REGULAR-SEASON STATISTICS (CARDINALS)

						. ILLU							(,													
						TA	CKLE				- IN	ITERC	EPTI	ONS			0. F	UMB				ST			MIS			
DATE	OPPONENT	P/S	TK	S	Α	SK	YDS	TFL	YDS	QBH	NO	YDS	LG	TD	PD	FF	FR	TD	YDS	TK	S	Α	FF	FR	S	Α	W/L	SCORE
09/13	at 49ers	S	0	0	0	0.0	0.0	0	0	0	0	0	0	0	1	0	0	0	0	0	0	0	0	0	0	0	W	24-20
09/20	Football Team	S	1	1	0	0.0	0.0	0	0	0	0	0	0	0	0	0	0	0	0	0	0	0	0	0	0	0	W	30-15
09/27	Lions	S	1	1	0	0.0	0.0	0	0	0	0	0	0	0	0	0	0	0	0	0	0	0	0	0	0	0	L	23-26
10/04	at Panthers	S	5	5	0	0.0	0.0	0	0	0	1	0	0	0	1	0	0	0	0	0	0	0	0	0	0	0	L	21-31
10/11	at Jets	S	3	3	0	0.0	0.0	0	0	0	0	0	0	0	0	0	0	0	0	0	0	0	0	0	0	0	W	30-10
10/19	at Cowboys	S	8	7	1	0.0	0.0	0	0	0	0	0	0	0	0	0	0	0	0	0	0	0	0	0	0	0	W	38-10
10/25	Seahawks	S	4	3	1	0.0	0.0	0	0	0	1	0	0	0	2	0	0	0	0	0	0	0	0	0	0	0	W	37-34+
11/08	Dolphins	S	6	6	0	0.0	0.0	0	0	0	0	0	0	0	0	0	0	0	0	0	0	0	0	0	0	0	L	31-34
11/15	Bills	S	2	2	0	0.0	0.0	0	0	0	1	7	7	0	2	0	0	0	0	0	0	0	0	0	0	0	W	32-30
11/19	at Seahawks	S	5	3	2	0.0	0.0	0	0	0	0	0	0	0	0	0	0	0	0	0	0	0	0	0	0	0	L	21-28
11/29	at Patriots	S	5	4	1	0.0	0.0	0	0	0	0	0	0	0	0	0	0	0	0	0	0	0	0	0	0	0	L	17-20
12/06	Rams	S	5	4	1	0.0	0.0	0	0	0	0	0	0	0	0	0	0	0	0	0	0	0	0	0	0	0	L	28-38
12/13	at Giants	S	3	2	1	0.0	0.0	0	0	0	0	0	0	0	1	0	0	0	0	0	0	0	0	0	0	0	W	26-7
12/20	Eagles	S	6	6	0	0.0	0.0	0	0	0	0	0	0	0	1	0	0	0	0	0	0	0	0	0	0	0	W	33-26
12/26	49ers	S	3	2	1	0.0	0.0	0	0	0	0	0	0	0	0	0	0	0	0	0	0	0	0	0	0	0	L	12-20
01/03	at Rams	S	4	3	1	0.0	0.0	0	0	0	0	0	0	0	0	0	0	0	0	0	0	0	0	0	0	0	L	7-18
2020 TO	2020 TOTALS 16-16					0.0	0.0	0	0	0	3	7	7	0	8	0	0	0	0	0	0	0	0	0	0	0	8-8	
+ - Overtim	ne																											

2019 GAME-BY-GAME REGULAR-SEASON STATISTICS (CARDINALS)

						T/	ACKLE	S			INT	ERC	EPTI	ONS			o. Fu	MB				ST			MIS	C		
DATE	OPPONENT	P/S	TK	S	Α	SK	YDS	TFL	YDS	QBH	NO Y	/DS	LG	TD	PD	FF	FR	TD	YDS	TK	S	Α	FF	FR	S	Α	W/L	SCORE
09/08	Lions										RES	ERVE	/LEA	GUE	SUS	P.											T	27-27+
09/15	at Ravens										RES	ERVE	/LEA	GUE	SUS	P.										- 1	L	17-23
09/22	Panthers										RES	ERVE	/LEA	GUE	SUS	P.										- 1	L	20-38
09/29	Seahawks										RES	ERVE	/LEA	GUE	SUS	P.										- 1	L	10-27
10/06	at Bengals										RES	ERVE	/LEA	GUE	SUS	P.											W	26-23
10/13	Falcons										RES	ERVE	/LEA	GUE	SUS	P.											W	34-33
10/20	at Giants	S	7	7	0	1.0	13.0	0	0	1	0	0	0	0	0	1	0	0	0	0	0	0	0	0	0	0	W	27-21
10/27	at Saints	S	6	5	1	0.0	0.0	0	0	0	1	0	0	0	1	0	0	0	0	0	0	0	0	0	0	0	L	9-31
10/31	49ers	S	3	2	1	0.0	0.0	0	0	0	0	0	0	0	0	0	0	0	0	0	0	0	0	0	0	0	L	25-28
11/10	at Buccaneers	S	3	3	0	0.0	0.0	0	0	0	0	0	0	0	0	0	0	0	0	0	0	0	0	0	0	0	L	27-30
11/17	at 49ers	S	4	4	0	0.0	0.0	0	0	0	0	0	0	0	1	0	0	0	0	0	0	0	0	0	0	0	L	26-36
12/01	Rams	S	8	5	3	0.0	0.0	1	10	0	0	0	0	0	0	0	0	0	0	0	0	0	0	0	0	0	L	7-34
12/08	Steelers	S	5	4	1	0.0	0.0	0	0	0	0	0	0	0	0	0	0	0	0	0	0	0	0	0	0	0	L	17-23
12/15	Browns	S	7	7	0	0.0	0.0	0	0	0	1	0	0	0	3	0	0	0	0	0	0	0	0	0	0	0	W	38-24
12/22	at Seahawks	S	3	3	0	0.0	0.0	1	18	0	0	0	0	0	0	0	0	0	0	0	0	0	0	0	0	0	W	27-13
12/29	at Rams	S	7	6	1	0.0	0.0	1	1	0	0	0	0	0	2	0	0	0	0	0	0	0	0	0	0	0	L	24-31
2019 TO	TALS	10-10	53	46	7	1.0	13.0	3	29	1	2	0	0	0	7	1	0	0	0	0	0	0	0	0	0	0	5-10-1	

2018 GAME-BY-GAME REGULAR-SEASON STATISTICS (CARDINALS)

	LOTO GITHE DI GITHE I													0			(0,,,		11201									
						T/	CKLE	S			- IN	TERC	EPTI	ONS			0. F	UMB				ST			MIS	C		
DATE	OPPONENT	P/S	TK	S	Α	SK	YDS	TFL	YDS	QBH	NO	YDS	LG	TD	PD	FF	FR	TD	YDS	TK	S	Α	FF	FR	S	Α	W/L	SCORE
09/09	Redskins	S	1	1	0	1.0	0.0	0	0	1	0	0	0	0	0	0	0	0	0	0	0	0	0	0	0	0	L	6-24
09/16	at Rams	S	8	6	2	0.0	0.0	1	4	0	1	0	0	0	1	0	0	0	0	0	0	0	0	0	0	0	L	0-34
09/23	Bears	S	3	3	0	0.0	0.0	0	0	0	0	0	0	0	1	0	0	0	0	0	0	0	0	0	0	0	L	14-16
09/30	Seahawks	S	5	5	0	0.0	0.0	0	0	0	0	0	0	0	0	0	0	0	0	0	0	0	0	0	0	0	L	17-20
10/07	at 49ers	S	7	5	2	0.0	0.0	1	0	0	0	0	0	0	0	0	1	0	49	0	0	0	0	0	0	0	W	28-18
10/14	at Vikings	S	5	3	2	0.0	0.0	0	0	0	0	0	0	0	0	0	0	0	0	0	0	0	0	0	0	0	L	17-27
10/18	Broncos	S	6	6	0	0.0	0.0	0	0	0	1	0	0	0	1	0	0	0	0	0	0	0	0	0	0	0	L	10-45
10/28	49ers	S	0	0	0	0.0	0.0	0	0	0	0	0	0	0	1	0	0	0	0	0	0	0	0	0	0	0	W	18-15
11/11	at Chiefs	S	4	4	0	0.0	0.0	0	0	0	0	0	0	0	0	0	0	0	0	0	0	0	0	0	0	0	L	14-26
11/18	Raiders	S	2	2	0	0.0	0.0	0	0	0	0	0	0	0	1	0	0	0	0	0	0	0	0	0	0	0	L	21-23
11/25	at Chargers	S	3	1	2	0.0	0.0	0	0	0	0	0	0	0	0	0	0	0	0	0	0	0	0	0	0	0	L	10-45
12/02	at Packers	S	1	1	0	0.0	0.0	0	0	0	0	0	0	0	0	0	0	0	0	0	0	0	0	0	0	0	W	20-17
12/09	Lions	S	2	2	0	0.0	0.0	0	0	0	0	0	0	0	0	0	0	0	0	0	0	0	0	0	0	0	L	3-17
12/16	at Falcons	S	3	3	0	0.0	0.0	0	0	0	0	0	0	0	0	0	0	0	0	0	0	0	0	0	0	0	L	14-40
12/23	Rams	S	3	3	0	0.0	0.0	0	0	0	0	0	0	0	0	0	0	0	0	0	0	0	0	0	0	0	L	9-31
12/30	at Seahawks	S	1	0	1	0.0	0.0	0	0	0	0	0	0	0	0	0	0	0	0	0	0	0	0	0	0	0	L	24-27
2018 TO	TALS	16-16	54	45	9	1.0	0.0	2	4	1	2	0	0	0	5	0	1	0	49	0	0	0	0	0	0	0	3-13	

2017 GAME-BY-GAME REGULAR-SEASON STATISTICS (CARDINALS)

					-									•			(,									
						TA	CKLE	S			IN	TERC	EPTI	ONS			0. F	UMB				ST			MIS	C		
DATE	OPPONENT	P/S	TK	S	Α	SK	YDS	TFL	YDS	QBH	NO	YDS	LG	TD	PD	FF	FR	TD	YDS	TK	S	Α	FF	FR	S	Α	W/L	SCORE
09/10	at Lions	S	1	0	1	0.0	0.0	0	0	0	0	0	0	0	1	0	0	0	0	0	0	0	0	0	0	0	L	23-35
09/17	at Colts	S	3	3	0	0.0	0.0	0	0	0	0	0	0	0	0	0	0	0	0	0	0	0	0	0	0	0	W	16-13+
09/25	Cowboys	S	2	2	0	0.0	0.0	0	0	0	0	0	0	0	0	0	0	0	0	0	0	0	0	0	0	0	L	17-28
10/01	49ers	S	4	3	1	0.0	0.0	0	0	0	0	0	0	0	1	0	0	0	0	0	0	0	0	0	0	0	W	18-15+
10/08	at Eagles	S	1	1	0	0.0	0.0	0	0	0	0	0	0	0	0	0	0	0	0	0	0	0	0	0	0	0	L	7-34
10/15	Buccaneers	S	1	1	0	0.0	0.0	0	0	0	0	0	0	0	1	0	0	0	0	0	0	0	0	0	0	0	W	38-33
10/22	at Rams	S	1	1	0	0.0	0.0	0	0	0	0	0	0	0	0	0	0	0	0	0	0	0	0	0	0	0	L	0-33
11/05	at 49ers	S	0	0	0	0.0	0.0	0	0	0	0	0	0	0	1	0	1	0	47	0	0	0	0	0	0	0	W	20-10
11/09	Seahawks	S	1	1	0	0.0	0.0	0	0	0	0	0	0	0	0	0	0	0	0	0	0	0	0	0	0	0	L	16-22
11/19	at Texans	S	2	2	0	0.0	0.0	0	0	0	1	22	22	0	3	0	0	0	0	0	0	0	0	0	0	0	L	21-31
11/26	Jaguars	S	4	3	1	0.0	0.0	0	0	0	0	0	0	0	0	0	0	0	0	0	0	0	0	0	0	0	W	27-24
12/03	Rams	S	1	1	0	0.0	0.0	0	0	0	0	0	0	0	0	0	0	0	0	0	0	0	0	0	0	0	L	16-32
12/10	Titans	S	4	4	0	0.0	0.0	0	0	0	0	0	0	0	0	0	0	0	0	0	0	0	0	0	0	0	W	12-7
12/17	at Redskins	S	4	3	1	0.0	0.0	0	0	0	0	0	0	0	1	0	0	0	0	0	0	0	0	0	0	0	L	15-20
12/24	Giants	S	1	1	0	0.0	0.0	0	0	0	0	0	0	0	0	0	0	0	0	0	0	0	0	0	0	0	W	23-0
12/31	at Seahawks	S	4	4	0	0.0	0.0	0	0	0	0	0	0	0	0	0	0	0	0	0	0	0	0	0	0	0	W	26-24
2017 TO	TALS	16-16	34	30	4	0.0	0.0	0	0	0	1	22	22	0	8	0	1	0	47	0	0	0	0	0	0	0	8-8	

^{+ -} Overtime

2016 GAME-BY-GAME REGULAR-SEASON STATISTICS (CARDINALS)

						T/	CKLE	S			IN	TERC	EPTI	ONS			0. F	UMB				ST			MIS	C		
DATE	OPPONENT	P/S	TK	S	Α	SK	YDS	TFL	YDS	QBH	NO	YDS	LG	TD	PD	FF	FR	TD	YDS	TK	S	Α	FF	FR	S	Α	W/L/T	SCORE
09/11	Patriots	S	4	4	0	0.0	0.0	0	0	0	0	0	0	0	0	0	0	0	0	0	0	0	0	0	0	0	L	21-23
09/18	Buccaneers	S	4	4	0	0.0	0.0	0	0	0	1	25	25	0	1	0	0	0	0	0	0	0	0	0	0	0	W	40-7
09/25	at Bills	S	5	4	1	0.0	0.0	0	0	0	1	0	0	0	1	0	0	0	0	0	0	0	0	0	0	0	L	18-33
10/02	Rams	S	1	1	0	0.0	0.0	0	0	0	0	0	0	0	1	0	0	0	0	0	0	0	0	0	0	0	L	13-17
10/06	at 49ers	S	1	0	1	0.0	0.0	0	0	0	0	0	0	0	0	0	0	0	0	0	0	0	0	0	0	0	W	33-21
10/17	Jets	S	1	1	0	0.0	0.0	0	0	0	0	0	0	0	0	0	0	0	0	0	0	0	0	0	0	0	W	28-3
10/23	Seahawks	S	2	2	0	0.0	0.0	0	0	0	0	0	0	0	0	0	0	0	0	0	0	0	0	0	0	0	T	6-6+
10/30	at Panthers	S	4	3	1	0.0	0.0	0	0	0	0	0	0	0	0	0	0	0	0	0	0	0	0	0	0	0	L	20-30
11/13	49ers	S	4	4	0	0.0	0.0	0	0	0	0	0	0	0	0	0	0	0	0	0	0	0	0	0	0	0	W	23-20
11/20	at Vikings	S	3	3	0	0.0	0.0	0	0	0	0	0	0	0	1	0	0	0	0	0	0	0	0	0	0	0	L	24-30
11/27	at Falcons	S	5	4	1	0.0	0.0	1	1	0	0	0	0	0	0	0	0	0	0	0	0	0	0	0	0	0	L	19-38
12/04	Redskins	S	3	2	1	0.0	0.0	0	0	0	1	2	2	0	1	0	0	0	0	0	0	0	0	0	0	0	W	31-23
12/11	at Dolphins	S	1	1	0	0.0	0.0	0	0	0	0	0	0	0	1	0	0	0	0	0	0	0	0	0	0	0	L	23-26
12/18	Saints	S	4	4	0	0.0	0.0	0	0	0	0	0	0	0	0	0	0	0	0	0	0	0	0	0	0	0	L	41-48
12/24	at Seahawks	S	7	6	1	0.0	0.0	0	0	0	0	0	0	0	0	0	0	0	0	0	0	0	0	0	0	0	W	34-31
01/01	at Rams	S	1	1	0	0.0	0.0	0	0	0	0	0	0	0	0	0	0	0	0	1	1	0	0	1	0	0	W	44-6
2016 TO	TALS	16-16	50	44	6	0.0	0.0	1	1	0	3	27	25	0	6	0	0	0	0	1	1	0	0	1	0	0	7-8-1	

^{+ -} Overtime

2015 GAME-BY-GAME REGULAR-SEASON STATISTICS (CARDINALS)

																	,		,									
						T/	CKLE				IN	TERC	EPTI	ONS			0. F	UMB				ST			MIS	C		
DATE	OPPONENT	P/S	TK	S	Α	SK	YDS	TFL	YDS	QBH	NO	YDS	LG	TD	PD	FF	FR	TD	YDS	TK	S	Α	FF	FR	S	Α	W/L	SCORE
09/13	Saints	S	1	1	0	0.0	0.0	0	0	0	0	0	0	0	0	0	0	0	0	0	0	0	0	0	0	0	W	31-19
09/20	at Bears	S	3	3	0	0.0	0.0	0	0	0	1	1	1	0	1	0	0	0	0	0	0	0	0	0	0	0	W	48-23
09/27	49ers	S	0	0	0	0.0	0.0	0	0	0	0	0	0	0	0	0	0	0	0	0	0	0	0	0	0	0	W	47-7
10/04	Rams	S	2	2	0	0.0	0.0	1	1	0	0	0	0	0	1	0	0	0	0	0	0	0	0	0	0	0	L	22-24
10/11	at Lions	S	4	4	0	0.0	0.0	0	0	0	1	40	40	0	1	0	0	0	0	0	0	0	0	0	0	0	W	42-17
10/18	at Steelers	S	5	5	0	0.0	0.0	0	0	0	0	0	0	0	0	0	0	0	0	0	0	0	0	0	0	0	L	13-25
10/26	Ravens	S	1	1	0	0.0	0.0	0	0	0	0	0	0	0	1	0	0	0	0	0	0	0	0	0	0	0	W	26-18
11/01	at Browns	S	3	3	0	0.0	0.0	0	0	0	0	0	0	0	0	0	0	0	0	0	0	0	0	0	0	0	W	34-20
11/15	at Seahawks	S	1	1	0	0.0	0.0	0	0	0	0	0	0	0	0	0	0	0	0	0	0	0	0	0	0	0	W	39-32
11/22	Bengals	S	2	2	0	0.0	0.0	0	0	0	0	0	0	0	1	0	0	0	0	0	0	0	0	0	0	0	W	34-31
11/29	at 49ers	S	0	0	0	0.0	0.0	0	0	0	0	0	0	0	1	0	0	0	0	1	1	0	0	0	0	0	W	19-13
12/06	at Rams	S	5	5	0	0.0	0.0	0	0	0	0	0	0	0	1	1	0	0	0	0	0	0	0	0	0	0	W	27-3
12/10	Vikings	S	1	1	0	0.0	0.0	0	0	0	0	0	0	0	1	0	0	0	0	0	0	0	0	0	0	0	W	23-20
12/20	at Eagles	S	1	1	0	0.0	0.0	0	0	0	0	0	0	0	0	0	0	0	0	0	0	0	0	0	0	0	W	40-17
12/27	Packers	S	3	3	0	0.0	0.0	0	0	0	0	0	0	0	0	0	0	0	0	1	1	0	0	0	0	0	W	38-8
01/03	Seahawks	S	1	1	0	0.0	0.0	0	0	0	0	0	0	0	0	0	0	0	0	0	0	0	0	0	0	0	L	6-36
2015 TO	TALS	16-16	33	33	0	0.0	0.0	1	1	0	2	41	40	0	8	1	0	0	0	2	2	0	0	0	0	0	13-3	

2014 GAME-BY-GAME REGULAR-SEASON STATISTICS (CARDINALS)

TACKLES INTERCEPTIONS OF UMB ST MISC																												
						T/	CKLE	S			- 1	NTERC	EPTI	DNS			0. F	UMB				ST			MIS	C		
DATE	OPPONENT	P/S	TK	S	Α	SK	YDS	TFL	YDS	QBH	NO	YDS	LG	TD	PD	FF	FR	TD	YDS	TK	S	Α	FF	FR	S	Α	W/L	SCORE
09/08	Chargers	S	1	1	0	0.0	0.0	0	0	0	0	0	0	0	0	0	0	0	0	0	0	0	0	0	0	0	W	18-17
09/14	at Giants	S	4	4	0	0.0	0.0	0	0	0	0	0	0	0	0	0	0	0	0	0	0	0	0	0	0	0	W	25-14
09/21	49ers	S	2	2	0	0.0	0.0	0	0	0	0	0	0	0	1	0	0	0	0	0	0	0	0	0	0	0	W	23-14
10/05	at Broncos	S	3	2	1	0.0	0.0	0	0	0	0	0	0	0	0	0	0	0	0	0	0	0	0	0	0	0	L	20-41
10/12	Redskins	S	3	3	0	0.0	0.0	0	0	0	0	0	0	0	0	0	0	0	0	0	0	0	0	0	0	0	W	30-20
10/19	at Raiders	S	2	1	1	0.0	0.0	0	0	0	0	0	0	0	0	0	0	0	0	0	0	0	0	0	0	0	W	24-13
10/26	Eagles	S	5	3	2	0.0	0.0	0	0	0	0	0	0	0	0	0	0	0	0	0	0	0	0	0	0	0	W	24-20
11/02	at Cowboys	S	2	1	1	0.0	0.0	0	0	0	0	0	0	0	0	0	0	0	0	0	0	0	0	0	0	0	W	28-17
11/09	Rams	S	2	2	0	0.0	0.0	0	0	0	2	30	30	1	2	0	0	0	0	0	0	0	0	0	0	0	W	31-14
11/16	Lions	S	2	1	1	0.0	0.0	0	0	0	0	0	0	0	1	0	0	0	0	0	0	0	0	0	0	0	W	14-6
11/23	at Seahawks	S	3	2	1	0.0	0.0	0	0	0	0	0	0	0	1	0	0	0	0	0	0	0	0	0	0	0	L	3-19
11/30	at Falcons	S	6	6	0	0.0	0.0	0	0	0	0	0	0	0	0	0	0	0	0	0	0	0	0	0	0	0	L	18-29
12/07	Chiefs	S	8	8	0	1.0	0.0	0	0	1	0	0	0	0	0	0	0	0	0	0	0	0	0	0	0	0	W	17-14
12/11	at Rams	S	2	2	0	0.0	0.0	0	0	0	- 1	0	0	0	1	0	0	0	0	0	0	0	0	0	0	0	W	12-6
12/21	Seahawks	S	3	3	0	0.0	0.0	0	0	0	0	0	0	0	1	0	0	0	0	0	0	0	0	0	0	0	L	6-35
12/28	at 49ers	S	2	2	0	0.0	0.0	0	0	0	0	0	0	0	0	0	0	0	0	0	0	0	0	0	0	0	L	17-20
2014 TO	TALS	16-16	50	43	7	1.0	0.0	0	0	1	3	30	30T	1	7	0	0	0	0	0	0	0	0	0	0	0	11-5	

2013 GAME-BY-GAME REGULAR-SEASON STATISTICS (CARDINALS)

																	-											
						T.A	ACKLE	S			- 10	TERC	EPTI	ONS			0. F	UMB				ST			MISC	:		
DATE	OPPONENT	P/S	TK	S	Α	SK	YDS	TFL	YDS	QBH	NO	YDS	LG	TD	PD	FF	FR	TD	YDS	TK	S	Α	FF	FR	S	Α	W/L/T	SCORE
09/08	at Rams	S	2	2	0	0.0	0.0	0	0	0	0	0	0	0	0	0	0	0	0	0	0	0	0	0	0	0	L	24-27
09/15	Lions	S	4	4	0	0.0	0.0	0	0	0	0	0	0	0	1	0	0	0	0	0	0	0	0	0	0	0	W	25-21
09/22	at Saints	S	2	2	0	0.0	0.0	0	0	0	0	0	0	0	0	0	0	0	0	0	0	0	0	0	0	0	L	7-31
09/29	at Buccaneers	S	2	2	0	0.0	0.0	0	0	0	2	16	11	0	2	0	0	0	0	0	0	0	0	0	0	0	W	13-10
10/06	Panthers	S	1	1	0	0.0	0.0	0	0	0	1	43	43	0	3	0	0	0	0	0	0	0	0	0	0	0	W	22-6
10/13	at 49ers	S	3	3	0	0.0	0.0	0	0	0	0	0	0	0	2	0	0	0	0	0	0	0	0	1	0	0	L	20-32
10/17	Seahawks	S	5	4	1	0.0	0.0	0	0	0	0	0	0	0	1	0	0	0	0	0	0	0	0	0	0	0	L	22-34
10/27	Falcons	S	2	2	0	0.0	0.0	0	0	0	0	0	0	0	0	0	0	0	0	0	0	0	0	0	0	0	W	27-13
11/10	Texans	S	4	4	0	0.0	0.0	0	0	0	0	0	0	0	0	0	0	0	0	0	0	0	0	0	0	0	W	27-24
11/17	at Jaguars	S	1	1	0	0.0	0.0	0	0	0	0	0	0	0	0	0	0	0	0	0	0	0	0	1	0	0	W	27-14
11/24	Colts	S	3	3	0	0.0	0.0	0	0	0	0	0	0	0	1	0	0	0	0	0	0	0	0	0	0	0	W	40-11
12/01	at Eagles	S	2	2	0	0.0	0.0	0	0	0	0	0	0	0	2	0	0	0	0	0	0	0	0	0	0	0	L	21-24
12/08	Rams	S	0	0	0	0.0	0.0	0	0	0	0	0	0	0	0	0	0	0	0	0	0	0	0	0	0	0	W	30-10
12/15	at Titans	S	7	7	0	0.0	0.0	0	0	0	0	0	0	0	0	0	0	0	0	0	0	0	0	0	0	0	W	37-34+
12/22	at Seahawks	S	2	2	0	0.0	0.0	0	0	0	0	0	0	0	1	0	0	0	0	0	0	0	0	0	0	0	W	17-10
12/29	49ers	S	2	1	1	0.0	0.0	0	0	0	0	0	0	0	0	0	0	0	0	0	0	0	0	0	0	0	L	20-23
2013 TO	TALS	16-16	42	40	2	0.0	0.0	0	0	0	3	59	43	0	13	0	0	0	0	0	0	0	0	2	0	0	10-6	

^{+ -} Overtime

2012 GAME-BY-GAME REGULAR-SEASON STATISTICS (CARDINALS)

						T/	CKLE	S			- IN	TERC	EPTI	ONS			0. F	UMB				ST			MIS	C		
DATE	OPPONENT	P/S	TK	S	Α	SK	YDS	TFL	YDS	QBH	NO	YDS	LG	TD	PD	FF	FR	TD	YDS	TK	S	Α	FF	FR	S	Α	W/L/T	SCORE
09/09	Seahawks	S	2	2	0	0.0	0.0	0	0	0	0	18	18	0	1	0	0	0	0	0	0	0	0	0	0	0	W	20-16
09/16	at Patriots	S	3	3	0	0.0	0.0	1	0	0	1	0	0	0	1	0	0	0	0	0	0	0	0	0	0	0	W	20-18
09/23	Eagles	S	1	1	0	0.0	0.0	0	0	0	0	0	0	0	0	0	0	0	0	0	0	0	0	0	0	0	W	27-6
09/30	Dolphins	S	5	5	0	0.0	0.0	0	0	0	0	0	0	0	1	0	1	0	60	0	0	0	0	3	0	0	W	24-21+
10/04	at Rams	S	4	4	0	0.0	0.0	0	0	0	1	0	0	0	2	0	0	0	0	0	0	0	0	0	0	0	L	3-17
10/14	Bills	S	4	4	0	0.0	0.0	0	0	0	1	15	15	0	3	0	0	0	0	0	0	0	0	0	0	0	L	16-19+
10/21	at Vikings	S	2	1	1	0.0	0.0	0	0	0	0	0	0	0	0	0	0	0	0	0	0	0	0	0	0	0	L	14-21
10/29	49ers	S	3	3	0	0.0	0.0	1	0	0	0	0	0	0	0	0	0	0	0	0	0	0	0	0	0	0	L	3-24
11/04	at Packers	S	4	3	1	0.0	0.0	0	0	0	0	0	0	0	1	0	0	0	0	0	0	0	0	1	0	0	L	17-31
11/18	at Falcons	S	4	4	0	0.0	0.0	0	0	0	0	0	0	0	0	0	0	0	0	0	0	0	0	0	0	0	L	19-23
11/25	Rams	S	3	2	1	0.0	0.0	0	0	0	1	0	0	0	1	0	0	0	0	0	0	0	0	0	0	0	L	17-31
12/02	at Jets	S	4	4	0	0.0	0.0	0	0	0	1	0	0	0	1	0	0	0	0	0	0	0	0	0	0	0	L	6-7
12/09	at Seahawks	S	1	1	0	0.0	0.0	0	0	0	1	0	0	0	1	0	0	0	0	0	0	0	0	0	0	0	L	0-58
12/16	Lions	S	7	7	0	0.0	0.0	0	0	0	1	31	31	0	2	0	0	0	0	0	0	0	0	0	0	0	W	38-10
12/23	Bears	S	6	6	0	0.0	0.0	0	0	0	0	0	0	0	0	0	0	0	0	0	0	0	0	0	0	0	L	13-28
12/30	at 49ers	S	2	2	0	0.0	0.0	0	0	0	0	0	0	0	2	0	0	0	0	0	0	0	0	0	0	0	L	13-27
2012 TO		16-16	55	52	3	0.0	0.0	2	0	0	7	64	31	0	16	0	1	0	60	0	0	0	0	4	0	0	5-11	

^{+ -} Overtime

2011 GAME-BY-GAME REGULAR-SEASON STATISTICS (CARDINALS)

						TA	CKLE	S			IN	TERC	EPTI	ONS			0. F	UMB				ST			MIS	C		
DATE	OPPONENT	P/S	TK	S	Α	SK	YDS	TFL	YDS	QBH	NO	YDS	LG	TD	PD	FF	FR	TD	YDS	TK	S	Α	FF	FR	S	Α	W/L/T	SCORE
09/11	Panthers	S	5	5	0	0.0	0.0	0	0	0	0	0	0	0	0	0	0	0	0	0	0	0	0	0	0	0	W	28-21
09/18	at Redskins	S	8	5	3	0.0	0.0	0	0	0	0	0	0	0	0	0	0	0	0	0	0	0	0	1	0	0	L	21-22
09/25	at Seahawks	S	1	1	0	0.0	0.0	0	0	0	1	1	1	0	1	0	0	0	0	0	0	0	0	0	0	0	L	10-13
10/02	Giants	S	7	7	0	0.0	0.0	0	0	0	0	0	0	0	2	0	0	0	0	0	0	0	0	0	0	0	L	27-31
10/09	at Vikings	S	4	3	1	0.0	0.0	0	0	0	0	0	0	0	0	0	0	0	0	0	0	0	0	0	0	0	L	10-34
10/23	Steelers	S	7	7	0	0.0	0.0	0	0	0	0	0	0	0	0	0	0	0	0	0	0	0	0	0	0	0	L	20-32
10/30	at Ravens	S	0	0	0	0.0	0.0	0	0	0	0	0	0	0	2	0	0	0	0	0	0	0	0	0	0	0	L	27-30
11/06	Rams	S	3	3	0	0.0	0.0	0	0	0	1	0	0	0	3	0	0	0	0	0	0	0	0	0	0	0	W	19-13+
11/13	at Eagles	S	3	3	0	0.0	0.0	0	0	0	0	0	0	0	0	0	0	0	0	0	0	0	0	0	0	0	W	21-17
11/20	at 49ers	S	4	4	0	0.0	0.0	0	0	0	0	0	0	0	0	0	0	0	0	0	0	0	0	0	0	0	L	7-23
11/27	at Rams	S	5	5	0	0.0	0.0	0	0	0	0	0	0	0	0	0	1	0	0	0	0	0	0	0	0	0	W	23-20
12/04	Cowboys	S	5	5	0	0.0	0.0	0	0	0	0	0	0	0	3	0	0	0	0	0	0	0	0	0	0	0	W	19-13+
12/11	49ers	S	5	5	0	1.0	4.0	1	0	1	0	0	0	0	0	0	0	0	0	0	0	0	0	0	0	0	W	21-19
12/18	Browns	S	2	2	0	0.0	0.0	0	0	0	0	0	0	0	0	0	0	0	0	0	0	0	0	0	0	0	W	20-17+
12/24	at Bengals	S	1	0	1	0.0	0.0	0	0	0	0	0	0	0	2	0	0	0	0	0	0	0	0	0	0	0	L	16-23
01/01	Seahawks	S	4	4	0	0.0	0.0	0	0	0	0	0	0	0	0	0	0	0	0	0	0	0	0	0	0	0	W	23-20+
2011 TO	TALS	16-16	64	59	5	1.0	4.0	1	0	1	2	1	1	0	13	0	1	0	0	0	0	0	0	1	0	0	8-8	

^{+ -} Overtime

2022 GAME-BY-GAME POSTSEASON STATISTICS (VIKINGS)

						_										,			,									
							ACKLE	ES			l II	NTERC	EPTI	ONS			0. F	UMB				ST			MIS	C		
DATE	OPPONENT	P/S	TK	S	Α	SK	YDS	TFL	YDS	QBH	NO	YDS	LG	TD	PD	FF	FR	TD	YDS	TK	S	Α	FF	FR	S	Α	W/L	SCORE
01/15	Giants	S	5	5	0	0.0	0.0	0	0	0	0	0	0	0	0	0	0	0	0	0	0	0	0	0	0	0	L	24-31
2022 TO	TALS.	1-1	5	5	n	0.0	0.0	0	0	0	0	0	n	n	n	n	0	Λ	0	0	n	n	n	U	n	0	0-1	

2015 GAME-BY-GAME POSTSEASON STATISTICS (CARDINALS)

						T.	ACKLE	S			ll ll	NTERC	EPT	ONS			0. F	UMB				ST			MISC	; [
DATE	OPPONENT	P/S	TK	S	Α	SK	YDS	TFL	YDS	QBH	NO	YDS	LG	TD	PD	FF	FR	TD	YDS	TK	S	Α	FF	FR	S	Α	W/L	SCORE
01/16	Packers	S	0	0	0	0.0	0.0	0	0	0	0	0	0	0	0	0	0	0	0	0	0	0	0	0	0	0	W	26-20+
01/24	at Panthers	S	5	4	1	0.0	0.0	0	0	0	1	72	72	0	1	0	0	0	0	0	0	0	0	0	0	0	L	15-49
2015 TOT	ΓΔIS	2-2	- 5	4	1	0.0	0.0	0	0	0	1	72	72	n	1	0	0	n	0	0	n	n	0	0	Ω	n	1-1	

^{+ -} Overtime

2014 GAME-BY-GAME POSTSEASON STATISTICS (CARDINALS)

						T	ACKL	ES			II.	NTERC	EPT	ONS			0. F	UMB				ST			MISC	;		
DATE	OPPONENT	P/S	TK	S	Α	SK	YDS	TFL	YDS	QBH	NO	YDS	LG	TD	PD	FF	FR	TD	YDS	TK	S	Α	FF	FR	S	Α	W/L	SCORE
01/03	at Panthers	S	4	4	0	0.0	0.0	0	0	0	0	0	0	0	0	0	0	0	0	0	0	0	0	0	0	0	L	16-27
2014 TC	TALS	1-1	4	4	0	0.0	0.0	0	0	0	0	0	0	0	0	0	0	0	0	0	0	0	0	0	0	0	0-1	



WIDE RECEIVER

BORN: March 4, 2001 **COLLEGE:** Georgia

GEORGE PICKENS

HEIGHT: 6-3

WEIGHT: 200

BIRTHPLACE Hoover Al HOW ACQUIRED: N2 '22 NFL EXPERIENCE: 2nd year

PRO CAREER

- Has played in 17 games (12 starts)
- Has registered 53 receptions for 801 yards (15.4 average) and four touchdowns
- Has rushed three times for 24 yards and one touchdown
- His 802 receiving yards are the fifth-most in a season by a rookie in franchise history
- His 52 receptions are the seventh-most in a season by a rookie in franchise history
- Made NFL debut in Week 1 of 2022 (at Cincinnati)
 - Made NFL starting debut in Week 1 of 2022 (at Cincinnati)

2022 (STEELERS)

- Played in 17 regular-season games (12 starts)
- Ranked third-best on the team in receptions (52), second in receiving yards (801) and first in receiving touchdowns (four)
- Ranked second in the League among rookies in yards per reception (15.4; min. 25 receptions), tied for third in receiving touchdowns and fourth in receptions and receiving yards
- Added on three rushes for 24 yards and one touchdown
- One of seven rookie wide receivers to register a 100-yard receiving game this season
- Made 16 catches on 20-plus yard throws, nine more 20-plus yard catches than any other rookie
- Led all rookies in contestd catches with 19
- Notched his first 100-yard receiving game in just his fourth game in the League in Week 4 vs. N.Y. Jets, setting career-highs in receptions (six) and receiving yards (102)
- His 100-yard performance in Week 4 was the first by a Steelers wideout since Diontae Johnson in 2021 vs. Baltimore (12/5/21), the first by a Steelers rookie since Najee Harris in 2021 vs. Cincinnati (9/26/21) and the only 100-yard performance by a Steelers wideout during the 2022 season
- Led the team in receptions (six) and receiving yards (83) in Week 5 at Buffalo
- Registered the first receiving touchdown of his career in Week 7 at Miami on a seven-yard pass from QB Kenny Pickett
- Punched in his first rushing touchdown on a one-yard run in Week 10 vs. New Orleans, also adding a career-long 22-yard run
- Led the receiving corps with 83 yards and a touchdown in Week 11 vs. Cincinnati
- Hauled in a season-long 42-yard reception in Week 14 vs. Baltimore, finishing the day with three receptions for 78 yards
- Caught a 14-yard touchdown with 46 seconds remaining the fourth quarter to give the Steelers a 13-10 victory in Week 16 vs. Las Vegas
- The 14-yard TD catch from QB Kenny Pickett marked only the fourth instance in the Super Bowl era of a rookie WR catching a game-winning TD from a rookie OB in the final two minutes of regulation
- Registered a 31-yard touchdown in Week 18 vs. Cleveland, his longest touchdown of the season, to finish with 72 yards on three receptions

TRANSACTIONS

- Signed a four-year contract with the Steelers on May 13, 2022
- Drafted by the Pittsburgh Steelers in the 2nd round (52nd overall) in the 2022 NFL Draft

COLLEGE

- Played in 26 games in his three-year Georgia career (missed much of the 2021 season after suffering a knee injury in late March)
- Registered 90 receptions for 1,347 yards with 14 touchdowns
- Pre-season All-American 2nd team pick by Walter Camp (2021)
- Second-team pre-season All-SEC as voted by the league's 14 head coach (2021)
- Started in all eight games in which he played (2020)
- Tied with K. Jackson for team receiving honors with 36 catches for 513 yards and a team-high six TDs (2020)
- Caught seven passes for 135 yards, including a then-career-long 51-yarder, in Chick-fil-A Peach Bowl win over Cincinnati (2020)
- Season-high eight receptions for 87 yards and a TD vs. Mississippi State (2020)
- Caught a pair of TD passes in win at Missouri, including a key score with :37 left before halftime (2020)
- Team-high five receptions for 53 yards vs. Alabama (2020) Caught four passes for 47 yards and the team's first TD of 2020, a 19-yarder, in Georgia's win at Arkansas
- Named to the pre-season watch list for the Fred Biletnikoff Award (nation's top WR) (2020)
- Named Pre-Season All-SEC Second Team, as selected by the media covering the league (2020)
- Coaches' Freshman All-SEC Team (2019)
- Co-winner of Offensive Newcomer of the Year award, given at team's post-season awards gala (2019)
- Played in all 14 games, earning his first start vs. Kentucky (2019)
- Started in Sugar Bowl win over Baylor (2019)
- Finished season with 49 catches for 727 yards, both team highs (2019)
- Led the Bulldogs in TD catches with eight (2019)
- Had 12 catches for 175 yards and a TD in the Sugar Bowl, earning MVP honors (2019)
- His 12 grabs tied a UGA bowl record and were the most by a Bulldog receiver in 17 seasons (2019)
- Two of his five catches vs. Missouri went for scores (25 & 18 yards) (2019)
- First TD catch was a second-quarter score, from 15 yards out, vs. Murray State (2019)
- Season highs of seven catches and 98 yards both came vs. South Carolina (2019)
- Team-high four catches for 35 yards vs. Kentucky (2019)

PERSONAL

- Selected to play for Team Flash at the 2019 Under Armour All-American Game, snagging four receptions for 55 yards
- 247sports.com five-star prospect, #24 prospect nationally, #4 wide receiver nationally, #1 prospect in Alabama
- ESPN.com four-star prospect, #6 WR nationally, #54 prospect nationally, #5 prospect in Alabama
- Rivals.com five-star prospect, #7 prospect nationally, #2 WR nationally, #1 prospect in Alabama
- Listed at No. 14 on the USA Today Chosen 25 for the nation's top overall prospects Honored as a finalist for the 2018 Alabama Sports Writers Association Class 7A Player of the Year Award
- Named to the 2018 All-USA Alabama First Team offense by the USA Today
- Helped the Buccaneers to a 9-4 record, the Region 3-7A title and the semifinals of the 2018 AHSAA Class 7A playoffs Finished his senior season with 69 catches for 1,368 yards and 16 TDs to go along with a KO return TD
- Named to AL.com's 2018 Super All-State Team and the All-Birmingham First Team offense
- Competed in the 2018 Alabama-Mississippi All-Star Game, earning Alabama MVP honors after catching nine passes for 155 yards and two TDs
- Named to the 2018 MaxPreps All-American Second Team offense
- Tabbed at No. 6 on AL.com's 2018 Preseason A-List
- Part of the Buccaneers' teams that won back-to-back AHSAA Class 7A State titles in 2017 (11-3) and 2016 (12-2)
- As a junior in 2017, he caught 46 passes for 735 yards and five TDs, while adding two punt returns for scores
- Named to AL.com's 2017 All-Birmingham Team as an athlete, as well as Class 7A First Team All-State offense by the ASWA, All-USA Alabama First Team offense by the USA Today and AL.com All-State Team Honorable Mention
- Competed at the Nike's The Opening Regional camp in Atlanta in July 2017
- Recipient of the A.J. Green Family Football Scholarship
- Younger brother Chris Humes played collegiately at Arkansas State and professionally for the CFL's Winnipeg Bombers.

REGULAR SEASON COMPARISON: RECEIVING - INDIANAPOLIS COLTS

DATE OPP	W/L	GP/GS	REC	YDS.	AVG.	TD	LG	TGTS	YAC
11/28/22 PIT @ IND	W	Р	3	57	19.0	0	35	6	4
TOTALS	1/0	1/0	3	57	19.0	0	35	6	4

			GEORGE	PICKENS'	NFL REGUL	AR SEASON	RUSHING/	RECEIVIN	G STATISTI	CS					
	RECEIVING RUSHING														
DATE	TEAM	GP	GS	NO.	YDS.	AVG.	LG	TD	NO.	YDS.	AVG.	LG	TD		
2022	Steelers	17	12	52	801	15.4	42	4	3	24	8.0	22	1		
2023	Steelers	13	13	49	767	15.7	71t	3	2	15	7.5	16	0		
NFL TO	TALS	30	25	101	1,568	15.5	71T	7	5	39	7.8	22	1		

			GEORGE	PICKENS' N	FL REGULA	IR SEASON	I RETURN ST	ATISTICS							
	KICKOFF RETURNS TE TEAM RET. YDS. AVG. LG TD NO. FC YDS. AVG. LG TD														
DATE	TEAM	RET.	YDS.	AVG.	LG	TD	NO.	FC	YDS.	AVG.	LG	TD			
2022	Steelers	0	0	0.0	0	0	0	0	0	0.0	0	0			
2023	Steelers	1	7	7.0	7	0	0	0	0	0.0	0	0			
NFL TO	TALS	1	7	7.0	7	0	0	0	0	0.0	0	0			

SINGLE-GAME HIGHS: RUSHING/RECEIVING

Rush Attempts	2 vs. New Orleans Saints, Nov 13, 2022 1 vs. Tampa Bay Buccaneers, Oct 16, 2022	Longest Receptions	71t vs. Cleveland Browns, Sep 18, 2023 43 at Cincinnati Bengals, Nov 26, 2023
Rushing Yards	23 vs. New Orleans Saints, Nov 13, 2022 1 vs. Tampa Bay Buccaneers, Oct 16, 2022	Receiving TDs	1 vs. Jacksonville Jaguars, Oct 29, 2023 1 vs. Baltimore Ravens, Oct 08, 2023
Longest Runs	22 vs. New Orleans Saints, Nov 13, 2022		5 more at 1.
	16 vs. Baltimore Ravens, Oct 08, 2023	All-Purpose Yards	146 vs. Baltimore Ravens, Oct 08, 2023
Receptions	6 vs. Baltimore Ravens, Oct 08, 2023		127 vs. Cleveland Browns, Sep 18, 2023
	6 at Miami Dolphins, Oct 23, 2022	Longest Kickoff Return	7 at Cincinnati Bengals, Nov 26, 2023
	2 more at 6.	Most TDs	1 vs. Jacksonville Jaguars, Oct 29, 2023
Receiving Yards	130 vs. Baltimore Ravens, Oct 08, 2023		1 vs. Baltimore Ravens, Oct 08, 2023
	127 vs. Cleveland Browns, Sep 18, 2023		6 more at 1.
Receiving Average	31.8 vs. Cleveland Browns, Sep 18, 2023		

26.0 vs. Baltimore Ravens, Dec 11, 2022

		100 171110 111	OLITING GIBBLE (1)1 KEGO	DIN OLIOON		
DATE	TEAM	NO.	YDS.	AVG.	LG	TD
10/02/22	JETS	6	102	17.0	27	0
09/18/23	BROWNS	4	127	31.8	71t	1
10/08/23	RAVENS	6	130	21.7	41t	1
10/22/23	at Rams	5	107	21 /	31	n

100-YARD RECEIVING GAMES (4): REGULAR SEASON

2023 GAME-BY-GAME REGULAR-SEASON STATISTICS (STEELERS)

									(0	,				
				REC	EIVING				RU	SHING				
DATE	OPPONENT	P/S	NO.	YDS.	AVG.	LG	TD	NO.	YDS.	AVG.	LG	TD	W/L	SCORE
09/10	49ers	S	5	36	7.2	9	0	0	0	0.0	0	0	L	7-30
09/18	Browns	s	4	127	31.8	71t	1	0	0	0.0	0	0	W	26-22
09/24	at Raiders	S	4	75	18.8	32	0	0	0	0.0	0	0	W	23-18
10/01	at Texans	s	3	25	8.3	17	0	0	0	0.0	0	0	L	6-30
10/08	Ravens	s	6	130	21.7	41t	1	1	16	16.0	16	0	W	17-10
10/22	at Rams	s	5	107	21.4	31	0	0	0	0.0	0	0	W	24-17
10/29	Jaguars	s	1	22	22.0	22t	1	0	0	0.0	0	o	L	10-20
11/02	Titans	s	2	-1	-0.5	2	0	0	0	0.0	0	0	W	20-16
11/12	Packers	s	3	45	15.0	28	0	0	0	0.0	0	0	W	23-19
11/19	at Browns	s	4	38	9.5	14	0	1	-1	-1.0	-1	o	L	10-13
11/26	at Bengals	s	3	58	19.3	43	0	0	0	0.0	0	0	W	16-10
12/03	Cardinals	s	4	86	21.5	38	0	0	0	0.0	0	0	L	10-24
12/07	Patriots	s	5	19	3.8	7	0	0	0	0.0	0	0	L	18-21
2023 TO	TALS	13-13	49	767	15.7	71T	3	2	15	7.5	16	0	7-6	

				REC	EIVING				RU:	SHING				
DATE	OPPONENT	P/S	NO.	YDS.	AVG.	LG	TD	NO.	YDS.	AVG.	LG	TD	W/L	SCORE
09/11	at Bengals	S	1	3	3.0	3	0	0	0	0.0	0	0	W	23-20+
09/18	Patriots	P	1	23	23.0	23	0	0	0	0.0	0	0	L	14-17
09/22	at Browns	P	3	39	13.0	36	0	0	0	0.0	0	0	L	17-29
10/02	Jets	S	6	102	17.0	27	0	0	0	0.0	0	0	L	20-24
10/09	at Bills	P	6	83	13.8	29	0	0	0	0.0	0	0	L	3-38
10/16	Buccaneers	S	3	27	9.0	14	0	1	1	1.0	1	0	W	20-18
10/23	at Dolphins	P	6	61	10.2	30	1	0	0	0.0	0	0	L	10-16
10/30	at Eagles	S	0	0	0.0	0	0	0	0	0.0	0	0	L	13-35
11/13	Saints	S	3	32	10.7	14	0	2	23	11.5	22	1	W	20-10
11/20	Bengals	S	4	83	20.8	33	1	0	0	0.0	0	0	L	30-37
11/28	at Colts	P	3	57	19.0	35	0	0	0	0.0	0	0	W	24-17
12/04	at Falcons	S	1	2	2.0	2	0	0	0	0.0	0	0	W	19-16
12/11	Ravens	S	3	78	26.0	42	0	0	0	0.0	0	0	L	14-16
12/18	at Panthers	S	2	53	26.5	38	0	0	0	0.0	0	0	W	24-16
12/24	Raiders	S	5	57	11.4	25	1	0	0	0.0	0	0	W	13-10
01/01	at Ravens	S	2	29	14.5	15	0	0	0	0.0	0	0	W	16-13
01/08	Browns	S	3	72	24.0	31t	1	0	0	0.0	0	0	W	28-14
2022 TO	TALS	17-12	52	801	15.4	42	4	3	24	8.0	22	1	9-8	

^{+ -} Overtime



OUARTERBACK

HEIGHT: 6-3 WEIGHT: 220

BORN: June 6, 1998 **COLLEGE:** Pittsburgh BIRTHPLACE Dakhurst N.I. HOW ACQUIRED: D1'22 NFL EXPERIENCE: 2nd year

PRO CAREER

- Career regular-season record as a starter: 7-5 (.583) in 2022
- Has played in 13 games (12 starts)
- Has completed 245-of-389 passes (63.0 percent) for 2,404 yards, seven touchdowns and a quarterback rating of 76.7

KENNY PICKETT

- Has rushed 55 times for 237 yards and three TDs
- Set rookie quarterback franchise records in completions and attempts, and ranked second in passing yards, completion percentage, passing TDs and victories
- Made NFL debut in Week 4 of 2022 (vs. New York Jets)
- Made NFL starting debut in Week 5 of 2022 (at Buffalo)

2021 (STEELERS)

- ◆ Led rookie quarterbacks in games played (13) and games started (12)
- Recipient of the Pro Football Writers' "Joe Greene Great Performance Award," which is annually presented to the Steelers' top rookie
- Led NFL rookies with 2,404 passing yards and joined QB Ben Roethlisberger (2,621 in 2004) as the only rookies in franchise history to ever pass for 2,000 or more vards
- Became the first quarterback since the 1970 merger to have multiple rushing TDs in his first career game with two after entering the game following halftime in Week 4 vs. N.Y. Jets
- Completed 34-of-52 passes (65.4 percent) for 327 yards, one interception and a 74.8 rating in his first career start in Week 5 at Buffalo
- Set franchise records for pass completions, pass attempts and passing yards in a first career start
- Became the fourth rookie quarterback to pick up a victory in their first start at home since the 1970 AFL-NFL merger and the eighth rookie in NFL history to defeat QB Tom Brady in Week 6 vs. Tampa Bay
- Threw just one interception in his last eight starts of the season, the second-fewest in the League among quarterbacks that started at least eight games after Week 10
- Registered a career-best five completions of 20-plus yards in Week 11 vs. Cincinnati, the most by a Steelers' quarterback since 2018
- Became the first rookie in NFL history to have a game-winning TD pass in the final minute of the fourth quarter in back-to-back games (Week 16 vs. Las Vegas and Week 17 at Baltimore)
- Threw a 14-yard TD pass to WR George Pickens with 46 seconds left in the fourth quarter in Week 16 vs. Las Vegas, only the fourth instance in the Super Bowl era of a rookie QB throwing a game-winning TD to a rookie receiver in the final two minutes of regulation
- Became the third rookie signal caller to defeat the Ravens in Baltimore in Week 17 and first since his teammate, QB Mitch Trubisky, did so in Week 6 of 2017

TRANSACTIONS

- Signed a four-year contract with Pittsburgh on June 23, 2022
- Drafted by Pittsburgh in the first round (20th overall) of the 2022 NFL Draft

COLLEGE

- Finished his career as Pitt's all-time leader in passing yards (12,303), pass completions (1,045), total offense (13,112), TD responsibility (102) and passing TDs (81)
- Registered the most 300-yard passing games (16) and 400-yard passing games (five) in Pitt history
- Recorded 20 career rushing TDs, a new standard for a Pitt quarterback
- Finished as the winningest starting quarterback in Pitt history with 32 victories
- Fashioned a 32-17 record as a starting quarterback QB in school history
- + Completed 67% of his passes (334 of 497) for 4,319 yards with 42 TDs and only seven interceptions in 2021; added five rushing scores (totaled 47 TDs)
- His 4,319 passing yards, 42 passing TDs, 47 total TDs and 334 completions set school single-season marks
- Set an ACC single-season record for TD passes
- Directed the Panthers to an 11-2 record and the program's first ACC championship
- The 11 victories marked Pitt's most since the Dan Marino-led 1981 team went 11-1
- Named a first team All-American by the Walter Camp Football Foundation and American Football Coaches Association (AFCA)
- Last Pitt quarterback to be named a first team All-American was Marino in 1981
- 2021 Heisman Trophy finalist-Pitt's first since receiver Larry Fitzgerald in 2003-and finished third in the balloting
- Boasted national top-10 statistical rankings in eight categories: TD passes (ACC-record 42, fourth), points responsible for (282, fourth), points responsible for per game (21.7 avg., fifth), total offense (350.8 avg., fifth), passing yards (4,319, sixth), passing yards per game (332.2 avg., sixth), completions per game (25.69 avg., seventh) and pass efficiency (ACC-high 165.3 rating, ninth)
- 2021 additional honors include: Johnny Unitas Golden Arm Award Winner (nation's top senior/fourth-year junior quarterback), Senior CLASS Award Winner (community, classroom, character and competition), Maxwell Award Finalist (nation's outstanding player), Walter Camp Award Finalist (nation's outstanding player), Davey O'Brien National Quarterback Award Finalist (nation's best college quarterback), Manning Award Finalist (college football's outstanding quarterback), AFCA All-America Team (first team), Walter Camp All-America Team (first team), Associated Press All-America Team (second team), Football Writers Association of America All-America Team (second team), Sporting News All-America Team (second team), ACC Player of the Year (overall and offensive) and Brian Westbrook Regional Player of the Year Award (Maxwell Football Club)

PERSONAL

- → Full name is Kenneth Shane Pickett
- → Born June 6, 1998
- Son of Ken and Kasey Pickett
- Father was an All-American linebacker at Shippensburg University and is a member of the school's Athletic Hall of Fame
- Mother played soccer at Kutztown University
- Sister, Alex, played soccer at East Stroudsburg University
- ♦ Earned his bachelor's degree in marketing and is enrolled in Pitt's Katz Graduate School of Business

REGULAR SEASON COMPARISON: PASSING - INDIANAPOLIS COLTS

DATE OPP	W/L	GP/GS	C	ATT	YDS.	AVG.	TD	LG	INT	SK	SKYD	RTG
11/28/22 PIT @ IND	W	S	20	28	174	6.2	0	35	0	3	23	87.5
TOTALS	1/0	1/1	20	28	174	6.2	0	35	0	3	23	

			I	KENNY PIC	KETT'S NFI	. REGULAR	SEASON F	ASSING ST	TATISTICS	6				
DATE	TEAM	GP	GS	ATT.	CMP.	PCT.	YDS	AVG.	TD	INT.	LG	SK	LST	RATE
2022	Steelers	13	12	389	245	63.0	2,404	6.2	7	9	57	27	182	76.7
2023	Steelers	12	12	324	201	62.0	2,070	6.4	6	4	72t	23	173	81.4
TOTALS	S	25	24	713	446	62.6	4,474	6.3	13	13	72T	50	355	78.8

				KENNY PICKETT'S NFL REGULAR SEASON RUSHING	STATISTICS	
DATE	TEAM	NO.	YDS.	AVG.	LG	TD
2022	Steelers	55	237	4.3	23	3
2023	Steelers	42	54	1.3	11	1
TOTALS	S	97	291	3.0	23	4

			KEN	NY PICK	ETT'S N	FL REG	ULAR SE	ASON F	PASSI	NG/RU	SHING	STAT	ISTICS						
								PASS	ING							RUS	SHING		
DATE	TEAM	GP	GS	ATT.	CMP.	PCT.	YDS	AVG.	TD	INT.	LG	SK	LST	RATE	NO.	YDS.	AVG.	LG	TD
2022	Steelers	13	12	389	245	63.0	2,404	6.2	7	9	57	27	182	76.7	55	237	4.3	23	3
2023	Steelers	12	12	324	201	62.0	2,070	6.4	6	4	72t	23	173	81.4	42	54	1.3	11	1
TOTALS		25	24	713	446	62.6	4,474	6.3	13	13	72T	50	355	78.8	97	291	3.0	23	4

SINGLE-GAME HIGHS: OUARTERBACK

Pass Attempts	52 at Buffalo Bills, Oct 09, 2022	Passer Rating	108.5 at Las Vegas Raiders, Sep 24, 2023
	46 vs. San Francisco 49ers, Sep 10, 2023		97.8 at Cincinnati Bengals, Nov 26, 2023
Pass Completions	34 at Buffalo Bills, Oct 09, 2022	Rush Attempts	8 at Los Angeles Rams, Oct 22, 2023
	32 at Miami Dolphins, Oct 23, 2022		8 vs. New Orleans Saints, Nov 13, 2022
Yards Passing	327 at Buffalo Bills, Oct 09, 2022	Rushing Yards	51 vs. New Orleans Saints, Nov 13, 2022
	278 at Cincinnati Bengals, Nov 26, 2023		37 at Philadelphia Eagles, Oct 30, 2022
TD Passes	2 at Las Vegas Raiders, Sep 24, 2023	Rushing Average	6.4 vs. New Orleans Saints, Nov 13, 2022
	1 vs. Tennessee Titans, Nov 02, 2023		5.3 at Philadelphia Eagles, Oct 30, 2022
	10 more at 1.	Longest Runs	23 vs. New Orleans Saints, Nov 13, 2022
Long Passes	72t at Las Vegas Raiders, Sep 24, 2023		16 at Miami Dolphins, Oct 23, 2022
	71t vs. Cleveland Browns, Sep 18, 2023	Rushing TDs	2 vs. New York Jets, Oct 02, 2022
Completion Percentage	72.7 at Cincinnati Bengals, Nov 26, 2023		1 at Los Angeles Rams, Oct 22, 2023
	72.7 at Miami Dolphins, Oct 23, 2022		1 more at 1.

300-YARD PASSING GAMES (1): REGULAR SEASON

			•	•		
DATE	TEAM	NO.	YDS.	AVG.	LG	TD
10/09/22	at Bills	34	327	9.6	29	0

							P/	ASSING							RUSHII	NG			
DATE	OPPONENT	P/S	ATT	CMP	YDS	PCT	Y/A	Y/C	TD	INT	LG	SK/YD	RATE	ATT	YDS	LG	TD	W/L	SCORE
09/10	49ers	S	46	31	232	67.4	5.0	7.5	1	2	31	5/34	68.4	1	4	4	0	L	7-30
09/18	Browns	S	30	15	222	50.0	7.4	14.8	1	1	71t	2/22	71.8	4	-6	-1	0	W	26-22
09/24	at Raiders	S	28	16	235	57.1	8.4	14.7	2	0	72t	1/7	108.5	3	11	10	0	W	23-18
10/01	at Texans	S	23	15	114	65.2	5.0	7.6	0	1	32	3/21	59.0	2	9	8	0	L	6-30
10/08	Ravens	S	32	18	224	56.3	7.0	12.4	1	0	41t	3/22	88.5	6	-6	2	0	W	17-10
10/22	at Rams	S	25	17	230	68.0	9.2	13.5	0	0	39	2/16	97.1	8	0	2	1	W	24-17
10/29	Jaguars	S	16	10	73	62.5	4.6	7.3	0	0	16	1/5	73.2	1	10	10	0	L	10-20
11/02	Titans	S	30	19	160	63.3	5.3	8.4	1	0	32	0/0	88.2	1	-1	-1	0	W	20-16
11/12	Packers	S	23	14	126	60.9	5.5	9.0	0	0	28	1/7	75.6	4	16	11	0	W	23-19
11/19	at Browns	S	28	15	106	53.6	3.8	7.1	0	0	14	3/29	62.5	4	9	5	0	L	10-13
11/26	at Bengals	S	33	24	278	72.7	8.4	11.6	0	0	43	2/10	97.8	5	5	5	0	W	16-10
12/03	Cardinals	S	10	7	70	70.0	7.0	10.0	0	0	38	0/0	89.6	3	3	2	0	L	10-24
12/07	Patriots								IN	ACTIVE								L	18-21
2023 TO	TALS	12-12	324	201	2,070	62.0	6.4	10.3	6	4	72T	23/173	81.4	42	54	11	1	7-6	

							P/	ASSING							RUSHIN	lG			
DATE	OPPONENT	P/S	ATT	CMP	YDS	PCT	Y/A	Y/C	TD	INT	LG	SK/YD	RATE	ATT	YDS	LG	TD	W/L	SCORE
09/11	at Bengals							DID NO	T PLA	Y (NO	N-INJL	JRY)						W	23-20+
09/18	Patriots							DID NO	T PLA	Y (NO	N-INJL	JRY)						L	14-17
09/22	at Browns							DID NO	T PLA	Y (NO	N-INJL	JRY)						L	17-29
10/02	Jets	Р	13	10	120	76.9	9.2	12.0	0	3	27	0/0	65.1	6	15	7	2	L	20-24
10/09	at Bills	S	52	34	327	65.4	6.3	9.6	0	1	29	3/17	74.8	1	10	10	0	L	3-38
10/16	Buccaneers	S	18	11	67	61.1	3.7	6.1	1	0	14	1/12	87.0	2	16	10	0	W	20-18
10/23	at Dolphins	S	44	32	257	72.7	5.8	8.0	1	3	30	2/11	66.2	3	20	16	0	L	10-16
10/30	at Eagles	S	38	25	191	65.8	5.0	7.6	0	1	25	6/38	66.9	7	37	11	0	L	13-35
11/13	Saints	S	30	18	199	60.0	6.6	11.1	0	0	36	6/37	79.7	8	51	23	1	W	20-10
11/20	Bengals	S	42	25	265	59.5	6.3	10.6	1	0	33	2/16	85.9	2	14	14	0	L	30-37
11/28	at Colts	S	28	20	174	71.4	6.2	8.7	0	0	35	3/23	87.5	6	32	9	0	W	24-17
12/04	at Falcons	S	28	16	197	57.1	7.0	12.3	1	0	57	0/0	90.9	7	14	9	0	W	19-16
12/11	Ravens	S	1	0	0	0.0	0.0	0.0	0	0	0	1/7	39.6	2	16	13	0	L	14-16
12/18	at Panthers								INA	CTIVE								W	24-16
12/24	Raiders	S	39	26	244	66.7	6.3	9.4	1	1	25	0/0	81.6	3	9	6	0	W	13-10
01/01	at Ravens	S	27	15	168	55.6	6.2	11.2	1	0	28	2/15	86.7	5	2	2	0	W	16-13
01/08	Browns	S	29	13	195	44.8	6.7	15.0	1	0	32	1/6	79.0	3	1	1	0	W	28-14
2022 TO	OTALS	13-12	389	245	2.404	63.0	6.2	9.8	7	9	57	27/182	76.7	55	237	23	3	9-8	

^{+ -} Overtime



HEIGHT: 6-2 WEIGHT: 185 BORN: September 16, 1996

COLLEGE: Florida Atlantic

BIRTHPLACE Deerfield Beach FL HOW ACQUIRED: LIDEA '20 NFL EXPERIENCE: 4th year

CORNERBACK **JAMES PIERRE**

PRO CAREER

- Has played in 50 regular-season games (six starts) in his three-year career
- Has registered 58 tackles, (51 solo), eight passes defensed, two interceptions, one forced fumble on defense and one tackle for loss
- Has recorded 28 tackles (14 solo), two forced fumbles and one fumble recovery on special teams
- Made NFL debut in Week 1 of 2020 (at N.Y. Giants)
- Made NFL starting debut in Week 2 of 2021 (vs. Las Vegas)

2022 (STEELERS)

- Played in all 17 regular-season games (two starts)
- Registered 20 tackles (16 solo), four passes defensed, one interception and one tackle for loss
- Recorded nine tackles (five solo) and one fumble recovery on special teams
- Picked off QB Matt Ryan in Week 12 at Indianapolis for his second career interception

2021 (STEELERS)

- Played in 17 games (four starts)
- Registered 37 tackles (34 solo), four passes defensed, one interception and one forced fumble
- Made 10 tackles (three solo) and two forced fumbles on special teams
- Made his first career start at left cornerback in place of an injured Joe Haden (Week 2 vs Cincinnati)
- Recorded his first career interception in Week 5 vs Denver, picking off QB Teddy Bridgewater
- Recorded his first career forced fumble in Week 6 vs Seattle

2020 (STEELERS)

- Played in all 16 regular-season games, primarily on special teams
- Recorded nine tackles on special teams, including six solo stops
- His nine tackles on special teams were tied for the team lead
- His six solo stops on special teams led the team
- Recorded his only tackle and tackle for loss in Week 10 at Jacksonville

TRANSACTIONS

- Signed a one-year contract with Pittsburgh on Mar. 21, 2023
- Signed with the Steelers as an undrafted free agent on April 28, 2020

COLLEGE

- Three-year letterwinner and two-year starter at Florida Atlantic (2017-19)
- Appeared in 39 games in his career (22 starts)
- Recorded 120 career tackles, 8.5 tackles for loss, three interceptions, 18 passes defended and two forced fumbles
- Named 2019 C-USA honorable mention

PERSONAL

- Attended Deerfield Beach HS (Deerfield Beach, Fla.)
- Three-star rated and No. 48 safety in the Class of 2016 by 247Sports.com
- Full name: James Pierre

REGULAR SEASON COMPARISON: DEFENSIVE - INDIANAPOLIS COLTS

			1	TACKLES									MISC	
DATE OPP	W/L	GP/GS	TOT	SOLO	ASST	SACK	YDS.	INT	TFL	PD	QBH	TD	FF	FR
12/27/20 PIT vs. IND	W	Р	0	0	0	0.0	0.0	0	0	0	0	0	0	0
11/28/22 PIT @ IND	W	P	0	0	0	0.0	0.0	1	0	1	0	0	0	0
TOTALS	2/0	2/0	n	n	n	0.0	0.0	1	n	1	n	n	n	n

				JAN	IES I	PIE	RRE'	S NFL	REG	JLAR	SEAS	ON D	EFEN:	SIVE	STA	ISTI	CS										
	TACKLES INTERCEPTIONS O. FUMB ST M DATE TEAM GP GS TK S A TFL YDS SK YDS OBH NO YDS LG TD PD FF FR TD YDS TK S A FF FR S															MIS	C										
DATE	TEAM	GP	GS	TK	S	Α	TFL	YDS	SK	YDS	QBH	NO	YDS	LG	TD	PD	FF	FR	TD	YDS	TK	S	Α	FF	FR	S	Α
2020	Steelers	16	0	1	1	0	1	1	0.0	0.0	0	0	0	0	0	0	0	0	0	0	9	6	3	0	0	0	0
2021	Steelers	17	4	37	34	3	0	0	0.0	0.0	0	- 1	0	0	0	4	1	0	0	0	10	3	7	2	0	0	0
2022	Steelers	17	2	20	16	4	0	0	0.0	0.0	0	- 1	0	0	0	4	0	0	0	0	9	5	4	0	1	0	0
2023	Steelers	12	0	0	0	0	0	0	0.0	0.0	0	0	0	0	0	0	0	0	0	0	7	5	2	0	0	0	0
NFL TO	TALS	62	6	58	51	7	1	1	0.0	0.0	0	2	0	0	0	8	1	0	0	0	35	19	16	2	1	0	0

				J	AM	ES F	PIERF	RE'S N	FL P	DSTSE	ASON	DEF	ENSIV	E ST	ATIS	TICS											
							T/	ACKLE	S				NTERO	EPTI	ONS			0. F	UMB				ST			MIS	C
DATE	TEAM	GP	GS	TK	S	Α	TFL	YDS	SK	YDS	QBH	NO	YDS	LG	TD	PD	FF	FR	TD	YDS	TK	S	Α	FF	FR	S	Α
2020	Steelers	1	0	0	0	0	0	0	0.0	0.0	0	0	0	0	0	1	0	0	0	0	2	2	0	0	0	0	0
2021	Steelers	0	0	0	0	0	0	0	0.0	0.0	0	0	0	0	0	0	0	0	0	0	0	0	0	0	0	0	0
NFL TO	TALS	1	0	0	0	0	0	0	0.0	0.0	0	0	0	0	0	1	0	0	0	0	2	2	0	0	0	0	0

SINGLE-GAME HIGHS: DEFENSIVE

Total Tackles 6 vs. Denver Broncos, Oct 10, 2021
6 vs. Las Vegas Raiders, Sep 19, 2021
...1 more at 6.
Solo Tackles 6 vs. Denver Broncos, Oct 10, 2021

6 vs. Denver Broncos, Oct 10, 2021 6 vs. Las Vegas Raiders, Sep 19, 2021 ...1 more at 6.

Passes Defensed 2 vs. Denver Broncos, Oct 10, 2021 1 vs. Cleveland Browns, Jan 08, 2023

...5 more at 1.

Forced Fumbles 1 vs. Seattle Seahawks, Oct 17, 2021

Tackles For Loss 1 at Jacksonville Jaguars, Nov 22, 2020
Interceptions 1 vs. Denver Broncos. Oct 10, 2021

Interceptions 1 vs. Denver Broncos, Oct 10, 2021
Special Teams Tackles 3 vs. Green Bay Packers, Nov 12, 2023
2 vs. Cleveland Browns, Jan 08, 2023
...3 more at 2.

Special Teams Forced Fumbles 1 vs. Tennessee Titans, Dec 19, 2021 1 vs. Chicago Bears, Nov 08, 2021

Passes Defensed 1 vs. Cleveland Browns, Jan 10, 2021 Special Teams Tackles 2 vs. Cleveland Browns, Jan 10, 2021

2023 GAME-BY-GAME REGULAR-SEASON STATISTICS (STEELERS)

SINGLE-GAME HIGHS - POSTSEASON: DEFENSIVE

																			,									
						T.	ACKLE	S			- II	ITERC	EPTI	ONS			0. F	UMB				ST			MIS	C		
DATE	OPPONENT	P/S	TK	S	Α	SK	YDS	TFL	YDS	QBH	NO	YDS	LG	TD	PD	FF	FR	TD	YDS	TK	S	Α	FF	FR	S	Α	W/L	SCORE
09/10	49ers	Р	0	0	0	0.0	0.0	0	0	0	0	0	0	0	0	0	0	0	0	0	0	0	0	0	0	0	L	7-30
09/18	Browns	P	0	0	0	0.0	0.0	0	0	0	0	0	0	0	0	0	0	0	0	0	0	0	0	0	0	0	W	26-22
09/24	at Raiders	P	0	0	0	0.0	0.0	0	0	0	0	0	0	0	0	0	0	0	0	0	0	0	0	0	0	0	W	23-18
10/01	at Texans	P	0	0	0	0.0	0.0	0	0	0	0	0	0	0	0	0	0	0	0	0	0	0	0	0	0	0	L	6-30
10/08	Ravens	P	0	0	0	0.0	0.0	0	0	0	0	0	0	0	0	0	0	0	0	1	0	1	0	0	0	0	W	17-10
10/22	at Rams	P	0	0	0	0.0	0.0	0	0	0	0	0	0	0	0	0	0	0	0	0	0	0	0	0	0	0	W	24-17
10/29	Jaguars	P	0	0	0	0.0	0.0	0	0	0	0	0	0	0	0	0	0	0	0	1	1	0	0	0	0	0	L	10-20
11/02	Titans	P	0	0	0	0.0	0.0	0	0	0	0	0	0	0	0	0	0	0	0	0	0	0	0	0	0	0	W	20-16
11/12	Packers	P	0	0	0	0.0	0.0	0	0	0	0	0	0	0	0	0	0	0	0	3	3	0	0	0	0	0	W	23-19
11/19	at Browns	P	0	0	0	0.0	0.0	0	0	0	0	0	0	0	0	0	0	0	0	0	0	0	0	0	0	0	L	10-13
11/26	at Bengals	P	0	0	0	0.0	0.0	0	0	0	0	0	0	0	0	0	0	0	0	0	0	0	0	0	0	0	W	16-10
12/03	Cardinals	P	0	0	0	0.0	0.0	0	0	0	0	0	0	0	0	0	0	0	0	2	1	1	0	0	0	0	L	10-24
12/07	Patriots												INAC	TIVE													L	18-21
2023 TO	TALS	12-0	0	0	0	0.0	0.0	0	0	0	0	0	0	0	0	0	0	0	0	7	5	2	0	0	0	0	7-6	

							GI LIII		artin.	LILL		. 02			0		(0		,									
						TA	CKLE	S			IN	TERC	EPTI	ONS			0. FI	UMB				ST			MIS	C		
DATE	OPPONENT	P/S	TK	S	Α	SK	YDS	TFL	YDS	QBH	NO	YDS	LG	TD	PD	FF	FR	TD	YDS	TK	S	Α	FF	FR	S	Α	W/L/T	SCORE
09/11	at Bengals	Р	0	0	0	0.0	0.0	0	0	0	0	0	0	0	0	0	0	0	0	0	0	0	0	0	0	0	W	23-20+
09/18	Patriots	P	0	0	0	0.0	0.0	0	0	0	0	0	0	0	0	0	0	0	0	1	1	0	0	0	0	0	L	14-17
09/22	at Browns	P	0	0	0	0.0	0.0	0	0	0	0	0	0	0	0	0	0	0	0	2	2	0	0	0	0	0	L	17-29
10/02	Jets	P	0	0	0	0.0	0.0	0	0	0	0	0	0	0	0	0	0	0	0	0	0	0	0	1	0	0	L	20-24
10/09	at Bills	P	5	5	0	0.0	0.0	0	0	0	0	0	0	0	1	0	0	0	0	0	0	0	0	0	0	0	L	3-38
10/16	Buccaneers	S	3	2	1	0.0	0.0	0	0	0	0	0	0	0	0	0	0	0	0	0	0	0	0	0	0	0	W	20-18
10/23	at Dolphins	S	3	3	0	0.0	0.0	0	0	0	0	0	0	0	0	0	0	0	0	0	0	0	0	0	0	0	L	10-16
10/30	at Eagles	P	2	2	0	0.0	0.0	0	0	0	0	0	0	0	1	0	0	0	0	0	0	0	0	0	0	0	L	13-35
11/13	Saints	P	0	0	0	0.0	0.0	0	0	0	0	0	0	0	0	0	0	0	0	1	0	1	0	0	0	0	W	20-10
11/20	Bengals	P	0	0	0	0.0	0.0	0	0	0	0	0	0	0	0	0	0	0	0	1	1	0	0	0	0	0	L	30-37
11/28	at Colts	P	0	0	0	0.0	0.0	0	0	0	1	0	0	0	1	0	0	0	0	0	0	0	0	0	0	0	W	24-17
12/04	at Falcons	P	1	1	0	0.0	0.0	0	0	0	0	0	0	0	0	0	0	0	0	0	0	0	0	0	0	0	W	19-16
12/11	Ravens	P	2	1	1	0.0	0.0	0	0	0	0	0	0	0	0	0	0	0	0	0	0	0	0	0	0	0	L	14-16
12/18	at Panthers	P	2	1	1	0.0	0.0	0	0	0	0	0	0	0	0	0	0	0	0	1	0	1	0	0	0	0	W	24-16
12/24	Raiders	P	0	0	0	0.0	0.0	0	0	0	0	0	0	0	0	0	0	0	0	0	0	0	0	0	0	0	W	13-10
01/01	at Ravens	P	0	0	0	0.0	0.0	0	0	0	0	0	0	0	0	0	0	0	0	1	0	1	0	0	0	0	W	16-13
01/08	Browns	P	2	1	1	0.0	0.0	0	0	0	0	0	0	0	1	0	0	0	0	2	1	1	0	0	0	0	W	28-14
2022 TO	TALS	17-2	20	16	4	0.0	0.0	0	0	0	1	0	0	0	4	0	0	0	0	9	5	4	0	1	0	0	9-8	

^{+ -} Overtime

2021 GAME-BY-GAME REGULAR-SEASON STATISTICS (STEELERS)

						T/	ACKLE	S			- 11	ITERC	EPTI	ONS			0. F	UMB				ST			MIS	C		
DATE	OPPONENT	P/S	TK	S	Α	SK	YDS	TFL	YDS	QBH	NO	YDS	LG	TD	PD	FF	FR	TD	YDS	TK	S	Α	FF	FR	S	Α	W/L	SCORE
09/12	at Bills	P	6	6	0	0.0	0.0	0	0	0	0	0	0	0	1	0	0	0	0	1	0	1	0	0	0	0	W	23-16
09/19	Raiders	S	6	6	0	0.0	0.0	0	0	0	0	0	0	0	0	0	0	0	0	1	0	1	0	0	0	0	L	17-26
09/26	Bengals	P	0	0	0	0.0	0.0	0	0	0	0	0	0	0	1	0	0	0	0	1	1	0	0	0	0	0	L	10-24
10/03	at Packers	P	1	1	0	0.0	0.0	0	0	0	0	0	0	0	0	0	0	0	0	0	0	0	0	0	0	0	L	17-27
10/10	Broncos	S	6	6	0	0.0	0.0	0	0	0	1	0	0	0	2	0	0	0	0	0	0	0	0	0	0	0	W	27-19
10/17	Seahawks	P	3	2	1	0.0	0.0	0	0	0	0	0	0	0	0	1	0	0	0	1	0	1	0	0	0	0	W	23-20+
10/31	at Browns	P	0	0	0	0.0	0.0	0	0	0	0	0	0	0	0	0	0	0	0	0	0	0	0	0	0	0	W	15-10
11/08	Bears	P	1	1	0	0.0	0.0	0	0	0	0	0	0	0	0	0	0	0	0	1	1	0	1	0	0	0	W	29-27
11/14	Lions	P	5	4	1	0.0	0.0	0	0	0	0	0	0	0	0	0	0	0	0	2	0	2	0	0	0	0	T	16-16
11/21	at Chargers	S	5	5	0	0.0	0.0	0	0	0	0	0	0	0	0	0	0	0	0	0	0	0	0	0	0	0	L	37-41
11/28	at Bengals	S	4	3	1	0.0	0.0	0	0	0	0	0	0	0	0	0	0	0	0	0	0	0	0	0	0	0	L	10-41
12/05	Ravens	P	0	0	0	0.0	0.0	0	0	0	0	0	0	0	0	0	0	0	0	1	0	1	0	0	0	0	W	20-19
12/09	at Vikings	P	0	0	0	0.0	0.0	0	0	0	0	0	0	0	0	0	0	0	0	0	0	0	0	0	0	0	L	28-36
12/19	Titans	P	0	0	0	0.0	0.0	0	0	0	0	0	0	0	0	0	0	0	0	1	1	0	1	0	0	0	W	19-13
12/26	at Chiefs	P	0	0	0	0.0	0.0	0	0	0	0	0	0	0	0	0	0	0	0	0	0	0	0	0	0	0	L	10-36
01/03	Browns	P	0	0	0	0.0	0.0	0	0	0	0	0	0	0	0	0	0	0	0	0	0	0	0	0	0	0	W	26-14
01/09	at Ravens	P	0	0	0	0.0	0.0	0	0	0	0	0	0	0	0	0	0	0	0	1	0	1	0	0	0	0	W	16-13+
2021 TO	OTALS	17-4	37	34	3	0.0	0.0	0	0	0	1	0	0	0	4	1	0	0	0	10	3	7	2	0	0	0	9-7-1	

+ - Overtime

							o a				401	02					, 10.		,									
						T.	ACKL	ES			l)	ITERC	EPTI	ONS			0. F	UMB				ST			MIS	:		
DATE	OPPONENT	P/S	TK	S	Α	SK	YDS	TFL	YDS	QBH	NO	YDS	LG	TD	PD	FF	FR	TD	YDS	TK	S	Α	FF	FR	S	Α	W/L	SCORE
09/14	at Giants	Р	0	0	0	0.0	0.0	0	0	0	0	0	0	0	0	0	0	0	0	0	0	0	0	0	0	0	W	26-16
09/20	Broncos	Р	0	0	0	0.0	0.0	0	0	0	0	0	0	0	0	0	0	0	0	0	0	0	0	0	0	0	W	26-21
09/27	Texans	Р	0	0	0	0.0	0.0	0	0	0	0	0	0	0	0	0	0	0	0	0	0	0	0	0	0	0	W	28-21
10/11	Eagles	Р	0	0	0	0.0	0.0	0	0	0	0	0	0	0	0	0	0	0	0	- 1	1	0	0	0	0	0	W	38-29
10/18	Browns	Р	0	0	0	0.0	0.0	0	0	0	0	0	0	0	0	0	0	0	0	- 1	1	0	0	0	0	0	W	38-7
10/25	at Titans	Р	0	0	0	0.0	0.0	0	0	0	0	0	0	0	0	0	0	0	0	2	2	0	0	0	0	0	W	27-24
11/01	at Ravens	P	0	0	0	0.0	0.0	0	0	0	0	0	0	0	0	0	0	0	0	0	0	0	0	0	0	0	W	28-24
11/08	at Cowboys	P	0	0	0	0.0	0.0	0	0	0	0	0	0	0	0	0	0	0	0	1	1	0	0	0	0	0	W	24-19
11/15	Bengals	P	0	0	0	0.0	0.0	0	0	0	0	0	0	0	0	0	0	0	0	0	0	0	0	0	0	0	W	36-10
11/22	at Jaguars	P	1	1	0	0.0	0.0	1	1	0	0	0	0	0	0	0	0	0	0	1	1	0	0	0	0	0	W	27-3
12/02	Ravens	P	0	0	0	0.0	0.0	0	0	0	0	0	0	0	0	0	0	0	0	1	0	1	0	0	0	0	W	19-14
12/07	Football Team	P	0	0	0	0.0	0.0	0	0	0	0	0	0	0	0	0	0	0	0	0	0	0	0	0	0	0	L	17-23
12/13	at Bills	P	0	0	0	0.0	0.0	0	0	0	0	0	0	0	0	0	0	0	0	0	0	0	0	0	0	0	L	15-26
12/21	at Bengals	P	0	0	0	0.0	0.0	0	0	0	0	0	0	0	0	0	0	0	0	0	0	0	0	0	0	0	L	17-27
12/27	Colts	P	0	0	0	0.0	0.0	0	0	0	0	0	0	0	0	0	0	0	0	1	0	1	0	0	0	0	W	28-24
01/03	at Browns	P	0	0	0	0.0	0.0	0	0	0	0	0	0	0	0	0	0	0	0	1	0	1	0	0	0	0	L	22-24
2020 TO	PIATC	16-0	1	1	n	0.0	0.0	1	1	U	n	Λ	n	n	n	n	n	n	n	q	6	3	n	n	n	n	12-4	



24

JOEY PORTER JR.

CORNERBACK

WEIGHT: 193
BORN: July 26, 2000
COLLEGE: Penn State

HEIGHT: 6-2

BIRTHPLACE Bakersfield, CA HOW ACQUIRED: D2a'23 NFL EXPERIENCE: R

PRO CAREER

Has yet to make NFL debut

TRANSACTIONS

Drafted by Pittsburgh in the second round (32nd overall) of the 2023 NFL Draft

COLLEGE

- ♦ Appeared in 35 games (31 starts) at Penn State (2019-22)
- + Recorded 94 tackles (87 solo), two tackles for loss, 1.0 sack, one interception, 20 pass breakups, one forced fumble and one fumble recovery
- Registered school-record six pass breakups at Purdue in 2022, which tied a then-Big Ten record for a single game with Michigan's Jourdan Lewis (vs. Michigan State, 2015) and Minnesota's Michael Carter (vs. Purdue, 2012)
- ♦ The six breakups were tied for the second-most in an FBS game this in '22
- ♦ Named 2022 All-American second team by the AFCA, Associated Press, FWAA, Walter Camp Football Foundation and CBS Sports
- Named 2022 All-Big Ten first team by the coaches and media
- ◆ Tabbed 2022 Associated Press All-Big Ten first team
- Named 2022 Pro Football Focus All-Big Ten second team
- ◆ Earned the team's 2022 Most Valuable Defensive Player
- ♦ 2022 Jim Thorpe Award, Chuck Bednarik Award and Lott IMPACT Trophy semifinalist
- ◆ Earned the 2022 Bednarik Award National Player of the Week (Sept. 6)
- ♦ Named 2021 All-Big Ten third team by the coaches and honorable mention by the media
- ◆ Earned 2021 All-Big Ten third team honors from the media and honorable mention from the coaches
- ♦ Named Big Ten Freshman of the Week (Dec. 7)
- → Targeted 14 times in 2022 season opener vs. Purdue (had school-record 6 PBUs)
- ◆ Targeted only 16 times over final nine games (with 5 PBUs) in 2022

Led Power 5 with a 40.0 forced incompletion percentage

PERSONAL

- Full name is Joey Eugene Porter Jr.
- ◆ Son of Christy and Joey Porter Sr.
- ♦ Has two brothers, Jacob and Willie, and two sisters, Jayla and Jasmine
- Father, Joey Sr., was the outside linebackers coach for the NFL's Pittsburgh Steelers (2015-18)
- Father played football at Colorado State (1995-99) and played 13 seasons for the NFL's Pittsburgh Steelers, Miami Dolphins and Arizona Cardinals
- Cousin, Jason Gildon, played football at Oklahoma State (1990-94) and played 10 years for the Steelers and one season for the Jacksonville Jaguars
- Cousin, Larry Birdine Jr., played football at Oklahoma State and three seasons in the NFL
- Cousin, Sheldon Croney Jr., currently plays football at lowa State
- Hobbies include playing video games
- Has volunteered feeding the homeless and at special needs activity day
- ◆ Plans to take over his mother's business, The Jasmine Nyree Day Center, working with autistic children after his NFL career

				JOEY	POI	RTE	R JR.	S NFL	. REG	ULAR	SEAS	ON E	DEFEN	SIVE	STA	TISTI	CS										
							TA	CKLES	•				NTERC	EPTI	ONS			0. F	UMB				ST			MIS	SC
DATE	TEAM	GP	GS	TK	S	Α	TFL	YDS	SK	YDS	QBH	NO	YDS	LG	TD	PD	FF	FR	TD	YDS	TK	S	Α	FF	FR	S	Α
2023	Steelers	13	7	36	27	9	1	5	0.0	0.0	0	1	0	0	0	7	0	0	0	0	1	0	1	0	0	0	0
NFL TO	TALS	13	7	36	27	9	1	5	0.0	0.0	0	1	0	0	0	7	0	0	0	0	1	0	1	0	0	0	0

SINGLE-GAME HIGHS: DEFENSIVE

Tackles For Loss

Interceptions

Total Tackles 6 at Cleveland Browns, Nov 19, 2023 5 vs. Jacksomville Jaguars, Oct 29, 2023 Solo Tackles 5 at Cleveland Browns, Nov 19, 2023 4 vs. New England Patriots, Dec 07, 2023

...1 more at 4.

Passes Defensed 1 vs. New England Patriots, Dec 07, 2023

1 at Cincinnati Bengals, Nov 26, 2023

...5 more at 1.

1 vs. Green Bay Packers, Nov 12, 2023

1 vs. Baltimore Ravens, Oct 08, 2023

Steelers

						T/	ACKLE	S			- IN	ITERC	EPTI	ONS			0. F	UMB				ST			MIS	C		
DATE	OPPONENT	P/S	TK	S	Α	SK	YDS	TFL	YDS	QBH	NO	YDS	LG	TD	PD	FF	FR	TD	YDS	TK	S	Α	FF	FR	S	Α	W/L	SCORE
09/10	49ers	P	1	1	0	0.0	0.0	0	0	0	0	0	0	0	0	0	0	0	0	0	0	0	0	0	0	0	L	7-30
09/18	Browns	P	0	0	0	0.0	0.0	0	0	0	0	0	0	0	1	0	0	0	0	0	0	0	0	0	0	0	W	26-22
09/24	at Raiders	P	2	2	0	0.0	0.0	0	0	0	0	0	0	0	0	0	0	0	0	0	0	0	0	0	0	0	W	23-18
10/01	at Texans	P	0	0	0	0.0	0.0	0	0	0	0	0	0	0	0	0	0	0	0	1	0	1	0	0	0	0	L	6-30
10/08	Ravens	P	2	0	2	0.0	0.0	0	0	0	1	0	0	0	1	0	0	0	0	0	0	0	0	0	0	0	W	17-10
10/22	at Rams	P	3	2	1	0.0	0.0	0	0	0	0	0	0	0	1	0	0	0	0	0	0	0	0	0	0	0	W	24-17
10/29	Jaguars	S	5	4	1	0.0	0.0	0	0	0	0	0	0	0	0	0	0	0	0	0	0	0	0	0	0	0	L	10-20
11/02	Titans	S	3	3	0	0.0	0.0	0	0	0	0	0	0	0	1	0	0	0	0	0	0	0	0	0	0	0	W	20-16
11/12	Packers	S	4	3	1	0.0	0.0	1	5	0	0	0	0	0	0	0	0	0	0	0	0	0	0	0	0	0	W	23-19
11/19	at Browns	S	6	5	1	0.0	0.0	0	0	0	0	0	0	0	1	0	0	0	0	0	0	0	0	0	0	0	L	10-13
11/26	at Bengals	S	2	1	1	0.0	0.0	0	0	0	0	0	0	0	1	0	0	0	0	0	0	0	0	0	0	0	W	16-10
12/03	Cardinals	S	4	2	2	0.0	0.0	0	0	0	0	0	0	0	0	0	0	0	0	0	0	0	0	0	0	0	L	10-24
12/07	Patriots	S	4	4	0	0.0	0.0	0	0	0	0	0	0	0	1	0	0	0	0	0	0	0	0	0	0	0	L	18-21
2023 TO	TALS	13-7	36	27	9	0.0	0.0	1	5	0	1	0	0	0	7	0	0	0	0	1	0	1	0	0	0	0	7-6	



50

HEIGHT: 6-1 WEIGHT: 238 BORN: April 22, 1994

COLLEGE: Houston

BIRTHPLACE Port Arthur, TX HOW ACQUIRED: FA'23 NFL EXPERIENCE: 8th year

LINEBACKER
ELANDON ROBERTS

PRO CAREER

- ♦ Has played in 107 games (76 starts) in his seven-year career with New England (2016-19) and Miami (2020-22)
- Has registered 449 tackles (257 solo), 37 tackles for loss, 23 quarterback hits, 11.0 sacks, 10 passes defensed, four forced fumbles, two fumble recoveries, one interception, one interception returned for a touchdown and one receiving touchdown
- + Has played in 11 postseason contests (eight starts) and registered 34 tackles (21 solo), two quarterback hits and one tackle for loss
- Served as a defensive team captain for four consecutive seasons (2019-22)
- Two-time Super Bowl champion with New England (LI and LIII)
- Recipient of the 2021 Ed Block Courage Award (Miami recipient) and 2020 Nat Moore Community Service Award
- → Made NFL debut in Week 2 of 2016 (vs. Miami)
- ◆ Made NFL starting debut in Week 6 of 2016 (vs. Cincinnati)

2022 (DOLPHINS)

- ♦ Started all 17 regular-season games
- ◆ Set career-highs in tackles (104), tackles for loss (10), quarterback hits (six) and sacks (4.5)
- + Ranked first on the team in total tackles, second in tackles for loss and third in solo tackles (65) and sacks
- Recorded the second multi-sack game of his career with 1.5 sacks in Week 6 vs. Minnesota
- ◆ Registered double-digit tackles in a single game for the second time in his career with 10 in Week 9 at Chicago
- Eclipsed 100 tackles for the first time in his career in Week 17 at New England

2021 (DOLPHINS)

- ◆ Played in all 17 regular-season games (15 starts)
- Registered 83 tackles (42 solo), 1.0 sack, one interception, six tackles for loss, four passes defensed, two forced fumbles and one interception returned for TD
- Notched the first interception of his career in Week 3 at Las Vegas and returned it 85 yards for a touchdown, the third-longest interception return of the season
- Added on a forced fumble at Las Vegas to mark his first multi-turnover game

2020 (DOLPHINS)

- + Played in 13 games (11 starts)
- + Amassed 58 tackles (31 solo), 1.5 sacks, seven tackles for loss, three quarterback hits, one forced fumble and one fumble recovery
- Returned one kickoff for 13 yards in Week 15 vs. New England
- Recovered a fumble forced by CB Xavien Howard in the third quarter of the Week 15 victory

2019 (PATRIOTS)

- → Played in all 16 games with three starts
- Registered 28 tackles (18 solo), 1.0 sack, three quarterback hits, one tackle for loss and one pass defensed
- ♦ Helped the defense lead the NFL in fewest total yards allowed per game (275.9) and points allowed per game (14.1)
- ◆ Caught a receiving touchdown for 38 yards in Week 17 vs. Miami, the longest receiving touchdown by a linebacker since the 1970 merger
- ◆ Became just the third defensive player in Patriots history to score an offensive touchdown

2018 (PATRIOTS)

- Appeared in all 16 regular-season games (11 starts)
- ◆ Recorded 63 tackles (30 solo), six tackles for loss, four passes defensed, two quarterback hits and 1.0 sacks
- Registered seven tackles (six solo) and one tackle for loss in three playoff appearances

2017 (PATRIOTS)

- Played in 15 regular-season games (14 starts)
- Amassed 67 tackles (45 solo), four tackles for loss, three quarterback hits, 2.0 sacks, one fumble recovery and one pass defensed
- ◆ Set a single-game high in sacks and recorded the first multi-sack game of his career with 2.0 in Week 12 vs. Miami
- Recorded 15 tackles (seven solo) in three postseason starts

2016 (PATRIOTS)

- ♣ Appeared in 13 games (five starts) as a rookie
- Registered 44 tackles (25 solo), three quarterback hits, two tackles for loss and one forced fumble
- Set a single-game high in tackles (11) and forced the first fumble of his career in Week 16 vs. New York Jets
- Appeared in all three playoff games, starting two, and registered seven tackles (five solo)

TRANSACTIONS

- Signed a two-year contract with Pittsburgh on Mar. 16, 2023
- Signed a one-year contract extension with Miami on Mar. 15, 2022
- Signed a one-year contract with Miami on Mar. 24, 2021
- → Signed a one-year contract with Miami on Mar. 18, 2020
- Signed a four-year contract with New England on May 7, 2016
- ♦ Drafted by New England in the sixth round (214th overall) of the 2016 NFL Draft

COLLEGE

- ♦ Played in 34 games at Houston (2013-15) after transferring from Morgan State
- Finished at Houston with 175 tackles (109 solo), 23.5 tackles for loss, 7.0 sacks, six passes defensed, two forced fumbles and one interception
- As a senior, led the nation with 88 solo tackles while ranking fourth nationally and leading The American with 142 total tackles
- ♦ Served as a team captian in 2015
- ♦ 2016 NFLPA Collegiate Bowl Invitee, 2015 Phil Steele's AAC First Team and 2015 All-ACC First Team
- ♦ In 2012, his 107 tackles at Morgan State ranked second in school history and earned him All-MEAC second team honors

PERSONAL

- Attended Memorial High School (TX)
- Named to Port Arthur News 40th Annual Super Team and the 21-5A all-district first team

1 at Las Vegas Raiders, Sep 26, 2021

- Also a member of the school's track and field team
- Son of Stephanie and Fli Roberts

REGULAR SEASON COMPARISON: DEFENSIVE - INDIANAPOLIS COLTS

				1	ACKLES									MISC	
DATE	OPP	W/L	GP/GS	TOT	SOLO	ASST	SACK	YDS.	INT	TFL	PD	QBH	TD	FF	FR
10/4/18	NE vs. IND	W	S	6	3	3	0.0	0.0	0	0	0	0	0	0	0
10/3/21	MIA vs. IND	L	S	6	5	1	0.0	0.0	0	0	0	0	0	0	0
TOTALS		1/1	2/2	12	8	4	0.0	0.0	0	0	0	0	0	0	0

			E	LANC	ON I	ROBE	RTS'	NFL F	REGUL	AR SE	ASON	DEFI	ENSIV	E STA	TIS	TICS										
								CKLES				l I	NTER	CEPTI	ONS			0. F	UMB			S	T		N	IISC
DATE	TEAM	GP	GS	TK	S	Α	TFL	YDS	SK	YDS	QBH	NO	YDS	LG	TD	PD	FF	FR	TD	YDS	TK	S	A F	F F	R :	SA
2016	Patriots	13	5	44	25	19	2	5	0.0	0.0	3	0	0	0	0	0	1	0	0	0	1	0	1	0	0 1	0 0
2017	Patriots	15	14	67	45	22	4	16	2.0	13.0	3	0	0	0	0	1	0	1	0	0	0	0	0	0	0 1	0 0
2018	Patriots	16	11	63	30	33	6	18	1.0	7.0	2	0	0	0	0	4	0	0	0	0	2	1	1	0	0 1	0 0
2019	Patriots	16	3	28	18	10	1	11	1.0	11.0	3	0	0	0	0	1	0	0	0	ol	1	0	1	0	0 1	0 0
2020	Dolphins	12	10	61	33	28	8	20	1.5	11.5	4	0	0	0	0	0	1	1	0	0	0	0	0	0	0 1	0 0
2021	Dolphins	17	15	83	42	41	6	14	1.0	7.0	2	1	85	85t	1	4	2	0	0	ol	0	0	0	0	0 1	0 0
2022	Dolphins	17	17	104	65	39	10	55	4.5	43.0	6	ol	0	0	0	0	0	0	0	ol	3	3	0	ol	0 1	ol d
2023	Steelers	13	12	86	54	32	10	31	2.5	19.5	5	0	0	0	0	2	0	0	0	0	0	0	0	0	0 1	0 0
NFL TO	TALS	119	87	536	312	224	47	170	13.5	112.0	28	1	85	85T	1	12	4	2	0	0	7	4	3	0	0	0 0

				EL/	AND	ON I	ROBEI	RTS' N	FL P	OSTSI	ASON	DEF	ENSIV	E SI	ATIS	TICS											
							TA	CKLES				II.	ITERC	EPTI	ONS			0. F	UMB				ST			MI	SC
DATE	TEAM	GP	GS	TK	S	Α	TFL	YDS	SK	YDS	QBH	NO	YDS	LG	TD	PD	FF	FR	TD	YDS	TK	S	Α	FF	FR	S	Α
2016	Patriots	3	2	7	5	2	0	0	0.0	0.0	0	0	0	0	0	0	0	0	0	0	0	0	0	0	0	0	0
2017	Patriots	3	3	15	7	8	0	0	0.0	0.0	0	0	0	0	0	0	0	0	0	0	0	0	0	0	0	0	0
2018	Patriots	3	1	7	6	1	1	2	0.0	0.0	o	0	0	0	0	0	0	0	0	0	0	0	0	0	0	0	0
2019	Patriots	1	1	2	1	1	0	0	0.0	0.0	0	0	0	0	0	0	0	0	0	0	0	0	0	0	0	0	0
2022	Dolphins	1	1	3	2	1	0	0	0.0	0.0	2	0	0	0	0	0	0	0	0	0	0	0	0	0	0	0	0
NFL TO	TALS	11	8	34	21	13	1	2	0.0	0.0	2	0	0	0	0	0	0	0	0	0	0	0	0	0	0	0	0

SINGLE-GAME HIGHS: DEFENSIVE

Total Tackles	15 at Cleveland Browns, Nov 19, 2023	Fumble Recoveries	1 vs. New England Patriots, Dec 20, 2020
	11 vs. New York Jets, Dec 24, 2016		1 vs. Carolina Panthers, Oct 01, 2017
Solo Tackles	11 at Cleveland Browns, Nov 19, 2023	Tackles For Loss	2 at Cleveland Browns, Nov 19, 2023
	7 vs. Houston Texans, Nov 27, 2022		2 vs. San Francisco 49ers, Sep 10, 2023
	1 more at 7.		4 more at 2.
Sacks	2.0 vs. Miami Dolphins, Nov 26, 2017	Interceptions	1 at Las Vegas Raiders, Sep 26, 2021
	1.5 vs. Jacksonville Jaguars, Oct 29, 2023	Interception Return Yards	85 at Las Vegas Raiders, Sep 26, 2021
	1 more at 1.5.	Special Teams Tackles	2 vs. Houston Texans, Sep 09, 2018
Passes Defensed	1 vs. New England Patriots, Dec 07, 2023		1 at New England Patriots, Jan 01, 2023
	1 vs. Green Bay Packers, Nov 12, 2023		4 more at 1.
	10 more at 1.		
Forced Fumbles	1 at Buffalo Bills, Oct 31, 2021		

	2 more at 1.		
	SINGLE-GAME I	HIGHS - POSTSEASON: DEFENS	SIVE
Total Tackles	7 vs. Jacksonville Jaguars, Jan 21, 2018 6 vs. Philadelphia Eagles, Feb 04, 2018 3 at Kansas City Chiefs, Jan 20, 2019 3 vs. Los Angeles Chargers, Jan 13, 2019 3 vs. Houston Texans, Jan 14, 2017	Tackles For Loss	1 at Kansas City Chiefs, Jan 20, 2019
Solo Tackles	3 at Kansas City Chiefs, Jan 20, 2019 3 vs. Jacksonville Jaguars, Jan 21, 2018 2 vs. Los Angeles Chargers, Jan 13, 2019 2 vs. Philadelphia Eagles, Feb 04, 2018 3 more at 2.		

2023 GAME-BY-GAME REGULAR-SEASON STATISTICS (STEELERS)

						TA	CKLES	3			II.	ITERC	EPTI	ONS			0. F	UMB				ST			MIS	C		
DATE	OPPONENT	P/S	TK	S	Α	SK	YDS	TFL	YDS	QBH	NO	YDS	LG	TD	PD	FF	FR	TD	YDS	TK	S	Α	FF	FR	S	Α	W/L	SCORE
09/10	49ers	S	8	6	2	0.0	0.0	2	2	0	0	0	0	0	0	0	0	0	0	0	0	0	0	0	0	0	L	7-30
09/18	Browns	S	2	2	0	0.0	0.0	0	0	0	0	0	0	0	0	0	0	0	0	0	0	0	0	0	0	0	W	26-22
09/24	at Raiders	S	3	- 1	2	0.0	0.0	0	0	0	0	0	0	0	0	0	0	0	0	0	0	0	0	0	0	0	W	23-18
10/01	at Texans	S	10	5	5	0.0	0.0	- 1	0	2	0	0	0	0	0	0	0	0	0	0	0	0	0	0	0	0	L	6-30
10/08	Ravens	S	8	5	3	0.0	0.0	0	0	0	0	0	0	0	0	0	0	0	0	0	0	0	0	0	0	0	W	17-10
10/22	at Rams	P	3	3	0	0.0	0.0	0	0	0	0	0	0	0	0	0	0	0	0	0	0	0	0	0	0	0	W	24-17
10/29	Jaguars	S	5	4	1	1.5	9.5	- 1	6	2	0	0	0	0	0	0	0	0	0	0	0	0	0	0	0	0	L	10-20
11/02	Titans	S	9	4	5	0.0	0.0	- 1	1	0	0	0	0	0	0	0	0	0	0	0	0	0	0	0	0	0	W	20-16
11/12	Packers	S	8	6	2	0.0	0.0	- 1	2	0	0	0	0	0	1	0	0	0	0	0	0	0	0	0	0	0	W	23-19
11/19	at Browns	S	15	11	4	0.0	0.0	2	4	0	0	0	0	0	0	0	0	0	0	0	0	0	0	0	0	0	L	10-13
11/26	at Bengals	S	6	4	2	0.0	0.0	- 1	6	0	0	0	0	0	0	0	0	0	0	0	0	0	0	0	0	0	W	16-10
12/03	Cardinals	S	3	- 1	2	0.0	0.0	0	0	0	0	0	0	0	0	0	0	0	0	0	0	0	0	0	0	0	L	10-24
12/07	Patriots	S	6	2	4	1.0	10.0	1	10	1	0	0	0	0	1	0	0	0	0	0	0	0	0	0	0	0	L	18-21
2023 TO	TALS	13-12	86	54	32	2.5	19.5	10	31	5	0	0	0	0	2	0	0	0	0	0	0	0	0	0	0	0	7-6	

2022 GAME-BY-GAME REGULAR-SEASON STATISTICS (DOLPHINS)

						TA	CKLES				- II	ITERCI	EPTI	ONS			0. Fl	JMB				ST			MIS	C		
DATE	OPPONENT	P/S	TK	S	Α	SK	YDS	TFL	YDS	QBH	NO	YDS	LG	TD	PD	FF	FR	TD	YDS	TK	S	Α	FF	FR	S	Α	W/L	SCORE
09/11	Patriots	S	5	3	2	0.0	0.0	0	0	0	0	0	0	0	0	0	0	0	0	0	0	0	0	0	0	0	W	20-7
09/18	at Ravens	S	4	2	2	0.0	0.0	1	0	0	0	0	0	0	0	0	0	0	0	0	0	0	0	0	0	0	W	42-38
09/25	Bills	S	7	3	4	0.0	0.0	1	0	0	0	0	0	0	0	0	0	0	0	0	0	0	0	0	0	0	W	21-19
09/29	at Bengals	S	4	1	3	0.0	0.0	0	0	0	0	0	0	0	0	0	0	0	0	0	0	0	0	0	0	0	L	15-27
10/09	at Jets	S	7	4	3	0.0	0.0	1	2	0	0	0	0	0	0	0	0	0	0	0	0	0	0	0	0	0	L	17-40
10/16	Vikings	S	7	3	4	1.5	10.0	1	8	2	0	0	0	0	0	0	0	0	0	0	0	0	0	0	0	0	L	16-24
10/23	Steelers	S	3	2	1	0.0	0.0	0	0	0	0	0	0	0	0	0	0	0	0	0	0	0	0	0	0	0	W	16-10
10/30	at Lions	S	8	4	4	0.0	0.0	0	0	0	0	0	0	0	0	0	0	0	0	0	0	0	0	0	0	0	W	31-27
11/06	at Bears	S	10	5	5	0.0	0.0	0	0	0	0	0	0	0	0	0	0	0	0	0	0	0	0	0	0	0	W	35-32
11/13	Browns	S	7	6	1	0.0	0.0	0	0	1	0	0	0	0	0	0	0	0	0	0	0	0	0	0	0	0	W	39-17
11/27	Texans	S	8	7	1	1.0	8.0	1	8	1	0	0	0	0	0	0	0	0	0	1	1	0	0	0	0	0	W	30-15
12/04	at 49ers	S	4	2	2	0.0	0.0	1	4	0	0	0	0	0	0	0	0	0	0	0	0	0	0	0	0	0	L	17-33
12/11	at Chargers	S	6	6	0	0.0	0.0	0	0	0	0	0	0	0	0	0	0	0	0	0	0	0	0	0	0	0	L	17-23
12/17	at Bills	S	4	4	0	0.0	0.0	1	3	0	0	0	0	0	0	0	0	0	0	1	1	0	0	0	0	0	L	29-32
12/25	Packers	S	7	4	3	1.0	13.0	1	13	1	0	0	0	0	0	0	0	0	0	0	0	0	0	0	0	0	L	20-26
01/01	at Patriots	S	9	6	3	1.0	12.0	1	12	1	0	0	0	0	0	0	0	0	0	1	1	0	0	0	0	0	L	21-23
01/08	Jets	S	4	3	1	0.0	0.0	1	5	0	0	0	0	0	0	0	0	0	0	0	0	0	0	0	0	0	W	11-6
2022 TO	TALS	17-17	104	65	39	4.5	43.0	10	55	6	0	0	0	0	0	0	0	0	0	3	3	0	0	0	0	0	9-8	

2021 GAME-BY-GAME REGULAR-SEASON STATISTICS (DOLPHINS)

						TA	CKLES	3			- II	ITERC	EPTIC	ONS			0. FI	ЈМВ				ŧΤ			MIS	C		
DATE	OPPONENT	P/S	TK	S	Α	SK	YDS	TFL	YDS	QBH	NO	YDS	LG	TD	PD	FF	FR	TD	YDS	TK	S	Α	FF	FR	S	Α	W/L	SCORE
09/12	at Patriots	S	2	2	0	0.0	0.0	0	0	1	0	0	0	0	1	0	0	0	0	0	0	0	0	0	0	0	W	17-16
09/19	Bills	P	3	0	3	0.0	0.0	0	0	0	0	0	0	0	0	0	0	0	0	0	0	0	0	0	0	0	L	0-35
09/26	at Raiders	S	6	3	3	0.0	0.0	0	0	0	1	85	85	1	1	1	0	0	0	0	0	0	0	0	0	0	L	28-31+
10/03	Colts	S	6	5	1	0.0	0.0	0	0	0	0	0	0	0	0	0	0	0	0	0	0	0	0	0	0	0	L	17-27
10/10	at Buccaneers	S	3	2	1	0.0	0.0	1	1	0	0	0	0	0	1	0	0	0	0	0	0	0	0	0	0	0	L	17-45
10/17	at Jaguars	P	4	2	2	0.0	0.0	0	0	0	0	0	0	0	0	0	0	0	0	0	0	0	0	0	0	0	L	20-23
10/24	Falcons	S	7	5	2	0.0	0.0	1	0	0	0	0	0	0	0	0	0	0	0	0	0	0	0	0	0	0	L	28-30
10/31	at Bills	S	4	2	2	0.0	0.0	0	0	0	0	0	0	0	0	1	0	0	0	0	0	0	0	0	0	0	L	11-26
11/07	Texans	S	7	3	4	0.0	0.0	0	0	0	0	0	0	0	0	0	0	0	0	0	0	0	0	0	0	0	W	17-9
11/11	Ravens	S	6	2	4	1.0	7.0	1	7	1	0	0	0	0	0	0	0	0	0	0	0	0	0	0	0	0	W	22-10
11/21	at Jets	S	5	3	2	0.0	0.0	0	0	0	0	0	0	0	0	0	0	0	0	0	0	0	0	0	0	0	W	24-17
11/28	Panthers	S	3	2	1	0.0	0.0	1	1	0	0	0	0	0	0	0	0	0	0	0	0	0	0	0	0	0	W	33-10
12/05	Giants	S	2	2	0	0.0	0.0	1	5	0	0	0	0	0	1	0	0	0	0	0	0	0	0	0	0	0	W	20-9
12/19	Jets	S	6	1	5	0.0	0.0	0	0	0	0	0	0	0	0	0	0	0	0	0	0	0	0	0	0	0	W	31-24
12/27	at Saints	S	7	3	4	0.0	0.0	0	0	0	0	0	0	0	0	0	0	0	0	0	0	0	0	0	0	0	W	20-3
01/02	at Titans	S	7	3	4	0.0	0.0	1	0	0	0	0	0	0	0	0	0	0	0	0	0	0	0	0	0	0	L	3-34
01/09	Patriots	S	5	2	3	0.0	0.0	0	0	0	0	0	0	0	0	0	0	0	0	0	0	0	0	0	0	0	W	33-24
2021 TO	TALS	17-15	83	42	41	1.0	7.0	6	14	2	1	85	85T	1	4	2	0	0	0	0	0	0	0	0	0	0	9-8	
+ - Overtin	ne																											

2020 GAME-BY-GAME REGULAR-SEASON STATISTICS (DOLPHINS)

						T#	CKLE	S			- II	ITERC	EPTI	ONS			0. F	UMB				ST			MIS	C		
DATE	OPPONENT	P/S	TK	S	Α	SK	YDS	TFL	YDS	QBH	NO	YDS	LG	TD	PD	FF	FR	TD	YDS	TK	S	Α	FF	FR	S	Α	W/L	SCORE
09/13	at Patriots	S	4	3	1	0.0	0.0	1	1	0	0	0	0	0	0	0	0	0	0	0	0	0	0	0	0	0	L	11-21
09/20	Bills											ON IN	ACTI	VE L	IST												L	28-31
09/24	at Jaguars	S	7	3	4	0.0	0.0	0	0	1	0	0	0	0	0	0	0	0	0	0	0	0	0	0	0	0	W	31-13
10/04	Seahawks	S	8	5	3	0.0	0.0	1	1	0	0	0	0	0	0	1	0	0	0	0	0	0	0	0	0	0	L	23-31
10/11	at 49ers	S	1	1	0	1.0	8.0	1	8	1	0	0	0	0	0	0	0	0	0	0	0	0	0	0	0	0	W	43-17
11/01	Rams	P	5	4	1	0.0	0.0	2	5	0	0	0	0	0	0	0	0	0	0	0	0	0	0	0	0	0	W	28-17
11/08	at Cardinals	S	5	3	2	0.0	0.0	0	0	0	0	0	0	0	0	0	0	0	0	0	0	0	0	0	0	0	W	34-31
11/15	Chargers	S	7	1	6	0.0	0.0	0	0	0	0	0	0	0	0	0	0	0	0	0	0	0	0	0	0	0	W	29-21
11/22	at Broncos	S	5	3	2	0.0	0.0	1	2	0	0	0	0	0	0	0	0	0	0	0	0	0	0	0	0	0	L	13-20
11/29	at Jets	S	5	1	4	0.5	3.5	1	1	1	0	0	0	0	0	0	0	0	0	0	0	0	0	0	0	0	W	20-3
12/06	Bengals	S	1	1	0	0.0	0.0	0	0	0	0	0	0	0	0	0	0	0	0	0	0	0	0	0	0	0	W	19-7
12/13	Chiefs		l									ON IN	ACTI	VE L	IST											- 1	L	27-33
12/20	Patriots	S	9	5	4	0.0	0.0	0	0	0	0	0	0	0	0	0	1	0	0	0	0	0	0	0	0	0	W	22-12
12/26	at Raiders	P	1	1	0	0.0	0.0	0	0	0	0	0	0	0	0	0	0	0	0	0	0	0	0	0	0	0	W	26-25
01/03	at Bills											DID	NOT	PLA	Ϋ́											- 1	L	26-56
2020 TO	PIATO	12-10	58	31	27	15	11 5	7	18	3	Λ	n	n	Λ	n	1	1	Λ	n	Λ	n	n	Λ	n	Λ	n	9-6	

2019 GAME-BY-GAME REGULAR-SEASON STATISTICS (PATRIOTS)

					_														,									
						TA	CKLES	3			IN	TERC	EPTI	ONS		-	0. FI	UMB				ST			MIS	C		
DATE	OPPONENT	P/S	TK	S	Α	SK	YDS	TFL	YDS	QBH	NO	YDS	LG	TD	PD	FF	FR	TD	YDS	TK	S	Α	FF	FR	S	Α	W/L	SCORE
09/08	Steelers	Р	0	0	0	0.0	0.0	0	0	0	0	0	0	0	0	0	0	0	0	0	0	0	0	0	0	0	W	33-3
09/15	at Dolphins	S	5	3	2	0.0	0.0	0	0	0	0	0	0	0	0	0	0	0	0	0	0	0	0	0	0	0	W	43-0
09/22	Jets	P	4	2	2	0.0	0.0	0	0	0	0	0	0	0	0	0	0	0	0	0	0	0	0	0	0	0	W	30-14
09/29	at Bills	P	1	0	1	0.0	0.0	0	0	0	0	0	0	0	0	0	0	0	0	0	0	0	0	0	0	0	W	16-10
10/06	at Redskins	S	3	2	1	0.0	0.0	0	0	0	0	0	0	0	1	0	0	0	0	0	0	0	0	0	0	0	W	33-7
10/10	Giants	P	0	0	0	0.0	0.0	0	0	0	0	0	0	0	0	0	0	0	0	0	0	0	0	0	0	0	W	35-14
10/21	at Jets	S	1	1	0	0.0	0.0	0	0	0	0	0	0	0	0	0	0	0	0	1	0	1	0	0	0	0	W	33-0
10/27	Browns	P	1	1	0	0.0	0.0	0	0	0	0	0	0	0	0	0	0	0	0	0	0	0	0	0	0	0	W	27-13
11/03	at Ravens	P	4	2	2	0.0	0.0	0	0	0	0	0	0	0	0	0	0	0	0	0	0	0	0	0	0	0	L	20-37
11/17	at Eagles	P	1	1	0	1.0	11.0	1	11	1	0	0	0	0	0	0	0	0	0	0	0	0	0	0	0	0	W	17-10
11/24	Cowboys	P	3	2	1	0.0	0.0	0	0	2	0	0	0	0	0	0	0	0	0	0	0	0	0	0	0	0	W	13-9
12/01	at Texans	P	1	1	0	0.0	0.0	0	0	0	0	0	0	0	0	0	0	0	0	0	0	0	0	0	0	0	L	22-28
12/08	Chiefs	P	0	0	0	0.0	0.0	0	0	0	0	0	0	0	0	0	0	0	0	0	0	0	0	0	0	0	L	16-23
12/15	at Bengals	P	3	2	1	0.0	0.0	0	0	0	0	0	0	0	0	0	0	0	0	0	0	0	0	0	0	0	W	34-13
12/21	Bills	P	0	0	0	0.0	0.0	0	0	0	0	0	0	0	0	0	0	0	0	0	0	0	0	0	0	0	W	24-17
12/29	Dolphins	P	1	1	0	0.0	0.0	0	0	0	0	0	0	0	0	0	0	0	0	0	0	0	0	0	0	0	L	24-27
2019 TO	OTALS	16-3	28	18	10	1.0	11.0	1	11	3	0	0	0	0	1	0	0	0	0	1	0	1	0	0	0	0	12-4	

2018 GAME-BY-GAME REGULAR-SEASON STATISTICS (PATRIOTS)

																	•		•									
						TA	CKLE	S			IN	TERC	EPTI	ONS			0. F	UMB				SΤ			MIS	C		
DATE	OPPONENT	P/S	TK	S	Α	SK	YDS	TFL	YDS	QBH	NO	YDS	LG	TD	PD	FF	FR	TD	YDS	TK	S	Α	FF	FR	S	Α	W/L	SCORE
09/09	Texans	Р	3	0	3	0.0	0.0	0	0	0	0	0	0	0	0	0	0	0	0	2	1	1	0	0	0	0	W	27-20
09/16	at Jaguars	S	1	1	0	0.0	0.0	0	0	0	0	0	0	0	0	0	0	0	0	0	0	0	0	0	0	0	L	20-31
09/23	at Lions	S	7	4	3	0.0	0.0	2	7	0	0	0	0	0	0	0	0	0	0	0	0	0	0	0	0	0	L	10-26
09/30	Dolphins	S	3	1	2	0.0	0.0	- 1	1	0	0	0	0	0	1	0	0	0	0	0	0	0	0	0	0	0	W	38-7
10/04	Colts	S	6	3	3	0.0	0.0	0	0	0	0	0	0	0	0	0	0	0	0	0	0	0	0	0	0	0	W	38-24
10/14	Chiefs	S	7	2	5	0.0	0.0	0	0	0	0	0	0	0	1	0	0	0	0	0	0	0	0	0	0	0	W	43-40
10/21	at Bears	S	2	1	1	0.0	0.0	0	0	1	0	0	0	0	1	0	0	0	0	0	0	0	0	0	0	0	W	38-31
10/29	at Bills	S	6	4	2	0.0	0.0	0	0	0	0	0	0	0	1	0	0	0	0	0	0	0	0	0	0	0	W	25-6
11/04	Packers	P	0	0	0	0.0	0.0	0	0	0	0	0	0	0	0	0	0	0	0	0	0	0	0	0	0	0	W	31-17
11/11	at Titans	P	6	4	2	1.0	7.0	2	9	1	0	0	0	0	0	0	0	0	0	0	0	0	0	0	0	0	L	10-34
11/25	at Jets	S	5	3	2	0.0	0.0	- 1	1	0	0	0	0	0	0	0	0	0	0	0	0	0	0	0	0	0	W	27-13
12/02	Vikings	S	5	2	3	0.0	0.0	0	0	0	0	0	0	0	0	0	0	0	0	0	0	0	0	0	0	0	W	24-10
12/09	at Dolphins	S	2	1	1	0.0	0.0	0	0	0	0	0	0	0	0	0	0	0	0	0	0	0	0	0	0	0	L	33-34
12/16	at Steelers	P	1	1	0	0.0	0.0	0	0	0	0	0	0	0	0	0	0	0	0	0	0	0	0	0	0	0	L	10-17
12/23	Bills	S	3	2	1	0.0	0.0	0	0	0	0	0	0	0	0	0	0	0	0	0	0	0	0	0	0	0	W	24-12
12/30	Jets	Р	6	1	5	0.0	0.0	0	0	0	0	0	0	0	0	0	0	0	0	0	0	0	0	0	0	0	W	38-3
2018 TO	TALS	16-11	63	30	33	1.0	7.0	6	18	2	0	0	0	0	4	0	0	0	0	2	1	1	0	0	0	0	11-5	

2017 GAME-BY-GAME REGULAR-SEASON STATISTICS (PATRIOTS)

						TA	CKLE	S			IN	ITERC	EPTI	ONS			0. FI	JMB				ST.			MIS	C		
DATE	OPPONENT	P/S	TK	S	Α	SK	YDS	TFL	YDS	QBH	NO	YDS	LG	TD	PD	FF	FR	TD	YDS	TK	S	Α	FF	FR	S	Α	W/L	SCORE
09/07	Chiefs	Р	0	0	0	0.0	0.0	0	0	0	0	0	0	0	0	0	0	0	0	0	0	0	0	0	0	0	L	27-42
09/17	at Saints	S	8	7	1	0.0	0.0	0	0	0	0	0	0	0	0	0	0	0	0	0	0	0	0	0	0	0	W	36-20
09/24	Texans	S	9	6	3	0.0	0.0	0	0	0	0	0	0	0	0	0	0	0	0	0	0	0	0	0	0	0	W	36-33
10/01	Panthers	S	5	4	1	0.0	0.0	0	0	0	0	0	0	0	0	0	1	0	0	0	0	0	0	0	0	0	L	30-33
10/05	at Buccaneers	S	3	3	0	0.0	0.0	0	0	1	0	0	0	0	0	0	0	0	0	0	0	0	0	0	0	0	W	19-14
10/15	at Jets	S	0	0	0	0.0	0.0	0	0	0	0	0	0	0	0	0	0	0	0	0	0	0	0	0	0	0	W	24-17
10/22	Falcons											ON IN	ACTI	VE LI	ST												W	23-7
10/29	Chargers	S	6	5	1	0.0	0.0	1	2	0	0	0	0	0	0	0	0	0	0	0	0	0	0	0	0	0	W	21-13
11/12	at Broncos	S	4	1	3	0.0	0.0	0	0	0	0	0	0	0	0	0	0	0	0	0	0	0	0	0	0	0	W	41-16
11/19	at Raiders	S	4	3	1	0.0	0.0	0	0	0	0	0	0	0	1	0	0	0	0	0	0	0	0	0	0	0	W	33-8
11/26	Dolphins	S	4	3	1	2.0	13.0	2	13	2	0	0	0	0	0	0	0	0	0	0	0	0	0	0	0	0	W	35-17
12/03	at Bills	S	3	3	0	0.0	0.0	0	0	0	0	0	0	0	0	0	0	0	0	0	0	0	0	0	0	0	W	23-3
12/11	at Dolphins	S	7	5	2	0.0	0.0	1	1	0	0	0	0	0	0	0	0	0	0	0	0	0	0	0	0	0	L	20-27
12/17	at Steelers	S	6	2	4	0.0	0.0	0	0	0	0	0	0	0	0	0	0	0	0	0	0	0	0	0	0	0	W	27-24
12/24	Bills	S	6	2	4	0.0	0.0	0	0	0	0	0	0	0	0	0	0	0	0	0	0	0	0	0	0	0	W	37-16
12/31	Jets	S	2	1	1	0.0	0.0	0	0	0	0	0	0	0	0	0	0	0	0	0	0	0	0	0	0	0	W	26-6
2017 TO	TALS	15-14	67	45	22	2.0	13.0	4	16	3	0	0	0	0	1	0	1	0	0	0	0	0	0	0	0	0	13-3	

2016 GAME-BY-GAME REGULAR-SEASON STATISTICS (PATRIOTS)

						TA	CKLES	5			IN	TERC	EPTI	ONS			0. FI	UMB				ST			MIS	C		
DATE	OPPONENT	P/S	TK	S	Α	SK	YDS	TFL	YDS	QBH	NO	YDS	LG	TD	PD	FF	FR	TD	YDS	TK	S	Α	FF	FR	S	Α	W/L	SCORE
09/11	at Cardinals											IN	IACT	IVE													W	23-21
09/18	Dolphins	P	1	0	1	0.0	0.0	0	0	1	0	0	0	0	0	0	0	0	0	0	0	0	0	0	0	0	W	31-24
09/22	Texans											IN.	IACT	IVE													W	27-0
10/02	Bills											IN.	IACT	IVE													L	0-16
10/09	at Browns	P	7	6	1	0.0	0.0	1	2	0	0	0	0	0	0	0	0	0	0	0	0	0	0	0	0	0	W	33-13
10/16	Bengals	S	6	1	5	0.0	0.0	0	0	0	0	0	0	0	0	0	0	0	0	0	0	0	0	0	0	0	W	35-17
10/23	at Steelers	P	1	1	0	0.0	0.0	0	0	0	0	0	0	0	0	0	0	0	0	0	0	0	0	0	0	0	W	27-16
10/30	at Bills	S	5	4	1	0.0	0.0	0	0	0	0	0	0	0	0	0	0	0	0	0	0	0	0	0	0	0	W	41-25
11/13	Seahawks	S	4	1	3	0.0	0.0	0	0	1	0	0	0	0	0	0	0	0	0	0	0	0	0	0	0	0	L	24-31
11/20	at 49ers	P	1	0	1	0.0	0.0	0	0	0	0	0	0	0	0	0	0	0	0	0	0	0	0	0	0	0	W	30-17
11/27	at Jets	P	1	1	0	0.0	0.0	1	3	0	0	0	0	0	0	0	0	0	0	0	0	0	0	0	0	0	W	22-17
12/04	Rams	P	0	0	0	0.0	0.0	0	0	0	0	0	0	0	0	0	0	0	0	1	0	1	0	0	0	0	W	26-10
12/12	Ravens	P	0	0	0	0.0	0.0	0	0	0	0	0	0	0	0	0	0	0	0	0	0	0	0	0	0	0	W	30-23
12/18	at Broncos	S	0	0	0	0.0	0.0	0	0	0	0	0	0	0	0	0	0	0	0	0	•	0	0	0	0	0	W	16-3
12/24	Jets	P	11	5	6	0.0	0.0	0	0	0	0	0	0	0	0	1	0	0	0	-	0	0	0	0	0	0	W	41-3
01/01	at Dolphins	S	7	6	1	0.0	0.0	0	0	1	0	0	0	0	0	0	0	0	0	0	0	0	0	0	0	0	W	35-14
2016 TO	TALS	13-5	44	25	19	0.0	0.0	2	5	3	0	0	0	0	0	1	0	0	0	1	0	1	0	0	0	0	14-2	İ

2022 GAME-BY-GAME POSTSEASON STATISTICS (DOLPHINS)

							ACKL	ES			l II	ITERC	EPT	IONS			0. F	UMB				ST			MIS	C		
DATE	OPPONENT	P/S	TK	S	Α	SK	YDS	TFL	YDS	QBH	NO	YDS	LG	TD	PD	FF	FR	TD	YDS	TK	S	Α	FF	FR	S	Α	W/L	SCORE
01/15	at Bills	S	3	2	1	0.0	0.0	0	0	2	0	0	0	0	0	0	0	0	0	0	0	0	0	0	0	0	L	31-34
2022 TO	PIATO	1-1	3	2	1	0.0	0.0	n	n	2	n	n	Λ	Λ	n	n	Λ	n	n	n	n	n	n	n	n	n	0-1	

2019 GAME-BY-GAME POSTSEASON STATISTICS (PATRIOTS)

						T.	ACKLI	S			l II	NTERC	EPT	IONS			0. F	UMB				ST			MIS	SC		
DATE	OPPONENT	P/S	TK	S	Α	SK	YDS	TFL	YDS	QBH	NO	YDS	LG	TD	PD	FF	FR	TD	YDS	TK	S	Α	FF	FR	S	Α	W/L	SCORE
01/04	Titans	S	2	1	1	0.0	0.0	0	0	0	0	0	0	0	0	0	0	0	0	0	0	0	0	0	0	0	L	13-20
2019 TO	2 IAT	1-1	2	1	1	0.0	0.0	n	n	U	n	n	n	n	n	n	Λ	n	U	n	n	n	n	U	n	n	0-1	

2018 GAME-BY-GAME POSTSEASON STATISTICS (PATRIOTS)

TACKLES											ll ll	ITERC	EPTI	ONS			0. F	UMB				ST			MISC	;		
DATE	OPPONENT	P/S	TK	S	Α	SK	YDS	TFL	YDS	QBH	NO	YDS	LG	TD	PD	FF	FR	TD	YDS	TK	S	Α	FF	FR	S	Α	W/L	SCORE
01/13	Chargers	S	3	2	1	0.0	0.0	0	0	0	0	0	0	0	0	0	0	0	0	0	0	0	0	0	0	0	W	41-28
01/20	at Chiefs	P	3	3	0	0.0	0.0	1	2	0	0	0	0	0	0	0	0	0	0	0	0	0	0	0	0	0	W	37-31+
02/03	at Rams	P	1	1	0	0.0	0.0	0	0	0	0	0	0	0	0	0	0	0	0	0	0	0	0	0	0	0	W	13-3
2018 TO	TALS	3-1	7	6	1	0.0	0.0	1	2	0	0	0	0	0	0	0	0	0	0	0	0	0	0	0	0	0	3-0	

^{+ -} Overtime

2017 GAME-BY-GAME POSTSEASON STATISTICS (PATRIOTS)

						T	ACKLI	ES			l I	ITERC	EPTI	ONS			0. F	UMB				ST			MISC			
DATE	OPPONENT	P/S	TK	S	Α	SK	YDS	TFL	YDS	QBH	NO	YDS	LG	TD	PD	FF	FR	TD	YDS	TK	S	Α	FF	FR	S	Α	W/L	SCORE
01/13	Titans	S	2	2	0	0.0	0.0	0	0	0	0	0	0	0	0	0	0	0	0	0	0	0	0	0	0	0	W	35-14
01/21	Jaguars	S	7	3	4	0.0	0.0	0	0	0	0	0	0	0	0	0	0	0	0	0	0	0	0	0	0	0	W	24-20
02/04	Eagles	S	6	2	4	0.0	0.0	0	0	0	0	0	0	0	0	0	0	0	0	0	0	0	0	0	0	0	L	33-41
2017 TO	TALS	3-3	15	7	8	0.0	0.0	0	0	0	0	0	0	0	0	0	0	0	0	0	0	0	0	0	0	0	2-1	

2016 GAME-BY-GAME POSTSEASON STATISTICS (PATRIOTS)

						T.	ACKLE	S			II.	ITERC	EPT	ONS			0. F	UMB				ST			MISC			
DATE	OPPONENT	P/S	TK	S	Α	SK	YDS	TFL	YDS	QBH	NO	YDS	LG	TD	PD	FF	FR	TD	YDS	TK	S	Α	FF	FR	S	Α	W/L	SCORE
01/14	Texans	S	3	1	2	0.0	0.0	0	0	0	0	0	0	0	0	0	0	0	0	0	0	0	0	0	0	0	W	34-16
01/22	Steelers	S	2	2	0	0.0	0.0	0	0	0	0	0	0	0	0	0	0	0	0	0	0	0	0	0	0	0	W	36-17
02/05	at Falcons	P	2	2	0	0.0	0.0	0	0	0	0	0	0	0	0	0	0	0	0	0	0	0	0	0	0	0	W	34-28+
2016 TC	TALS	3-2	7	5	2	0.0	0.0	0	0	0	0	0	0	0	0	0	0	0	0	0	0	0	0	0	0	0	3-0	

^{+ -} Overtime



93

HEIGHT: 5-11
WEIGHT: 235
BORN: August 14, 1999

COLLEGE: Mississippi

BIRTHPLACE Leesburg, GA HOW ACQUIRED: D7a 22 NFL EXPERIENCE: 2nd year

LINEBACKER
MARK ROBINSON

PRO CAREER

- Has played in four games (two starts)
- ◆ Made NFL debut in Week 6 of 2022 (vs. Tampa Bay)
- → Made NFL starting debut in Week 17 of 2022 (at Baltimore)

2022 (STEELERS)

- ◆ Registered eight tackles (three solo) and one tackle on special teams
- → Had a season-high seven tackles in his first career start in Week 17 at Baltimore

TRANSACTIONS

- ◆ Signed a four-year contract with Pittsburgh on May 13, 2022
- ◆ Drafted by the Steelers in the seventh round (241st overall) of the 2022 NFL Draft

COLLEGE

- ◆ Played in 13 games (nine starts) in his only season at Ole Miss (2021)
- Registered 92 tackles (42 solo), 8.5 tackles for loss, 3.0 sacks and three QB hits
- Ranked second on the Rebels in tackles and third in TFLs
- ◆ Played two seasons as a running back at Southeast Missouri (2018-19)
- Saw action in 25 games and rushed for 909 yards and 11 TDs
- Played one season as a running back at Presbyterian College (2017)
 Saw action in all 11 games and made two starts as a freshman
- ◆ Gained 332 yards and led the team with five rushing TDs on 75 carries
- Named Big South Freshman of the Week after rushing for 86 yards and two TDs against Campbell

PERSONAL

- First-Team all-region selection at Lee County High School
- Son of Sykie Bradwell
- → Full name is Mark Isaiah Robinson
- ♦ Born August 14, 1999

			N	MARI	K RO	BII	NSON	'S NFI	L REC	ULAR	SEAS	ON I	DEFEN	SIVE	STA	TISTI	CS										
							TA	CKLES	3				NTERC	EPT	IONS			0. F	UMB				ST			MIS	SC
DATE	TEAM	GP	GS	TK	S	Α	TFL	YDS	SK	YDS	QBH	NO	YDS	LG	TD	PD	FF	FR	TD	YDS	TK	S	Α	FF	FR	S	Α
2022	Steelers	4	2	8	3	5	0	0	0.0	0.0	0	0	0	0	0	0	0	0	0	0	1	0	1	0	0	0	0
2023	Steelers	13	0	13	9	4	0	0	0.0	0.0	0	0	0	0	0	0	0	0	0	0	5	3	2	0	0	0	0
NFL TO	TALS	17	2	21	12	9	0	0	0.0	0.0	0	0	0	0	0	0	0	0	0	0	6	3	3	0	0	0	0

SINGLE-GAME HIGHS: DEFENSIVE

Total Tackles 7 vs. Arizona Cardinals, Dec 03, 2023 7 at Baltimore Ravens, Jan 01, 2023

Solo Tackles 4 vs. Arizona Cardinals, Dec 03, 2023

2 vs. Green Bay Packers, Nov 12, 2023

...2 more at 2.

Special Teams Tackles 2 at Las Vegas Raiders, Sep 24, 2023 1 vs. Cleveland Browns, Jan 08, 2023

2023 GAME-BY-GAME REGULAR-SEASON STATISTICS (STEELERS)

																	•		•									
						T.	ACKL	ES			l)	ITERC	EPTI	ONS			0. F	UMB				ST			MIS	C		
DATE	OPPONENT	P/S	TK	S	Α	SK	YDS	TFL	YDS	QBH	NO	YDS	LG	TD	PD	FF	FR	TD	YDS	TK	S	Α	FF	FR	S	Α	W/L	SCORE
09/10	49ers	P	0	0	0	0.0	0.0	0	0	0	0	0	0	0	0	0	0	0	0	0	0	0	0	0	0	0	L	7-30
09/18	Browns	P	0	0	0	0.0	0.0	0	0	0	0	0	0	0	0	0	0	0	0	0	0	0	0	0	0	0	W	26-22
09/24	at Raiders	P	2	2	0	0.0	0.0	0	0	0	0	0	0	0	0	0	0	0	0	2	2	0	0	0	0	0	W	23-18
10/01	at Texans	P	0	0	0	0.0	0.0	0	0	0	0	0	0	0	0	0	0	0	0	0	0	0	0	0	0	0	L	6-30
10/08	Ravens	P	0	0	0	0.0	0.0	0	0	0	0	0	0	0	0	0	0	0	0	0	0	0	0	0	0	0	W	17-10
10/22	at Rams	P	0	0	0	0.0	0.0	0	0	0	0	0	0	0	0	0	0	0	0	0	0	0	0	0	0	0	W	24-17
10/29	Jaguars	P	0	0	0	0.0	0.0	0	0	0	0	0	0	0	0	0	0	0	0	0	0	0	0	0	0	0	L	10-20
11/02	Titans	P	0	0	0	0.0	0.0	0	0	0	0	0	0	0	0	0	0	0	0	1	1	0	0	0	0	0	W	20-16
11/12	Packers	P	3	2	1	0.0	0.0	0	0	0	0	0	0	0	0	0	0	0	0	0	0	0	0	0	0	0	W	23-19
11/19	at Browns	P	0	0	0	0.0	0.0	0	0	0	0	0	0	0	0	0	0	0	0	1	0	1	0	0	0	0	L	10-13
11/26	at Bengals	P	0	0	0	0.0	0.0	0	0	0	0	0	0	0	0	0	0	0	0	0	0	0	0	0	0	0	W	16-10
12/03	Cardinals	P	7	4	3	0.0	0.0	0	0	0	0	0	0	0	0	0	0	0	0	1	0	1	0	0	0	0	L	10-24
12/07	Patriots	P	1	1	0	0.0	0.0	0	0	0	0	0	0	0	0	0	0	0	0	0	0	0	0	0	0	0	L	18-21
2023 TO	TALS	13-0	13	9	4	0.0	0.0	0	0	0	0	0	0	0	0	0	0	0	0	5	3	2	0	0	0	0	7-6	

							_ 0/11				- 40		011	.001				10.		-110,									
						T	ACKLE	S				INTE	RCE	PTIC	DNS	Т	(D. Fl	JMB				ST			MIS	C		
DATE	OPPONENT	P/S	TK	S	Α	SK	YDS	TFL	YDS	QBH	NO	IY C	DS	LG	TD P	D	FF	FR	TD	YDS	TK	S	Α	FF	FR	S	Α	W/L	SCORE
09/11	at Bengals											0	N IN	IACT	IVE LI	SŤ												W	23-20+
09/18	Patriots											0	N IN	IACT	IVE LI	ST												L	14-17
09/22	at Browns												- 11	NAC ¹	ΓΙΥΕ													L	17-29
10/02	Jets											0	N IN	IACT	IVE LI	ST												L	20-24
10/09	at Bills											0	N IN	IACT	IVE LI	ST												L	3-38
10/16	Buccaneers	P	0	0	0	0.0	0.0	0	0	0		0	0	0	0	0	0	0	0	0	0	0	0	0	0	0	0	W	20-18
10/23	at Dolphins											0	N IN	IACT	IVE LI	ST												L	10-16
10/30	at Eagles											0	N IN	IACT	IVE LI	ST												L	13-35
11/13	Saints											0	N IN	IACT	IVE LI	ST												W	20-10
11/20	Bengals											0	N IN	IACT	IVE LI	ST												L	30-37
11/28	at Colts										DI	D NO	T PI	LAY (NON-I	NJ	IURY)											W	24-17
12/04	at Falcons											0	N IN	IACT	IVE LI	ST												W	19-16
12/11	Ravens											0	N IN	IACT	IVE LI	SŢ												L	14-16
12/18	at Panthers	P	0	0	0	0.0	0.0	0	0	0	(0	0	0	0	0	0	0	0	0	0	0	0	0	0	0	0	W	24-16
12/24	Raiders												- 11	NAC ¹	ΓΙΥΕ	i												W	13-10
01/01	at Ravens	S	7	2	5	0.0	0.0	0	0	0		0	0	0	0	0	0	0	0	0	0	0	0	0	0	0	0	W	16-13
01/08	Browns	S	1	1	0	0.0	0.0	0	0	0		0	0	0	0	0	0	0	0	0	1	0	1	0	0	0	0	W	28-14
2022 TO	TALS	4-2	8	3	5	0.0	0.0	0	0	0	1	0	0	0	0	0	0	0	0	0	1	0	1	0	0	0	0	9-8	

^{+ -} Overtime



WIDE RECEIVER ALLEN ROBINSON II

HEIGHT: 6-2 WEIGHT: 220 **BORN:** August 24, 1993 COLLEGE: Penn State

BIRTHPLACE Detroit MI HOW ACQUIRED: TR'23 (LAR) NFL EXPERIENCE: 10th year



PRO CAREER

- Has played in 110 career games (105 starts) over nine seasons with Jacksonville (2014-17), Chicago (2018-21) and L.A. Rams (2022)
- Has recorded 528 career receptions for 6,748 yards (12.8 avg.) and 43 TDs; has at least one reception in all 110 career games
- His 110 consecutive games with at least one reception is the third-longest active streak to open an NFL career
- His 110 consecutive games with at least one reception is the sixth-longest active streak in the NFL
- Among active players in the NFL, ranks 15th in the League in receiving yards, 16th in receptions and 16th in TDs
- Ranked third in the NFL among wide receivers with 2,397 receiving yards during the 2019 and 2020 seasons (Stefon Diggs 2,665; DeAndre Hopkins 2,572), recording 1,147 yards in 2019 and 1,250 yards in 2020
- Fifth Bears player ever to post back-to-back 1,000 yard-seasons (2019-20)
- Tied for first in Bears history with five 10+ reception-games (Brandon Marshall and Alshon Jeffery)
- Has registered 100 or more receiving yards in 16 games since he entered the league in 2014
- Has recorded two or more receiving TDs in eight games since he entered the league in 2014, which is tied for the ninth-most over the span
- Registered four multiple TD games in Jacksonville, which are tied for the second-most in franchise history
- His 14 TD receptions in 2015 with Jacksonville set the single-season franchise record
- Captured the 2020 Brian Piccolo Award (veteran) which honors the Bears veteran who best exemplifies Piccolo's courage, loyalty, teamwork, dedication and sense of humor
- Chicago's 2019 Walter Payton Man of the Year nominee
- Recevied Ed Block Courage Award
- PFWA Media Good Guy award in 2019
- Selected to the 2015 Pro Bowl and captured the Ed Block Courage Award in Jacksonville
- Made NFL debut in Week 1 of 2014 (at Philadelphia)
- Made NFL starting debut in Week 3 of 2014 (vs. Indianapolis)

2022 (RAMS)

- Played in and started 10 games
- Registered 33 catches for 339 yards and three TDs before being injured following Week 11
- Reached 500 career receptions for his career in the first quarter of the Week 2 matchup against Atlanta
- Became the 160th member of the 500 catch club in NFL history
- Registered 63 yards on five catches and one TD against the Panthers in Week 6, setting a season-high in receiving yards and breaking a previous high of 53 yards set in Week 2 against the Falcons

2021 (BEARS)

- Started and played in 12 games, recording 410 receiving yards (10.8 avg.) and one TD
- Had two receptions for 24 yards and caught an 11-yard touchdown pass in the first quarter of the Week 2 win over the Bengals
- Logged a season-high 68 receiving yards on four receptions (17.0 avg.) during Monday Night Football at the Steelers in Week 9
- Inactive for Weeks 11-13 due to injury
- Converted on a two-point conversion to put the Bears up 14-0 following Damien Williams 23-yard TD reception with 0:31 to go in the first half Week 18 at Minnesota

2020 (BEARS)

- Led the team with 102 receptions (sixth in the NFL) for 1,250 yards and six TDs
- In Week 16, he reached 100 receptions on the season for the first time in his career; it marked the first 100-catch season by a Bears player since Matt Forte in 2014 (102) and the first by a WR since Brandon Marshall in 2013 (100)
- In Week 14, he eclipsed 1,000 yards on the season, becoming the fifth Bears player ever to post back-to-back 1,000-yard campaigns, joining Curtis Conway (1995-96), Marty Booker (2001-02), Brandon Marshall (2012-13), and Alshon Jeffery (2013-14)
- Joined former WR Brandon Marshall as the only Bears players to surpass season totals of 100 catches and 1,200 receiving yards (Marshall did so twice 2012-13)
- Had 22 receptions of 20+ yards, which was tied for most in Bears history (Marcus Robinson, 22, 1999)
- Finished the regular season with a catch of 20+ yards in 14 straight games, the longest such streak in Bears history Recorded two TDs on eight receptions for 74 yards in Week 12 at Green Bay
- Registered a career-high with 10 catches for 123 yards and a 37-yard TD in the Week 3 win over the Falcons
- Recorded 10 catches for 90 yards in the Week 5 win over the Buccaneers
- Registered another 100-yard performance in Week 4 vs. the Colts, catching seven passes for 101 yards, including one TD late in the fourth quarter; eclipsed 5,000 career receiving yards with a 27-yard grab in the second quarter
- Recorded six catches for 87 yards and a TD in the Week 8 overtime loss to the Saints; became the 17th NFL player in history to hit career totals of at least 400 receptions, 5,000 receiving yards and 35 TDs by their 80th career game

2019 (BEARS)

- Appeared in 16 games (15 starts), recording 98 receptions for 1,147 yards (11.7 avg) and seven TDs (all team highs)
- Recorded three 100-yard receiving games, including a season-high 131 in the Week 12 win over the Giants
- Registered 13 games with at least five catches, including seven games with seven or more
- Went over the 1,000-yard mark in Week 15 at Green Bay, becoming the first Bears receiver to eclipse 1,000 yards since Alshon Jeffery in 2014
- His 1,147 total receiving yards marked the second-highest of his career and he joined Brandon Marshall (2012-13) and Marty Booker (2002) as the only Bears to record 95+ receptions and 1,100 yards in a single season

2018 (BEARS)

- Appeared in 13 games (12 starts), recording 754 yards on 55 receptions (13.7 avg) and four TDs
- Hauled in 10 receptions in Week 2 vs. Seattle, which matched his career-high; added two TDs vs. Detroit
- Caught 10 passes for 143 yards in Wild Card playoff game vs. Philadelphia; the 10 receptions tied Matt Forte for most receptions in a postseason game and 143 receiving yards are most all-time in a postseason game in franchise history (passing Willie Gault - 129)

2017 (JAGUARS)

- Started the opening game, catching one pass for 17 yards before injuring his knee in the first quarter at Houston
- Placed on Injured Reserve in Week 2 for the remainder of the season

2016 (JAGUARS)

- Started all 16 games for the Jaguars, catching 73 passes for 883 yards (12.1 avg) and six TDs
- Recorded two 100+ yard receiving games
- Registered nine catches for 147 yards in Week 16 win vs. Tennessee
- Recorded nine receptions for 107 yards in Week 10 loss to Houston

2015 (JAGUARS)

- Started all 16 games, recording 80 receptions for 1,400 yards (17.5 avg) and 14 TDs
- His 14 TDs set a single-season franchise record and fied for the NFL lead (Doug Baldwin, Brandon Marshall)
- Set career-highs in receptions with 10 at Tennessee (12/6), receiving yards (155, vs. Miami 9/15) and receiving TDs (3, at Tennessee 12/6)
- Caught a career-long 90-yard TD at New Orleans
- Recorded six 100-vard receiving games, including two games with 150+ vards

2014 (JAGUARS)

- Played in 10 games (eight starts) as a rookie, recording 48 receptions for 548 yards (11.4 avg) and two TDs
- Was tied for first among rookies in receptions and fourth in receiving yards at the time of his injury

TRANSACTIONS

- Traded to the Steelers, along with a seventh-round pick (251st overall) from L.A. Rams, for a seventh-round pick (234th overall) in the 2023 NFL
- Signed three-year contract with L.A. Rams on March 17, 2022
- Signed one-year franchise tag with Chicago on March 9, 2021
- Signed three-year contract with Chicago on March 13, 2018
- Signed four-year contract with Jacksonville on June 24, 2014
- Drafted by Jacksonville in the second round (61st overall) of the 2014 NFL Draft

COLLEGE

- Played in 25 games (24 starts) at Penn State
- Finished career with 177 receptions for 2,474 yards (14.0 avg) with 17 TDs
- Ranked second in school history for career receptions
- Two-time Big Ten Conference Receiver of the Year and earned first-team All-Big Ten honors in back-to-back seasons
- Third WR in school history to earn first-team All-American honors
- Led Big Ten in receptions and receiving yards in each of his last two seasons

PERSONAL

- Played football at St. Mary's Prep in Detroit, Michigan
- Led team to Michigan Division III state championship game as a senior
- Recorded 44 receptions for 720 yards as a senior
- Returned two punts for TDs and added two interceptions
- Captain of the varsity basketball team

- 2019 Walter Payton Man of the Year nominee (Chicago Bears)
- Involved in the Chicago community through the team and his "Within Reach Foundation," which aimed to provide educational opportunities and resources to low-income and inner-city Chicago students to help put success within reach
- Launched the foundation's first Reach for a Book Reading Zone in Chicago at the Gantz Boys & Girls Club
- Held fundraising event, which raised more than \$135,000 to support his mission
- Hosted Operation Elf event, during which he visited with 25 kids from Chicago Youth Centers, took them on a shopping spree and gave them each an autographed football
- Routinely purchased six tickets to home games to be donated to local charities
- Robinson's Within Reach Foundation: www.allenrobinson12.org

REGULAR SEASON COMPARISON: RECEIVING - INDIANAPOLIS COLTS

DATE OPP	W/L	GP/GS	REC	YDS.	AVG.	TD	LG	TGTS	YAC
9/21/14 JAX vs. IND	L	S	7	79	11.3	0	21	10	30
10/4/15 JAX @ IND	L	S	4	80	20.0	0	48	12	12
12/13/15 JAX vs. IND	W	S	1	4	4.0	1	4t	4	0
10/2/16 JAX vs. IND	W	S	5	55	11.0	1	17	10	1
1/1/17 JAX @ IND	L	S	5	82	16.4	0	42	12	38
TOTALS	0/1	1/1	7	101	14.4	1	27	10	14

			ALLEN RO	BINSON II	'S NFL REGU	LAR SEASOI	N RUSHING	G/RECEIVI	NG STATIS	TICS			
					REC	EIVING				RU:	SHING		
DATE	TEAM	GP	GS	NO.	YDS.	AVG.	LG	TD	NO.	YDS.	AVG.	LG	TD
2014	Jaguars	10	8	48	548	11.4	54	2	0	0	0.0	0	0
2015	Jaguars	16	16	80	1,400	17.5	90t	14	0	0	0.0	0	0
2016	Jaguars	16	16	73	883	12.1	42	6	0	0	0.0	0	0
2017	Jaguars	1	1	1	17	17.0	17	0	0	0	0.0	0	0
2018	Bears	13	12	55	754	13.7	43	4	1	9	9.0	9	0
2019	Bears	16	15	98	1,147	11.7	49	7	1	2	2.0	2	0
2020	Bears	16	16	102	1,250	12.3	42	6	1	-1	-1.0	-1	0
2021	Bears	12	12	38	410	10.8	39	1	0	0	0.0	0	0
2022	Rams	10	10	33	339	10.3	29	3	0	0	0.0	0	0
2023	Steelers	13	13	27	225	8.3	31	0	0	0	0.0	0	0
NFL TO	TALS	123	119	555	6,973	12.6	90T	43	3	10	3.3	9	0

			ALLEN F	OBINSON	II'S NFL PO	STSEASON I	RUSHING/	RECEIVIN	G STATISTIC	S			
					REC	EIVING				RUS	SHING		
DATE	TEAM	GP	GS	NO.	YDS.	AVG.	LG	TD	NO.	YDS.	AVG.	LG	TD
2017	Jaguars	0	0	0	0	0.0	0	0	0	0	0.0	0	0
2018	Bears	1	1	10	143	14.3	45	1	0	0	0.0	0	0
2020	Bears	1	1	6	55	9.2	21	0	0	0	0.0	0	0
NFL TO	TALS	2	2	16	198	12.4	45	1	0	0	0.0	0	0

			ALLEN RO	BINSON II'S	NFL REGU	LAR SEASO	N RETURN	STATISTICS				
			KICKOFF	RETURNS					PUNT RETU	RNS		
DATE	TEAM	RET.	YDS.	AVG.	LG	TD	NO.	FC	YDS.	AVG.	LG	TD
2014	Jaguars	0	0	0.0	0	0	0	0	0	0.0	0	0
2015	Jaguars	0	0	0.0	0	ol	0	0	0	0.0	0	0
2016	Jaguars	0	0	0.0	0	ol	0	0	0	0.0	0	0
2017	Jaguars	0	0	0.0	0	0	0	0	0	0.0	0	0
2018	Bears	0	0	0.0	0	0	0	0	0	0.0	0	0
2019	Bears	0	0	0.0	0	0	0	0	0	0.0	0	0
2020	Bears	0	0	0.0	0	0	0	0	0	0.0	0	0
2021	Bears	0	0	0.0	0	0	0	0	0	0.0	0	0
2022	Rams	0	0	0.0	0	0	0	0	0	0.0	0	0
2023	Steelers	0	0	0.0	0	0	0	0	0	0.0	0	0
NFL TO	TALS	0	0	0.0	0	0	0	0	0	0.0	0	0

			ALLEN I	ROBINSON II	'S NFL PO	STSEASON	RETURN ST	ATISTICS				
			KICKOFF	RETURNS					PUNT RETUR	RNS		
DATE	TEAM	RET.	YDS.	AVG.	LG	TD	NO.	FC	YDS.	AVG.	LG	TD
2017	Jaguars	0	0	0.0	0	0	0	0	0	0.0	0	0
2018	Bears	0	0	0.0	0	0	0	0	0	0.0	0	0
2020	Bears	0	0	0.0	0	0	0	0	0	0.0	0	0
NFL TO	TALS	0	0	0.0	0	0	0	0	0	0.0	0	0

SINGLE-GAME HIGHS: RUSHING/RECEIVING

Rush Attempts	1 at Detroit Lions, Sep 13, 2020	Longest Receptions	90t at New Orleans Saints, Dec 27, 2015
	1 at Minnesota Vikings, Dec 29, 2019		54 at Washington Redskins, Sep 14, 2014
	1 more at 1.	Receiving TDs	3 at Tennessee Titans, Dec 06, 2015
Rushing Yards	9 at San Francisco 49ers, Dec 23, 2018		2 at Green Bay Packers, Nov 29, 2020
	2 at Minnesota Vikings, Dec 29, 2019		6 more at 2.
Longest Runs	9 at San Francisco 49ers, Dec 23, 2018	All-Purpose Yards	155 vs. Miami Dolphins, Sep 20, 2015
	2 at Minnesota Vikings, Dec 29, 2019		153 at Tennessee Titans, Dec 06, 2015
Receptions	10 at Jacksonville Jaguars, Dec 27, 2020	Most TDs	3 at Tennessee Titans, Dec 06, 2015
	10 vs. Tampa Bay Buccaneers, Oct 08, 2020		2 at Green Bay Packers, Nov 29, 2020
	4 more at 10.		6 more at 2.
Receiving Yards	155 vs. Miami Dolphins, Sep 20, 2015	Miscellaneous Tackles	1 vs. New York Giants, Jan 02, 2022
	153 at Tennessee Titans, Dec 06, 2015		1 at Tampa Bay Buccaneers, Oct 24, 2021
Receiving Average	25.8 vs. Miami Dolphins, Sep 20, 2015		7 more at 1.

	153 at Tennessee Titans, Dec 06, 2015		1 at Tampa Bay Buccaneers, Oct 24, 2021
Receiving Average	25.8 vs. Miami Dolphins, Sep 20, 2015		7 more at 1.
	25.2 at New Orleans Saints, Dec 27, 2015		
	SINGLE-GAME HIG	GHS - POSTSEASON: RECEIV	ING
Receptions	10 vs. Philadelphia Eagles, Jan 06, 2019	Receiving TDs	1 vs. Philadelphia Eagles, Jan 06, 2019
	6 at New Orleans Saints, Jan 10, 2021	All-Purpose Yards	143 vs. Philadelphia Eagles, Jan 06, 2019
Receiving Yards	143 vs. Philadelphia Eagles, Jan 06, 2019		55 at New Orleans Saints, Jan 10, 2021
	55 at New Orleans Saints, Jan 10, 2021	Most TDs	1 vs. Philadelphia Eagles, Jan 06, 2019
Receiving Average	14.3 vs. Philadelphia Eagles, Jan 06, 2019		
	9.2 at New Orleans Saints, Jan 10, 2021		
Longest Receptions	45 vs. Philadelphia Eagles, Jan 06, 2019		
	25 vs. Philadelphia Eagles, Jan 06, 2019		
	22t vs. Philadelphia Eagles, Jan 06, 2019		
	21 at New Orleans Saints, Jan 10, 2021		
	15 at New Orleans Saints Ian 10, 2021		

100-YARD RECEIVING GAMES (16): REGULAR SEASON

			•	•		
DATE	TEAM	NO.	YDS.	AVG.	LG	TD
09/20/15	DOLPHINS	6	155	25.8	52	2
11/08/15	at Jets	6	121	20.2	44	0
11/19/15	TITANS	5	113	22.6	38	0
12/06/15	at Titans	10	153	15.3	44	3
12/27/15	at Saints	6	151	25.2	90t	1
01/03/16	at Texans	5	108	21.6	36	0
11/13/16	TEXANS	9	107	11.9	19	1
12/24/16	TITANS	9	147	16.3	37	0
11/11/18	LIONS	6	133	22.2	36t	2
09/05/19	PACKERS	7	102	14.6	27	0
11/24/19	GIANTS	6	131	21.8	49	1
12/15/19	at Packers	7	125	17.9	34	0
09/27/20	at Falcons	10	123	12.3	37t	1
10/04/20	COLTS	7	101	14.4	27	1
12/13/20	TEXANS	9	123	13.7	35	1
12/27/20	at Jaguars	10	103	10.3	21	0

100-YARD RECEIVING GAMES (1): POSTSEASON

				. ,		
DATE	TEAM	NO.	YDS.	AVG.	LG	TD
01/06/19	EAGLES	10	143	14.3	45	1

2023 GAME-BY-GAME REGULAR-SEASON STATISTICS (STEELERS)

									(
				REC	EIVING				RU:	SHING				
DATE	OPPONENT	P/S	NO.	YDS.	AVG.	LG	TD	NO.	YDS.	AVG.	LG	TD	W/L	SCORE
09/10	49ers	S	5	64	12.8	31	0	0	0	0.0	0	0	L	7-30
09/18	Browns	S	2	12	6.0	7	0	0	0	0.0	0	0	W	26-22
09/24	at Raiders	s	4	24	6.0	8	0	0	0	0.0	0	0	W	23-18
10/01	at Texans	s	1	8	8.0	8	0	0	0	0.0	0	0	L	6-30
10/08	Ravens	S	5	29	5.8	10	0	0	0	0.0	0	0	W	17-10
10/22	at Rams	s	1	7	7.0	7	0	0	0	0.0	0	0	W	24-17
10/29	Jaguars	s	0	0	0.0	0	0	0	0	0.0	0	0	L	10-20
11/02	Titans	s	1	10	10.0	10	0	0	0	0.0	0	0	W	20-16
11/12	Packers	S	0	0	0.0	0	0	0	0	0.0	0	0	W	23-19
11/19	at Browns	s	3	20	6.7	11	0	0	0	0.0	0	0	L	10-13
11/26	at Bengals	S	1	11	11.0	11	0	0	0	0.0	0	0	W	16-10
12/03	Cardinals	s	3	19	6.3	8	0	0	0	0.0	0	0	L	10-24
12/07	Patriots	s	1	21	21.0	21	0	0	0	0.0	0	0	L	18-21
2023 TO	TALS	13-13	27	225	8.3	31	0	0	0	0.0	0	0	7-6	

				REC	EIVING				RUS	HING				
DATE	OPPONENT	P/S	NO.	YDS.	AVG.	LG	TD	NO.	YDS.	AVG.	LG	TD	W/L	SCORE
09/08	Bills	S	1	12	12.0	12	0	0	0	0.0	0	0	L	10-31
09/18	Falcons	S	4	53	13.3	29	1	0	0	0.0	0	0	W	31-27
09/25	at Cardinals	S	2	23	11.5	15	0	0	0	0.0	0	0	W	20-12
10/03	at 49ers	S	2	7	3.5	5	0	0	0	0.0	0	0	L	9-24
10/09	Cowboys	S	3	12	4.0	6	0	0	0	0.0	0	0	L	10-22
10/16	Panthers	S	5	63	12.6	22	1	0	0	0.0	0	0	W	24-10
10/30	49ers	S	5	54	10.8	23	0	0	0	0.0	0	0	L	14-31
11/06	at Buccaneers	S	3	24	8.0	15	0	0	0	0.0	0	0	L	13-16
11/13	Cardinals	S	4	44	11.0	14	0	0	0	0.0	0	0	L	17-27
11/20	at Saints	S	4	47	11.8	17	1	0	0	0.0	0	0	L	20-27
11/27	at Chiefs					01	NINACTIVE	LIST					L	10-26
12/04	Seahawks						DID NOT PI	_AY					L	23-27
12/08	Raiders						DID NOT PI	.AY					W	17-16
12/19	at Packers						DID NOT PI	AY					L	12-24
12/25	Broncos						DID NOT PI	AY					W	51-14
01/01	at Chargers					IN	JURED RES	ERVE					L	10-31
01/08	at Seahawks					IN	JURED RES	ERVE					L	16-19+
2022 TO	TALS	10-10	33	339	10.3	29	3	0	0	0.0	0	0	5-12	

^{+ -} Overtime

2021 GAME-BY-GAME REGULAR-SEASON STATISTICS (BEARS)

			-	.UZI UNIIL	. DI WINIE	neuo Din	OLHOUIT	01/11/01/00	(DEITHO)					
				REC	EIVING				RUS	HING				
DATE	OPPONENT	P/S	NO.	YDS.	AVG.	LG	TD	NO.	YDS.	AVG.	LG	TD	W/L	SCORE
09/12	at Rams	S	6	35	5.8	9	0	0	0	0.0	0	0	L	14-34
09/19	Bengals	S	2	24	12.0	13	1	0	0	0.0	0	0	W	20-17
09/26	at Browns	S	2	27	13.5	18	0	0	0	0.0	0	0	L	6-26
10/03	Lions	S	3	63	21.0	28	0	0	0	0.0	0	0	W	24-14
10/10	at Raiders	S	4	32	8.0	12	0	0	0	0.0	0	0	W	20-9
10/17	Packers	S	4	53	13.3	20	0	0	0	0.0	0	0	L	14-24
10/24	at Buccaneers	S	2	16	8.0	12	0	0	0	0.0	0	0	L	3-38
10/31	49ers	S	3	21	7.0	10	0	0	0	0.0	0	0	L	22-33
11/08	at Steelers	S	4	68	17.0	39	0	0	0	0.0	0	0	L	27-29
11/21	Ravens					10	INACTIVE	LIST					L	13-16
11/25	at Lions					10	INACTIVE	LIST					W	16-14
12/05	Cardinals					10	INACTIVE	LIST					L	22-33
12/12	at Packers	S	2	14	7.0	8	0	0	0	0.0	0	0	L	30-45
12/20	Vikings					RE	SERVE/CO	VID-19					L	9-17
12/26	at Seahawks					RE	SERVE/CO	VID-19					W	25-24
01/02	Giants	S	4	35	8.8	13	0	0	0	0.0	0	0	W	29-3
01/09	at Vikings	S	2	22	11.0	16	0	0	0	0.0	0	0	L	17-31
2021 TO	TALS	12-12	38	410	10.8	39	1	0	0	0.0	0	0	6-11	

2020 GAME-BY-GAME REGULAR-SEASON STATISTICS (BEARS)

				REC	EIVING				RU:	SHING				
DATE	OPPONENT	P/S	NO.	YDS.	AVG.	LG	TD	NO.	YDS.	AVG.	LG	TD	W/L	SCORE
09/13	at Lions	S	5	74	14.8	22	0	1	-1	-1.0	-1	0	W	27-23
09/20	Giants	S	3	33	11.0	17	0	0	0	0.0	0	0	W	17-13
09/27	at Falcons	s	10	123	12.3	37t	1	0	0	0.0	0	0	W	30-26
10/04	Colts	s	7	101	14.4	27	1	0	0	0.0	0	0	L	11-19
10/08	Buccaneers	s	10	90	9.0	24	0	0	0	0.0	0	0	W	20-19
10/18	at Panthers	s	5	53	10.6	23	0	0	0	0.0	0	0	W	23-16
10/26	at Rams	s	4	70	17.5	42	0	0	0	0.0	0	0	L	10-24
11/01	Saints	S	6	87	14.5	28	1	0	0	0.0	0	0	L	23-26+
11/08	at Titans	s	7	81	11.6	27	0	0	0	0.0	0	0	L	17-24
11/16	Vikings	s	6	43	7.2	24	0	0	0	0.0	0	0	L	13-19
11/29	at Packers	S	8	74	9.3	20	2	0	0	0.0	0	0	L	25-41
12/06	Lions	s	6	75	12.5	21	0	0	0	0.0	0	0	L	30-34
12/13	Texans	S	9	123	13.7	35	1	0	0	0.0	0	0	W	36-7
12/20	at Vikings	s	4	83	20.8	35	0	0	0	0.0	0	0	W	33-27
12/27	at Jaguars	s	10	103	10.3	21	0	0	0	0.0	0	0	W	41-17
01/03	Packers	s	2	37	18.5	23	0	0	0	0.0	0	0	L	16-35
2020 TO	TALS	16-16	102	1,250	12.3	42	6	1	-1	-1.0	-1	0	8-8	
+ - Overtin	me													•

				REC	EIVING				RU:	SHING				
DATE	OPPONENT	P/S	NO.	YDS.	AVG.	LG	TD	NO.	YDS.	AVG.	LG	TD	W/L	SCORE
09/05	Packers	Р	7	102	14.6	27	0	0	0	0.0	0	0	L	3-10
09/15	at Broncos	s	4	41	10.3	25	0	0	0	0.0	0	0	W	16-14
09/23	at Redskins	s	6	60	10.0	14	0	0	0	0.0	0	0	W	31-15
09/29	Vikings	s	7	77	11.0	25	0	0	0	0.0	0	0	W	16-6
10/06	at Raiders	S	7	97	13.9	32	2	0	0	0.0	0	0	L	21-24
10/20	Saints	s	10	87	8.7	17	1	0	0	0.0	0	0	L	25-36
10/27	Chargers	s	5	62	12.4	31	0	0	0	0.0	0	0	L	16-17
11/03	at Eagles	s	1	6	6.0	6	0	0	0	0.0	0	0	L	14-22
11/10	Lions	s	6	86	14.3	33	0	0	0	0.0	0	0	W	20-13
11/17	at Rams	s	4	15	3.8	6	0	0	0	0.0	0	0	L	7-17
11/24	Giants	S	6	131	21.8	49	1	0	0	0.0	0	0	W	19-14
11/28	at Lions	s	8	86	10.8	16	1	0	0	0.0	0	0	W	24-20
12/05	Cowboys	S	5	48	9.6	22	2	0	0	0.0	0	0	W	31-24
12/15	at Packers	s	7	125	17.9	34	0	0	0	0.0	0	0	L	13-21
12/22	Chiefs	s	6	53	8.8	17	0	0	0	0.0	0	0	L	3-26
12/29	at Vikings	s	9	71	7.9	18	0	1	2	2.0	2	0	W	21-19
2019 TC	TALS	16-15	98	1,147	11.7	49	7	1	2	2.0	2	0	8-8	

2018 GAME-BY-GAME REGULAR-SEASON STATISTICS (BEARS)

				REC	EIVING				RUS	SHING				
DATE	OPPONENT	P/S	NO.	YDS.	AVG.	LG	TD	NO.	YDS.	AVG.	LG	TD	W/L	SCORE
09/09	at Packers	Р	4	61	15.3	33	0	0	0	0.0	0	0	L	23-24
09/17	Seahawks	S	10	83	8.3	14	0	0	0	0.0	0	0	W	24-17
09/23	at Cardinals	S	3	50	16.7	39	0	0	0	0.0	0	0	W	16-14
09/30	Buccaneers	S	2	23	11.5	14t	1	0	0	0.0	0	0	W	48-10
10/14	at Dolphins	s	5	64	12.8	21	1	0	0	0.0	0	0	L	28-31+
10/21	Patriots	S	1	4	4.0	4	0	0	0	0.0	0	0	L	31-38
10/28	Jets						INACTIV	Έ					W	24-10
11/04	at Bills						INACTIV	Έ					W	41-9
11/11	Lions	s	6	133	22.2	36t	2	0	0	0.0	0	0	W	34-22
11/18	Vikings	s	3	39	13.0	17	0	0	0	0.0	0	0	W	25-20
11/22	at Lions	s	2	37	18.5	29	0	0	0	0.0	0	0	W	23-16
12/02	at Giants	S	5	79	15.8	30	0	0	0	0.0	0	0	L	27-30+
12/09	Rams	s	5	42	8.4	14	0	0	0	0.0	0	0	W	15-6
12/16	Packers	s	3	54	18.0	30	0	0	0	0.0	0	0	W	24-17
12/23	at 49ers	S	6	85	14.2	43	0	1	9	9.0	9	0	W	14-9
12/30	at Vikings					01	N INACTIVI	LIST					W	24-10
2018 TO	TALS	13-12	55	754	13.7	43	4	1	9	9.0	9	0	12-4	
+ - Overtin	ne													

2017 GAME-BY-GAME REGULAR-SEASON STATISTICS (JAGUARS)

				REC	EIVING				RUS	HING				
DATE	OPPONENT	P/S	NO.	YDS.	AVG.	LG	TD	NO.	YDS.	AVG.	LG	TD	W/L	SCORE
09/10	at Texans	S	1	17	17.0	17	0	0	0	0.0	0	0	W	29-7
09/17	Titans					IN	JURED RES	SERVE					L	16-37
09/24	Ravens					IN	JURED RES	SERVE					W	44-7
10/01	at Jets					IN	JURED RES	SERVE					L	20-23+
10/08	at Steelers					IN	JURED RES	SERVE					W	30-9
10/15	Rams					IN	JURED RES	SERVE					L	17-27
10/22	at Colts					IN	JURED RES	SERVE					W	27-0
11/05	Bengals					IN	JURED RES	SERVE					W	23-7
11/12	Chargers					IN	JURED RES	SERVE					W	20-17+
11/19	at Browns					IN	JURED RES	SERVE					W	19-7
11/26	at Cardinals					IN	JURED RES	SERVE					L	24-27
12/03	Colts					IN	JURED RES	SERVE					W	30-10
12/10	Seahawks					IN	JURED RES	SERVE					W	30-24
12/17	Texans					IN	JURED RES	SERVE					W	45-7
12/24	at 49ers	JURED RES	SERVE					L	33-44					
12/31	at Titans					IN	JURED RES	SERVE					L	10-15
2017 TO	TALS	1-1	1	17	17.0	17	0	0	0	0.0	0	0	10-6	
+ - Overtin	ne						,							•

2016 GAME-BY-GAME REGULAR-SEASON STATISTICS (JAGUARS)

				REC	EIVING				RU:	SHING				
DATE	OPPONENT	P/S	NO.	YDS.	AVG.	LG	TD	NO.	YDS.	AVG.	LG	TD	W/L	SCORE
09/11	Packers	S	6	72	12.0	22	0	0	0	0.0	0	0	L	23-27
09/18	at Chargers	S	3	54	18.0	35	0	0	0	0.0	0	0	L	14-38
09/25	Ravens	S	7	57	8.1	14	2	0	0	0.0	0	0	L	17-19
10/02	Colts	S	5	55	11.0	17	1	0	0	0.0	0	0	W	30-27
10/16	at Bears	S	3	49	16.3	18	0	0	0	0.0	0	0	W	17-16
10/23	Raiders	S	2	9	4.5	5	0	0	0	0.0	0	0	L	16-33
10/27	at Titans	S	6	70	11.7	21	0	0	0	0.0	0	0	L	22-36
11/06	at Chiefs	S	7	76	10.9	20	1	0	0	0.0	0	0	L	14-19
11/13	Texans	S	9	107	11.9	19	1	0	0	0.0	0	0	L	21-24
11/20	at Lions	S	3	18	6.0	11	1	0	0	0.0	0	0	L	19-26
11/27	at Bills	S	2	24	12.0	24	0	0	0	0.0	0	0	L	21-28
12/04	Broncos	S	3	31	10.3	21	0	0	0	0.0	0	0	L	10-20
12/11	Vikings	S	1	17	17.0	17	0	0	0	0.0	0	0	L	16-25
12/18	at Texans	S	2	15	7.5	9	0	0	0	0.0	0	0	L	20-21
12/24	Titans	S	9	147	16.3	37	0	0	0	0.0	0	0	W	38-17
01/01	at Colts	S	5	82	16.4	42	0	0	0	0.0	0	0	L	20-24
2016 TC	TALS	16-16	73	883	12.1	42	6	0	0	0.0	0	0	3-13	

2015 GAME-BY-GAME REGULAR-SEASON STATISTICS (JAGUARS)

			REC	EIVING				RU:	SHING				
OPPONENT	P/S	NO.	YDS.	AVG.	LG	TD	NO.	YDS.	AVG.	LG	TD	W/L	SCORE
Panthers	S	1	27	27.0	27	0	0	0	0.0	0	0	L	9-20
Dolphins	s	6	155	25.8	52	2	0	0	0.0	0	0	W	23-20
at Patriots	s	4	68	17.0	37	0	0	0	0.0	0	0	L	17-51
at Colts	s	4	80	20.0	48	0	0	0	0.0	0	0	L	13-16+
at Buccaneers	S	7	72	10.3	21	2	0	0	0.0	0	0	L	31-38
Texans	s	6	86	14.3	25	1	0	0	0.0	0	0	L	20-31
Bills	s	6	98	16.3	23	1	0	0	0.0	0	0	W	34-31
at Jets	S	6	121	20.2	44	0	0	0	0.0	0	0	L	23-28
at Ravens	S	5	51	10.2	16	1	0	0	0.0	0	0	W	22-20
Titans	s	5	113	22.6	38	0	0	0	0.0	0	0	W	19-13
Chargers	S	5	56	11.2	25	1	0	0	0.0	0	0	L	25-31
at Titans	S	10	153	15.3	44	3	0	0	0.0	0	0	L	39-42
Colts	s	1	4	4.0	4t	1	0	0	0.0	0	0	W	51-16
Falcons	S	3	57	19.0	25	1	0	0	0.0	0	0	L	17-23
at Saints	s	6	151	25.2	90t	1	0	0	0.0	0	0	L	27-38
at Texans	s	5	108	21.6	36	0	0	0	0.0	0	0	L	6-30
TALS	16-16	80	1,400	17.5	90T	14	0	0	0.0	0	0	5-11	
	Panthers Dolphins at Patriots at Rotts at Colts at Buccaneers Texans Bills at Jets at Ravens Titans Chargers at Titans Colts Falcons at Saints at Texans	Panthers	Panthers S 1 Dolphins S 6 at Patriots S 4 at Colts S 4 at Euccaneers S 7 Texans S 6 Bills S 6 at Lets S 6 at Ravens S 5 Titans S 5 Chargers S 5 at Titans S 10 Colts S 1 Falcons S 3 at Saints S 6 at Texans S 5 TALS 16-16 80	OPPONENT P/S NO. YDS. Panthers S 1 27 Dolphins S 6 155 at Patriots S 4 68 at Patriots S 4 80 at Buccaneers S 7 72 Texans S 6 86 Bills S 6 98 at Jets S 6 121 at Ravens S 5 5 51 Titans S 5 51 113 Chargers S 5 5 56 at Titans S 10 153 Colts S 1 4 Falcons S 3 57 at Saints S 5 108 TALS 16-16 80 1,400	Panthers S 1 27 27.0 Dolphins S 6 155 25.8 at Patriots S 4 68 17.0 at Colts S 4 80 20.0 at Buccaneers S 7 72 10.3 Texans S 6 86 14.3 Bills S 6 98 16.3 at Lets S 6 121 20.2 at Ravens S 5 51 10.2 Titans S 5 56 11.2 Chargers S 5 56 11.2 Colts S 10 153 15.3 Colts S 1 1 4 4 Falcons S 3 57 19.0 at Saints S 6 151 25.2 at Texans S 5 108 21.6 TALS </td <td>OPPONENT P/S NO. YDS. AVG. LG Panthers S 1 27 27.0 27 Dolphins S 6 155 25.8 52 at Patriots S 4 68 17.0 37 at Colts S 4 80 20.0 48 at Buccaneers S 7 72 10.3 21 Texans S 6 86 14.3 25 Bills S 6 98 16.3 23 at Jets S 6 121 20.2 44 at Ravens S 5 51 10.2 16 Titans S 5 51 10.2 16 Titans S 5 56 11.2 25 at Titans S 10 153 15.3 44 Colts S 1 4 4.0 4t</td> <td>OPPONENT P/S NO. YDS. AVG. LG TD Panthers \$ 1 27 27.0 27 0 Dolphins \$ 6 155 25.8 52 2 at Patrioits \$ 4 68 17.0 37 0 at Colts \$ 4 80 20.0 48 0 at Buccaneers \$ 7 72 10.3 21 2 Texans \$ 6 86 14.3 25 1 Bills \$ 6 98 16.3 23 1 at Lets \$ 6 121 20.2 44 0 at Ravens \$ 5 51 10.2 16 1 Titans \$ 5 51 10.2 16 1 Titans \$ 5 56 11.2 25 1 at Ravens \$</td> <td>OPPONENT P/S NO. YDS. AVG. LG TD NO. Panthers S 1 27 27.0 27 0 0 Dolphins S 6 155 25.8 52 2 0 at Patriots S 4 68 17.0 37 0 0 at Colts S 4 80 20.0 48 0 0 at Buccaneers S 7 72 10.3 21 2 0 Texans S 6 86 14.3 25 1 0 Bills S 6 98 16.3 23 1 0 at Aucts 5 6 121 20.2 44 0 0 at Ravens 5 5 51 10.2 16 1 0 0 0 0 0 0 0 0 0 0 0 0 0 0</td> <td>OPPONENT P/S NO. YDS. AVG. LG TD NO. YDS. Panthers S 1 27 27.0 27 0</td> <td>OPPONENT P/S NO. YDS. AVG. LG TD NO. YDS. AVG. Panthers S 1 27 27.0 27 0 0 0 0.0</td> <td>OPPONENT P/S NO. YDS. AVG. LG TD NO. YDS. AVG. LG Panthers S 1 27 27.0 27 0 0 0 0.0 0<td>OPPONENT P/S NO. YDS. AVG. LG TD NO. YDS. AVG. LG TD Panthers S 1 27 27.0 27 0 0 0 0.0 0 0 Dolphins S 6 155 25.8 52 2 0 0 0.0 0</td><td>OPPONENT P/S NO. YDS. AVG. LG TD NO. YDS. AVG. LG TD W/L Panthers S 1 27 27.0 27 0 0 0 0.0 0<</td></td>	OPPONENT P/S NO. YDS. AVG. LG Panthers S 1 27 27.0 27 Dolphins S 6 155 25.8 52 at Patriots S 4 68 17.0 37 at Colts S 4 80 20.0 48 at Buccaneers S 7 72 10.3 21 Texans S 6 86 14.3 25 Bills S 6 98 16.3 23 at Jets S 6 121 20.2 44 at Ravens S 5 51 10.2 16 Titans S 5 51 10.2 16 Titans S 5 56 11.2 25 at Titans S 10 153 15.3 44 Colts S 1 4 4.0 4t	OPPONENT P/S NO. YDS. AVG. LG TD Panthers \$ 1 27 27.0 27 0 Dolphins \$ 6 155 25.8 52 2 at Patrioits \$ 4 68 17.0 37 0 at Colts \$ 4 80 20.0 48 0 at Buccaneers \$ 7 72 10.3 21 2 Texans \$ 6 86 14.3 25 1 Bills \$ 6 98 16.3 23 1 at Lets \$ 6 121 20.2 44 0 at Ravens \$ 5 51 10.2 16 1 Titans \$ 5 51 10.2 16 1 Titans \$ 5 56 11.2 25 1 at Ravens \$	OPPONENT P/S NO. YDS. AVG. LG TD NO. Panthers S 1 27 27.0 27 0 0 Dolphins S 6 155 25.8 52 2 0 at Patriots S 4 68 17.0 37 0 0 at Colts S 4 80 20.0 48 0 0 at Buccaneers S 7 72 10.3 21 2 0 Texans S 6 86 14.3 25 1 0 Bills S 6 98 16.3 23 1 0 at Aucts 5 6 121 20.2 44 0 0 at Ravens 5 5 51 10.2 16 1 0 0 0 0 0 0 0 0 0 0 0 0 0 0	OPPONENT P/S NO. YDS. AVG. LG TD NO. YDS. Panthers S 1 27 27.0 27 0	OPPONENT P/S NO. YDS. AVG. LG TD NO. YDS. AVG. Panthers S 1 27 27.0 27 0 0 0 0.0	OPPONENT P/S NO. YDS. AVG. LG TD NO. YDS. AVG. LG Panthers S 1 27 27.0 27 0 0 0 0.0 0 <td>OPPONENT P/S NO. YDS. AVG. LG TD NO. YDS. AVG. LG TD Panthers S 1 27 27.0 27 0 0 0 0.0 0 0 Dolphins S 6 155 25.8 52 2 0 0 0.0 0</td> <td>OPPONENT P/S NO. YDS. AVG. LG TD NO. YDS. AVG. LG TD W/L Panthers S 1 27 27.0 27 0 0 0 0.0 0<</td>	OPPONENT P/S NO. YDS. AVG. LG TD NO. YDS. AVG. LG TD Panthers S 1 27 27.0 27 0 0 0 0.0 0 0 Dolphins S 6 155 25.8 52 2 0 0 0.0 0	OPPONENT P/S NO. YDS. AVG. LG TD NO. YDS. AVG. LG TD W/L Panthers S 1 27 27.0 27 0 0 0 0.0 0<

+ - Overtime

2014 GAME-BY-GAME REGULAR-SEASON STATISTICS (JAGUARS)

				REC	EIVING				RUS	SHING				
DATE	OPPONENT	P/S	NO.	YDS.	AVG.	LG	TD	NO.	YDS.	AVG.	LG	TD	W/L	SCORE
09/07	at Eagles	Р	1	0	0.0	0	0	0	0	0.0	0	0	L	17-34
09/14	at Redskins	Р	4	75	18.8	54	0	0	0	0.0	0	0	L	10-41
09/21	Colts	S	7	79	11.3	21	0	0	0	0.0	0	0	L	17-44
09/28	at Chargers	S	5	38	7.6	14	0	0	0	0.0	0	0	L	14-33
10/05	Steelers	S	5	51	10.2	17	0	0	0	0.0	0	0	L	9-17
10/12	at Titans	S	8	68	8.5	15	0	0	0	0.0	0	0	L	14-16
10/19	Browns	S	4	60	15.0	31t	1	0	0	0.0	0	0	W	24-6
10/26	Dolphins	S	5	82	16.4	48t	1	0	0	0.0	0	0	L	13-27
11/02	at Bengals	S	4	35	8.8	13	0	0	0	0.0	0	0	L	23-33
11/09	Cowboys	S	5	60	12.0	31	0	0	0	0.0	0	0	L	17-31
2014 TO	TALS	10-8	48	548	11.4	54	2	0	0	0.0	0	0	1-9	

2020 GAME-BY-GAME POSTSEASON STATISTICS (BEARS)

				REC	EIVING				RU:	SHING				
DATE	OPPONENT	P/S	NO.	YDS.	AVG.	LG	TD	NO.	YDS.	AVG.	LG	TD	W/L	SCORE
01/10	at Saints	S	6	55	9.2	21	0	0	0	0.0	0	0	L	9-21
2020 TO	PIATO	1.1	6	55	0.2	21	n	0	0	0.0	0	n	0-1	

2018 GAME-BY-GAME POSTSEASON STATISTICS (BEARS)

				REC	EIVING				RU:	SHING				
DATE	OPPONENT	P/S	NO.	YDS.	AVG.	LG	TD	NO.	YDS.	AVG.	LG	TD	W/L	SCORE
01/06	Eagles	S	10	143	14.3	45	1	0	0	0.0	0	0	L	15-16
2018 TO	TALS	1-1	10	143	14.3	45	1	0	0	0.0	0	0	0-1	

2017 GAME-BY-GAME POSTSEASON STATISTICS (JAGUARS)

				REC	EIVING				RUS	HING				1
DATE	OPPONENT	P/S	NO.	YDS.	AVG.	LG	TD	NO.	YDS.	AVG.	LG	TD	W/L	SCORE
01/07	Bills					II.	JURED RES	ERVE					W	10-3
01/14	at Steelers			JURED RES	ERVE					W	45-42			
01/21 at Patriots INJURED RES								ERVE					L	20-24
2017 TO	OTALS	0-0	0	0	0.0	0	0	0	0	0.0	0	0	2-1	



OUARTERBACK MASON RUDOLPH

HEIGHT: 6-5 WEIGHT: 235

BORN: June 17, 1995 COLLEGE: Oklahoma State BIRTHPLACE Rock Hill SC HOW ACQUIRED: D3a'18 NFL EXPERIENCE: 6th year

PRO CAREER

- Career regular-season record as a starter: 5-4-1 (.550): 5-3 (.625) in '19, 0-1 (.000) in '20 and 0-0-1 (.500) in '21
- Played in 17 games (10 starts) over his four-year NFL career
- Completed 236-of-384 passes (61.5 percent) for 2,366 yards and 16 TDs in his career
- Set franchise records for a OB in first career home start (9/30/19 vs Cincinnati) in completions (24), completion percentage (85.7), and OB rating (124.6)
- Set single-game career high in passing yards (315) at Cleveland in Week 17 of 2020 (1/3/21)
- Set single-game career high in pass attempts (44) at Cleveland in Week 11 of 2019 (11/14/19)
- Set single-game career high in completions (26) vs. Indianapolis in Week 9 of 2019 (11/3/19)
- Registered five multi-TD passing games
- First quarterback in NFL history to register his first two career wins on Monday Night Football
- Third quarterback since the 1970 NFL-AFL merger to record a passer rating of at least 81.4 and throw a TD in each of his first seven career starts
- Fifth quarterback since the 1970 NFL-AFL merger to throw a TD in each of his first eight career games (Jay Cutler, Mike Glennon, Oliver Luck and Mark Rypien)
- Made NFL debut in Week 2 of 2019 (vs. Seattle)
- Made NFL starting debut in Week 3 of 2019 (at San Francisco)

2022 (STEELERS)

♦ Was inactive for all 17 regular-season games

2021 (STEELERS)

- Played in two games and started one contest (Week 10 vs. Detroit)
- Completed 30-of-50 passes for 242 yards and one TD with one interception; also rushed for 36 yards, including a career-long run of 26 yards
- Completed 5-of-8 passes for 35 yards in Week 16 at Kansas City; also recorded a 17-yard run

2020 (STEELERS)

- Played in five games (one start)
- Finished the season with 25 completions for 324 yards and two TDs with one interception
- Completed 22-of-39 passes for 315 yards and two TDs with one interception in only start of the season (Week 17 at Cleveland)
- First career 300-yard passing game

2019 (STEELERS)

- Played in 10 games (eight starts)
- Finished the season with 176 completions for 1,765 yards and 13 TDs with 9 interceptions
- Had a season long-pass in Week 3 at San Francisco when he connected with JuJu Smith-Schuster for a 76-yard TD
- Recorded a season-high 26 completions and a TD in a win vs. Indianapolis in Week 9
- Started twice on Monday Night Football and had a career-high 124.6 passer rating vs. Miami in Week 9
- Made his NFL debut, entering the game in the second half for an injured Ben Roethlisberger and completed 12-of-19 passes for 112 yards, two TDs, one interception and a passer rating of 92.4 in Week 2
- Completed 14-of-27 passes for 174 yards and 2 TDs in first career start (Week 3)
- Tied franchise record for TD passes in first career start (tied with Ron Smith, 1966; Rudy Bukich, 1960; Scott Campbell, 1985) with scoring throws from 76 and 39 yards
- Completed 24-of-28 passes for 229 yards, two TDs and no interceptions for a passer rating of 124.6 in his first start at home (vs. Cincinnati in Week 4)
- Set franchise records for a QB in first career home start in completions (24), completion percentage (85.7), and QB rating (124.6)
- His 85.7 completion percentage is tied with OB Ben Roethlisberger (85.7 vs. Miami, Nov. 26, 2007) for the third-highest in franchise history
- Completed 17-of-18 passes for 133 yards and one TD in the first half vs. Miami

2018 (STEELERS)

♦ Was inactive for all 16 regular-season games

TRANSACTIONS

- Signed a one-year contract with Pittsburgh on May 16, 2023
- Signed a one-year contract extension with the Steelers on Apr. 29, 2021
- Signed a four-year contract with Pittsburgh on May 23, 2018
- Drafted by the Steelers in the third round (76th overall) of the 2018 NFL Draft

COLLEGE

- Led the Cowboys to a 32-9 record as a starting quarterback becoming the winningest QB in school history
- Notched 10 wins in games in which Oklahoma State trailed during the second half
- Finished his career holding no fewer than 54 school records, including single-season and career marks for passing yards, passing TDs and pass efficiency
- Ranked fourth in Big 12 history with 13,618 career passing yards and third with a 324.2 passing yards per game average
 Recipient of the 2017 Johnny Unitas Golden Arm Award, the Fellowship of Christian Athletes' Bobby Bowden Award and the Sammy Baugh Award
- Led the FBS with 4,904 passing yards, earning second-team All-Big 12 honors by the coaches in 2017
- Broke Barry Sanders' school record for TDs responsible for with 47
- Teamed with receivers James Washington and Marcell Ateman and running back Justice Hall to make Oklahoma State the first Big 12 school in conference history with a 4,000-yard passer, two 1,000-yard receivers and a 1,000-yard running back in the same year (2017)
- Tabbed the school's 2016 Offensive MVP by the coaching staff
- Only player in the country to throw for at least 4,000 passing yards while throwing less than five interceptions
- His 4,091 passing yards ranked eighth in the nation and third-most in school history for a single-season
- Second-team Academic All-Big 12 honoree in 2015, throwing for 3,770 yards on 264 completions and 21 TDs
- Threw for 299 yards, along with two TDs, in the Cactus Bowl vs. Washington the most passing yards by a Cowboy freshman in a bowl game

PERSONAL

- Attended Northwestern High School (S.C)
- Led school to a 62-35 win over Stratford in the South Carolina Class 4A Division II Championship, completing 40-of-57 passes for 488 yards with eight TD passes
- Racked up 4,377 passing yards on 350 completions with 64 TDs as a senior, while rushing for 543 yards (129 carries) and 16 TDs
- "Mr. Football" award finalist in South Carolina and MVP of the Shrine Bowl of the Carolinas
- Son of Brett and Jamie Rudolph
- Mother ran track at Liberty University and dad played football at the University of North Carolina
- Graduated with a degree in marketing

REGULAR SEASON COMPARISON: PASSING - INDIANAPOLIS COLTS

DATE	OPP	W/L	GP/GS	С	ATT	YDS.	AVG.	TD	LG	INT	SK	SKYD	RTG
11/3/19	PIT vs. IND	W	S	26	35	191	5.5	1	40	1	1	8	84.3
TOTALS		1/0	1/1	26	35	191	5.5	1	40	1	1	8	

			M	ASON RUD	OLPH'S N	FL REGULA	R SEASON	PASSING S	STATISTIC	CS				
DATE	TEAM	GP	GS	ATT.	CMP.	PCT.	YDS	AVG.	TD	INT.	LG	SK	LST	RATE
2018	Steelers	0	0	0	0	0.0	0	0.0	0	0	0	0	0	0.0
2019	Steelers	10	8	283	176	62.2	1,765	6.2	13	9	76t	15	124	82.0
2020	Steelers	5	1	43	25	58.1	324	7.5	2	1	47	1	8	87.7
2021	Steelers	2	1	58	35	60.3	277	4.8	1	1	36	0	0	70.8
2022	Steelers	0	0	0	0	0.0	0	0.0	0	0	0	0	0	0.0
2023	Steelers	0	0	0	0	0.0	0	0.0	0	0	0	0	0	0.0
TOTALS	3	17	10	384	236	61.5	2,366	6.2	16	11	76T	16	132	80.9

				MASON R	JDOLPH'S	NFL POSTS	EASON P	ASSING ST	ATISTICS					
DATE	TEAM	GP	GS	ATT.	CMP.	PCT.	YDS	AVG.	TD	INT.	LG	SK	LST	RATE
2020	Steelers	0	0	0	0	0.0	0	0.0	0	0	0	0	0	0.0
2021	Steelers	0	0	0	0	0.0	0	0.0	0	0	0	0	0	0.0
TOTALS	S	0	0	0	0	0.0	0	0.0	0	0	0	0	0	0.0

			M	ASON RUDOLPH'S NFL REGULAR SEASON RUSHIN	G STATISTICS	
DATE	TEAM	NO.	YDS.	AVG.	LG	TD
2018	Steelers	0	0	0.0	0	0
2019	Steelers	21	42	2.0	13	0
2020	Steelers	7	-6	-0.9	1	0
2021	Steelers	5	53	10.6	26	0
2022	Steelers	0	0	0.0	0	0
2023	Steelers	0	0	0.0	0	0
TOTALS		33	89	2.7	26	0

				MASON RUDOLPH'S NFL POSTSEASON RUSHING S	STATISTICS	
DATE	TEAM	NO.	YDS.	AVG.	LG	TD
2020	Steelers	0	0	0.0	0	0
2021	Steelers	0	0	0.0	0	0
TOTALS	S	0	0	0.0	0	0

			MASO	N RUDO	OLPH'S	NFL RE	GULAR S	EASON	PASS	ING/R	USHIN	G STA	ITISTIC	S					
								PASS	ING							RU:	SHING		
DATE	TEAM	GP	GS	ATT.	CMP.	PCT.	YDS	AVG.	TD	INT.	LG	SK	LST	RATE	NO.	YDS.	AVG.	LG	TD
2018	Steelers	0	0	0	0	0.0	0	0.0	0	0	0	0	0	0.0	0	0	0.0	0	0
2019	Steelers	10	8	283	176	62.2	1,765	6.2	13	9	76t	15	124	82.0	21	42	2.0	13	0
2020	Steelers	5	1	43	25	58.1	324	7.5	2	1	47	1	8	87.7	7	-6	-0.9	1	0
2021	Steelers	2	1	58	35	60.3	277	4.8	1	1	36	0	0	70.8	5	53	10.6	26	0
2022	Steelers	0	0	0	0	0.0	0	0.0	0	0	0	0	0	0.0	0	0	0.0	0	0
2023	Steelers	0	0	0	0	0.0	0	0.0	0	0	0	0	0	0.0	0	0	0.0	0	0
TOTALS	3	17	10	384	236	61.5	2,366	6.2	16	11	76T	16	132	80.9	33	89	2.7	26	0

			MA	SON RU	DOLPH'	S NFL P	OSTSE	ASON P	ASSIN	G/RUS	HING	STAT	ISTICS						
								PASS	ING							RUS	SHING		
DATE	TEAM	GP	GS	ATT.	CMP.	PCT.	YDS	AVG.	TD	INT.	LG	SK	LST	RATE	NO.	YDS.	AVG.	LG	TD
2020	Steelers	0	0	0	0	0.0	0	0.0	0	0	0	0	0	0.0	0	0	0.0	0	0
2021	Steelers	0	0	0	0	0.0	0	0.0	0	0	0	0	0	0.0	0	0	0.0	0	0
TOTALS	3	0	0	0	0	0.0	0	0.0	0	0	0	0	0	0.0	0	0	0.0	0	0

SINGLE-GAME HIGHS: QUARTERBACK

Pass Attempts	50 vs. Detroit Lions, Nov 14, 2021	Completion Percentage	85.7 vs. Cincinnati Bengals, Sep 30, 2019
	44 at Cleveland Browns, Nov 14, 2019		74.3 vs. Indianapolis Colts, Nov 03, 2019
Pass Completions	30 vs. Detroit Lions, Nov 14, 2021	Passer Rating	124.6 vs. Cincinnati Bengals, Sep 30, 2019
	26 vs. Indianapolis Colts, Nov 03, 2019		104.0 at New York Jets, Dec 22, 2019
Yards Passing	315 at Cleveland Browns, Jan 03, 2021	Rush Attempts	4 vs. Detroit Lions, Nov 14, 2021
	251 vs. Miami Dolphins, Oct 28, 2019		4 at Cincinnati Bengals, Nov 24, 2019
TD Passes	2 at Cleveland Browns, Jan 03, 2021		1 more at 4.
	2 vs. Miami Dolphins, Oct 28, 2019	Rushing Yards	36 vs. Detroit Lions, Nov 14, 2021
	3 more at 2.		17 at Kansas City Chiefs, Dec 26, 2021
Long Passes	76t at San Francisco 49ers, Sep 22, 2019	Longest Runs	26 vs. Detroit Lions, Nov 14, 2021
	47 at Cleveland Browns, Jan 03, 2021		17 at Kaneae City Chiefe, Dec 26, 2021

300-YARD PASSING GAMES (1): REGULAR SEASON

DATE	TEAM	NO.	YDS.	AVG.	LG	TD
01/03/21	at Browns	22	315	14.3	47	2

2023 GAME-BY-GAME REGULAR-SEASON STATISTICS (STEELERS)

							PA	SSING							RUSHIN	IG			
DATE	OPPONENT	P/S	ATT	CMP	YDS	PCT	Y/A	Y/C	TD	INT	LG	SK/YD	RATE	ATT	YDS	LG	TD	W/L	SCORE
09/10	49ers							(ANI NC	CTIVE	LIST							L	7-30
09/18	Browns							(ANI NC	CTIVE	LIST							W	26-22
09/24	at Raiders							(ANI NC	CTIVE	LIST							W	23-18
10/01	at Texans							(ANI NC	CTIVE	LIST							L	6-30
10/08	Ravens							(ANI NC	CTIVE	LIST							W	17-10
10/22	at Rams							(ANI NC	CTIVE	LIST							W	24-17
10/29	Jaguars							(ANI NC	CTIVE	LIST							L	10-20
11/02	Titans								INA	CTIVE								W	20-16
11/12	Packers							(ANI NC	CTIVE	LIST							W	23-19
11/19	at Browns							(ANI NC	CTIVE	LIST							L	10-13
11/26	at Bengals							(ANI NC	CTIVE	LIST							W	16-10
12/03	Cardinals							(ANI NC	CTIVE	LIST							L	10-24
12/07	Patriots							DID NO	OT PLA	Y (NOI	N-INJL	IRY)						L	18-21
2023 TO	TALS	0-0	0	0	0	0.0	0.0	0.0	0	0	0	0/0	0.0	0	0	0	0	7-6	

09/11 : 09/18 : 09/22 : 10/02 :	OPPONENT at Bengals Patriots at Browns Jets at Bills	P/S	ATT	CMP	YDS	PCT	Y/A	Y/C			SK/YD	RATE	ATT	RUSHII YDS	LG	TD	W/L W	SCORE				
09/11 : 09/18 : 09/22 : 10/02 :	at Bengals Patriots at Browns Jets	P/S	AII	CMP	YUS	PUI	Y/A	P/S ATT CMP YDS PCT Y/A Y/C TD INT LG SK/YD RATE ATT YDS LG TD ON INACTIVE LIST														
09/18 09/22 10/02	Patriots at Browns Jets							C														
09/22 10/02	at Browns Jets																VV	23-20+				
10/02	Jets							C	ON INAC	TIVE LIST							L	14-17				
									INA	CTIVE							L	17-29				
	-4 Dill-							C	ON INAC	TIVE LIST							L	20-24				
10/09	at Bills							C	N INAC	TIVE LIST							L	3-38				
10/16	Buccaneers			ON INACTIVE LIST W 20 ON INACTIVE LIST L 10																		
10/23	at Dolphins			ON INACTIVE LIST L 1																		
10/30	at Eagles			ON INACTIVE LIST L 13-																		
11/13	Saints			ON INACTIVE LIST W 20																		
11/20	Bengals			ON INACTIVE LIST W 2 ON INACTIVE LIST L 3																		
11/28	at Colts							C	N INAC	TIVE LIST						- 1	W	24-17				
12/04	at Falcons							C	N INAC	TIVE LIST						- 1	W	19-16				
12/11	Ravens							C	N INAC	TIVE LIST						- 1	L	14-16				
12/18	at Panthers							DID NO	T PLAY	(NON-IN.	URY)					- 1	W	24-16				
12/24	Raiders								INA	CTIVE						- 1	W	13-10				
01/01	at Ravens								INA	CTIVE						- 1	W	16-13				
01/08	Browns							C	N INAC	TIVE LIST						- 1	W	28-14				
2022 TOT/	ALS	0-0	0	0	0	0.0	0.0	0.0	0	0 0	0/0	0.0	0	0	0	0	9-8					

2021 GAME-BY-GAME REGULAR-SEASON STATISTICS (STEELERS)

							P/	ASSING					RUSHING					
DATE	OPPONENT	P/S	ATT	CMP	YDS	PCT	Y/A	Y/C TD	INT	LG	SK/YD	RATE	ATT	YDS	LG	TD	W/L/T	SCORE
09/12	at Bills							DID NOT F	LAY (N	ON-INJU	RY)						W	23-16
09/19	Raiders							DID NOT F	LAY (N	ON-INJU	RY)						L	17-26
09/26	Bengals							DID NOT F	LAY (N	ON-INJU	RY)						L	10-24
10/03	at Packers							DID NOT F	LAY (N	ON-INJU	RY)						L	17-27
10/10	Broncos							DID NOT F	LAY (N	ON-INJU	RY)						W	27-19
10/17	Seahawks							DID NOT F	LAY (N	ON-INJU	RY)						W	23-20+
10/31	at Browns							DID NOT F	LAY (N	ON-INJU	RY)						W	15-10
11/08	Bears							DID NOT F	LAY (N	ON-INJU	RY)						W	29-27
11/14	Lions	S	50	30	242	60.0	4.8	8.1 1	1	36	0/0	70.6	4	36	26	0	T	16-16
11/21	at Chargers							DID NOT F	LAY (N	ON-INJU	RY)						L	37-41
11/28	at Bengals							DID NOT F	LAY (N	ON-INJU	RY)						L	10-41
12/05	Ravens							DID NOT F	LAY (N	ON-INJU	RY)						W	20-19
12/09	at Vikings							DID NOT F	LAY (N	ON-INJU	RY)						L	28-36
12/19	Titans							DID NOT F	LAY (N	ON-INJU	RY)						W	19-13
12/26	at Chiefs	P	8	5	35	62.5	4.4	7.0 0	0	12	0/0	72.4	1	17	17	0	L	10-36
01/03	Browns							DID NOT F	LAY (N	ON-INJU	RY)						W	26-14
01/09	at Ravens							DID NOT F	LAY (N	ON-INJU	RY)						W	16-13+
2021 TO	TALS	2-1	58	35	277	60.3	4.8	7.9 1	1	36	0/0	70.8	5	53	26	0	9-7-1	

2020 GAME-BY-GAME REGULAR-SEASON STATISTICS (STEELERS)

							P/	ASSING							RUSHIN	IG			
DATE	OPPONENT	P/S	ATT	CMP	YDS	PCT	Y/A	Y/C	TD	INT	LG	SK/YD	RATE	ATT	YDS	LG	TD	W/L	SCORE
09/14	at Giants							DID NO	T PLAY	(NON	-INJUR	Y)						W	26-16
09/20	Broncos							DID NO	T PLAY	(NON	-INJUR	Y)						W	26-21
09/27	Texans							DID NO	T PLAY	(NON	-INJUR	Y)						W	28-21
10/11	Eagles							DID NO	T PLAY	(NON	-INJUR	Y)						W	38-29
10/18	Browns	P	1	1	6	100.0	6.0	6.0	0	0	6	0/0	91.7	3	-3	-1	0	W	38-7
10/25	at Titans							DID NO	T PLAY	(NON	-INJUR	Y)						W	27-24
11/01	at Ravens							DID NO	T PLAY	(NON	-INJUR	Y)						W	28-24
11/08	at Cowboys	P	3	2	3	66.7	1.0	1.5	0	0	2	0/0	70.1	0	0	0	0	W	24-19
11/15	Bengals	P	0	0	0	0.0	0.0	0.0	0	0	0	0/0	0.0	0	0	0	0	W	36-10
11/22	at Jaguars	P	0	0	0	0.0	0.0	0.0	0	0	0	0/0	0.0	3	-4	-1	0	W	27-3
12/02	Ravens							DID NO	T PLAY	(NON	-INJUR	Y)						W	19-14
12/07	Football Team							DID NO	T PLAY	(NON	-INJUR	Y)						L	17-23
12/13	at Bills							DID NO	T PLAY	(NON	-INJUR	Y)						L	15-26
12/21	at Bengals							DID NO	T PLAY	(NON	-INJUR	Y)						L	17-27
12/27	Colts							DID NO	T PLAY	(NON	-INJUR	Y)						W	28-24
01/03	at Browns	S	39	22	315	56.4	8.1	14.3	2	1	47	1/8	89.2	1	1	1	0	L	22-24
2020 TO	TALS	5-1	43	25	324	58.1	7.5	13.0	2	1	47	1/8	87.7	7	-6	1	0	12-4	

2019 GAME-BY-GAME REGULAR-SEASON STATISTICS (STEELERS)

							P	ASSING							RUSHII	NG			
DATE	OPPONENT	P/S	ATT	CMP	YDS	PCT	Y/A	Y/C	TD	INT	LG	SK/YD	RATE	ATT	YDS	LG	TD	W/L	SCORE
09/08	at Patriots							DID N	OT PLA	AY (NO	N-INJU	RY)						L	3-33
09/15	Seahawks	Р	19	12	112	63.2	5.9	9.3	2	1	45	0/0	92.4	1	7	7	0	L	26-28
09/22	at 49ers	S	27	14	174	51.9	6.4	12.4	2	1	76t	2/14	81.4	4	15	7	0	L	20-24
09/30	Bengals	S	28	24	229	85.7	8.2	9.5	2	0	43t	0/0	124.6	3	-3	-1	0	W	27-3
10/06	Ravens	S	20	13	131	65.0	6.6	10.1	1	0	35t	1/11	100.2	0	0	0	0	L	23-26+
10/13	at Chargers					INACTIVE												W	24-17
10/28	Dolphins	S	36	20	251	55.6	7.0	12.6	2	1	45t	2/15	84.4	0	0	0	0	W	27-14
11/03	Colts	S	35	26	191	74.3	5.5	7.3	1	1	40	1/8	84.3	3	5	7	0	W	26-24
11/10	Rams	S	38	22	242	57.9	6.4	11.0	1	0	34	3/11	85.6	2	-1	0	0	W	17-12
11/14	at Browns	S	44	23	221	52.3	5.0	9.6	1	4	22	4/43	36.3	2	15	13	0	L	7-21
11/24	at Bengals	S	16	8	85	50.0	5.3	10.6	0	1	35	1/13	39.8	4	4	2	0	W	16-10
12/01	Browns							DID N	OT PLA	AY (NO	N-INJU	RY)						W	20-13
12/08	at Cardinals							DID N	OT PLA	AY (NO	N-INJU	RY)						W	23-17
12/15	Bills							DID N	OT PLA	AY (NO	N-INJU	RY)					L	10-17	
12/22	at Jets	P	20	14	129	70.0	6.5	9.2	1	0	29t	1/9	104.0	2	0	5	0	L	10-16
12/29	2/29 at Ravens								DID N	NOT PL	AY							L	10-28
2019 TO	TALS	10-8	283	176	1,765	62.2	6.2	10.0	13	9	76T	15/124	82.0	21	42	13	0	8-8	
+ - Overtin	me																		

		PASSING PONENT P/S ATT CMP YDS PCT Y/A Y/C TD INT LG SK/YD R													RUSHIN	G			
DATE	OPPONENT	P/S	ATT	CMP	YDS	PCT	Y/A	Y/C	TD	LG	TD	W/L/T	SCORE						
09/09	at Browns								IN	ACTIVE								T	21-21
09/16	Chiefs								IN	ACTIVE								L	37-42
09/24	at Buccaneers								IN	ACTIVE								W	30-27
09/30	Ravens								IN	ACTIVE								L	14-26
10/07	Falcons								IN	ACTIVE								W	41-17
10/14	at Bengals			INACTIVE INACTIVE														W	28-21
10/28	Browns			INACTIVE INACTIVE															33-18
11/04	at Ravens			INACTIVE															23-16
11/08	Panthers			INACTIVE														W	52-21
11/18	at Jaguars			INACTIVE INACTIVE														W	20-16
11/25	at Broncos								IN	ACTIVE								L	17-24
12/02	Chargers								IN	ACTIVE								L	30-33
12/09	at Raiders								IN	ACTIVE								L	21-24
12/16	Patriots								IN	ACTIVE								W	17-10
12/23	at Saints			INACTIVE												L	28-31		
12/30	Bengals		ON INACTIVE LIST											W	16-13				
2018 TO	TALS	0-0	0	0	0	0.0	0.0	0.0	0	0	0	0/0	0.0	0	0	0	0	9-6-1	



CORNERBACK DARIUS RUSH

HEIGHT: 6-2 BIRTHPLACE Kingstree, SC WEIGHT: 198 HOW ACQUIRED: FA '23 **BORN:** February 22, 2000 NFL EXPERIENCE: R

PRO CAREER

COLLEGE: South Carolina

♦ Has yet to make NFL debut

TRANSACTIONS

- Signed with Pittsburgh from the Kansas City practice squad on Oct. 18, 2023
- Signed to the Chiefs practice squad on Aug. 30, 2023
- Waived by Indianapolis on Aug. 29, 2023
- Signed a four-year contract with the Colts on May 5, 2023
- Drafted by Indianapolis in the fifth round (138th overall) of the 2023 NFL Draft

COLLEGE

- Played five years for South Carolina (2018-22)
- Originally joined Carolina's football squad as a wide receiver
- Totaled 43 games in his Gamecocks career with 21 starts
- Registered 74 tackles, four tackles for loss, three interceptions and 15 passes defensed
- Started nine games in 2022
- Recorded career-high 38 tackles (28 solo) with two tackles for loss, two interceptions and seven passes defensed
- As a redshirt junior in 2021, played in all 13 games (started in 12)
- Recorded 25 tackles (23 solo) in 2021
- Ranked second on the team in passes defensed with eight
- Saw action in eight games in 2020
- Played a role on special teams
- Had eight tackles on the season (seven solo)
- As a redshirt freshman (2019) transitioned to the secondary after entering the team as a wide receiver in 2018
- Played in all 12 games with most minutes coming on special teams
- Redshirted his freshman year (2018)
- Named to the 2021 and 2019 SEC Fall Academic Honor Roll
- Named to the First-Year SEC Academic Honor Roll (2018)

PERSONAL

- Prepped at C.E. Murray High School in Greeleyville, S.C.
- Played both offense and defense.
- Named the Region 5-A Co-Player of the Year.
- Caught 47 passes for 863 yards and 17 touchdowns.
- Rushed for 125 yards and a touchdown with a kickoff return for a touchdown as a senior.
- Selected to the Shrine Bowl of the Carolinas following his senior season.
- Ranked 19th overall in the state of South Carolina for wide receivers.
- Was named to the PrepStar All-Atlantic Region team
- Graduated with a degree in sport and entertainment management

DARIUS RUSH'S NFL REGULAR SEASON DEFENSIVE STATISTICS																											
			TACKLES								INTERCEPTIONS									ST		MISC					
DATE	TEAM	GP	GS	TK	S	Α	TFL	YDS	SK	YDS	QBH	NO	YDS	LG	TD	PD	FF	FR	TD	YDS	TK	S	Α	FF	FR	S	Α
2023	Chiefs	0	0	0	0	0	0	0	0.0	0.0	0	0	0	0	0	0	0	0	0	0	0	0	0	0	0	0	0
	Went from Kansas City to Pittsburgh.																										
2023	Steelers	3	0	3	2	1	0	0	0.0	0.0	0	0	0	0	0	1	0	0	0	0	0	0	0	0	0	0	0
2023	TOTAL	3	0	3	2	1	0	0	0.0	0.0	0	0	0	0	0	1	0	0	0	0	0	0	0	0	0	0	0
NFL TO	L TOTALS 3					1	0	0	0.0	0.0	0	0	0	0	0	1	0	0	0	0	0	0	0	0	0	0	0

Steelers

													•			, ,		-,		٠-,								
						T.	ACKLE	S				NTER	CEPT	ION	S		0. F	UMB				ST			MIS	C		
DATE	OPPONENT	P/S	TK	S	Α	SK	YDS	TFL	YDS	QBH	NO	YDS	LG	TI) PD	FF	FR	TD	YDS	TK	S	Α	FF	FR	S	Α	W/L	SCORE
09/07	Lions											PR/	ACTIO	CE S	QUAD												L	20-21
09/17	at Jaguars		l									PR/	ACTIO	CE S	QUAD											- 1	W	17-9
09/24	Bears		l									PR/	ACTIO	CE S	QUAD											- 1	W	41-10
10/01	at Jets		l									PR/	ACTIO	CE S	QUAD											- 1	W	23-20
10/08	at Vikings		l									PR/	ACTIO	CE S	QUAD											- 1	W	27-20
10/12	Broncos														QUAD												W	19-8
											We	nt fror					.											
10/22	at Rams											ON	INAC	TIV	E LIST												W	24-17
10/29	Jaguars										DIE	NOT	PLAY	(N	ON-IN	JURY)										L	10-20
11/02	Titans	P	3	2	1	0.0	0.0	0	0	() (0	0	() 1	0	0	0	0	0	0	0	0	0	0	0	W	20-16
11/12	Packers											ON	INAC	TIV	E LIST												W	23-19
11/19	at Browns											ON	INAC	TIV	E LIST											- 1	L	10-13
11/26	at Bengals	Р	0	0	0	0.0	0.0	0	0	() (0	0	(0 0	0	0	0	0	0	0	0	0	0	0	0	W	16-10
12/03	Cardinals		l									ON	INAC	TIV	E LIST											- 1	L	10-24
12/07	Patriots	Р	0	0	0	0.0	0.0	0	0	() (0	0	(0 0	0	0	0	0	0	0	0	0	0	0	0	L	18-21
2023 TC	TALS	3-0	3	2	1	0.0	0.0	0	0	(0	0	0	() 1	0	0	0	0	0	0	0	0	0	0	0	9-5	



WEIGHT: 303 **BORN:** October 29, 1993

HEIGHT: 6-4

COLLEGE: Oregon State

BIRTHPLACE Corvallis OR HOW ACQUIRED: FA '23 NFL EXPERIENCE: 8th year

OFFENSIVE LINEMAN SAAC SEUMALO

PRO CAREER

- Has played in 81 games (60 starts) in his seven-year NFL career with Philadelphia (2016-22)
- Has started 40 games at left guard, 19 games at right guard and one at right tackle
- Was a member of the Eagles' Super Bowl LII-winning team in 2017
- Made NFL debut in Week 9 of 2016 (at New York Giants)
- Made NFL starting debut in Week 12 of 2016 (vs. Green Bay)

2022 (EAGLES)

- Started all 17 games at right guard
- Supported an offense that scored a franchise-record 57 scrimmage touchdowns and totaled 477 points
- Set team records in third-down conversion rate (45.9 percent) and red zone touchdown efficiency
- Blocked for an offense that produced 32 rushing touchdowns, which tied for the third-most in NFL history Helped the offense total 363 rushing yards in Week 12 vs. Green Bay, the team's highest single-game total since 1948

2021 (EAGLES)

- Appeared in 168 snaps over three starts at left guard
- Allowed zero sacks and zero quarterback hits prior to a season-ending injury sustained in Week 3 at Dallas

2020 (EAGLES)

- Played 587 snaps in nine starts at left guard
- His 77.4 pass-blocking grade (PFF) ranked fourth among left guards with a minimum of 350 pass-blocking snaps

2019 (EAGLES)

- Saw action in a career-high 1,181 snaps and started all 16 games at left guard
- Paved the way for an offense that ranked third in the NFL in red zone touchdown efficiency (66.7 percent) and fourth in third-down conversions (45.4 percent)

2018 (EAGLES)

- Totaled 548 snaps over 13 contests (nine starts at left guard)
- Surrendered only one sack in 345 pass-blocking opportunities

2017 (EAGLES)

- Logged 284 snaps over 14 games (two starts at left guard) during the Eagles' Super Bowl LII-winning campaign
- Helped the Eagles lead the League in red zone offense (65.5 percent) and rank third in rushing offense (132.2 yards per game)

2016 (EAGLES)

- Saw action in nine games, including four starts at three different positions (two at right guard, one at right tackle and one at left guard)
- Appeared at right guard in his starting debut in Week 12 vs. Green Bay

TRANSACTIONS

- Signed a three-year contract with Pittsburgh on Mar. 19, 2023
- Signed a three-year contract extension with Philadelphia on Mar. 4, 2019
- Signed a four-year contract with Philadelphia on May 6, 2016
- Drafted by Philadelphia in the third round (79th overall) of the 2016 NFL Draft

COLLEGE

- Started 37 games at Oregon State (2012-15)
- ÷ Registered starts at every position on the offensive line except left guard (23 at center, nine at right guard, three at left tackle and two at right tackle)
- Named Pac-12 All-Conference Honorable Mention in 2012 and 2015
- Missed the 2014 season due to a foot injury
- One of four team captains in 2014, becoming the first brother (Andrew, 2012) combination chosen as team captains in school history
- Earned Pac-12 All-Conference Second Team in 2013
- Selected to Pac-12 All-Academic First Team in 2013 and 2015
- Selected as a Freshman All-American in 2012
- Became the first freshman to start at center for OSU since Roger Levasa in 1978
- One of only two true freshmen to start their season-openers at center in the nation (Hawai'i)

PERSONAL

- ◆ Attended Corvallis High School (OR)
 ◆ Voted a 5A first team all-state as an
- Voted a 5A first team all-state as an offensive and defensive lineman as a junior and senior
- Under Armour and ESPN All-American
 Rivals four-star athlete, rated the No. 3 offensive guard in the country, the No. 1 overall prospect in Oregon and the No. 52 overall prospect in the
- Registered 94 tackles and nine sacks as a defensive lineman as a senior
- Originally born in Hawaii

				ISAAC SEUMALO'S NFL REGULAR SEASON STATISTICS
DATE	TEAM	GP	GS	
2016	Eagles	9	4	
2017	Eagles	14	2	
2018	Eagles	13	9	
2019	Eagles	16	16	
2020	Eagles	9	9	
2021	Eagles	3	3	
2022	Eagles	17	17	
2023	Steelers	13	13	
NFL TO	TALS	94	73	

				ISAAC SEUMALO'S NFL POSTSEASON STATISTICS
DATE	TEAM	GP	GS	
2017	Eagles	3	0	
2018	Eagles	2	2	
2019	Eagles	1	1	
2021	Eagles	0	0	
2022	Eagles	3	3	
NFL TO	TALS	9	6	

			. ,		
DATE	OPPONENT	P/S		W/L	SCOR
09/10	49ers	S		L	7-30
09/18	Browns	S		w	26-22
09/24	at Raiders	S		w	23-18
10/01	at Texans	S		L	6-30
10/08	Ravens	S		w	17-10
10/22	at Rams	S		w	24-17
10/29	Jaguars	S		L	10-20
11/02	Titans	S		w	20-16
11/12	Packers	S		w	23-19
11/19	at Browns	S		L	10-13
11/26	at Bengals	S		w	16-10
12/03	Cardinals	S		L	10-24
12/07	Patriots	S		L	18-2
2023 TC	TALS	13-13		7-6	



WEIGHT: 189 **BORN:** August 7, 1996

HEIGHT: 5-11

COLLEGE: Georgia State

BIRTHPLACE Winder GA HOW ACQUIRED: FA '23 NFL EXPERIENCE: 6th year

CORNERBACK CHANDON SULLIVAN

PRO CAREER

- Has played in 71 games (31 starts) over his five-year NFL career (Philadelphia 2018; Green Bay 2019-21 and Minnesota 2022)
- Has registered 164 tackles (132 solo), 23 passes defensed, four tackles for loss, two quarterback hits, five interceptions, one of which returned for a TD, 23 passes defensed, one forced fumble and one fumble recovery
- Has played in six postseason games (four starts) over his five-year NFL career (Philadelphia 2018; Green Bay 2019-21 and Minnesota 2022)
- Made NFL debut in Week 8 of 2018 (at Jacksonville)
- Made NFL starting debut in Week 11 of 2018 (vs. N.Y. Giants)

2022 (VIKINGS)

- Made his Viking debut in Week 1 against Green Bay and recorded four total tackles (two solo)
- Recorded his first start with the Vikings in Week 2 against the Eagles
- Recorded four tackles, including one tackle for loss and one pass defensed in Week 6 against the Dolphins
- Recorded a career-high nine total tackles and two passes defensed, marking the second time in his career he has recorded at least two PD's in a single game
- In Week 15 against the Colts, recorded six total tackles (five solo) and one fumble recovery

2021 (PACKERS)

- Played in all 17 regular-season games (10 starts)
- Posted 30 tackles (24 solo), a career-high three interceptions, four passes defensed and two tackles for loss
- Registered his three interceptions against Washington, Chicago and Cleveland

2020 (PACKERS)

- Played in all 16 regular-season games (10 starts) and set a single-season career high with 40 tackles (31 solo)
- Recorded six passes defensed, one special teams tackle and one interception, which he returned seven yards for his first career score
- Recorded one fair catch on a punt return
- Started both postseason games and posted 12 tackles (nine solo) and one tackle on special teams

2019 (PACKERS)

- Played in all 16 regular-season games, seeing time on defense and special teams
- Registered 26 tackles (17 solo), an interception, a forced fumble, a quarterback hit and eight passes defensed
- Returned three kickoffs for 48 yards (16.0 avg.) and posted two tackles on special teams
- Played in both playoff games with one start

2018 (EAGLES)

- Spent the first seven weeks of the season on the practice squad before being elevated to the active roster on Oct. 26
- Appeared in five games (one start)
- Registered 12 tackles (eight solo) and a pass defensed
- Was on the practice squad for the regular-season finale and both playoff contests

TRANSACTIONS

- Signed a one-year contract with Pittsburgh on May 2, 2022
- Re-signed by Green Bay as a restricted free agent on Apr. 23, 2021
- Re-signed by the Packers as exclusive-rights free agent on Apr. 27, 2020
- Signed by Green Bay Packers as free agent on May 6, 2019
- Waived by Philadelphia May 2, 2019
- Re-signed by Fagles as reserve/future free agent on Jan. 14, 2019
- Signed to the Philadephia practice squad on Dec. 25, 2018
- Promoted from the Eagles practice squad to the active roster on Oct. 26, 2018
- Signed to the Philadephia practice squad on Sept. 2, 2018
- Waived by the Eagles on Sept. 2, 2018
- Signed by Philadelphia as an undrafted free agent on May 11, 2018

COLLEGE

- Played in every game for Georgia State from 2014-17, a school-record 49 games (44 starts)
- Registered 182 tackles (144 solo), seven interceptions, 25 passes defensed, seven tackles for a loss, 2.0 sacks, two fumble recoveries, two defensive touchdowns, a forced fumble and a blocked kick
- Ranks first in school history in interceptions and passes defensed and fifth in career tackles
- Added eight kickoff returns for 164 yards (20.5 avg.) and a punt return for 28 yards

PERSONAL

- ♦ Spoke to the Boys & Girls Club of Winder-Barrow County in May 2021 as part of a fundraiser that raised \$30,000
- Participated in the Packers Celebrity Bowling Event in 2019 to help raise money for the Wisconsin Court Appointed Special Advocates (CASA) Association
- Full name is Chandon Lamar Sullivan
- First name is pronounced CHAN-din
 Nickname is "Sully"
- ♦ Hopes to pursue a career in broadcasting after his football career is finished

REGULAR SEASON COMPARISON: DEFENSIVE - INDIANAPOLIS COLTS

			1	ACKLES									MISC	
DATE OPP	W/L	GP/GS	TOT	SOLO	ASST	SACK	YDS.	INT	TFL	PD	QBH	TD	FF	FR
11/22/20 GB @ IND	L	S	5	4	1	0.0	0.0	0	0	1	0	0	0	0
12/17/22 MIN vs. IND	W	S	6	5	1	0.0	0.0	0	0	0	0	0	0	1
TOTALS	1/1	2/2	11	9	2	0.0	0.0	0	0	1	0	0	0	1

			Cŀ	IAND	ON S	VLLI	VAN'S	S NFL	REG	ULAR	SEAS	DN D	EFEN	SIVE	STA	TIST	ICS										
TACKLES INTERCEPTIONS O. FUMB ST MIS															MIS	C											
DATE	TEAM	GP	GS	TK	S	Α	TFL	YDS	SK	YDS	QBH	NO	YDS	LG	TD	PD	FF	FR	TD	YDS	TK	S	Α	FF	FR	S	Α
2018	Eagles	5	1	7	7	0	0	0	0.0	0.0	0	0	0	0	0	0	0	0	0	0	0	0	0	0	0	0	0
2019	Packers	16	0	28	26	2	0	0	0.0	0.0	1	1	7	7	0	6	1	0	0	0	2	1	1	0	0	0	0
2020	Packers	16	10	40	31	9	0	0	0.0	0.0	0	1	7	7t	1	6	0	0	0	0	1	1	0	0	0	0	0
2021	Packers	17	10	30	24	6	2	5	0.0	0.0	0	3	14	13	0	4	0	0	0	0	1	1	0	0	0	0	0
2022	Vikings	17	10	59	44	15	2	1	0.0	0.0	1	0	0	0	0	7	0	1	0	0	1	1	0	0	0	0	0
2023	Steelers	13	1	14	7	7	0	0	0.0	0.0	0	1	0	0	0	4	1	0	0	0	2	2	0	0	0	0	0
NFL TO	TALS	84	32	178	139	39	4	6	0.0	0.0	2	6	28	13	1	27	2	1	0	0	7	6	1	0	0	0	0

				CHA	NDO	N S	OLLI	VAN'S	NFL	POST	SEASO)N D	EFENS	SIVE	STAI	ISTI	CS										
							TA	CKLES					NTERC	EPTI	ONS			0. F	UMB				ST			MIS	SC
DATE TEAM GP GS TK S A TFL YDS SK YDS QBH NO YDS LG TD PD FF FR TD YDS TK S A FF FR S A															Α												
2018	Eagles	0	0	0	0	0	0	0	0.0	0.0	0	0	0	0	0	0	0	0	0	0	0	0	0	0	0	0	0
2019	Packers	2	1	1	1	0	0	0	0.0	0.0	0	0	0	0	0	0	0	0	0	0	0	0	0	0	0	0	0
2020	Packers	2	2	12	9	3	0	0	0.0	0.0	0	0	0	0	0	0	0	0	0	0	1	1	0	0	0	0	0
2021	Packers	1	o	3	3	ol	1	1	0.0	0.0	0	0	l ol	0	0	0	ol	ol	0	ol	0	0	0	0	lol	0	0
2022	Vikings	1	1	4	2	2	0	0	0.0	0.0	0	0	0	0	0	1	0	0	0	0	0	0	0	0	0	0	0
NFL TO	TALS	6	4	20	15	5	1	1	0.0	0.0	0	0	0	0	0	1	0	0	0	0	1	1	0	0	0	0	0

SINGLE-GAME HIGHS: DEFENSIVE

Total Tackles	9 at Buffalo Bills, Nov 13, 2022	Tackles For Loss	1 vs. Minnesota Vikings, Jan 02, 2022
	6 vs. Indianapolis Colts, Dec 17, 2022		1 at Kansas City Chiefs, Nov 07, 2021
	3 more at 6.	Interceptions	1 at Cleveland Browns, Nov 19, 2023
Solo Tackles	6 at Buffalo Bills, Nov 13, 2022		1 vs. Cleveland Browns, Dec 25, 2021
	6 vs. Jacksonville Jaguars, Nov 15, 2020		4 more at 1.
Passes Defensed	2 at Cleveland Browns, Nov 19, 2023	Interception Return Yards	13 vs. Cleveland Browns, Dec 25, 2021
	2 at Buffalo Bills, Nov 13, 2022		7 vs. Detroit Lions, Sep 20, 2020
	2 more at 2.		1 more at 7.
Forced Fumbles	1 vs. Baltimore Ravens, Oct 08, 2023	Special Teams Tackles	1 vs. Tennessee Titans, Nov 02, 2023
	1 vs. Chicago Bears, Dec 15, 2019		1 vs. New York Giants, Dec 24, 2022
			4 more at 1.

SINGLE-GAME HIGHS - POSTSFASON: DEFENSIVE

	Office drime finding	I GOIGENGOIN DELENGITE	
Total Tackles	8 vs. Los Angeles Rams, Jan 16, 2021	Tackles For Loss	1 vs. San Francisco 49ers, Jan 22, 2022
	4 vs. Tampa Bay Buccaneers, Jan 24, 2021	Special Teams Tackles	1 vs. Tampa Bay Buccaneers, Jan 24, 2021
	3 vs. San Francisco 49ers, Jan 22, 2022		
	1 vs. Seattle Seahawks, Jan 12, 2020		
Solo Tackles	6 vs. Los Angeles Rams, Jan 16, 2021		
	3 vs. San Francisco 49ers, Jan 22, 2022		
	3 vs. Tampa Bay Buccaneers, Jan 24, 2021		
	1 vs. Seattle Seahawks, Jan 12, 2020		

2023 GAME-BY-GAME REGULAR-SEASON STATISTICS (STEELERS)

						Т	ACKLE	- C			10	ITERC	FPTI	ONS			n F	UMB				ST			MIS	C		
DATE	OPPONENT	P/S	TK	S	Δ	SK	YDS	TFL	YDS	OBH	NO	YDS	LG	TD	PD	FF	FR	TD	YDS	TK	S	A	FF	FR	S	Α	W/L	SCORE
09/10	49ers	P	0	0	0	0.0	0.0	0	0	0	0	0	0	0	0		0	0	0		-	0	n	n	0	0	1	7-30
09/18	Browns	P		2	2	0.0	0.0	0	0	0	n	0	n	n	1	n	n	0	0	-	0	0	n	ň	n	0	W	26-22
09/24	at Raiders	P		0	0	0.0	0.0	0	0	0	0	0	0	n	0	0	0	0	0	-	0	0	0	ň	n	0	w	23-18
10/01	at Texans	P		0	2	0.0	0.0	0	0	0	0	0	0	0	0	0	0	0	0		0	0	0	ň	0	'n	**	6-30
10/01	Ravens	P	-	2	0	0.0	0.0	0	0	0	0	0	0	0	0	1	0	0	ň	-	0	0	0	ň	0	0	W	17-10
10/00	at Rams	S	1	1	0	0.0	0.0	0	0	0	0	0	0	0	0	0	0	0	0	-	0	0	0	n	0	0	W	24-17
10/22	Jaquars	P	,	0	2	0.0	0.0	0	0	0	0	0	0	0	0	0	0	0	0	-	0	0	n	ň	0	0	**	10-20
11/02	Titans	P	ĺ	n	0	0.0	0.0	0	0	0	0	0	0	0	0	0	0	0	n	1	1	n	0	ň	0	0	W	20-16
11/12	Packers	P	0	0	0	0.0	0.0	0	0	0	0	0	0	0	1	0	0	0	ň	1	1	n	0	ň	0	0	W	23-19
11/12	at Browns	P	2	1	1	0.0	0.0	0	0	0	1	0	0	0	2	0	0	0	0	'n	0	0	0	n	0	0	**	10-13
11/26	at Bengals	P	1	1	n	0.0	0.0	0	0	0	'n	0	0	0	6	0	0	0	0	-	n	n	0	ň	0	0	W	16-10
12/03	Cardinals	P	6	0	0	0.0	0.0	0	0	0	0	0	0	0	0	0	0	0	0	•	0	0	0	ň	0	0	**	10-10
12/03	Patriots	P		-	0	0.0	0.0	0	0	0	0	0	0	0	0	0	0	0	0	0		0	0	0	0	0	ī	18-21
2023 TC		13-1	14	-	7	0.0	0.0	0	0	0	1	0	0	0	4	1	0	0	0	2	-	0	0	0	0	0	7-6	10'21

2022 GAME-BY-GAME REGULAR-SEASON STATISTICS (VIKINGS)

																	•											
						TA	CKLES	3			IN	TERC	EPTI					UMB				ST			MIS	0		
DATE	OPPONENT	P/S	TK	S	Α	SK	YDS	TFL	YDS	QBH	NO	YDS	LG	TD	PD	FF	FR	TD	YDS	TK	S	Α	FF	FR	S	Α	W/L	SCORE
09/11	Packers	Р	4	2	2	0.0	0.0	0	0	0	0	0	0	0	0	0	0	0	0	0	0	0	0	0	0	0	W	23-7
09/19	at Eagles	S	4	3	1	0.0	0.0	0	0	0	0	0	0	0	0	0	0	0	0	0	0	0	0	0	0	0	L	7-24
09/25	Lions	S	2	2	0	0.0	0.0	0	0	0	0	0	0	0	0	0	0	0	0	0	0	0	0	0	0	0	W	28-24
10/02	at Saints	Р	5	3	2	0.0	0.0	0	0	0	0	0	0	0	0	0	0	0	0	0	0	0	0	0	0	0	W	28-25
10/09	Bears	S	2	2	0	0.0	0.0	0	0	0	0	0	0	0	0	0	0	0	0	0	0	0	0	0	0	0	W	29-22
10/16	at Dolphins	Р	4	2	2	0.0	0.0	1	1	0	0	0	0	0	1	0	0	0	0	0	0	0	0	0	0	0	W	24-16
10/30	Cardinals	S	3	2	1	0.0	0.0	0	0	0	0	0	0	0	1	0	0	0	0	0	0	0	0	0	0	0	W	34-26
11/06	at Commanders	Р	1	1	0	0.0	0.0	0	0	0	0	0	0	0	0	0	0	0	0	0	0	0	0	0	0	0	W	20-17
11/13	at Bills	S	9	6	3	0.0	0.0	0	0	0	0	0	0	0	2	0	0	0	0	0	0	0	0	0	0	0	W	33-30+
11/20	Cowboys	S	2	2	0	0.0	0.0	0	0	0	0	0	0	0	0	0	0	0	0	0	0	0	0	0	0	0	L	3-40
11/24	Patriots	S	2	1	1	0.0	0.0	0	0	0	0	0	0	0	1	0	0	0	0	0	0	0	0	0	0	0	W	33-26
12/04	Jets	S	2	1	1	0.0	0.0	0	0	0	0	0	0	0	1	0	0	0	0	0	0	0	0	0	0	0	W	27-22
12/11	at Lions	S	5	5	0	0.0	0.0	1	0	0	0	0	0	0	0	0	0	0	0	0	0	0	0	0	0	0	L	23-34
12/17	Colts	S	6	5	1	0.0	0.0	0	0	0	0	0	0	0	0	0	1	0	0	0	0	0	0	0	0	0	W	39-36+
12/24	Giants	Р	3	2	1	0.0	0.0	0	0	1	0	0	0	0	0	0	0	0	0	1	1	0	0	0	0	0	W	27-24
01/01	at Packers	Р	2	2	0	0.0	0.0	0	0	0	0	0	0	0	0	0	0	0	0	0	0	0	0	0	0	0	L	17-41
01/08	at Bears	Р	3	3	0	0.0	0.0	0	0	0	0	0	0	0	1	0	0	0	0	0	0	0	0	0	0	0	W	29-13
2022 TO	TALS	17-10	59	44	15	0.0	0.0	2	1	1	0	0	0	0	7	0	1	0	0	1	1	0	0	0	0	0	13-4	

2021 GAME-BY-GAME REGULAR-SEASON STATISTICS (PACKERS)

						т/	CKLE	e			IN	TERC	EDTI	ONE		_	n E	UMB	-,			ST			MIS	· C		
																	_	-						_				
DATE	OPPONENT	P/S	TK	S	Α	SK	YDS	TFL	YDS	QBH	NO	YDS	LG	TD	PD	FF	FR	TD	YDS	TK	S	Α	FF	FR	S	Α	W/L	SCORE
09/12	at Saints	P	1	1	0	0.0	0.0	0	0	0	0	0	0	0	0	0	0	0	0	0	0	0	0	0	0	0	L	3-38
09/20	Lions	P	1	0	1	0.0	0.0	0	0	0	0	0	0	0	0	0	0	0	0	0	0	0	0	0	0	0	W	35-17
09/26	at 49ers	P	0	0	0	0.0	0.0	0	0	0	0	0	0	0	1	0	0	0	0	0	0	0	0	0	0	0	W	30-28
10/03	Steelers	S	3	2	1	0.0	0.0	0	0	0	0	0	0	0	0	0	0	0	0	0	0	0	0	0	0	0	W	27-17
10/10	at Bengals	S	2	2	0	0.0	0.0	0	0	0	0	0	0	0	0	0	0	0	0	1	1	0	0	0	0	0	W	25-22+
10/17	at Bears	P	0	0	0	0.0	0.0	0	0	0	0	0	0	0	0	0	0	0	0	0	0	0	0	0	0	0	W	24-14
10/24	Football Team	S	4	4	0	0.0	0.0	0	0	0	1	0	0	0	1	0	0	0	0	0	0	0	0	0	0	0	W	24-10
10/28	at Cardinals	S	1	0	1	0.0	0.0	0	0	0	0	0	0	0	0	0	0	0	0	0	0	0	0	0	0	0	W	24-21
11/07	at Chiefs	S	5	4	1	0.0	0.0	1	4	0	0	0	0	0	0	0	0	0	0	0	0	0	0	0	0	0	L	7-13
11/14	Seahawks	S	2	2	0	0.0	0.0	0	0	0	0	0	0	0	0	0	0	0	0	0	0	0	0	0	0	0	W	17-0
11/21	at Vikings	P	1	1	0	0.0	0.0	0	0	0	0	0	0	0	0	0	0	0	0	0	0	0	0	0	0	0	L	31-34
11/28	Rams	S	0	0	0	0.0	0.0	0	0	0	0	0	0	0	0	0	0	0	0	0	0	0	0	0	0	0	W	36-28
12/12	Bears	S	2	1	1	0.0	0.0	0	0	0	1	1	1	0	1	0	0	0	0	0	0	0	0	0	0	0	W	45-30
12/19	at Ravens	P	2	2	0	0.0	0.0	0	0	0	0	0	0	0	0	0	0	0	0	0	0	0	0	0	0	0	W	31-30
12/25	Browns	S	1	0	1	0.0	0.0	0	0	0	1	13	13	0	1	0	0	0	0	0	0	0	0	0	0	0	W	24-22
01/02	Vikings	P	4	4	0	0.0	0.0	1	1	0	0	0	0	0	0	0	0	0	0	0	0	0	0	0	0	0	W	37-10
01/09	at Lions	S	1	1	0	0.0	0.0	0	0	0	0	0	0	0	0	0	0	0	0	0	0	0	0	0	0	0	L	30-37
2021 TO		17-10	30	24	6	0.0	0.0	2	5	0	3	14	13	0	4	0	0	0	0	1	1	0	0	0	0	0	13-4	
+ - Overtin	ne																											

						TA	CKLE	S			IN	TERC	EPTI	ONS			0. F	UMB				ST			MIS	C		
DATE	OPPONENT	P/S	TK	S	Α	SK	YDS	TFL	YDS	QBH	NO	YDS	LG	TD	PD	FF	FR	TD	YDS	TK	S	Α	FF	FR	S	Α	W/L	SCORE
09/13	at Vikings	P	2	1	1	0.0	0.0	0	0	0	0	0	0	0	0	0	0	0	0	0	0	0	0	0	0	0	W	43-34
09/20	Lions	S	1	1	0	0.0	0.0	0	0	0	1	7	7	1	2	0	0	0	0	0	0	0	0	0	0	0	W	42-21
09/27	at Saints	P	2	2	0	0.0	0.0	0	0	0	0	0	0	0	0	0	0	0	0	0	0	0	0	0	0	0	W	37-30
10/05	Falcons	P	1	0	1	0.0	0.0	0	0	0	0	0	0	0	0	0	0	0	0	0	0	0	0	0	0	0	W	30-16
10/18	at Buccaneers	S	3	2	1	0.0	0.0	0	0	0	0	0	0	0	0	0	0	0	0	0	0	0	0	0	0	0	L	10-38
10/25	at Texans	S	3	3	0	0.0	0.0	0	0	0	0	0	0	0	1	0	0	0	0	0	0	0	0	0	0	0	W	35-20
11/01	Vikings	P	1	1	0	0.0	0.0	0	0	0	0	0	0	0	0	0	0	0	0	0	0	0	0	0	0	0	L	22-28
11/05	at 49ers	S	1	0	1	0.0	0.0	0	0	0	0	0	0	0	0	0	0	0	0	0	0	0	0	0	0	0	W	34-17
11/15	Jaguars	S	6	6	0	0.0	0.0	0	0	0	0	0	0	0	0	0	0	0	0	0	0	0	0	0	0	0	W	24-20
11/22	at Colts	S	5	4	1	0.0	0.0	0	0	0	0	0	0	0	1	0	0	0	0	0	0	0	0	0	0	0	L	31-34+
11/29	Bears	S	1	1	0	0.0	0.0	0	0	0	0	0	0	0	0	0	0	0	0	0	0	0	0	0	0	0	W	41-25
12/06	Eagles	S	0	0	0	0.0	0.0	0	0	0	0	0	0	0	0	0	0	0	0	0	0	0	0	0	0	0	W	30-16
12/13	at Lions	P	1	1	0	0.0	0.0	0	0	0	0	0	0	0	0	0	0	0	0	0	0	0	0	0	0	0	W	31-24
12/19	Panthers	S	3	3	0	0.0	0.0	0	0	0	0	0	0	0	1	0	0	0	0	1	1	0	0	0	0	0	W	24-16
12/27	Titans	P	4	3	1	0.0	0.0	0	0	0	0	0	0	0	0	0	0	0	0	0	0	0	0	0	0	0	W	40-14
01/03	at Bears	S	6	3	3	0.0	0.0	0	0	0	0	0	0	0	1	0	0	0	0	0	0	0	0	0	0	0	W	35-16
2020 TO	TALS	16-10	40	31	9	0.0	0.0	0	0	0	1	7	7T	1	6	0	0	0	0	1	1	0	0	0	0	0	13-3	
+ - Overtin	ne																											

2019 GAME-BY-GAME REGULAR-SEASON STATISTICS (PACKERS)

																	٠.											
						T/	ACKLE	S			- IN	TERC	EPTI	ONS			0. F	UMB				ST			MIS	C		
DATE	OPPONENT	P/S	TK	S	Α	SK	YDS	TFL	YDS	QBH	NO	YDS	LG	TD	PD	FF	FR	TD	YDS	TK	S	Α	FF	FR	S	Α	W/L	SCORE
09/05	at Bears	P	0	0	0	0.0	0.0	0	0	0	0	0	0	0	0	0	0	0	0	0	0	0	0	0	0	0	W	10-3
09/15	Vikings	P	0	0	0	0.0	0.0	0	0	0	0	0	0	0	0	0	0	0	0	0	0	0	0	0	0	0	W	21-16
09/22	Broncos	P	0	0	0	0.0	0.0	0	0	0	0	0	0	0	0	0	0	0	0	0	0	0	0	0	0	0	W	27-16
09/26	Eagles	P	0	0	0	0.0	0.0	0	0	0	0	0	0	0	0	0	0	0	0	0	0	0	0	0	0	0	L	27-34
10/06	at Cowboys	P	2	2	0	0.0	0.0	0	0	0	1	7	7	0	1	0	0	0	0	0	0	0	0	0	0	0	W	34-24
10/14	Lions	P	4	4	0	0.0	0.0	0	0	0	0	0	0	0	0	0	0	0	0	0	0	0	0	0	0	0	W	23-22
10/20	Raiders	P	2	2	0	0.0	0.0	0	0	0	0	0	0	0	0	0	0	0	0	0	0	0	0	0	0	0	W	42-24
10/27	at Chiefs	P	0	0	0	0.0	0.0	0	0	0	0	0	0	0	1	0	0	0	0	0	0	0	0	0	0	0	W	31-24
11/03	at Chargers	P	3	2	1	0.0	0.0	0	0	0	0	0	0	0	0	0	0	0	0	0	0	0	0	0	0	0	L	11-26
11/10	Panthers	P	0	0	0	0.0	0.0	0	0	0	0	0	0	0	0	0	0	0	0	1	0	1	0	0	0	0	W	24-16
11/24	at 49ers	P	3	3	0	0.0	0.0	0	0	0	0	0	0	0	0	0	0	0	0	0	0	0	0	0	0	0	L	8-37
12/01	at Giants	P	2	2	0	0.0	0.0	0	0	0	0	0	0	0	1	0	0	0	0	1	1	0	0	0	0	0	W	31-13
12/08	Redskins	P	4	4	0	0.0	0.0	0	0	0	0	0	0	0	1	0	0	0	0	0	0	0	0	0	0	0	W	20-15
12/15	Bears	P	6	5	1	0.0	0.0	0	0	1	0	0	0	0	1	1	0	0	0	0	0	0	0	0	0	0	W	21-13
12/23	at Vikings	P	0	0	0	0.0	0.0	0	0	0	0	0	0	0	1	0	0	0	0	0	0	0	0	0	0	0	W	23-10
12/29	at Lions	Р	2	2	0	0.0	0.0	0	0	0	0	0	0	0	0	0	0	0	0	0	0	0	0	0	0	0	W	23-20
2019 TC	OTALS	16-0	28	26	2	0.0	0.0	0	0	1	1	7	7	0	6	1	0	0	0	2	1	1	0	0	0	0	13-3	

2018 GAME-BY-GAME REGULAR-SEASON STATISTICS (EAGLES)

																			.,									
						T	ACKL	ES			ı I	NTERC	EPTI	ONS			0. Fl	JMB				ST			MIS	C		
DATE	OPPONENT	P/S	TK	S	Α	SK	YDS	TFL	YDS	QBH	NO	YDS	LG	TD	PD	FF	FR	TD	YDS	TK	S	Α	FF	FR	S	Α	W/L	SCORE
09/06	Falcons											PRA	CTIC	E SQI	JAD												W	18-12
09/16	at Buccaneers											PRA	CTIC	E SQI	JAD												L	21-27
09/23	Colts											PRA	CTIC	E SQI	JAD											- 1	W	20-16
09/30	at Titans											PRA	CTIC	E SQI	JAD											- 1	L	23-26+
10/07	Vikings											PRA	CTIC	E SQI	JAD												L	21-23
10/11	at Giants											PRA	CTIC	E SQI	JAD												W	34-13
10/21	Panthers											PRA	CTIC	E SQI	JAD												L	17-21
10/28	at Jaguars	Р	0	0	0	0.0	0.0	0	0	0	0	0	0	0	0	0	0	0	0	0	0	0	0	0	0	0	W	24-18
11/11	Cowboys	Р	0	0	0	0.0	0.0	0	0	0	0	0	0	0	0	0	0	0	0	0	0	0	0	0	0	0	L	20-27
11/18	at Saints	Р	4	4	0	0.0	0.0	0	0	0	0	0	0	0	0	0	0	0	0	0	0	0	0	0	0	0	L	7-48
11/25	Giants	S	3	3	0	0.0	0.0	0	0	0	0	0	0	0	0	0	0	0	0	0	0	0	0	0	0	0	W	25-22
12/03	Redskins										DID	NOT F	PLAY	(NON)	I-INJ	URY))										W	28-13
12/09	at Cowboys												INAC	TIVE													L	23-29+
12/16	at Rams	Р	0	0	0	0.0	0.0	0	0	0	0	0	0	0	0	0	0	0	0	0	0	0	0	0	0	0	W	30-23
12/23	Texans												INAC	TIVE													W	32-30
12/30	at Redskins											PRA	CTIC	E SQI	JAD												W	24-0
2018 TC	TALS	5-1	7	7	0	0.0	0.0	0	0	0	0	0	0	0	0	0	0	0	0	0	0	0	0	0	0	0	9-7	

2022 GAME-BY-GAME POSTSEASON STATISTICS (VIKINGS)

						_										,			,									
						T	ACKL	ES			l II	ITERC	EPT	ONS			0. F	UMB				ST			MIS	C		
DATE	OPPONENT	P/S	TK	S	Α	SK	YDS	TFL	YDS	QBH	NO	YDS	LG	TD	PD	FF	FR	TD	YDS	TK	S	Α	FF	FR	S	Α	W/L	SCORE
01/15	Giants	S	4	2	2	0.0	0.0	0	0	0	0	0	0	0	1	0	0	0	0	0	0	0	0	0	0	0	L	24-31
2022 TO	2 IAT	1-1	1	2	2	0.0	0.0	n	Λ	U	n	Λ	n	n	1	n	n	n	U	n	n	n	n	n	n	n	0-1	

2021 GAME-BY-GAME POSTSEASON STATISTICS (PACKERS)

						T.	ACKLE	S			- 1	ITERC	EPT	ONS			0. F	UMB				ST			MI	SC		ľ
DATE	OPPONENT	P/S	TK	S	Α	SK	YDS	TFL	YDS	QBH	NO	YDS	LG	TD	PD	FF	FR	TD	YDS	TK	S	Α	FF	FR	S	Α	W/L	SCORE
01/22	49ers	Р	3	3	0	0.0	0.0	1	1	0	0	0	0	0	0	0	0	0	0	0	0	0	0	0	0	0	L	10-13
2021 TO	TALS	1-0	3	3	0	0.0	0.0	1	1	0	0	0	0	0	0	0	0	0	0	0	0	0	0	0	0	0	0-1	

2020 GAME-BY-GAME POSTSEASON STATISTICS (PACKERS)

						T.	ACKLE	S			ll ll	ITERC	EPTI	ONS			0. F	UMB				ST			MIS	SC		
DATE	OPPONENT	P/S	TK	S	Α	SK	YDS	TFL	YDS	QBH	NO	YDS	LG	TD	PD	FF	FR	TD	YDS	TK	S	Α	FF	FR	S	Α	W/L	SCORE
01/16	Rams	S	8	6	2	0.0	0.0	0	0	0	0	0	0	0	0	0	0	0	0	0	0	0	0	0	0	0	W	32-18
01/24	Buccaneers	S	4	3	1	0.0	0.0	0	0	0	0	0	0	0	0	0	0	0	0	1	1	0	0	0	0	0	L	26-31
2020 TC	TALS	2-2	12	9	3	0.0	0.0	0	0	0	0	0	0	0	0	0	0	0	0	1	1	0	0	0	0	0	1-1	

2019 GAME-BY-GAME POSTSEASON STATISTICS (PACKERS)

						T	ACKL	ES			- 1	ITERC	EPT	ions			0. F	UMB				ST			MIS	C			
DATE	OPPONENT	P/S	TK	S	Α	SK	YDS	TFL	YDS	QBH	NO	YDS	LG	TD	PD	FF	FR	TD	YDS	TK	S	Α	FF	FR	S	Α	W/L	SCORE	
01/12	Seahawks	S	1	1	0	0.0	0.0	0	0	0	0	0	0	0	0	0	0	0	0	0	0	0	0	0	0	0	W	28-23	
01/19	at 49ers	P	0	0	0	0.0	0.0	0	0	0	0	0	0	0	0	0	0	0	0	0	0	0	0	0	0	0	L	20-37	
2019 TO	OTALS	2-1	1	1	0	0.0	0.0	0	0	0	0	0	0	0	0	0	0	0	0	0	0	0	0	0	0	0	1-1		

2018 GAME-BY-GAME POSTSEASON STATISTICS (EAGLES)

						T	ACKL	ES			l II	NTERC	EPT	IONS			0. F	UMB				ST			MIS	C		
DATE	OPPONENT	P/S	TK	S	Α	SK	YDS	TFL	YDS	QBH	NO	YDS	LG	TD	PD	FF	FR	TD	YDS	TK	S	Α	F	FR	S	Α	W/L	SCORE
01/06	at Bears											PRA	CTIC	E SQ	UAD												W	16-15
01/13	at Saints											PRA	CTIC	E SQ	UAD												L	14-20
2018 TO	PIATO		n	n	n	0.0	0.0	n	n	n	n	n	n	n	n	Λ	n	n	n	n	n	n	n	n	n	n	1-1	



17

BORN: December 18, 1997 COLLEGE: San Diego State

HEIGHT: 6-1

WEIGHT: 196

TRENTON THOMPSON

BIRTHPLACE Palm Springs, CA HOW ACQUIRED: FA '23 NFL EXPERIENCE: 1st year

PRO CAREER

- → Has played in one game (no starts) in two-year NFL career (N.Y. Giants 2022; Pittsburgh 2023)
- ◆ Made NFL debut in Week 12 of 2022 (at Dallas)

TRANSACTIONS

- Signed with Pittsburgh on Aug. 2, 2023
- ♦ Waived by N.Y. Giants on July 25, 2023
- Signed with the Giants on Jan. 23, 2023
- Signed to the N.Y. Giants practice squad on Nov. 29, 2022
- → Waived by the Giants on Nov. 25, 2022
- Signed to the N.Y. Giants practice suad on Aug. 31, 2022
- Waived by the Giants on Aug. 30, 2022
- Signed with the N.Y. Giants as an undrafted free agent on May 16, 2022

COLLEGE

- ◆ Played in 57 career games (31 starts) at San Diego State (2016-21)
- Registered 191 tackles (125 solo), 12.0 tackles for loss, 23 pass breakups, four interceptions, 1.0 sack and two forced fumbles
- Backed up three-time All-Mountain West pick Malik Smith for most of the 2016 season as a true freshman
- Sidelined with an injury in 2017, ultimately using his redshirt
- Returned to play in all 13 games in 2018 with eight starts at the boundary warrior position, then started five times in 2019 and four times in 2020
- Returned for a sixth year because of the COVID season in 2020
 Ranked in a tie for fourth in program history in blocked kicks (two)

PERSONAL

♦ Earned two letters and played three years at Palm Springs H.S. (Palm Springs, Calif.)

1 at Cincinnati Bengals, Nov 26, 2023

- Helped the Indians go 24-3 (.889), including a 11-1 (.917) mark in league play over the past two years
- ◆ Led the 2015 squad to a CIF championship
- → Born Dec. 18, 1997, in Palm Springs, Calif.

			II	RENTO	ON T	HO	MPSO	N'S N	FL R	EGUL	AR SE	ASON	DEFE	NSI	VE S	TATIS	TIC	6									
							TA	CKLES	3				NTERC	EPT	IONS			0. F	UMB				ST			MIS	C
DATE	TEAM	GF	GS	TK	S	Α	TFL	YDS	SK	YDS	QBH	NO	YDS	LG	TD	PD	FF	FR	TD	YDS	TK	S	Α	FF	FR	S	Α
2022	Giants	1	C	0	0	0	0	0	0.0	0.0	0	0	0	0	0	0	0	0	0	0	0	0	0	0	0	0	0
2023	Steelers		2	15	13	2	0	0	0.0	0.0	0	1	6	6	0	3	0	0	0	0	0	0	0	0	0	0	0
NFL TO	TALS	(2	15	13	2	0	0	0.0	0.0	0	1	6	6	0	3	0	0	0	0	0	0	0	0	0	0	0

				TREN	ITO	N T	HOMI	PSON'	'S NF	L POS	STSEAS	SON I	DEFEN	ISIVI	E STA	TISTI	CS										
							T	ACKLE	S				NTERO	EPT	IONS			0. F	UMB				ST			MIS	SC
DATE	TEAM	GP	GS	TK	S	Α	TFL	YDS	SK	YDS	QBH	NO	YDS	LG	TD	PD	FF	FR	TD	YDS	TK	S	Α	FF	FR	S	Α
2022	Giants	0	0	0	0	0	0	0	0.0	0.0	0	0	0	0	0	0	0	0	0	0	0	0	0	0	0	0	0
NFL TO	TALS	0	0	0	0	0	0	0	0.0	0.0	0	0	0	0	0	0	0	0	0	0	0	0	0	0	0	0	0

SINGLE-GAME HIGHS: DEFENSIVE

Total Tackles 6 at Cleveland Browns, Nov 19, 2023 Interceptions 1 at Cincinnati Bengals, Nov 26, 2023 Interception Return Yards 6 at Cincinnati Bengals, Nov 26, 2023

Solo Tackles 5 at Circinnati Bengals, Nov 26, 2023

Fasses Defensed 2 at Cleveland Browns, Nov 19, 2023

2023 GAME-BY-GAME REGULAR-SEASON STATISTICS (STEELERS)

																	-		-									
						TA	CKLE	S			- 11	ITERC	EPTI	ONS		- 1	0. FI	JMB				ST			MIS	C		
DATE	OPPONENT	P/S	TK	S	Α	SK	YDS	TFL	YDS	QBH	NO	YDS	LG	TD	PD	FF	FR	TD	YDS	TK	S	Α	FF	FR	S	Α	W/L	SCORE
09/10	49ers											DID	NOT	PLA	Υ												L	7-30
09/18	Browns											DID	NOT	PLA	Y												W	26-22
09/24	at Raiders											DID	NOT	PLA	Y												W	23-18
10/01	at Texans		l									DID	NOT	PLA	Υ											- 1	L	6-30
10/08	Ravens		l									DID	NOT	PLA	Υ											- 1	W	17-10
10/22	at Rams		l									DID	NOT	PLA	Υ											- 1	W	24-17
10/29	Jaguars		l									DID	NOT	PLA	Υ											- 1	L	10-20
11/02	Titans		l									DID	NOT	PLA	Υ											- 1	W	20-16
11/12	Packers	P	0	0	0	0.0	0.0	0	0	0	0	0	0	0	0	0	0	0	0	0	0	0	0	0	0	0	W	23-19
11/19	at Browns	P	6	5	1	0.0	0.0	0	0	0	0	0	0	0	2	0	0	0	0	0	0	0	0	0	0	0	L	10-13
11/26	at Bengals	S	5	5	0	0.0	0.0	0	0	0	1	6	6	0	1	0	0	0	0	0	0	0	0	0	0	0	W	16-10
12/03	Cardinals	S	3	2	1	0.0	0.0	0	0	0	0	0	0	0	0	0	0	0	0	0	0	0	0	0	0	0	L	10-24
12/07	Patriots	P	1	1	0	0.0	0.0	0	0	0	0	0	0	0	0	0	0	0	0	0	0	0	0	0	0	0	L	18-21
2023 TC	TALS	5-2	15	13	2	0.0	0.0	0	0	0	1	6	6	0	3	0	0	0	0	0	0	0	0	0	0	0	7-6	

2022 GAME-BY-GAME REGULAR-SEASON STATISTICS (GIANTS)

							ACKLI					INTER	CED	TION	•		0. FI	IMD	_			ST			MIS			
		D. (0		_					MBG				-						MDG									
DATE	OPPONENT	P/S	TK	S	Α	SK	YDS	TFL	YDS	QBH	NC		LG			FF	FR	TD	YDS	TK	S	Α	HF.	FR	S	Α	W/L	SCORE
09/11	at Titans											PR	ACTI	CE S	QUAD												W	21-20
09/18	Panthers											PR	ACTI	CE S	QUAD												W	19-16
09/26	Cowboys											PR	ACTI	CE S	QUAD												L	16-23
10/02	Bears											PR	ACTI	CE S	QUAD												W	20-12
10/09	at Packers											PR	ACTI	CE S	OUAD												W	27-22
10/16	Ravens											PR	ACTI	CE S	OUAD												W	24-20
10/23	at Jaguars											PR	ACTI	CE S	OUAD												W	23-17
10/30	at Seahawks											PR	ACTI	CF S	OUAD												1	13-27
11/13	Texans														OUAD												w	24-16
11/20	Lions														OUAD												ï	18-31
11/24	at Cowboys	Р	0	0	0	0.0	0.0	0	0	0						0	0	0	ol	0	0	0	0	ol	0	0	ĩ	20-28
12/04	Commanders		ľ	۰	٠	0.0	0.0	٠		0	,				OUAD	٠	٠	U	١	۰	٠	٠	٠	١	U	۳	Ť	20-20
																											- 1	
12/11	Eagles														QUAD												L	22-48
12/18	at Commanders														QUAD												W	20-12
12/24	at Vikings											PR	ACTI	CE S	QUAD												L	24-27
01/01	Colts											PR	ACTI	CE S	QUAD												W	38-10
01/08	at Eagles											PR	ACTI	CE S	QUAD												L	16-22
2022 TO	TALS	1-0	0	0	0	0.0	0.0	0	0	0	() (0) (0 (0	0	0	0	0	0	0	0	0	0	0	9-7-1	

2022 GAME-BY-GAME POSTSEASON STATISTICS (GIANTS)

						T.	ACKLI	ES			I	NTERC	EPT	IONS			0. F	UMB				ST			MIS	C		
DATE	OPPONENT	P/S	TK	S	Α	SK	YDS	TFL	YDS	QBH	NO	YDS	LG	TD	PD	FF	FR	TD	YDS	TK	S	Α	FF	FR	S	Α	W/L	SCORE
01/15	at Vikings											PRA	CTIC	E SC	UAD												W	31-24
01/21	at Eagles											PRA	CTIC	E SC	UAD											- 1	L	7-38
2022 TO	ZALS								n	n	1-1																	



OUARTERBACK

BORN: August 20, 1994 **COLLEGE:** North Carolina

HEIGHT: 6-2

WEIGHT: 220

BIRTHPLACE Mentor OH HOW ACQUIRED: FA '22 NFL EXPERIENCE: 7th year



PRO CAREER

- 2018 Pro Bowl selection
- NFC Offensive Player of the Week (Week 10 of 2018)
 - 2020 PFWA Media Good Guy award
- Career regular-season record as a starter: 31-24 (.564) 2-3 (.400) in '22; 6-3 (.667) in '20; 8-7 (.533) in '19; 11-3 (.786) in '18; 4-8 (.333) in '17
- His .564 career winning percentage is the ninth-highest by an active OB in the League with a minimum of 50 starts
- Has played in 64 games (55 starts) over his six-year NFL career (Chicago, 2017-20; Buffalo, 2021; Pittsburgh, 2022)
- Completed 1,133 of 1,765 passes (64.2 percent) for 11,904 yards and 68 TDs in his career
- Rushed for 1,119 yards on 222 carries (5.0 yds/rush) and 11 TDs
- Completed 1,010-of-1,577 passes (64.0%) for 10,609 yards and 64 TDs for the Bears
- Registered a 87.2 QB rating and also rushed for 1,057 yards and eight TDs on 190 carries for the Bears

MITCH TRUBISKY

- Completed 45-of-72 pass attempts for 502 yards, two touchdowns and a passer rating of 92.5 in two career postseason games
- Completed 289-of-434 passes (66.6%) for 3,223 yards and 24 TDs in 2018 when he became the first Bears quarterback selected to the Pro Bowl since Jim McMahon in 1986
- Threw for a career-best six TD passes vs. Tampa Bay on Sept. 30, 2018 (completed 19-of-26 passes for 354 yards and a 154.6 passer rating)
- Fastest Chicago quarterback to eclipse 10,000 career passing yards
- Set Bears rookie records for completions (196) and yards (2,193) in 2017 Made NFL debut in Week 5 of 2017 (vs. Minnesota)
- Made NFL starting debut in Week 5 of 2017 (vs. Minnesota)

2022 (STEELERS)

- Played in seven games (five starts)
- Completed 117 of 180 passes for 1,252 yards, four TDs and five INTs
- Rushed 19 times for 38 yards and two TDs
- Was voted one of the Steelers' two offensive team captains by his teammates
- Became one of 10 quarterbacks to win in their first career start for the Steelers and one of five quarterbacks to win on the road in their first career start for the Steelers after defeating Cincinnati in overtime in Week 1
- Became the first quarterback to not throw an interception in his Steelers starting debut since Michael Vick in 2015 and the first to not throw an interception in his Steelers starting debut on the road since Jim Miller in 1996
- Achieved an average passer rating of 94.46 in three games of relief for an injured Kenny Pickett (Week 6 vs. Tampa Bay, Week 14 vs. Baltimore and Week 15 at Carolina) by completing 48-of-64 passes for 599 yards, two TDs and three INTs Completed 9-of-12 passes for 144 yards, one TD and a 142.4 passer rating in Week 6 vs. Tampa Bay after entering the game following a third-
- quarter injury to Kenny Pickett His four third-down plays of longer than 11 yards in Week 6 vs. Tampa Bay are the most by a Steelers quarterback since Ben Roethlisberger had
- four at Denver in Week 1 of 2012 Converted a season-high 12-of-16 third-down conversions in Week 15 at Carolina

2021 (BILLS)

- Played in six games (no starts)
- Completed six-of-eight passes for 43 yards
- Rushed for 24 yards on 13 carries, including a 22-yard rush vs. Washington in Week 3

2020 (BEARS)

- Played in 10 games with nine starts, going 6-3
- Threw for 2,055 yards, 16 TDs and eight INTs; also had 33 rushes for 195 yards and a score
- Completed 67.0 percent of his passes during the regular season, tying a Bears single-season record (Brian Hoyer, 2016)
- Completed 20-of-36 passes for 242 yards and three TDs in the Week 1 win at Detroit; threw all three TDs in the fourth quarter with a 143.3 rating in the final quarter; also rushed three times for 26 yards, including a long run of 20 yards Trubisky's three TD passes in the fourth quarter marked the first time since Jay Cutler in 2014 in which a Bears player tossed for three scores in a
- fourth quarter, and marked only the third time in the past 30 years by a Bears QB; also became just the second QB in the past 25 years to throw three TD passes in the fourth quarter of Week 1 (Aaron Rodgers)
- Totaled 290 yards of offense in the Week 14 win over Houston; completed 24-of-33 passes for 267 yards and three TDs and zero interceptions for a 126.7 passer rating: also rushed four times for 23 yards
- Passed for 242 yards, three TDs and two INTs in Week 12 at Green Bay
- Completed 33 passes, the second-most of his career, on 42 attempts for 252 yards in Week 17 vs. the Packers; completed a season-long 53-yard pass to Darnell Mooney
- Accounted for three TDs in the 41-17 win over Jacksonville in Week 16; threw for 265 yards and two TDs on 24-of-35 passing (also rushed for a TD)

UPDATED PLAYER BIOS Steelers

2019 (BEARS)

- ♦ Started 15 games, going 8-7; missed the game vs. Oakland in London due to a shoulder injury
- Finished the season with 3,138 passing yards, marking back-to-back 3,000-yard seasons and becoming just the second Bear to accomplish the feat (Jay Cutler, 2x, 2009.10 and 2014.15)
- Had his best game in the Week 14 win vs. the Cowboys, completing 23-of-31 passes for 244 yards with three passing TDs and one more on the ground to become the first QB in NFL history to complete 70.0+ percent of his passes on 30+ attempts, throw 3+ TD passes, rush for 50+ yards and have a rushing TD in the same game
- ♣ Finished the Cowboys game with a 115.5 passer rating (Bears are 9.1 since the start of last season and 11.2 in his career when he posts a passer rating of 100.0 or higher)
- Accounted for 13 TDs from Weeks 10-14, 11 passing and two rushing
- On Thanksgiving in Detroit, completed 29-of-38 passes for a season-ligh 338 yards with three TDs; marched the offense on a season-long 90-yard scoring drive late in the fourth quarter and connected with David Montgomery on a three-yard TD pass to give the Bears a 24-20 lead
- ◆ Completed 16-of-23 passes for 173 yards and three TDs in the Week 10 win over the Lions with a passer rating of 131.0
- Finished 25-of-31 passing for 231 yards, 3 TDs and 1 INT in the MNF win at Washington in Week 3; completed 20 passes in the first half at Washington as the Bears raced out to a 28-3 halftime lead
- Completed a career-high 34 passes in Week 7 vs. New Orleans, tied for the second most in franchise history; also posted a career-high 54 attempts
 in that game, which tied for third most all time

2018 (BEARS)

- Named to the Pro Bowl, the first Bears quarterback to play in the Pro Bowl since Jim McMahon after the 1985 season
- Started 14 games (11-3 record as starter)
- Completed 289-of-434 (66.6 pct.) passes for 3,223 yards, 24 TDs and 12 INTs
- ◆ Added 421 rushing yards on 68 attempts (6.1 avg) and three TDs; also converted five two-point conversions (one rushing, four passing)
- Rushed for 81 yards on six attempts in Week 7 vs. New England, the eighth-highest by a Bears OB since 1960
- Recorded four 300-yard passing games in 14 regular season contests, tied for the most by a Bears QB in a single season
- Threw for 354 yards and set a career-high in passing TDs (six) and total offense (407) vs. Tampa Bay in Week 4; his six passing TDs ranks second all-time in Bears history and is one off the NFL record
- Threw five TDs to five different receivers in the first half vs. TB, becoming just the second player in league history to do so
- Threw for 13 TDs during Weeks 4-8, the most over a four-game span by a Bears QB since Sid Luckman in 1947
- ◆ Threw for a career-high 355 yards in a Week 10 win vs. Detroit; completed 23-of-30 passes with three TDs and a 148.6 rating
- Recorded a 120.4 passer rating at home vs. Green Bay, the highest QBR by a Bear against the Packers since 2000

 Completed 94.1 parcent (16 of 17) of his passes in the pecced half at San Francisco, the highest exceed half completion percent
- Completed 94.1 percent (16-of-17) of his passes in the second half at San Francisco, the highest second-half completion percentage in the NFL in 2018; also marked the second highest by a Bears quarterback dating back to 1960
 Completed 26-of-43 passes for 303 vards and one touchdown in Wild Card playoff same vs. Philadelphia (1/6/19): 303 vards and 26 completions

are both the most in Bears postseason history

2017 (BEARS)

- + Played in and started 12 games as a rookie
- ◆ Made first career start on MNF (10/9) vs. Minnesota, becoming the first Bears rookie to start at QB since Kyle Orton in 2005
- Completed 196-of-330 passes for 2,193 yards, seven touchdowns and seven interceptions
- ◆ Carried the ball 41 times for 248 yards (6.0 avg) and 2 touchdowns
- Became the first Bears rookie QB to win their first road start since Craig Krenzel in 2004 (vs. BAL 10/15); also became the second rookie quarterback to win a game in Baltimore since the franchise moved from Cleveland to Baltimore in 1996
- Completed 31 of 46 passes for 314 yards in Week 15 at Detroit all Bears rookie records
- ◆ Became the first Bears rookie QB to pass for 300+ yards in a game since Cade McNown threw for 301 yards in 1999 vs. Detroit
- Set Bears franchise rookie records for completions (196) and passing yards (2,193), finished second in attempts (330) and tied for third in touchdown passes (seven)

TRANSACTIONS

- Signed a three-year contract with Pittsburgh on May 18, 2023
- Signed a two-year contract with the Steelers on March 14, 2022
- Signed a one-year contract with Buffalo on March 18, 2021
- → Chicago declined a fifth-year option for 2021
- ♦ Signed a four-year contract with the Bears on July 19, 2017
- Drafted by Chicago in the first round (second overall) of the 2017 NFL Draft

COLLEGE

- Played in 34 games (13 starts) for North Carolina, completing 386-of-572 passes (67.5 pct.) for 4,762 yards, 41 TDs and 10 interceptions in three seasons of action; added 439 rushing yards and eight TDs
- ♦ Finished his UNC career fifth in passing TDs (41), sixth in passing yards (4,762) and seventh in total offense (5,201)
- As a junior in 2016 he started all 13 games in his first season as a starter for the Tar Heels
- + Set UNC single-season records for passing yards (3,748), passing TDs (30) and total offense (4,056) while completing 304-of-477 (68.0) passes
- Set the multi-game school record with 30 consecutive completions over two games (last 18 vs. JMU; first 12 vs. Pitt); also set the school record for most passing vards in consecutive games with 885 (432 vs. JMU; 453 vs. Pitt)
- Had seven games with 3+ passing TDs in 2016 and added 308 rushing yards on 93 attempts (3.3 avg) and five TDs
- + Set career highs with 453 yards and five TDs with zero interceptions on 35-of-46 passing vs. Pitt
- ♦ Completed 31-of-38 passes for 405 yards and three TDs in the 37-35 win at No. 12 Florida State
- Threw for 280 yards and two TDs on 23-of-39 passing vs. Stanford in the Sun Bowl

PERSONAL

- ★ Attended Mentor High School (Mentor, Ohio)
- Named 2016 Mr. Football in the state of Ohio by the Associated Press and honorable-mention Parade All-America
- Most prolific passer in the Greater Cleveland area, becoming the first to pass for more than 9,000 career yards and more than 4,000 yards as a senior
- Rated the No. 1 dual-threat quarterback by 247sports.com and the No. 3 player in Ohio
- Passed for 4,063 yards and 42 TDs as a senior, including 1,593 in four playoff games; ranked among the top 10 passers in Ohio High School history with 9,126 yards and 92 TDs
- Rushed for 1,559 career yards and 33 TDs, averaging 4.1 per carry
- Also served as Mentor's punter in 2012, posted a 40.8 average
- ◆ Full name: Mitchell David Trubisky

COMMUNITY

- Pledged \$10,000 to Allen Robinson's Within Reach Foundation
 Serves on the Pittsburgh Steelers Social Justice Committee

REGULAR SEASON COMPARISON: PASSING - INDIANAPOLIS COLTS

DATE OPP	W/L	GP/GS	С	ATT	YDS.	AVG.	TD	LG	INT	SK	SKYD	RTG
11/21/21 BUF vs. IND	L	Р	3	5	19	3.8	0	8	1	0	0	28.3
TOTALS	0/1	1/0	3	5	19	3.8	0	8	1	0	0	

			N	IITCH TRUE	BISKY'S NF	L REGULAI	R SEASON P	ASSING S	TATISTIC	S				
DATE	TEAM	GP	GS	ATT.	CMP.	PCT.	YDS	AVG.	TD	INT.	LG	SK	LST	RATE
2017	Bears	12	12	330	196	59.4	2,193	6.6	7	7	70	31	196	77.5
2018	Bears	14	14	434	289	66.6	3,223	7.4	24	12	70t	24	143	95.4
2019	Bears	15	15	516	326	63.2	3,138	6.1	17	10	53	38	234	83.0
2020	Bears	10	9	297	199	67.0	2,055	6.9	16	8	53	18	125	93.5
2021	Bills	6	0	8	6	75.0	43	5.4	0	1	15	0	0	47.4
2022	Steelers	7	5	180	117	65.0	1,252	7.0	4	5	45	11	68	81.1
2023	Steelers	4	1	84	51	60.7	463	5.5	3	3	26	4	23	72.7
TOTALS	3	68	56	1,849	1,184	64.0	12,367	6.7	71	46	70T	126	789	85.7

				MITCH TR	MITCH TRUBISKY'S NFL POSTSEASON PASSING STATISTICS													
DATE	TEAM	GP	GS	ATT.	CMP.	PCT.	YDS	AVG.	TD	INT.	LG	SK	LST	RATE				
2018	Bears	1	1	43	26	60.5	303	7.0	1	0	45	2	12	89.6				
2020	Bears	1	1	29	19	65.5	199	6.9	1	0	28	1	8	96.8				
2021	Bills	1	0	0	0	0.0	0	0.0	0	0	0	0	0	0.0				
TOTALS	S	3	2	72	45	62.5	502	7.0	2	0	45	3	20	92.5				

MITCH TRUBISKY'S NFL REGULAR SEASON RUSHING STATISTICS												
DATE	TEAM	NO.	YDS.	AVG.	LG	TD						
2017	Bears	41	248	6.0	46	2						
2018	Bears	68	421	6.2	39	3						
2019	Bears	48	193	4.0	23t	2						
2020	Bears	33	195	5.9	45	1						
2021	Bills	13	24	1.8	22	1						
2022	Steelers	19	38	2.0	9	2						
2023	Steelers	14	53	3.8	15	1						
TOTALS	3	236	1,172	5.0	46	12						

				MITCH TRUBISKY'S NFL POSTSEASON RUSHING S	TATISTICS	
DATE	TEAM	NO.	YDS.	AVG.	LG	TD
2018	Bears	3	9	3.0	6	0
2020	Bears	3	10	3.3	7	0
2021	Bills	3	-2	-0.7	0	0
TOTALS		9	17	1.9	7	0

	MITCH TRUBISKY'S NFL REGULAR SEASON PASSING/RUSHING STATISTICS																		
PASSING										RU:	SHING								
DATE	TEAM	GP	GS	ATT.	CMP.	PCT.	YDS	AVG.	TD	INT.	LG	SK	LST	RATE	NO.	YDS.	AVG.	LG	TD
2017	Bears	12	12	330	196	59.4	2,193	6.6	7	7	70	31	196	77.5	41	248	6.0	46	2
2018	Bears	14	14	434	289	66.6	3,223	7.4	24	12	70t	24	143	95.4	68	421	6.2	39	3
2019	Bears	15	15	516	326	63.2	3,138	6.1	17	10	53	38	234	83.0	48	193	4.0	23t	2
2020	Bears	10	9	297	199	67.0	2,055	6.9	16	8	53	18	125	93.5	33	195	5.9	45	1
2021	Bills	6	0	8	6	75.0	43	5.4	0	1	15	0	0	47.4	13	24	1.8	22	1
2022	Steelers	7	5	180	117	65.0	1,252	7.0	4	5	45	11	68	81.1	19	38	2.0	9	2
2023	Steelers	4	1	84	51	60.7	463	5.5	3	3	26	4	23	72.7	14	53	3.8	15	1
TOTALS		68	56	1,849	1,184	64.0	12,367	6.7	71	46	70T	126	789	85.7	236	1,172	5.0	46	12

			MI	TCH TRU	IBISKYS	NFL P	OSTSEA	SON PA	SSIN	G/RUS	HING	STATI	STICS						
								PASS	ING							RU:	SHING		
DATE	TEAM	GP	GS	ATT.	CMP.	PCT.	YDS	AVG.	TD	INT.	LG	SK	LST	RATE	NO.	YDS.	AVG.	LG	TD
2018	Bears	1	1	43	26	60.5	303	7.0	- 1	0	45	2	12	89.6	3	9	3.0	6	0
2020	Bears	1	1	29	19	65.5	199	6.9	1	0	28	1	8	96.8	3	10	3.3	7	0
2021	Bills	1	0	0	0	0.0	0	0.0	0	0	0	0	0	0.0	3	-2	-0.7	0	0
TOTALS	3	3	2	72	45	62.5	502	7.0	2	0	45	3	20	92.5	9	17	1.9	7	0

SINGLE-GAME HIGHS: QUARTERBACK

Pass Attempts	54 vs. New Orleans Saints, Oct 20, 2019	Passer Rating	154.6 vs. Tampa Bay Buccaneers, Sep 30, 2018
	53 at Green Bay Packers, Dec 15, 2019		148.6 vs. Detroit Lions, Nov 11, 2018
Pass Completions	34 vs. New Orleans Saints, Oct 20, 2019	Rush Attempts	10 vs. Dallas Cowboys, Dec 05, 2019
	33 vs. Green Bay Packers, Jan 03, 2021		10 vs. Minnesota Vikings, Nov 18, 2018
Yards Passing	355 vs. Detroit Lions, Nov 11, 2018	Rushing Yards	81 vs. New England Patriots, Oct 21, 2018
	354 vs. Tampa Bay Buccaneers, Sep 30, 2018		63 vs. Dallas Cowboys, Dec 05, 2019
TD Passes	6 vs. Tampa Bay Buccaneers, Sep 30, 2018	Rushing Average	6.3 vs. Dallas Cowboys, Dec 05, 2019
	3 vs. Houston Texans, Dec 13, 2020		6.3 vs. Cleveland Browns, Dec 24, 2017
	8 more at 3.	Longest Runs	46 at New Orleans Saints, Oct 29, 2017
Long Passes	70t vs. New York Jets, Oct 28, 2018		45 at Atlanta Falcons, Sep 27, 2020
	70 vs. Carolina Panthers, Oct 22, 2017	Rushing TDs	1 vs. New England Patriots, Dec 07, 2023
Completion Percentage	86.2 at San Francisco 49ers, Dec 23, 2018		1 at Carolina Panthers, Dec 18, 2022
	80.6 at Washington Redskins, Sep 23, 2019		10 more at 1.

SINGLE-GAME HIGHS - POSTSEASON: QUARTERBACK

Pass Attempts	43 vs. Philadelphia Eagles, Jan 06, 2019	Completion Percentage	65.5 at New Orleans Saints, Jan 10, 2021
	29 at New Orleans Saints, Jan 10, 2021		60.5 vs. Philadelphia Eagles, Jan 06, 2019
Pass Completions	26 vs. Philadelphia Eagles, Jan 06, 2019	Passer Rating	96.8 at New Orleans Saints, Jan 10, 2021
	19 at New Orleans Saints, Jan 10, 2021		89.6 vs. Philadelphia Eagles, Jan 06, 2019
Yards Passing	303 vs. Philadelphia Eagles, Jan 06, 2019	Rush Attempts	3 vs. New England Patriots, Jan 15, 2022
	199 at New Orleans Saints, Jan 10, 2021		3 at New Orleans Saints, Jan 10, 2021
TD Passes	1 at New Orleans Saints, Jan 10, 2021		3 vs. Philadelphia Eagles, Jan 06, 2019
	1 vs. Philadelphia Eagles, Jan 06, 2019	Rushing Yards	10 at New Orleans Saints, Jan 10, 2021
Long Passes	45 vs. Philadelphia Eagles, Jan 06, 2019		9 vs. Philadelphia Eagles, Jan 06, 2019
	34 vs. Philadelphia Eagles, Jan 06, 2019	Longest Runs	7 at New Orleans Saints, Jan 10, 2021
	31 vs. Philadelphia Eagles, Jan 06, 2019		6 vs. Philadelphia Eagles, Jan 06, 2019
	28 at New Orleans Saints, Jan 10, 2021		4 vs. Philadelphia Eagles, Jan 06, 2019
	27 vs. Philadelphia Eagles, Jan 06, 2019		2 at New Orleans Saints, Jan 10, 2021
			1 at New Orleans Saints, Jan 10, 2021

300-YARD PASSING GAMES (7): REGULAR SEASON

DATE	TEAM	NO.	YDS.	AVG.	LG	TD
12/16/17	at Lions	31	314	10.1	22	1
09/30/18	BUCCANEERS	19	354	18.6	47	6
10/14/18	at Dolphins	22	316	14.4	54	3
10/21/18	PATRIOTS	26	333	12.8	54	2
11/11/18	LIONS	23	355	15.4	55	3
11/28/19	at Lions	29	338	11.7	35	3
12/15/19	at Packers	29	334	11.5	34	1

300-YARD PASSING GAMES (1): POSTSEASON

DATE	TEAM	NO.	YDS.	AVG.	LG	TD
01/06/19	EAGLES	26	303	11.7	45	1

							P.	ASSING							RUSHIN	IG			
DATE	OPPONENT	P/S	ATT	CMP	YDS	PCT	Y/A	Y/C	TD	INT	LG	SK/YD	RATE	ATT	YDS	LG	TD	W/L	SCORE
09/10	49ers							DID N	OT PLA	Y (NO	N-INJU	RY)						L	7-30
09/18	Browns							DID N	OT PLA	Y (NO	N-INJU	RY)						W	26-22
09/24	at Raiders							DID N	OT PLA	Y (NO	N-INJU	RY)						W	23-18
10/01	at Texans	P	5	3	18	60.0	3.6	6.0	0	0	8	0/0	67.1	0	0	0	0	L	6-30
10/08	Ravens							DID N	OT PLA	Y (NO	N-INJU	RY)						W	17-10
10/22	at Rams							DID N	OT PLA	Y (NO	N-INJU	RY)						W	24-17
10/29	Jaguars	Р	27	15	138	55.6	5.1	9.2	1	2	22t	2/15	51.2	3	18	8	0	L	10-20
11/02	Titans							DID N	OT PLA	Y (NO	N-INJU	RY)						W	20-16
11/12	Packers							DID N	OT PLA	Y (NO	N-INJU	RY)						W	23-19
11/19	at Browns							DID N	OT PLA	Y (NO	N-INJU	RY)						L	10-13
11/26	at Bengals							DID N	OT PLA	Y (NO	N-INJU	RY)						W	16-10
12/03	Cardinals	Р	17	11	117	64.7	6.9	10.6	1	0	26	0/0	104.3	3	5	6	0	L	10-24
12/07	Patriots	S	35	22	190	62.9	5.4	8.6	1	1	25t	2/8	74.7	8	30	15	1	L	18-21
2023 TO	TALS	4-1	84	51	463	60.7	5.5	9 1	3	3	26	4/23	72 7	14	53	15	1	7-6	

2022 GAME-BY-GAME REGULAR-SEASON STATISTICS (STEELERS)

													.,						
							PA	SSING							RUSHIN	IG			
DATE	OPPONENT	P/S	ATT	CMP	YDS	PCT	Y/A	Y/C	TD	INT	LG	SK/YD	RATE	ATT	YDS	LG	TD	W/L	SCORE
09/11	at Bengals	S	38	21	194	55.3	5.1	9.2	1	0	32	1/2	78.2	3	9	6	0	W	23-20+
09/18	Patriots	s	33	21	168	63.6	5.1	8.0	1	1	23	3/16	73.8	1	7	7	0	L	14-17
09/22	at Browns	s	32	20	207	62.5	6.5	10.4	0	0	36	1/3	81.1	2	7	6	1	L	17-29
10/02	Jets	s	13	7	84	53.8	6.5	12.0	0	1	26	3/26	41.8	1	1	1	0	L	20-24
10/09	at Bills							DID NO	T PLA	Y (NON	-INJUF	RY)						L	3-38
10/16	Buccaneers	P	12	9	144	75.0	12.0	16.0	1	0	45	1/6	142.4	6	5	9	0	W	20-18
10/23	at Dolphins							DID NO	T PLA	Y (NON	-INJUF	RY)						L	10-16
10/30	at Eagles							DID NO	T PLA	Y (NON	-INJUF	RY)						L	13-35
11/13	Saints							DID NO	T PLA	Y (NON	-INJUF	RY)						W	20-10
11/20	Bengals							DID NO	T PLA	Y (NON	-INJUF	RY)						L	30-37
11/28	at Colts							DID NO	T PLA	Y (NON	-INJUF	RY)						W	24-17
12/04	at Falcons							DID NO	T PLA	Y (NON	-INJUF	RY)						W	19-16
12/11	Ravens	P	30	22	276	73.3	9.2	12.5	1	3	42	1/5	73.1	0	0	0	0	L	14-16
12/18	at Panthers	S	22	17	179	77.3	8.1	10.5	0	0	38	1/10	100.4	6	9	4	1	W	24-16
12/24	Raiders							DID NO	T PLA	Y (NON	-INJUF	RY)						W	13-10
01/01	at Ravens							DID NO	T PLA	Y (NON	-INJUF	RY)						W	16-13
01/08	Browns							DID NO	T PLA	Y (NON	-INJUF	RY)						W	28-14
2022 TO	TALS	7-5	180	117	1,252	65.0	7.0	10.7	4	5	45	11/68	81.1	19	38	9	2	9-8	
+ - Overtin	ne																		

2021 GAME-BY-GAME REGULAR-SEASON STATISTICS (BILLS)

												•							
							PA	SSING							RUSHIN	IG			
DATE	OPPONENT	P/S	ATT	CMP	YDS	PCT	Y/A	Y/C	TD	INT	LG	SK/YD	RATE	ATT	YDS	LG	TD	W/L	SCORE
09/12	Steelers							DID NO	T PLA	(NON	-INJUR	Y)						L	16-23
09/19	at Dolphins	P	0	0	0	0.0	0.0	0.0	0	0	0	0/0	0.0	2	-2	-1	0	W	35-0
09/26	Football Team	P	1	1	1	100.0	1.0	1.0	0	0	1	0/0	79.2	4	19	22	0	W	43-21
10/03	Texans	P	1	1	8	100.0	8.0	8.0	0	0	8	0/0	100.0	4	10	8	1	W	40-0
10/10	at Chiefs							DID NO	T PLAY	(NON	-INJUR	Y)					- 1	W	38-20
10/18	at Titans							DID NO	T PLAY	(NON	-INJUR	Y)					- 1	L	31-34
10/31	Dolphins							DID NO	T PLAY	(NON	-INJUR	Y)					- 1	W	26-11
11/07	at Jaguars								DID NO	T PLA	Y						- 1	L	6-9
11/14	at Jets								DID NO	T PLA	Y						- 1	W	45-17
11/21	Colts	P	5	3	19	60.0	3.8	6.3	0	1	8	0/0	28.3	0	0	0	0	L	15-41
11/25	at Saints	P	0	0	0	0.0	0.0	0.0	0	0	0	0/0	0.0	0	0	0	0	W	31-6
12/06	Patriots							DID NO	T PLAY	(NON	-INJUR	Y)					- 1	L	10-14
12/12	at Buccaneers							DID NO	T PLAY	(NON	-INJUR'	Y)						L	27-33+
12/19	Panthers							DID NO	T PLAY	(NON	-INJUR	Y)						W	31-14
12/26	at Patriots							DID NO	T PLAY	(NON	-INJUR	Y)						W	33-21
01/02	Falcons							DID NO	T PLAY	(NON	-INJUR	Y)						W	29-15
01/09	Jets	Р	1	1	15	100.0	15.0	15.0	0	Ò	15	0/0	118.8	3	-3	-1	0	W	27-10
2021 TO	TALS	6-0	8	6	43	75.0	5.4	7.2	0	1	15	0/0	47.4	13	24	22	1	11-6	
+ - Overtin	ne																		

							P/	ASSING							RUSHII	1G			
DATE	OPPONENT	P/S	ATT	CMP	YDS	PCT	Y/A	Y/C	TD	INT	LG	SK/YD	RATE	ATT	YDS	LG	TD	W/L	SCORE
09/13	at Lions	S	36	20	242	55.6	6.7	12.1	3	0	27t	1/28	104.2	3	26	20	0	W	27-23
09/20	Giants	S	28	18	190	64.3	6.8	10.6	2	2	28t	4/21	78.0	4	16	12	0	W	17-13
09/27	at Falcons	S	22	13	128	59.1	5.8	9.8	1	1	19	2/9	71.8	1	45	45	0	W	30-26
10/04	Colts							DID NO	OT PLA	Y (NO	N-INJL	IRY)						L	11-19
10/08	Buccaneers							DID NO	OT PLA	Y (NO	N-INJL	IRY)						W	20-19
10/18	at Panthers							DID NO	OT PLA	Y (NO	N-INJL	IRY)						W	23-16
10/26	at Rams							DID NO	OT PLA	Y (NO	N-INJL	IRY)						L	10-24
11/01	Saints	P	0	0	0	0.0	0.0	0.0	0	0	0	0/0	0.0	1	3	3	0	L	23-26+
11/08	at Titans							(ON INA	CTIVE	LIST						- 1	L	17-24
11/16	Vikings							(ON INA	CTIVE	LIST						- 1	L	13-19
11/29	at Packers	S	46	26	242	56.5	5.3	9.3	3	2	20	3/13	74.7	3	10	11	0	L	25-41
12/06	Lions	S	34	26	267	76.5	7.9	10.3	1	0	21	2/18	108.3	3	6	3	0	L	30-34
12/13	Texans	S	33	24	267	72.7	8.1	11.1	3	0	35	3/26	126.7	4	23	9	0	W	36-7
12/20	at Vikings	S	21	15	202	71.4	9.6	13.5	1	1	35	1/4	97.7	8	34	8	0	W	33-27
12/27	at Jaguars	S	35	24	265	68.6	7.6	11.0	2	1	30	1/2	97.9	2	10	6t	1	W	41-17
01/03	Packers	S	42	33	252	78.6	6.0	7.6	0	1	53	1/4	81.7	4	22	13	0	L	16-35
2020 TC	TALS	10-9	297	199	2,055	67.0	6.9	10.3	16	8	53	18/125	93.5	33	195	45	1	8-8	

2019 GAME-BY-GAME REGULAR-SEASON STATISTICS (BEARS)

				20	13 uniii	LDIU	IVINIT I	LUUL	III JLI	13011	JINII	טוונט (טוו	nnoj						
							P/	ASSING							RUSHII	NG			
DATE	OPPONENT	P/S	ATT	CMP	YDS	PCT	Y/A	Y/C	TD	INT	LG	SK/YD	RATE	ATT	YDS	LG	TD	W/L	SCORE
09/05	Packers	S	45	26	228	57.8	5.1	8.8	0	1	27	5/20	62.1	3	11	7	0	L	3-10
09/15	at Broncos	S	27	16	120	59.3	4.4	7.5	0	0	25	0/0	70.0	1	8	8	0	W	16-14
09/23	at Redskins	S	31	25	231	80.6	7.5	9.2	3	1	36t	3/23	116.5	1	2	2	0	W	31-15
09/29	Vikings	S	3	2	9	66.7	3.0	4.5	0	0	6	0/0	70.1	0	0	0	0	W	16-6
10/06	at Raiders								IN	ACTIVE								L	21-24
10/20	Saints	S	54	34	251	63.0	4.6	7.4	2	0	28	2/16	86.3	0	0	0	0	L	25-36
10/27	Chargers	S	35	23	253	65.7	7.2	11.0	0	1	35	4/27	75.1	4	10	11	0	L	16-17
11/03	at Eagles	S	21	10	125	47.6	6.0	12.5	0	0	53	3/23	66.6	2	15	8	0	L	14-22
11/10	Lions	S	23	16	173	69.6	7.5	10.8	3	0	33	5/28	131.0	3	8	3	0	W	20-13
11/17	at Rams	S	43	24	190	55.8	4.4	7.9	1	1	19	1/2	65.1	1	4	4	0	L	7-17
11/24	Giants	S	41	25	278	61.0	6.8	11.1	1	2	49	2/8	69.0	7	18	12	1	W	19-14
11/28	at Lions	S	38	29	338	76.3	8.9	11.7	3	1	35	1/7	118.1	4	4	2	0	W	24-20
12/05	Cowboys	S	31	23	244	74.2	7.9	10.6	3	1	33	2/13	115.5	10	63	23t	1	W	31-24
12/15	at Packers	S	53	29	334	54.7	6.3	11.5	1	2	34	3/15	64.5	4	29	9	0	L	13-21
12/22	Chiefs	S	34	18	157	52.9	4.6	8.7	0	0	20	3/24	65.4	6	20	8	0	L	3-26
12/29	at Vikings	S	37	26	207	70.3	5.6	8.0	0	0	32	4/28	84.0	2	1	1	0	W	21-19
2019 TO	TALS	15-15	516	326	3,138	63.2	6.1	9.6	17	10	53	38/234	83.0	48	193	23T	2	8-8	

2018 GAME-BY-GAME REGULAR-SEASON STATISTICS (BEARS)

							P/	SSING							RUSHII	1G			
DATE	OPPONENT	P/S	ATT	CMP	YDS	PCT	Y/A	Y/C	TD	INT	LG	SK/YD	RATE	ATT	YDS	LG	TD	W/L	SCORE
09/09	at Packers	S	35	23	171	65.7	4.9	7.4	0	0	33	4/16	77.2	7	32	9	1	L	23-24
09/17	Seahawks	S	34	25	200	73.5	5.9	8.0	2	2	18	2/15	83.0	5	24	17	0	W	24-17
09/23	at Cardinals	S	35	24	220	68.6	6.3	9.2	0	1	39	3/26	73.5	2	8	7	0	W	16-14
09/30	Buccaneers	S	26	19	354	73.1	13.6	18.6	6	0	47	1/10	154.6	3	53	26	0	W	48-10
10/14	at Dolphins	S	31	22	316	71.0	10.2	14.4	3	1	54	2/13	122.5	8	47	28	0	L	28-31+
10/21	Patriots	S	50	26	333	52.0	6.7	12.8	2	2	54	2/14	69.8	6	81	39	1	L	31-38
10/28	Jets	S	29	16	220	55.2	7.6	13.8	2	0	70t	2/4	102.7	6	51	13	0	W	24-10
11/04	at Bills	S	20	12	135	60.0	6.8	11.3	1	1	26	1/9	76.0	1	6	6	0	W	41-9
11/11	Lions	S	30	23	355	76.7	11.8	15.4	3	0	55	1/7	148.6	3	18	8	1	W	34-22
11/18	Vikings	S	31	20	165	64.5	5.3	8.3	1	2	18t	1/5	61.9	10	43	13	0	W	25-20
11/22	at Lions								INA	ACTIVE								W	23-16
12/02	at Giants								INA	ACTIVE								L	27-30+
12/09	Rams	S	30	16	110	53.3	3.7	6.9	1	3	17	1/10	33.3	6	23	13	0	W	15-6
12/16	Packers	S	28	20	235	71.4	8.4	11.8	2	0	30	1/3	120.4	3	16	14	0	W	24-17
12/23	at 49ers	S	29	25	246	86.2	8.5	9.8	1	0	43	3/11	113.5	5	3	3	0	W	14-9
12/30	at Vikings	S	26	18	163	69.2	6.3	9.1	0	0	40	0/0	85.9	3	16	12	0	W	24-10
2018 TO	TALS	14-14	434	289	3,223	66.6	7.4	11.2	24	12	70T	24/143	95.4	68	421	39	3	12-4	
+ - Overtin	ne																		

							PA	SSING							RUSHII	VG			
DATE	OPPONENT	P/S	ATT	CMP	YDS	PCT	Y/A	Y/C	TD	INT	LG	SK/YD	RATE	ATT	YDS	LG	TD	W/L	SCORE
09/10	Falcons							DID NO	T PLA	10N) Y	N-INJU	RY)						L	17-23
09/17	at Buccaneers							DID NO	T PLA	10N) Y	N-INJU	RY)						L	7-29
09/24	Steelers							DID NO	T PLA	10N) Y	N-INJU	RY)						W	23-17+
09/28	at Packers							DID NO	T PLA	10N) Y	N-INJU	RY)						L	14-35
10/09	Vikings	S	25	12	128	48.0	5.1	10.7	1	1	20t	1/7	60.1	3	22	13	0	L	17-20
10/15	at Ravens	S	16	8	113	50.0	7.1	14.1	1	0	27t	4/23	94.0	4	32	19	0	W	27-24+
10/22	Panthers	S	7	4	107	57.1	15.3	26.8	0	0	70	4/22	101.8	5	3	7	0	W	17-3
10/29	at Saints	S	32	14	164	43.8	5.1	11.7	0	1	45	2/14	46.9	3	53	46	0	L	12-20
11/12	Packers	S	35	21	297	60.0	8.5	14.1	1	0	46t	5/29	97.0	0	0	0	0	L	16-23
11/19	Lions	S	30	18	179	60.0	6.0	9.9	1	0	22	1/3	88.1	6	53	19	0	L	24-27
11/26	at Eagles	S	33	17	147	51.5	4.5	8.6	0	2	19	2/13	38.3	4	12	11	0	L	3-31
12/03	49ers	S	15	12	102	80.0	6.8	8.5	1	0	21	2/17	117.2	4	19	9	0	L	14-15
12/10	at Bengals	S	32	25	271	78.1	8.5	10.8	1	0	36	2/21	112.4	2	5	4t	1	W	33-7
12/16	at Lions	S	46	31	314	67.4	6.8	10.1	1	3	22	2/8	66.8	2	3	5	0	L	10-20
12/24	Browns	S	23	14	193	60.9	8.4	13.8	0	0	40	5/32	87.8	7	44	14	1	W	20-3
12/31	at Vikings	S	36	20	178	55.6	4.9	8.9	0	0	30	1/7	69.0	1	2	2	0	L	10-23
2017 TO	TALS	12-12	330	196	2,193	59.4	6.6	11.2	7	7	70	31/196	77.5	41	248	46	2	5-11	

^{+ -} Overtime



BIRTHPLACE Sacramento, CA HOW ACQUIRED: FA '23 NFL EXPERIENCE: 4th year

TRANSACTIONS: Selected by Atlanta Falcons in the fourth round (119th overall) of the 2020 NFL Draft...Waived by Falcons, Aug. 13, 2023...Claimed via waivers by Chicago Bears, Aug. 14, 2023...Waived by Bears, Aug. 29, 2023...Signed by Las Vegas Raiders to practice squad, Sept. 19, 2023.

HEIGHT: 6-3

WEIGHT: 232

BORN: August 28, 1997

COLLEGE: Fresno State

				MYKA	AL WA	LKE	R'S N	IFL R	EGUL	AR SI	EASON	DEI	ENSI	VE ST	ATIS	TICS	,										
							TAC	KLES				- 1	NTER	CEPTI	ONS			O. FL	IMB				ST			MIS	C
DATE	DATE TEAM GP GS TK S A TFL YDS SK YDS QBH NO YDS LG TD PD FF FR TD YDS TK S A FF FR S A 2020 Falcons 16 6 39 26 13 1 7 0.0 0.0 2 0 0 0 0 1 1 0 0 0 6 5 1 0 0 0 0															Α											
2020 Falcons 16 6 39 26 13 1 7 0.0 0.0 2 0 0 0 0 1 1 0 0 0 6 5 1 0 0 0															0												
2021	Falcons	17	2	28	15	13	0	0	0.0	0.0	1	1	66	66t	1	4	0	1	0	4	7	2	5	0	0	0	0
2022	Falcons	16	12	107	56	51	4	23	1.0	9.0	1	2	33	21	0	6	1	0	0	0	0	0	0	0	0	0	0
2023	Raiders	0	0	0	0	0	0	0	0.0	0.0	0	0	0	0	0	0	0	0	0	0	0	0	0	0	0	0	0
				·			Wer	nt fron	n Las	Vegas	s to Pit	tsbu	gh.														
2023	Steelers	1	1	20	12	8	1	0	0.0	0.0	0	1	30	30	0	1	0	0	0	0	0	0	0	0	0	0	0
2023	TOTAL	1	1	20	12	8	1	0	0.0	0.0	0	1	30	30	0	1	0	0	0	0	0	0	0	0	0	0	0
NFL TO	TALS	50	21	194	109	85	6	30	1.0	9.0	4	4	129	66T	1	12	2	1	0	4	13	7	6	0	0	0	0

SINGLE-GAME HIGHS: DEFENSIVE

Total Tackles	11 vs. Carolina Panthers, Oct 30, 2022	Tackles For Loss	2 vs. New Orleans Saints, Sep 11, 2022
	11 at Tampa Bay Buccaneers, Oct 09, 2022		1 vs. Arizona Cardinals, Dec 03, 2023
	2 more at 11.		3 more at 1.
Solo Tackles	8 vs. Carolina Panthers, Oct 30, 2022	Interceptions	1 at Washington Commanders, Nov 27, 2022
	8 vs. Cleveland Browns, Oct 02, 2022		1 at Los Angeles Rams, Sep 18, 2022
	1 more at 8.		1 more at 1.
Sacks	1.0 vs. New Orleans Saints, Sep 11, 2022	Interception Return Yards	66 at Carolina Panthers, Dec 12, 2021
Passes Defensed	2 at Washington Commanders, Nov 27, 2022		21 at Los Angeles Rams, Sep 18, 2022
	2 vs. Chicago Bears, Nov 20, 2022	Special Teams Tackles	2 vs. Denver Broncos, Nov 08, 2020
Forced Fumbles	1 vs. New Orleans Saints, Sep 11, 2022		1 at Buffalo Bills, Jan 02, 2022
	1 vs. Chicago Bears, Sep 27, 2020		10 more at 1.
Fumble Recoveries	1 at Tampa Bay Buccaneers, Sep 19, 2021	Longest Opp Fumble Return	4 at Tampa Bay Buccaneers, Sep 19, 2021

2023 GAME-BY-GAME REGULAR-SEASON STATISTICS (RAIDERS/STEELERS)

						T	ACKLE	S			- I	NTER	EPT	ION	S		0	. Fl	IMB				ST			MIS	C		
DATE	OPPONENT	P/S	TK	S	Α	SK	YDS	TFL	YDS	QBH	NO	YDS	LG	TE) PD	F	F F	R	TD Y	/DS	TK	S	Α	FF	FR	S	Α	W/L	SCORE
09/10	at Broncos											NC	10 T	I RO	STER													W	17-16
09/17	at Bills											NC	10 T	I RO	STER													L	10-38
09/24	Steelers											PR/	ACTIO	CE S	QUAI)												L	18-23
10/01	at Chargers											PR/	ACTIO	CE S	QUAI)												L	17-24
10/09	Packers											PR/	CTIC	CE S	QUAI)												W	17-13
10/15	Patriots											PR/	CTIC	CE S	QUAI)												W	21-17
10/22	at Bears											PR/	CTIC	CE S	QUAI)												L	12-30
											Wen	t from	Raid	lers	to St	ee	lers.												
12/03	Cardinals	S	10	7	3	0.0	0.0	1	0	0	0	0	0	(0 (0	0	0	0	0	0	0	0	0	0	0	L	10-24
2023 TO	TALS	1-1	10	7	3	0.0	0.0	1	0	0	0	0	0	(0 (0	0	0	0	0	0	0	0	0	0	0	3-5	

2022 GAME-BY-GAME REGULAR-SEASON STATISTICS (FALCONS)

						TA	CKLES				- II	ITERC	EPT	ONS			0. F	UMB				ST			MIS			
DATE	OPPONENT	P/S	TK	S	Α	SK	YDS	TFL	YDS	QBH	NO	YDS	LG	TD	PD	FF	FR	TD	YDS	TK	S	Α	FF	FR	S	Α	W/L	SCORE
09/11	Saints	S	6	4	2	1.0	9.0	2	19	1	0	0	0	0	0	1	0	0	0	0	0	0	0	0	0	0	L	26-27
09/18	at Rams	S	7	5	2	0.0	0.0	0	0	0	1	21	21	0	1	0	0	0	0	0	0	0	0	0	0	0	L	27-31
09/25	at Seahawks	S	9	8	1	0.0	0.0	0	0	0	0	0	0	0	1	0	0	0	0	0	0	0	0	0	0	0	W	27-23
10/02	Browns	S	11	8	3	0.0	0.0	0	0	0	0	0	0	0	0	0	0	0	0	0	0	0	0	0	0	0	W	23-20
10/09	at Buccaneers	S	11	6	5	0.0	0.0	0	0	0	0	0	0	0	0	0	0	0	0	0	0	0	0	0	0	0	L	15-21
10/16	49ers											ON IN	ACTI	VE LI	ST												W	28-14
10/23	at Bengals	S	4	0	4	0.0	0.0	0	0	0	0	0	0	0	0	0	0	0	0	0	0	0	0	0	0	0	L	17-35
10/30	Panthers	S	11	8	3	0.0	0.0	1	1	0	0	0	0	0	0	0	0	0	0	0	0	0	0	0	0	0	W	37-34+
11/06	Chargers	S	9	4	5	0.0	0.0	0	0	0	0	0	0	0	0	0	0	0	0	0	0	0	0	0	0	0	L	17-20
11/10	at Panthers	S	8	5	3	0.0	0.0	0	0	0	0	0	0	0	0	0	0	0	0	0	0	0	0	0	0	0	L	15-25
11/20	Bears	S	8	3	5	0.0	0.0	1	3	0	0	0	0	0	2	0	0	0	0	0	0	0	0	0	0	0	W	27-24
11/27	at Commanders	S	9	1	8	0.0	0.0	0	0	0	1	12	12	0	2	0	0	0	0	0	0	0	0	0	0	0	L	13-19
12/04	Steelers	S	8	2	6	0.0	0.0	0	0	0	0	0	0	0	0	0	0	0	0	0	0	0	0	0	0	0	L	16-19
12/18	at Saints	Р	3	0	3	0.0	0.0	0	0	0	0	0	0	0	0	0	0	0	0	0	0	0	0	0	0	0	L	18-21
12/24	at Ravens	Р	1	1	0	0.0	0.0	0	0	0	0	0	0	0	0	0	0	0	0	0	0	0	0	0	0	0	L	9-17
01/01	Cardinals	Р	1	1	0	0.0	0.0	0	0	0	0	0	0	0	0	0	0	0	0	0	0	0	0	0	0	0	W	20-19
01/08	Buccaneers	Р	1	0	1	0.0	0.0	0	0	0	0	0	0	0	0	0	0	0	0	0	0	0	0	0	0	0	W	30-17
2022 TO	TALS	16-12	107	56	51	1.0	9.0	4	23	1	2	33	21	0	6	1	0	0	0	0	0	0	0	0	0	0	7-10	

+ - Overtime

2021 GAME-BY-GAME REGULAR-SEASON STATISTICS (FALCONS)

																	,		,									
						TA	CKLE	S			- 11	NTER	CEPTIO	ONS			O. FI	UMB				T			MIS	C		
DATE	OPPONENT	P/S	TK	S	Α	SK	YDS	TFL	YDS	QBH	NO	YDS	LG	TD	PD	FF	FR	TD	YDS	TK	S	Α	FF	FR	S	Α	W/L	SCORE
09/12	Eagles	P	1	0	1	0.0	0.0	0	0	0	0	0	0	0	0	0	0	0	0	1	0	1	0	0	0	0	L	6-32
09/19	at Buccaneers	P	1	0	1	0.0	0.0	0	0	0	0	0	0	0	0	0	1	0	4	1	1	0	0	0	0	0	L	25-48
09/26	at Giants	P	0	0	0	0.0	0.0	0	0	0	0	0	0	0	1	0	0	0	0	1	0	1	0	0	0	0	W	17-14
10/03	Football Team	P	0	0	0	0.0	0.0	0	0	0	0	0	0	0	0	0	0	0	0	1	0	1	0	0	0	0	L	30-34
10/10	Jets	P	0	0	0	0.0	0.0	0	0	0	0	0	0	0	0	0	0	0	0	0	0	0	0	0	0	0	W	27-20
10/24	at Dolphins	P	0	0	0	0.0	0.0	0	0	0	0	0	0	0	0	0	0	0	0	0	0	0	0	0	0	0	W	30-28
10/31	Panthers	P	0	0	0	0.0	0.0	0	0	0	0	0	0	0	0	0	0	0	0	0	0	0	0	0	0	0	L	13-19
11/07	at Saints	P	1	0	1	0.0	0.0	0	0	0	0	0	0	0	0	0	0	0	0	0	0	0	0	0	0	0	W	27-25
11/14	at Cowboys	P	2	2	0	0.0	0.0	0	0	0	0	0	0	0	0	0	0	0	0	0	0	0	0	0	0	0	L	3-43
11/18	Patriots	P	1	0	1	0.0	0.0	0	0	0	0	0	0	0	0	0	0	0	0	1	0	1	0	0	0	0	L	0-25
11/28	at Jaguars	S	11	6	5	0.0	0.0	0	0	1	0	0	0	0	1	0	0	0	0	1	0	1	0	0	0	0	W	21-14
12/05	Buccaneers	P	0	0	0	0.0	0.0	0	0	0	0	0	0	0	0	0	0	0	0	0	0	0	0	0	0	0	L	17-30
12/12	at Panthers	P	0	0	0	0.0	0.0	0	0	0	1	66	66	1	1	0	0	0	0	0	0	0	0	0	0	0	W	29-21
12/19	at 49ers	P	0	0	0	0.0	0.0	0	0	0	0	0	0	0	0	0	0	0	0	0	0	0	0	0	0	0	L	13-31
12/26	Lions	P	5	4	1	0.0	0.0	0	0	0	0	0	0	0	0	0	0	0	0	0	0	0	0	0	0	0	W	20-16
01/02	at Bills	S	1	1	0	0.0	0.0	0	0	0	0	0	0	0	1	0	0	0	0	1	1	0	0	0	0	0	L	15-29
01/09	Saints	P	5	2	3	0.0	0.0	0	0	0	0	0	0	0	0	0	0	0	0	0	0	0	0	0	0	0	L	20-30
2021 TO	TALS	17-2	28	15	13	0.0	0.0	0	0	1	1	66	66T	1	4	0	1	0	4	7	2	5	0	0	0	0	7-10	

2020 GAME-BY-GAME REGULAR-SEASON STATISTICS (FALCONS)

																	•											
						TA	CKLE	S			IN	TERC	EPTI	ONS			0. FI	UMB				ST			MIS	C		
DATE	OPPONENT	P/S	TK	S	Α	SK	YDS	TFL	YDS	QBH	NO	YDS	LG	TD	PD	FF	FR	TD	YDS	TK	S	Α	FF	FR	S	Α	W/L	SCORE
09/13	Seahawks	Р	3	1	2	0.0	0.0	0	0	0	0	0	0	0	0	0	0	0	0	0	0	0	0	0	0	0	L	25-38
09/20	at Cowboys	P	6	3	3	0.0	0.0	0	0	0	0	0	0	0	0	0	0	0	0	0	0	0	0	0	0	0	L	39-40
09/27	Bears	S	8	6	2	0.0	0.0	1	7	1	0	0	0	0	0	1	0	0	0	0	0	0	0	0	0	0	L	26-30
10/05	at Packers	S	2	2	0	0.0	0.0	0	0	0	0	0	0	0	0	0	0	0	0	0	0	0	0	0	0	0	L	16-30
10/11	Panthers	Р	1	0	1	0.0	0.0	0	0	0	0	0	0	0	0	0	0	0	0	0	0	0	0	0	0	0	L	16-23
10/18	at Vikings	S	0	0	0	0.0	0.0	0	0	1	0	0	0	0	0	0	0	0	0	0	0	0	0	0	0	0	W	40-23
10/25	Lions	Р	3	2	1	0.0	0.0	0	0	0	0	0	0	0	0	0	0	0	0	0	0	0	0	0	0	0	L	22-23
10/29	at Panthers	Р	0	0	0	0.0	0.0	0	0	0	0	0	0	0	0	0	0	0	0	0	0	0	0	0	0	0	W	25-17
11/08	Broncos	Р	1	1	0	0.0	0.0	0	0	0	0	0	0	0	0	0	0	0	0	2	2	0	0	0	0	0	W	34-27
11/22	at Saints	S	2	2	0	0.0	0.0	0	0	0	0	0	0	0	1	0	0	0	0	0	0	0	0	0	0	0	L	9-24
11/29	Raiders	S	0	0	0	0.0	0.0	0	0	0	0	0	0	0	0	0	0	0	0	0	0	0	0	0	0	0	W	43-6
12/06	Saints	S	4	3	1	0.0	0.0	0	0	0	0	0	0	0	0	0	0	0	0	1	1	0	0	0	0	0	L	16-21
12/13	at Chargers	Р	4	4	0	0.0	0.0	0	0	0	0	0	0	0	0	0	0	0	0	1	1	0	0	0	0	0	L	17-20
12/20	Buccaneers	P	0	0	0	0.0	0.0	0	0	0	0	0	0	0	0	0	0	0	0	1	1	0	0	0	0	0	L	27-31
12/27	at Chiefs	Р	3	1	2	0.0	0.0	0	0	0	0	0	0	0	0	0	0	0	0	1	0	1	0	0	0	0	L	14-17
01/03	at Buccaneers	P	2	1	1	0.0	0.0	0	0	0	0	0	0	0	0	0	0	0	0	0	0	0	0	0	0	0	L	27-44
2020 TO	TALS	16-6	39	26	13	0.0	0.0	1	7	2	0	0	0	0	1	1	0	0	0	6	5	1	0	0	0	0	4-12	



HEIGHT: 6-0 **WEIGHT: 179** BORN: June 12, 1995 COLLEGE: Alahama CORNERBACK

BIRTHPLACE Tueson A7 HOW ACQUIRED: FA '22 NFL EXPERIENCE: 6th year

PRO CAREER

Has played in 67 games (61 starts) over his four-year NFL career (Buffalo 2018-21; Pittsburgh 2022)

EVI WALLACE

- Has registered 267 tackles (204 solo), 43 passes defensed, seven tackles for loss, two quarterback hits, 10 interceptions and one fumble recovery
- His 61 starts as an undrafted free agent rank ninth among cornerbacks and 22nd among defensive backs in the League since 2011
- Tied for second in games started by an undrafted free agent over a five year span since 2011 (CB Brandon Browner, 61, 2011-15; DT Poona Ford, 64, 2018-22)
- Tied for 14th in games started by undrafted free agents over the first five years of their career since 2011
- Made NFL debut in Week 1 of 2018 (at N.Y. Jets)
- Made NFL starting debut in Week 1 of 2018 (at N.Y. Jets)

2022 (STEELERS)

- ♦ Played in 15 regular-season games (nine starts)
- Registered 48 tackles (33 solo) and 13 passes defensed (second-most on the team)
- Caught a career-best four interceptions to rank second on the team, tied-11th overall in the NFL and tied-fifth in the NFL among cornerbacks
- Recorded his first interception of the season against his former team when he picked off QB Josh Allen in Week 5 at Buffalo
- Caught interceptions in back-to-back games for the first time with one a piece in Week 10 vs. New Orleans and Week 12 vs. Cincinnati
- Tied his career-high three passes defensed in a single game in Week 10 vs. New Orleans
- Picked off QB Deshaun Watson in the second quarter in Week 18 vs. Cleveland

2021 (BILLS)

- Played in and started all 17 regular-season games
- Led Buffalo with 10 passes defensed and ranked third on the Bills with two interceptions
- Registered a career-best three takeaways (added a fumble recovery)
- Recorded 58 tackles (47 solo) and one TFL
- Registered his first career postseason interception (vs. New England, Jan. 15, 2022)

2020 (BILLS)

- ◆ Played in and started 12 regular-season games
- Recorded 48 tackles (34 solo), one TFL, one quarterback hit, two interceptions and eight passes defensed
- Posted first career sack (Lamar Jackson) in playoff game vs. Baltimore (Jan. 16, 2021)
- Sealed victory at Pittsburgh (Dec. 13, 2020) with a fourth quarter interception
- Registered a career-high 10 tackles at San Francisco (Dec. 7)
- Collected a career-best three passes defensed vs. Pittsburgh (Dec. 13)

2019 (BILLS)

- Played in and started all 16 regular-season games
- Recorded a career-best 76 tackles (66 solo), a career-high four TFL, two interceptions and nine passes defensed
- Registered his first career interception in the final seconds of a 17-10 victory at Pittsburgh (Dec. 15, 2019)
- Picked off QB Sam Darnold in Week 17 vs. New York Jets for his second interception of the season

2018 (BILLS)

- Played in and started seven regular-season games after spending the first few weeks of the season on the practice squad
- Recorded 37 tackles (24 solo), one tackle for loss, one quarterback hit and three passes defensed

TRANSACTIONS

- Signed a two-year contract with Pittsburgh on Mar. 15, 2022
- Signed a one-year contract with Buffalo on Mar. 17, 2021
- Signed a one-year contract with the Bills on Mar. 10, 2020
- Promoted to the Buffalo active roster on Nov. 6, 2018 Signed to the Bills practice squad on Sept. 3, 2018
- Waived by Buffalo on Sept. 1, 2018
- Signed with the Bills as an undrafted free agent on May 1, 2018

COLLEGE

- A former walk-on at Alabama, Wallace not only earned a scholarship with the Crimson Tide but also a starting role on their National Championship squad in 2017 (alongside current Steelers' safety Minkah Fitzpatrick)
- Played in 25 games for Alabama and registered 59 tackles, 38 solo, 4.5 TFL, 2.0 sacks, three interceptions and 20 passes defensed
- Registered 48 tackles, including 4.5 tackles for loss (-22 yards) and two sacks (-18 yards) as a senior in 2017
- Paced the Tide in pass breakups with 15 and led the SEC in passes defensed with 18 in 2017
- Finished 21st nationally in passes defended and was selected as a semifinalist for the Jim Thorpe Award, joining teammate Minkah Fitzpatrick on
- Tied for second on the team in interceptions with three, one of which he returned for a touchdown, in 2017
- Tabbed a Second Team All-SEC honoree by the Associated Press in 2017

PERSONAL

- ◆ Attended Tucson High School (Tucson, Ariz.)
- Son of Wendy and the late Walter Wallace, he has a younger brother, Lawrence
- In 2020 offseason, teamed up with the American Cancer Society to raise money and aware during a live stream event of him playing Fortnite with former Bills and Alabama teammates
- Lost an aunt to breast cancer and grandfather to prostate cancer
- ◆ Earned his degree in business with a sales certification

COMMUNITY

- ♦ Hosted a youth football camp and combine during the 2023 offseason
- ♦ Donated daycare supplies to a local Pittsburgh daycare during the 2023 offseason
- Visited the daycare to assemble the donations and spend time with the children
 Hosts a golf tournament to raise funds for his foundation
- Volunteered at Buffalo City Mission, a shelter that provides shelter, hot meals, counseling and recuperative care to the homeless by serving meals.
- Reads to children at daycares and centers
- Levi Wallace Foundation: Helping to bridge the gap in marginalized communities by providing the youth with impactful opportunities, resources, and
 programs that will not only maximize their potential, but directly highlight their growth

REGULAR SEASON COMPARISON: DEFENSIVE - INDIANAPOLIS COLTS

				TACKLES									MISC	
DATE OPP	W/L	GP/GS	TOT	SOLO	ASST	SACK	YDS.	INT	TFL	PD	QBH	TD	FF	FR
11/21/21 BUF vs. INI) L	S	4	3	1	0.0	0.0	0	0	0	0	0	0	0
11/28/22 PIT @ IND	W	S	5	3	2	0.0	0.0	0	0	2	0	0	0	0
TOTALS	1/1	2/2	9	6	3	0.0	0.0	0	0	2	0	0	0	0

POSTSEASON COMPARISON: DEFENSIVE - INDIANAPOLIS COLTS

				T.	ACKLES									MISC	
DATE	OPP	W/L	GP/GS	TOT	SOLO	ASST	SACK	YDS.	INT	TFL	PD	QBH	TD	FF	FR
1/9/21	BUF vs. IND	W	S	3	3	0	0.0	0.0	0	1	0	0	0	1	0
TOTALS		1/0	1/1	3	3	0	0.0	0.0	0	1	0	0	0	1	0

				LEVI	WAL	LACI	e's n	FL RE	GULA	IR SE	ASON	DEFI	NSIV	E ST	ATIS	TICS											
							TAC	KLES					NTERC	EPT	ONS			O. FU	МВ				ST			MI	SC
DATE	TEAM	GP	GS	TK	S	Α	TFL	YDS	SK	YDS	QBH	NO	YDS	LG	TD	PD	FF	FR	TD	YDS	TK	S	Α	FF	FR	S	Α
2018	Bills	7	7	37	24	13	1	1	0.0	0.0	1	0	0	0	0	3	0	0	0	0	0	0	0	0	0	0	0
2019	Bills	16	16	76	66	10	4	4	0.0	0.0	0	2	2	2	0	9	0	0	0	0	0	0	0	0	0	0	0
2020	Bills	12	12	48	34	14	1	2	0.0	0.0	1	2	0	0	0	8	0	0	0	0	0	0	0	0	0	0	0
2021	Bills	17	17	58	47	11	1	4	0.0	0.0	0	2	29	15	0	10	0	1	0	0	0	0	0	0	0	0	0
2022	Steelers	15	9	48	33	15	0	0	0.0	0.0	0	4	6	3	0	13	0	0	0	0	0	0	0	0	0	0	0
2023	Steelers	12	6	28	22	6	0	0	0.0	0.0	0	2	0	0	0	10	0	0	0	0	0	0	0	0	0	0	0
NFL TO	TALS	79	67	295	226	69	7	11	0.0	0.0	2	12	37	15	0	53	0	1	0	0	0	0	0	0	0	0	0

				I	EVI.	WA	LLACI	'S NE	L PO	STSEA	SON I	DEFE	NSIVE	STA	TISTI	CS											
							T.A	CKLES	\$				NTERC	EPT	ONS			0. F	UMB				ST			MIS	SC
DATE	TEAM	GP	GS	TK	S	Α	TFL	YDS	SK	YDS	QBH	NO	YDS	LG	TD	PD	FF	FR	TD	YDS	TK	S	Α	FF	FR	S	Α
2019	Bills	0	0	0	0	0	0	0	0.0	0.0	0	0	0	0	0	0	0	0	0	0	0	0	0	0	0	0	0
2020	Bills	3	3	12	8	4	2	11	1.0	11.0	1	0	0	0	0	0	1	0	0	0	0	0	0	0	0	0	0
2021	Bills	2	2	11	8	3	1	2	0.0	0.0	0	1	0	0	0	1	0	0	0	0	0	0	0	0	0	0	0
NFL TO	TALS	5	5	23	16	7	3	13	1.0	11.0	1	1	0	0	0	1	1	0	0	0	0	0	0	0	0	0	0

SINGLE-GAME HIGHS: DEFENSIVE

Total Tackles	10 at San Francisco 49ers, Dec 07, 2020 10 at Miami Dolphins, Sep 20, 2020	Tackles For Loss	1 at Jacksonville Jaguars, Nov 07, 2021 1 vs. New York Jets. Sep 13, 2020
Solo Tackles	8 at New York Giants, Sep 15, 2019		5 more at 1.
	7 at San Francisco 49ers, Dec 07, 2020	Interceptions	2 at Las Vegas Raiders, Sep 24, 2023
	3 more at 7.		1 vs. Cleveland Browns, Jan 08, 2023
Passes Defensed	4 at Las Vegas Raiders, Sep 24, 2023		9 more at 1.
	3 vs. New Orleans Saints, Nov 13, 2022	Interception Return Yards	15 at New York Jets, Nov 14, 2021
	1 more at 3.		14 at Miami Dolphins, Sep 19, 2021
Fumble Recoveries	1 at Jacksonville Jaguars, Nov 07, 2021		

SINGLE-GAME HIGHS - POSTSEASON: DEFENSIVE

Total Tackles 6 at Kansas City Chiefs, Jan 23, 2022 Forced Fumbles 1 vs. Indianapolis Colts, Jan 09, 2021 6 vs. Baltimore Ravens, Jan 16, 2021 Tackles For Loss 1 at Kansas City Chiefs, Jan 23, 2022 5 vs. New England Patriots, Jan 15, 2022 1 vs. Baltimore Ravens, Jan 16, 2021 3 at Kansas City Chiefs, Jan 24, 2021 1 vs. Indianapolis Colts, Jan 09, 2021 3 vs. Indianapolis Colts, Jan 09, 2021 Interceptions 1 vs. New England Patriots, Jan 15, 2022 Solo Tackles 4 at Kansas City Chiefs, Jan 23, 2022 4 vs. New England Patriots, Jan 15, 2022

2 at Kansas City Chiefs, Jan 24, 2021
Sacks 1.0 vs. Baltimore Ravens, Jan 16, 2021
Passes Defensed 1 vs. New England Patriots, Jan 15, 2022

3 vs. Baltimore Ravens, Jan 16, 2021 3 vs. Indianapolis Colts, Jan 09, 2021

2023 GAME-BY-GAME REGULAR-SEASON STATISTICS (STEELERS)

						T/	ACKLE	S			- IN	ITERC	EPTI	ONS			0. F	UMB				ST			MIS	C		
DATE	OPPONENT	P/S	TK	S	Α	SK	YDS	TFL	YDS	QBH	NO	YDS	LG	TD	PD	FF	FR	TD	YDS	TK	S	Α	FF	FR	S	Α	W/L	SCORE
09/10	49ers	S	3	2	1	0.0	0.0	0	0	0	0	0	0	0	0	0	0	0	0	0	0	0	0	0	0	0	L	7-30
09/18	Browns	Р	5	5	0	0.0	0.0	0	0	0	0	0	0	0	0	0	0	0	0	0	0	0	0	0	0	0	W	26-22
09/24	at Raiders	S	6	4	2	0.0	0.0	0	0	0	2	0	0	0	4	0	0	0	0	0	0	0	0	0	0	0	W	23-18
10/01	at Texans	S	4	4	0	0.0	0.0	0	0	0	0	0	0	0	2	0	0	0	0	0	0	0	0	0	0	0	L	6-30
10/08	Ravens	S	3	3	0	0.0	0.0	0	0	0	0	0	0	0	1	0	0	0	0	0	0	0	0	0	0	0	W	17-10
10/22	at Rams	S	3	0	3	0.0	0.0	0	0	0	0	0	0	0	0	0	0	0	0	0	0	0	0	0	0	0	W	24-17
10/29	Jaguars											ONIN	IACT	IVE L	.IST											- 1	L	10-20
11/02	Titans	Р	0	0	0	0.0	0.0	0	0	0	0	0	0	0	2	0	0	0	0	0	0	0	0	0	0	0	W	20-16
11/12	Packers	Р	1	1	0	0.0	0.0	0	0	0	0	0	0	0	0	0	0	0	0	0	0	0	0	0	0	0	W	23-19
11/19	at Browns	S	0	0	0	0.0	0.0	0	0	0	0	0	0	0	0	0	0	0	0	0	0	0	0	0	0	0	L	10-13
11/26	at Bengals	Р	0	0	0	0.0	0.0	0	0	0	0	0	0	0	1	0	0	0	0	0	0	0	0	0	0	0	W	16-10
12/03	Cardinals	Р	2	2	0	0.0	0.0	0	0	0	0	0	0	0	0	0	0	0	0	0	0	0	0	0	0	0	L	10-24
12/07	Patriots	Р	1	1	0	0.0	0.0	0	0	0	0	0	0	0	0	0	0	0	0	0	0	0	0	0	0	0	L	18-21
2023 TO	TALS	12-6	28	22	6	0.0	0.0	0	0	0	2	0	0	0	10	0	0	0	0	0	0	0	0	0	0	0	7-6	

2022 GAME-BY-GAME REGULAR-SEASON STATISTICS (STEELERS)

						TA	CKLES	\$			- IN	TERC	EPTI	ONS			O. Fl	UMB				ST			MIS	C		
DATE	OPPONENT	P/S	TK	S	Α	SK	YDS	TFL	YDS	QBH	NO	YDS	LG	TD	PD	FF	FR	TD	YDS	TK	S	Α	FF	FR	S	Α	W/L	SCORE
09/11	at Bengals	Р	3	2	1	0.0	0.0	0	0	0	0	0	0	0	1	0	0	0	0	0	0	0	0	0	0	0	W	23-20+
09/18	Patriots	Р	1	1	0	0.0	0.0	0	0	0	0	0	0	0	0	0	0	0	0	0	0	0	0	0	0	0	L	14-17
09/22	at Browns	Р	3	2	1	0.0	0.0	0	0	0	0	0	0	0	1	0	0	0	0	0	0	0	0	0	0	0	L	17-29
10/02	Jets	S	3	1	2	0.0	0.0	0	0	0	0	0	0	0	0	0	0	0	0	0	0	0	0	0	0	0	L	20-24
10/09	at Bills	S	3	2	1	0.0	0.0	0	0	0	1	0	0	0	2	0	0	0	0	0	0	0	0	0	0	0	L	3-38
10/16	Buccaneers											ON IN	ACTI	VE L	IST												W	20-18
10/23	at Dolphins	S	3	2	1	0.0	0.0	0	0	0	0	0	0	0	0	0	0	0	0	0	0	0	0	0	0	0	L	10-16
10/30	at Eagles											ON IN	ACTI	VE L	IST												L	13-35
11/13	Saints	S	5	5	0	0.0	0.0	0	0	0	1	0	0	0	3	0	0	0	0	0	0	0	0	0	0	0	W	20-10
11/20	Bengals	S	4	3	1	0.0	0.0	0	0	0	1	3	3	0	2	0	0	0	0	0	0	0	0	0	0	0	L	30-37
11/28	at Colts	S	5	3	2	0.0	0.0	0	0	0	0	0	0	0	2	0	0	0	0	0	0	0	0	0	0	0	W	24-17
12/04	at Falcons	Р	6	3	3	0.0	0.0	0	0	0	0	0	0	0	0	0	0	0	0	0	0	0	0	0	0	0	W	19-16
12/11	Ravens	Р	3	3	0	0.0	0.0	0	0	0	0	0	0	0	0	0	0	0	0	0	0	0	0	0	0	0	L	14-16
12/18	at Panthers	S	2	2	0	0.0	0.0	0	0	0	0	0	0	0	0	0	0	0	0	0	0	0	0	0	0	0	W	24-16
12/24	Raiders	S	3	2	1	0.0	0.0	0	0	0	0	0	0	0	1	0	0	0	0	0	0	0	0	0	0	0	W	13-10
01/01	at Ravens	Р	3	2	1	0.0	0.0	0	0	0	0	0	0	0	0	0	0	0	0	0	0	0	0	0	0	0	W	16-13
01/08	Browns	S	1	0	1	0.0	0.0	0	0	0	1	3	3	0	1	0	0	0	0	0	0	0	0	0	0	0	W	28-14
2022 TO	TALS	15-9	48	33	15	0.0	0.0	0	0	0	4	6	3	0	13	0	0	0	0	0	0	0	0	0	0	0	9-8	

+ - Overtime

						TA	CKLE	S			- 11	ITERC	EPTI	ONS			0. Fl	JMB				ST			MIS	C		
DATE	OPPONENT	P/S	TK	S	Α	SK	YDS	TFL	YDS	QBH	NO	YDS	LG	TD	PD	FF	FR	TD	YDS	TK	S	Α	FF	FR	S	Α	W/L	SCORE
09/12	Steelers	S	4	4	0	0.0	0.0	0	0	0	0	0	0	0	1	0	0	0	0	0	0	0	0	0	0	0	L	16-23
09/19	at Dolphins	S	2	2	0	0.0	0.0	0	0	0	1	14	14	0	2	0	0	0	0	0	0	0	0	0	0	0	W	35-0
09/26	Football Team	S	2	2	0	0.0	0.0	0	0	0	0	0	0	0	0	0	0	0	0	0	0	0	0	0	0	0	W	43-21
10/03	Texans	S	2	2	0	0.0	0.0	0	0	0	0	0	0	0	1	0	0	0	0	0	0	0	0	0	0	0	W	40-0
10/10	at Chiefs	S	6	5	1	0.0	0.0	0	0	0	0	0	0	0	0	0	0	0	0	0	0	0	0	0	0	0	W	38-20
10/18	at Titans	S	3	3	0	0.0	0.0	0	0	0	0	0	0	0	- 1	0	0	0	0	0	0	0	0	0	0	0	L	31-34
10/31	Dolphins	S	5	5	0	0.0	0.0	0	0	0	0	0	0	0	1	0	0	0	0	0	0	0	0	0	0	0	W	26-11
11/07	at Jaguars	S	7	6	1	0.0	0.0	- 1	4	0	0	0	0	0	1	0	1	0	0	0	0	0	0	0	0	0	L	6-9
11/14	at Jets	S	2	2	0	0.0	0.0	0	0	0	1	15	15	0	1	0	0	0	0	0	0	0	0	0	0	0	W	45-17
11/21	Colts	S	4	3	1	0.0	0.0	0	0	0	0	0	0	0	0	0	0	0	0	0	0	0	0	0	0	0	L	15-41
11/25	at Saints	S	3	1	2	0.0	0.0	0	0	0	0	0	0	0	0	0	0	0	0	0	0	0	0	0	0	0	W	31-6
12/06	Patriots	S	3	1	2	0.0	0.0	0	0	0	0	0	0	0	0	0	0	0	0	0	0	0	0	0	0	0	L	10-14
12/12	at Buccaneers	S	2	1	1	0.0	0.0	0	0	0	0	0	0	0	0	0	0	0	0	0	0	0	0	0	0	0	L	27-33+
12/19	Panthers	S	4	4	0	0.0	0.0	0	0	0	0	0	0	0	1	0	0	0	0	0	0	0	0	0	0	0	W	31-14
12/26	at Patriots	S	1	1	0	0.0	0.0	0	0	0	0	0	0	0	0	0	0	0	0	0	0	0	0	0	0	0	W	33-21
01/02	Falcons	S	5	3	2	0.0	0.0	0	0	0	0	0	0	0	1	0	0	0	0	0	0	0	0	0	0	0	W	29-15
01/09	Jets	S	3	2	1	0.0	0.0	0	0	0	0	0	0	0	0	0	0	0	0	0	0	0	0	0	0	0	W	27-10
2021 TC	TALS	17-17	58	47	11	0.0	0.0	1	4	0	2	29	15	0	10	0	1	0	0	0	0	0	0	0	0	0	11-6	

^{+ -} Overtime

2020 GAME-BY-GAME REGULAR-SEASON STATISTICS (BILLS)

																	- 1-		-,									
						TA	CKLE	S			- IN	TERC	EPTI	ONS			0. F	UMB				ST			MIS	C		
DATE	OPPONENT	P/S	TK	S	Α	SK	YDS	TFL	YDS	QBH	NO	YDS	LG	TD	PD	FF	FR	TD	YDS	TK	S	Α	FF	FR	S	Α	W/L	SCORE
09/13	Jets	S	2	2	0	0.0	0.0	1	2	0	0	0	0	0	0	0	0	0	0	0	0	0	0	0	0	0	W	27-17
09/20	at Dolphins	S	10	7	3	0.0	0.0	0	0	0	0	0	0	0	1	0	0	0	0	0	0	0	0	0	0	0	W	31-28
09/27	Rams	S	9	6	3	0.0	0.0	0	0	0	1	0	0	0	1	0	0	0	0	0	0	0	0	0	0	0	W	35-32
10/04	at Raiders	S	1	0	1	0.0	0.0	0	0	0	0	0	0	0	0	0	0	0	0	0	0	0	0	0	0	0	W	30-23
10/13	at Titans											DID	NOT	PLA	Υ												L	16-42
10/19	Chiefs											DID	NOT	PLA	Υ												L	17-26
10/25	at Jets											DID	NOT	PLA	Υ												W	18-10
11/01	Patriots	S	2	2	0	0.0	0.0	0	0	0	0	0	0	0	0	0	0	0	0	0	0	0	0	0	0	0	W	24-21
11/08	Seahawks	S	0	0	0	0.0	0.0	0	0	0	0	0	0	0	1	0	0	0	0	0	0	0	0	0	0	0	W	44-34
11/15	at Cardinals											DID	NOT	PLA	Υ												L	30-32
11/29	Chargers	S	7	3	4	0.0	0.0	0	0	0	0	0	0	0	0	0	0	0	0	0	0	0	0	0	0	0	W	27-17
12/07	at 49ers	S	10	7	3	0.0	0.0	0	0	1	0	0	0	0	0	0	0	0	0	0	0	0	0	0	0	0	W	34-24
12/13	Steelers	S	1	1	0	0.0	0.0	0	0	0	1	0	0	0	3	0	0	0	0	0	0	0	0	0	0	0	W	26-15
12/19	at Broncos	S	2	2	0	0.0	0.0	0	0	0	0	0	0	0	1	0	0	0	0	0	0	0	0	0	0	0	W	48-19
12/28	at Patriots	S	1	1	0	0.0	0.0	0	0	0	0	0	0	0	1	0	0	0	0	0	0	0	0	0	0	0	W	38-9
01/03	Dolphins	S	3	3	0	0.0	0.0	0	0	0	0	0	0	0	0	0	0	0	0	0	0	0	0	0	0	0	W	56-26
2020 TC	TALS	12-12	48	34	14	0.0	0.0	1	2	1	2	0	0	0	8	0	0	0	0	0	0	0	0	0	0	0	13-3	

2019 GAME-BY-GAME REGULAR-SEASON STATISTICS (BILLS)

																	•		•									
						TA	CKLE:	S			IN	TERC	EPTI	ONS			0. F	UMB				ST			MIS	C		
DATE	OPPONENT	P/S	TK	S	Α	SK	YDS	TFL	YDS	QBH	NO	YDS	LG	TD	PD	FF	FR	TD	YDS	TK	S	Α	FF	FR	S	Α	W/L	SCORE
09/08	at Jets	S	5	4	1	0.0	0.0	0	0	0	0	0	0	0	2	0	0	0	0	0	0	0	0	0	0	0	W	17-16
09/15	at Giants	S	8	8	0	0.0	0.0	0	0	0	0	0	0	0	1	0	0	0	0	0	0	0	0	0	0	0	W	28-14
09/22	Bengals	S	2	2	0	0.0	0.0	0	0	0	0	0	0	0	0	0	0	0	0	0	0	0	0	0	0	0	W	21-17
09/29	Patriots	S	6	4	2	0.0	0.0	0	0	0	0	0	0	0	1	0	0	0	0	0	0	0	0	0	0	0	L	10-16
10/06	at Titans	S	3	2	- 1	0.0	0.0	0	0	0	0	0	0	0	0	0	0	0	0	0	0	0	0	0	0	0	W	14-7
10/20	Dolphins	S	7	7	0	0.0	0.0	0	0	0	0	0	0	0	1	0	0	0	0	0	0	0	0	0	0	0	W	31-21
10/27	Eagles	S	4	4	0	0.0	0.0	1	1	0	0	0	0	0	1	0	0	0	0	0	0	0	0	0	0	0	L	13-31
11/03	Redskins	S	4	3	1	0.0	0.0	0	0	0	0	0	0	0	0	0	0	0	0	0	0	0	0	0	0	0	W	24-9
11/10	at Browns	S	8	7	1	0.0	0.0	1	3	0	0	0	0	0	0	0	0	0	0	0	0	0	0	0	0	0	L	16-19
11/17	at Dolphins	S	4	3	1	0.0	0.0	0	0	0	0	0	0	0	0	0	0	0	0	0	0	0	0	0	0	0	W	37-20
11/24	Broncos	S	4	4	0	0.0	0.0	1	0	0	0	0	0	0	0	0	0	0	0	0	0	0	0	0	0	0	W	20-3
11/28	at Cowboys	S	6	5	1	0.0	0.0	0	0	0	0	0	0	0	1	0	0	0	0	0	0	0	0	0	0	0	W	26-15
12/08	Ravens	S	4	4	0	0.0	0.0	0	0	0	0	0	0	0	0	0	0	0	0	0	0	0	0	0	0	0	L	17-24
12/15	at Steelers	S	6	5	1	0.0	0.0	0	0	0	1	0	0	0	1	0	0	0	0	0	0	0	0	0	0	0	W	17-10
12/21	at Patriots	S	3	2	1	0.0	0.0	1	0	0	0	0	0	0	0	0	0	0	0	0	0	0	0	0	0	0	L	17-24
12/29	Jets	S	2	2	0	0.0	0.0	0	0	0	1	2	2	0	1	0	0	0	0	0	0	0	0	0	0	0	L	6-13
2019 TO	TALS	16-16	76	66	10	0.0	0.0	4	4	0	2	2	2	0	9	0	0	0	0	0	0	0	0	0	0	0	10-6	

						TA	CKLES				IN.	TERCI	EPTI	DNS		(). FL	IMB				ST			MIS	C		
DATE	OPPONENT	P/S	TK	S	Α	SK	YDS '	TFL	YDS	QBH	NO	YDS	LG	TD I	PD	FF	FR	TD Y	DS	TK	S	Α	FF	FR	S	Α	W/L	SCORE
09/09	at Ravens											PRAC	TICE	SQUA	٩D												L	3-47
09/16	Chargers										- 1	PRAC	TICE	SQUA	۸D												L	20-31
09/23	at Vikings										- 1	PRAC'	TICE	SQUA	۸D												W	27-6
09/30	at Packers		l								- 1	PRAC	TICE	SQUA	۸D												L	0-22
10/07	Titans		l								- 1	PRAC	TICE	SQUA	۸D												W	13-12
10/14	at Texans		l								- 1	PRAC	TICE	SQUA	۸D												L	13-20
10/21	at Colts		l								- 1	PRAC	TICE	SQUA	۸D												L	5-37
10/29	Patriots		l								- 1	PRAC	TICE	SQUA	۸D												L	6-25
11/04	Bears		l								- 1	PRAC	TICE	SQUA	۸D												L	9-41
11/11	at Jets	S	1	0	1	0.0	0.0	0	0	0	0	0	0	0	1	0	0	0	0	0	0	0	0	0	0	0	W	41-10
11/25	Jaguars	S	5	4	1	0.0	0.0	0	0	0	0	0	0	0	0	0	0	0	0	0	0	0	0	0	0	0	W	24-21
12/02	at Dolphins	S	4	2	2	0.0	0.0	0	0	0	0	0	0	0	0	0	0	0	0	0	0	0	0	0	0	0	L	17-21
12/09	Jets	S	6	5	1	0.0	0.0	0	0	0	0	0	0	0	1	0	0	0	0	0	0	0	0	0	0	0	L	23-27
12/16	Lions	S	6	3	3	0.0	0.0	1	1	0	0	0	0	0	0	0	0	0	0	0	0	0	0	0	0	0	W	14-13
12/23	at Patriots	S	8	4	4	0.0	0.0	0	0	0	0	0	0	0	0	0	0	0	0	0	0	0	0	0	0	0	L	12-24
12/30	Dolphins	S	7	6	1	0.0	0.0	0	0	1	0	0	0	0	1	0	0	0	0	0	0	0	0	0	0	0	W	42-17
2018 TC	TALS	7-7	37	24	13	0.0	0.0	1	1	1	0	0	0	0	3	0	0	0	0	0	0	0	0	0	0	0	6-10	



HEIGHT: 5-8 WEIGHT: 215

BORN: November 1, 1998 COLLEGE: Oklahoma State BIRTHPLACE Cottonwoods Heights LIT HOW ACQUIRED: LIDEA '22

NFL EXPERIENCE: 2nd year

RUNNING BACK JAYLEN WARREN

PRO CAREER

- Has played in 16 games (no starts)
- Made NFL debut in Week 1 of 2022 (at Cincinnati)

2022 (STEELERS)

- ♦ Played in 16 regular-season games
- Rushed 77 times for 379 yards and one touchdown
- Added on 28 receptions for 214 yards
- Ranked sixth in rushing yards by an undrafted free agent running back in 2022
- Broke off runs of 10-plus yards 11 times, including three in Week 8 at Philadelphia
- Caught a pass for 26 yards, his longest reception and the longest by a Steelers running back of the season, in Week 10 vs. New Orleans
- Was inactive Week 12 at Indianapolis due to injury
- Punched in his first career touchdown in Week 15 at Carolina on a two-yard run
- Had a season-long 31-yard run in Week 17 at Baltimore to contribute to his total of 98 all-purpose yards

TRANSACTIONS

Signed as an undrafted free agent with Pittsburgh on May 2, 2022

COLLEGE

- A JUCO product (Snow College, 2018) who played two years at Utah State (2019-20) before transferring to Oklahoma State for his final collegiate season (2021)
- Rushed for 2,126 yards and 19TDs on 407 carrries (5.0 yards/rush) in 29 career college games
- Named the 2021 Big 12 Offensive Newcomer of the Year by the league's head coaches
- Voted as a captain by his teammates at the end of his lone season in Stillwater
- One of seven finalists for the 2021 Polynesian College Football Player of the Year Award
- Finished 2021 ranked in top 25 among all FBS players with 1,216 rushing yards and 11 carries of at least 20 yards
- Ranked 28th in the FBS with 1,441 yards from scrimmage in 2021
- His '21 season rushing total tied for 19th-most in a single season in school history
- Started the final 12 games of the year and played in all 14, although he was available for just the first two snaps with no carries due to an injury in the Big 12 Championship game

Scored 11 rushing TDs on the year

- Finished with five 100-yard rushing performances, including 218 vs. Boise State, 193 vs. Texas, 125 vs. Baylor, 123 vs. Kansas State and 113 vs. TCU
- Had OSU's longest rush (75-yard TD run at Boise State) and reception (52-yard catch vs. K-State) of the year
- Had two of the top six single-game rushing yardage totals in the Big 12, including No. 2 (218 at Boise State) and No. 6 (193 at Texas)
- Received five Big 12 weekly honors, which marked two more than any other player in the conference

PERSONAL

- Derrell Jaylen Warren was born Nov. 1, 1998, in Clinton, North Carolina
- Son of Derrick and Salaneta Warren
- Graduated with a degree in sociology
- Named the 2016 Deseret News' Mr. Football and the Salt Lake Tribune Player of the Year after leading East to an undefeated 14-0 season and second consecutive Class 4A state championship
- Helped the Leopards lead the nation in rushing with 6,797 yards (485.5 ypg)
- Totaled 3,099 yards rushing during his senior season to shatter the 37-year-old single-season state rushing record, while becoming the first player in the history of Utah high school football to ever reach the 3,000-yard mark
- Tied a single-season state record with 38 rushing touchdowns as a senior in 2016

			JAYLEN	WARREN'S	NFL REGUL	AR SEASON	RUSHING/	RECEIVIN	IG STATISTI	CS			
					RU	SHING				REC	EIVING		
DATE	TEAM	GP	GS	NO.	YDS.	AVG.	LG	TD	NO.	YDS.	AVG.	LG	TD
2022	Steelers	16	0	77	379	4.9	31	1	28	214	7.6	26	0
2023	Steelers	13	0	109	612	5.6	74t	3	42	272	6.5	30	0
NFL TO	TALS	29	0	186	991	5.3	74T	4	70	486	6.9	30	0

			JAYLEN	WARREN'S	NFL REGI	ILAR SEAS	ON RETURN	STATISTICS	S			
			KICKO	F RETURNS					PUNT RET	TURNS		
DATE	TEAM	RET.	YDS.	AVG.	LG	TD	NO.	FC	YDS.	AVG.	LG	TD
2022	Steelers	0	0	0.0	0	0	0	0	0	0.0	0	0
2023	Steelers	0	0	0.0	0	0	0	0	0	0.0	0	0
NFL TO	TALS	0	0	0.0	0	0	0	0	0	0.0	0	0

SINGLE-GAME HIGHS: RUSHING/RECEIVING

15 vs. Green Bay Packers, Nov 12, 2023 Receiving Yards 66 vs. Cleveland Browns, Sep 18, 2023 40 vs. New Orleans Saints, Nov 13, 2022 13 at Cincinnati Bengals, Nov 26, 2023 Rushing Yards 129 at Cleveland Browns, Nov 19, 2023 Receiving Average 16.5 vs. Cleveland Browns, Sep 18, 2023 101 vs. Green Bay Packers, Nov 12, 2023 13.3 vs. New Orleans Saints, Nov 13, 2022 Rushing Average 14.3 at Cleveland Browns, Nov 19, 2023 Longest Receptions 30 vs. Cleveland Browns, Sep 18, 2023 8.0 vs. Tennessee Titans, Nov 02, 2023 26 vs. New Orleans Saints, Nov 13, 2022 Longest Runs 74t at Cleveland Browns, Nov 19, 2023 All-Purpose Yards 145 at Cleveland Browns, Nov 19, 2023 31 at Baltimore Ravens, Jan 01, 2023 113 vs. Tennessee Titans, Nov 02, 2023 Rushing TDs 1 at Cleveland Browns, Nov 19, 2023 Special Teams Tackles 1 vs. Cleveland Browns, Jan 08, 2023 1 vs. Green Bay Packers, Nov 12, 2023 1 vs. Tampa Bay Buccaneers, Oct 16, 2022 ...2 more at 1. ...1 more at 1. Receptions 6 at Houston Texans, Oct 01, 2023 Most TDs 1 at Cleveland Browns, Nov 19, 2023 5 vs. San Francisco 49ers, Sep 10, 2023 1 vs. Green Bay Packers, Nov 12, 2023

100-YARD RUSHING GAMES (2): REGULAR SEASON

...2 more at 1.

DATE	TEAM	ATT.	YDS.	AVG.	LG	TD
11/12/23	PACKERS	15	101	6.7	20	1
11/10/23	at Browns	Q	120	1/1 3	7/t	1

2023 GAME-BY-GAME REGULAR-SEASON STATISTICS (STEELERS)

				RU	SHING				REC	EIVING				
DATE	OPPONENT	P/S	NO.	YDS.	AVG.	LG	TD	NO.	YDS.	AVG.	LG	TD	W/L	SCORE
09/10	49ers	Р	3	6	2.0	3	0	5	12	2.4	9	0	L	7-30
09/18	Browns	Р	6	20	3.3	8	0	4	66	16.5	30	0	W	26-22
09/24	at Raiders	Р	8	29	3.6	11	0	3	23	7.7	16	0	W	23-18
10/01	at Texans	Р	8	29	3.6	18	0	6	26	4.3	7	0	L	6-30
10/08	Ravens	Р	9	40	4.4	16	0	3	39	13.0	23	0	W	17-10
10/22	at Rams	Р	6	32	5.3	13t	1	1	-1	-1.0	-1	0	W	24-17
10/29	Jaguars	Р	5	19	3.8	8	0	4	19	4.8	11	0	L	10-20
11/02	Titans	Р	11	88	8.0	22	0	3	25	8.3	9	0	W	20-16
11/12	Packers	Р	15	101	6.7	20	1	2	9	4.5	6	0	W	23-19
11/19	at Browns	Р	9	129	14.3	74t	1	3	16	5.3	14	0	L	10-13
11/26	at Bengals	Р	13	49	3.8	9	0	3	13	4.3	15	0	W	16-10
12/03	Cardinals	Р	9	59	6.6	18	0	1	-4	-4.0	-4	0	L	10-24
12/07	Patriots	Р	7	11	1.6	7	0	4	29	7.3	12	0	L	18-21
2023 TO	TALS	13-0	109	612	5.6	74T	3	42	272	6.5	30	0	7-6	

									/	,				
				RU	SHING				REC	EIVING				
DATE	OPPONENT	P/S	NO.	YDS.	AVG.	LG	TD	NO.	YDS.	AVG.	LG	TD	W/L	SCORE
09/11	at Bengals	Р	3	7	2.3	3	0	0	0	0.0	0	0	W	23-20+
09/18	Patriots	Р	4	15	3.8	6	0	1	0	0.0	0	0	L	14-17
09/22	at Browns	Р	4	30	7.5	10	0	1	3	3.0	3	0	L	17-29
10/02	Jets	P	3	18	6.0	14	0	1	4	4.0	4	0	L	20-24
10/09	at Bills	P	5	24	4.8	12	0	4	39	9.8	13	0	L	3-38
10/16	Buccaneers	Р	2	2	1.0	1	0	0	0	0.0	0	0	W	20-18
10/23	at Dolphins	P	2	7	3.5	4	0	2	17	8.5	10	0	L	10-16
10/30	at Eagles	Р	6	50	8.3	19	0	3	25	8.3	15	0	L	13-35
11/13	Saints	Р	9	37	4.1	21	0	3	40	13.3	26	0	W	20-10
11/20	Bengals	P	0	0	0.0	0	0	1	9	9.0	9	0	L	30-37
11/28	at Colts					0	N INACTIV	E LIST					W	24-17
12/04	at Falcons	Р	1	5	5.0	5	0	2	14	7.0	7	0	W	19-16
12/11	Ravens	P	3	11	3.7	8	0	2	16	8.0	14	0	L	14-16
12/18	at Panthers	Р	11	38	3.5	9	1	1	11	11.0	11	0	W	24-16
12/24	Raiders	Р	6	23	3.8	13	0	1	7	7.0	7	0	W	13-10
01/01	at Ravens	P	12	76	6.3	31	0	3	22	7.3	10	0	W	16-13
01/08	Browns	Р	6	36	6.0	22	0	3	7	2.3	3	0	W	28-14
2022 TO	TALS	16-0	77	379	4.9	31	1	28	214	7.6	26	0	9-8	

^{+ -} Overtime



HEIGHT: 6-7 WEIGHT: 264

DARNELL WASHINGTON

BORN: August 17, 2001 **COLLEGE:** Georgia

BIRTHPLACE Las Vegas, NV HOW ACQUIRED: D3'23 NEL EXPERIENCE: R

PRO CAREER

Has yet to make NFL debut

TRANSACTIONS

- Signed four-year contract with Pittsburgh on May 13, 2023
- Drafted by the Steelers in the third round (93rd overall) of the 2023 NFL Draft

COLLEGE

- Appeared in 36 games (27 starts) at Georgia (2020-22)
- Caught 45 passes for 774 yards and three TDs (17.2 yards per reception)
- 2022 All-SEC second team
- Started 14 of 15 games at tight end in 2022
- Caught 28 passes for 454 yards and two TDs
- Had two catches for 33 yards in season-opening win over Oregon
- Named a team co-captain for the Kent State and Auburn games
- Caught two passes for 33 yards, including a 28-yarder, in win over Samford
- Three catches for 47 yards in win over Florida
- Three catches for 64 yards in win at Missouri
- Had a career-high five receptions for 60 yards in win at Mississippi State
- Also had his first TD catch of the season in the game
- Had career-high four catches for 78 yards in win over Vanderbilt
- Had one catch for nine yards in win over Ohio State in the CFP Semifinal Chick-fil-A Peach Bowl
- Had one catch for 28 yards in the CFP National Championship Game
- Named to the preseason watch list for the John Mackey Award, given to the nation's outstanding collegiate tight end

PERSONAL

- Played at Desert Pines High School for head coach Tico Rodriguez
- Selected to play for Team Pressure in the 2020 Under Armour All-America Game, where he committed to Georgia in front of a national ESPN2 audience
- 247Sports.com composite five-star prospect
- Ranked as the No. 23 overall prospect nationally, the No. 1 athlete nationally and the top prospect in Nevada
- ESPN.com five-star prospect, No. 19 overall prospect nationally, No. 1 tight end prospect nationally and No. 1 prospect in Nevada
- PrepStar Magazine five-star prospect, Top 150 Dream Team, No. 1 Athlete and ranked No. 13 prospect nationally
- Rivals.com five-star prospect, No. 32 overall prospect nationally, No. 2 overall athlete prospect and No. 1 prospect in Nevada
- Honored as the No. 16 prospect nationally in the USA Today Chosen 25 in the preseason
- As a senior, helped lead Desert Pines to the No. 3 state ranking, an 11-1 record, 43.6 points per game and the 2019 NIAA Class 4A state semifinals
- Hauled in 31 catches for 586 receiving yards and four TDs his senior season, averaging 18.9 yards per reception
- Also played defensive end for DPHS, notching 15 tackles, four for loss, and an interception
- Selected to play for Team Driplomats at the 2019 Opening Finals, where he threw the top powerball throw (51 feet) on record and caught 17 passes for three TDs in 7-on-7 play
- Recognized with the 2018-19 Las Vegas Review Journal Richard Nelson Courage Award for overcoming obstacles to achieve athletic success
- Named to the 2018 USA Today All-USA and NIAA All-State Class 4A Second Team offenses following his junior season
- Also competed for the Jaguars varsity basketball team, averaging 11 points and 12 rebounds per game as a junior
- Full name is Darnell Ernest Washington
- Recipient of the Atlanta Greensboro Football Scholarship

		DA	RNELL W	ASHINGTO	N'S NFL REO	GULAR SEAS	ON RUSH	ING/RECE	IVING STAT	ISTICS			
					REC	EIVING				RU:	SHING		
DATE	TEAM	GP	GS	NO.	YDS.	AVG.	LG	TD	NO.	YDS.	AVG.	LG	TD
2023	Steelers	13	6	6	53	8.8	12	0	0	0	0.0	0	0
NFL TO	TALS	13	6	6	53	8.8	12	0	0	0	0.0	0	0

			DARNELL W	/ASHINGTON	'S NFL REG	ULAR SE	ASON RETURI	N STATISTIC	CS			
			KICKOF	F RETURNS					PUNT RETU	RNS		
DATE	TEAM	RET.	YDS.	AVG.	LG	TD	NO.	FC	YDS.	AVG.	LG	TD
2023	Steelers	0	0	0.0	0	0	0	0	0	0.0	0	0
NFL TO	TALS	0	0	0.0	0	0	0	0	0	0.0	0	0

UPDATED PLAYER BIOS Steelers

SINGLE-GAME HIGHS: RECEIVING

Longest Receptions 12 vs. New England Patriots, Dec 07, 2023 10 at Cincinnati Bengals, Nov 26, 2023

...1 more at 10.

				REC	EIVING				RU:	SHING				
DATE	OPPONENT	P/S	NO.	YDS.	AVG.	LG	TD	NO.	YDS.	AVG.	LG	TD	W/L	SCORE
09/10	49ers	Р	0	0	0.0	0	0	0	0	0.0	0	0	L	7-30
09/18	Browns	S	0	0	0.0	0	0	0	0	0.0	0	0	W	26-22
09/24	at Raiders	S	0	0	0.0	0	0	0	0	0.0	0	0	W	23-18
10/01	at Texans	S	1	10	10.0	10	0	0	0	0.0	0	0	L	6-30
10/08	Ravens	S	0	0	0.0	0	0	0	0	0.0	0	0	W	17-10
10/22	at Rams	P	0	0	0.0	0	0	0	0	0.0	0	0	W	24-17
10/29	Jaguars	P	0	0	0.0	0	0	0	0	0.0	0	0	L	10-20
11/02	Titans	P	1	7	7.0	7	0	0	0	0.0	0	0	W	20-16
11/12	Packers	S	1	6	6.0	6	0	0	0	0.0	0	0	W	23-19
11/19	at Browns	P	1	8	8.0	8	0	0	0	0.0	0	0	L	10-13
11/26	at Bengals	P	1	10	10.0	10	0	0	0	0.0	0	0	W	16-10
12/03	Cardinals	Р	0	0	0.0	0	0	0	0	0.0	0	0	L	10-24
12/07	Patriots	S	1	12	12.0	12	0	0	0	0.0	0	0	L	18-21
2023 TC	TALS	13-6	6	53	8.8	12	0	0	0	0.0	0	0	7-6	



HEIGHT: 6-4 BIRTHPLACE Pewaukee WI WEIGHT: 252 HOW ACQUIRED: D1 17 **BORN:** October 11, 1994 NFL EXPERIENCE: 7th year COLLEGE: Wisconsin



PRO CAREER

AWARDS

- 2021 Associated Press Defensive Player of the Year
- Five-time Pro Bowler (2018, 2019, 2020, 2021, 2022)
- Three-time Associated Press First Team All-Pro (2019, 2020, 2021)
- Two-time Pro Football Writers of America (PFWA) First Team All-NFL (2020, 2021)
- 2021 PFWA Defensive Player of the Year
- 2021 Sporting News Defensive Player of the Year
- Three-time Pittsburgh Steelers MVP (2019, 2020, 2021)
- Two-time Deacon Jones Award winner (2020, 2021)
- Two-time The Committee of 101 AFC Defensive Player of the Year (2020, 2021)
- Associated Press Second Team All-Pro (2020)
- AFC Defensive Player of the Month (November 2019)
- Sporting News All-Pro, PFWA All-NFL Team and PFWA All-AFC Team (2019)
- AFC Defensive Player of the Week (Weeks 1 and 5 of 2018; Week 2 of 2020; Weeks 6, 13 and 17 of 2021)
- Two-time Steelers team captain (2020, 2022)

CAREER HIGHLIGHTS

- Has played in 87 games (87 starts) over his six-year NFL career (all with the Steelers)
- Has registered 331 tackles (242 solo), 162 quarterback hits, 88 tackles for loss, 77.5 sacks, 37 passes defensed, 23 forced fumbles, six interceptions and seven fumble recoveries
- Led the NFL with 22.5 sacks in 2021 (despite missing two full games and portions of four others), tying Pro Football Hall of Famer Michael Strahan (22.5 sacks in 2001) for the most in a season since 1982, when the individual sack became an official statistic
- Fifth player to reach 22.0 sacks in a single season since 1982
- Twelfth player (13th season) to reach 20.0 sacks in a single season since 1982
- Second Pittsburgh player overall and the first since James Harrison in 2008 to receive the Defensive Player of the Year award, annually given to the League's top defensive player
- First linebacker to win the award since Baltimore's Terrell Suggs in 2011 and the ninth overall linebacker presented the PFWA Defensive Player of the Year honor
- First player in franchise history to earn Steelers' Most Valuable Player in three consecutive seasons
- Joined Hall of Famer Joe Greene as the only two Steelers to win The Committee of 101 AFC Defensive Player of the Year award more than once (Greene won the award in 1972 and 1974)
- Joined Reggie White (1987-88) and Mark Gastineau (1983-84) as the only players to lead the NFL in sacks in back-to-back seasons
- Second player since 1982, when the individual sack became an official statistic, to record at least 13 in four consecutive seasons, joining Pro Football Hall of Famer Reggie White, who did it twice (1985-88 and 1990-93)
- Third player in NFL history with at least 14.5 sacks in three consecutive seasons, joining Jared Allen (2007-09) and Reggie White (1986-88) Joined Reggie White (four) as the only players to record at least 13 sacks in four of their first five seasons
- since 1982, when the individual sack became an official NFL statistic (he recorded 13 sacks in 2018, 14.5 sacks in 2019, 15.0 sacks in 2020 and 22.5 sacks in 2021)
- Third player since 1982 to record at least 70 sacks over his first five seasons, joining Reggie White (81) and J.J. Watt (74.5)
- Third-fastest player to reach 75.0 sacks since 1982 (84 games), trailing only Reggie White (65 games) and J.J. Watt (83 games)
- ٠ Only player with 75.0 or more sacks and six or more interceptions in their first six NFL seasons and the first to accomplish the feat in their first 100
- His 77.5 career sacks are third-most in franchise history, behind only James Harrison (80.5) and Cameron Heyward (78.5)
- Fourth player and first Steeler to record at least 77.0 sacks over their first six seasons
- Has registered at least 13.0 sacks in four of his five seasons in the NFL, which is already tied for the fourth-most 13.0 or more sack seasons in League history
- First player in franchise history with 14.0 or more sacks in multiple seasons
- Has averaged 0.89 sacks/game since entering the League back in 2017, which is tied with DE Myles Garrett for the best in NFL history (min. 70
- His 77.5 sacks since entering the NFL in 2017 are the most in the League over the span His 162 QB hits since entering the NFL in 2017 are the most in the League over the span
- His 88 tackles for loss since entering the NFL in 2017 are the second-most in the League over the span
- Leads the NFL in forced fumbles (23) since entering the NFL in 2017
- Reached 70+ sacks in his 76th career game, which is the third-fewest games to that total since 1982
- Reached 60+ sacks in his 69th career game, which is the fourth-fewest games to that total since 1982
- Reached 50+ sacks in his 63rd career game, which is the 10th-fewest games to that total since 1982 Ninth linebacker with at least 20.0 sacks in a player's first two seasons (since sacks became official in 1982)
- Has recorded at least 1.5 sacks in 21 career games, the most by a Steelers player
- Has registered at least 2.0 sacks in 16 career games, second-most by a Steelers player
- Has registered at least 3.0 sacks in five career games, tied for second-most by a Steelers player
- Has sacked 34 different quarterbacks in his career, including 21 more than once
- Has recorded 52.0 sacks in 45 career games at Acrisure Stadium, including at least half a sack in 30 of the last 35 home games, the most sacks over a player's first 45 career home games in NFL history
- Made NFL debut in Week 1 of 2017 (at Cleveland)
- Made NFL starting debut in Week 1 of 2017 (at Cleveland)

UPDATED PLAYER BIOS Steelers

2022 (STEELERS)

- ♦ Played in and started nine games (spent Weeks 2 through 9 on injured reserve)
- ♦ Registered 39 tackles (27 solo), 12 quarterback hits, eight tackles for loss, 5.5 sacks, five passes defensed and one interception
- ♦ Named a defensive team captain for the second time as voted on by his teammate
- Helped the team achieve a record of 8-2 while he was in the lineup as opposed to a 1-6 record when he was not in the lineup, along with 100 fewer total yards allowed per game (289.9 with, 389.9 without), four times as many sacks (32 with, eight without) and nearly four times as many takeaways (18 with, five without)
- One of three players in the League this season with at least 5.5 sacks and multiple interceptions despite missing seven games
- Recorded six tackles (all solo), three for loss, two passes defensed, one interception, one quarterback hit and 1.0 sack at Cincinnati in Week 1 before leaving the game with an injury
- Registered six tackles (two solo), 0.5 sack, one OB hit, one interception and two passes defensed in his home debut in Week 11 vs. Cincinnati
- ♦ Became the third-fastest player to reach 75.0 sacks since 1982 with 1.5 sacks in his 84th career game in Week 15 at Carolina
- Registered four tackles (three solo), 1.0 sack, two tackles for loss and two QB hits vs. Baltimore in Week 17, marking his eighth-consecutive game with at least 0.5 sack and sixth-consecutive game with at least 0.5 sack and sixth-consecutive game with at least 1.0 sack vs. Baltimore
- Recorded a tackle for loss in each of the last four games and 1.0 sack in three of the last four games

2021 (STEELERS)

- Played in 15 regular-season games (15 starts).
- Led the NFL with 22.5 sacks (despite missing two full games and portions of four others), tied with Pro Football Hall of Famer Michael Strahan (22.5 sacks in 2001) for the most in a season since 1982, when the individual sack became an official statistic
- ♦ In addition to his 22.5 sacks, he also led the NFL in tackles for loss (21), quarterback hits (39) and fumble recoveries (three).
- ♦ Registered 64 tackles (48 solo), seven passes defensed and five forced fumbles
- ◆ Led the NFL in 2021 with 1.50 sacks per game (min. 12 games)
- His average of 1.50 sacks per game in 2021 is the second-highest in single season NFL history (min. 12 games)
- Registered 22.5 sacks, 21 tackles for loss and 39 quarterback hits in 2021 all of which lead the NFL
- Seventh player to lead the NFL in sacks, tackles for loss and quarterback hits in the same season since 2006 when quarterback hits became an
 officially recognized statistic
- ◆ Fifth player to reach 22.0 sacks in a single season since 1982
- Twelfth player (13th season) to reach 20.0 sacks in a single season since 1982
- Joined Reggie White (1987-88) and Mark Gastineau (1983-84) as the only players to lead the NFL in sacks in back-to-back seasons
- Registered at least 1.5 sacks in nine games (most in NFL)
- ◆ Joined Reggie White (1987 NFL Defensive Player of the Year) as the only players to have nine games with 1.5-plus sacks in a season
- Pittsburgh was 8-2-1 in games in which he had 1.0-plus sacks and 1-5 in games he didn't record a sack
- ♣ Recorded 12.5 sacks in the second half and overtime (most in NFL)
- ♦ Only four players had more sacks in the second half and overtime (12.5) than him since 2000
- Registered five tackles, including a career-high 4.0 sacks, three tackles for loss, two passes defensed and five OB hits in Week 17 vs. Cleveland
- Recorded 3.5 sacks in Week 13 vs. Baltimore

2020 (STEELERS)

- ♦ Named a defensive captain for the first time
- * Started all 15 games he played in during the regular season and one playoff game
- Recorded 15.0 sacks, 23 tackles for loss and 41 quarterback hits third player since at least 2006 to record at least 15.0 sacks, 23 tackles for loss and 40 quarterback hits in a season (J.J. Watt; 2012, 2014, 2015 and Aaron Donald; 2018)
- In addition to his 15.0 sacks, 23 tackles for loss and 41 quarterback hits, which all led the NFL, had seven passes defended, two forced fumbles and one interception
- Seventh player to lead the NFL in sacks, tackles for loss and quarterback hits in the same season since 2006
- → His 15.0 sacks, which were a single-season high for him, led the NFL
- His 15.0 sacks ranked tied for second in single-season franchise history
- Eleventh player to register at least 15.0 sacks and 23 tackles for loss in a single season since 1999
- ♦ His 41 quarterback hits ranked tied for fifth since the NFL started recognizing the statistic in 2006

2019 (STEELERS)

- ♦ Started all 16 games
- Ranked first or second on the Steelers in sacks (14.5, 1st), tackles for loss (14, 2nd), quarterback hits (36, 1st), forced fumbles (eight, 1st) and fumble recoveries (four, t-1st)
- Ranked in the top-five in the NFL in sacks (t-4th), quarterback hits (3rd), forced fumbles (t-1st) and fumble recoveries (t-2nd)
- His 14.5 sacks ranked third in single-season franchise history
- First Steelers player with at least a half sack in nine consecutive games since LaMarr Woodley had a streak of 10 such games (franchise record) that spanned the 2009 and 2010 seasons
- His streak of nine straight games with at least a half sack, which was the longest active streak in the League at the time, came to an end in the 2019 Week 14 victory at Arizona
- ♦ His nine-game streak was tied for the fifth-longest in NFL single season history
- First Steelers player with back-to-back seasons of at least 10 sacks since James Harrison and LaMarr Woodley (2008-10)
- Nearly became the first player in the NFL to rank in the top-five in sacks, tackles for loss, quarterback hits, forced fumbles and fumble recoveries in a season since Houston Texans' J.J. Watt in 2014
- Only NFL player since 2008 to have at least 14 sacks, 14 tackles for loss, 36 quarterback hits, eight forced fumbles and four fumble recoveries in a season
- His 14 combined interceptions (two), forced fumbles (eight) and fumble recoveries (four) were the most by an NFL player since Chicago Bears' Charles Tillman in 2012 (15)
- + His 14 combined interceptions (two), forced fumbles (eight) and fumble recoveries (four) were tied for the second-most by an NFL player since 2000
- + His six total takeaways (interceptions and fumble recoveries) ranked tied for fourth in the NFL
- Only NFL player since 1990 to register at least two interceptions, four fumble recoveries and eight forced fumbles in a single season

Steelers UPDATED PLAYER BIOS

2018 (STEELERS)

- Started all 16 games
- His 13.0 sacks ranked tied for the seventh-most by a Steeler in a single-season since the stat became official in 1982 (Chad Brown, 1996)
- Set a single-season career-high with 13.0 sacks becoming the first Steelers' linebacker with 10 or more sacks in a season since 2010 (James Harrison and LaMarr Woodley) and tied for the ninth-most by a Steeler in a single-season since the stat became official in 1982
- First Steelers linebacker since 2013-14 (Jason Worlds) to record back-to-back seasons with at least 7.0 sacks
- Tallied 6.0 sacks through the first five weeks of the season, becoming the first Steeler with at least 6.0 sacks through the first five games of a season since 2009 (James Harrison, 6.0)
- His six defensive forced fumbles tied as the second-most by a Steeler in a single season since 1994 (James Harrison, 2008: seven)
- Named AFC Defensive Player of the Week for his Week 1 performance at Cleveland
- Totaled single-game career highs in tackles (10 total/seven solo) and sacks (3.0)
- His 3.0 quarterback takedowns vs. Browns marked the second multi-sack game of his NFL career, both occurring on Kickoff Weekends (Sept. 10. 2017 at Cleveland and Sept. 9, 2018 at Cleveland)
 - Blocked what could have been a game-winning field goal by Cleveland in OT
- Named AFC Defensive Player of the Week for his Week 5 performance vs. Atlanta
- Led all defenders with game highs in tackles (eight total/six solo) and sacks (3.0)
- His 3.0 sacks marked the third multi-sack game of his NFL career and second of 2018 matching a single-game career high (3.0, Sept. 9, 2018 at Cleveland)
- Forced a fumble on his third sack of OB Matt Ryan, in the fourth quarter, which was recovered by LB L.J. Fort in the Falcons' end zone for a touchdown
- Recorded a 12-yard strip-sack of Carolina OR Cam Newton in the second quarter (11/8), which increased his career sack total to 15.0 tving Keith Willis (1982-83) for the second-most by a Steeler in their first two seasons in the NFL with the team since sacks became an official statistic in 1982
- Recorded 2.0 sacks, his third multi-sack game of his 2018 season, and the fourth of his NFL career vs. Jacksonville (11/18)
- Surpassed LaMarr Woodley for the most by a Steeler in their first two seasons in the NFL with the team since sacks became an official statistic in 1082

2017 (STEEL ERS)

- Started all 15 games he played in during the regular season and one playoff game
- His 7.0 sacks were the second-most by a rookie in Steelers history
- His 7.0 sacks led all NFL rookie linebackers and tied for the second-most among all League rookies
- Only NFL linebacker to finish the regular season with at least 50 tackles (52), 5.0 sacks (7.0), five passes defensed (eight) and one interception (one)
- Third player in NFL history and first on Kickoff Weekend to record 2.0 sacks and an interception in an NFL debut, joining Charles Glaze (Oct. 4. 1987) and Tommy Haynes (Oct. 4, 1987)
- First Steeler with at least 2.0 sacks in their NFL debut since sacks became an official statistic in 1982 (previous mark, 1.5, Kenny Davidson, Sept. 9. 1990 at Cleveland)
- First Steeler with at least 2.0 sacks and an interception in the same game since 2010 (LaMarr Woodley, Dec. 12 vs. Cincinnati)

TRANSACTIONS

- Signed a four-year contract extension with Pittsburgh on Sept. 9, 2021
- The Steelers exercised their fifth-year option on Apr. 28, 2020
- Signed a four-year contract with Pittsburgh on June 14, 2017
- Drafted by the Steelers in the first round (30th overall) of the 2017 NFL Draft

COLLEGE

- Played in 27 games with 14 starts over a two-year span (2015-16) for Wisconsin
- Totaled 70 tackles 17 0 TELs and 11 5 sacks in his career
- Named Academic All-Big Ten for two straight years (2015-16)
- Named first-team All-American by ESPN.com and Sports Illustrated, and a second-team All-American by the AP, CBS Sports and Fox Sports as a redshirt junior in 2016
- Named first-team All-Big Ten in 2016
- Recorded 11.5 sacks in 2016, the fifth-most in a single season in school history
- Moved to defense during the spring of 2015, and was part of a defense that ranked No. 1 in the nation in scoring defense, holding opponents to 13.7 points per game
- Missed the entire 2014 season due to injury
- Redshirted in 2013
- Recruited to Wisconsin as a tight end
- Graduated with a degree in retailing and consumer behavior

PERSONAL

- Attended the Pewaukee High School (Pewaukee, Wisc.)
- First-team all-conference quarterback, linebacker and punter
- Named honorable mention all-area at linebacker by the Milwaukee Journal-Sentinel
- Threw for 527 yards with seven TDs, adding 554 rushing yards and nine rushing TDs as a senior, to go along with 42 tackles and 5.0 sacks on defense
- Lettered in track and field
- Son of Connie and John Watt
- His two brothers, J.J. and Derek, each played in the NFL
- Derek played seven years in the NFL (L.A./San Diego Chargers, 2016-19; Pittsburgh 2020-22)
- J.J. played 12 years in the NFL (Houston, 2011-20; Arizona 2021-22)
- Full name: Trent Jordan Watt

COMMUNITY

- Participates in Salvation Army Project Bundle Up
- Continuously works with 412 Food Rescue to help deliver food to members of the community.
- Partners with UPMC Children's Hospital to raise money from a designed beanie
- Donated blankets and books during the holidays to children staying at Children's Hospital

PITTSBURGH STEELERS

REGULAR SEASON COMPARISON: DEFENSIVE - INDIANAPOLIS COLTS

			1	ACKLES									MISC	
DATE OPP	W/L	GP/GS	TOT	SOLO	ASST	SACK	YDS.	INT	TFL	PD	QBH	TD	FF	FR
11/12/17 PIT @ IND	W	S	3	3	0	0.0	0.0	0	0	0	0	0	0	0
11/3/19 PIT vs. IND	W	S	3	2	1	1.5	13.0	0	1	0	3	0	0	0
12/27/20 PIT vs. IND	W	S	3	3	0	2.0	13.0	0	1	0	1	0	1	0
11/28/22 PIT @ IND	W	S	3	2	1	0.0	0.0	0	0	0	1	0	1	0
TOTALS	4/0	4/4	12	10	2	3.5	26.0	0	2	0	5	0	2	0

				Ī.	J. W	ATT'S	NFL	REGU	LAR S	EASON	DEFE	NSIN	IE ST	ATIS	TICS												
							TA	CKLES				II.	NTERC	EPT	IONS			0. F	UMB			- (ST			MIS	C
DATE	TEAM	GP	GS	TK	S	Α	TFL	YDS	SK	YDS	QBH	NO	YDS	LG	TD	PD	FF	FR	TD	YDS	TK	S	Α	FF	FR	S	Α
2017	Steelers	15	15	52	39	13	10	42	7.0	36.0	13	1	17	17	0	7	1	0	0	0	2	1	1	0	0	0	0
2018	Steelers	16	16	68	50	18	12	63	13.0	87.0	21	0	0	0	0	3	6	0	0	0	0	0	0	0	0	0	0
2019	Steelers	16	16	55	35	20	14	56	14.5	104.0	36	2	7	7	0	8	8	4	0	0	0	0	0	0	0	0	0
2020	Steelers	15	15	53	43	10	23	119	15.0	112.5	41	1	0	0	0	7	2	0	0	0	0	0	0	0	0	0	0
2021	Steelers	15	15	64	48	16	21	100	22.5	111.5	39	0	0	0	0	7	5	3	0	0	0	0	0	0	0	0	0
2022	Steelers	10	10	39	27	12	8	34	5.5	37.5	12	2	0	0	0	5	1	0	0	0	0	0	0	0	0	0	0
2023	Steelers	13	13	52	37	15	14	80	14.0	93.0	27	1	24	24	0	7	3	3	1	34	0	0	0	0	0	0	0
NFL TO	TALS	100	100	383	279	104	102	494	91.5	581.5	189	7	48	24	0	44	26	10	1	34	2	1	1	0	0	0	0

					Ī.	J. \	VATT'	S NFL	POS	TSEAS	ON DE	FEN	SIVE S	STATI	STIC	S											
							T	ACKLE	S				NTERC	EPTI	ONS			0. F	UMB				ST			MIS	SC
DATE	TEAM	GP	GS	TK	S	Α	TFL	YDS	SK	YDS	QBH	NO	YDS	LG	TD	PD	FF	FR	TD	YDS	TK	S	Α	FF	FR	S	Α
2017	Steelers	1	1	2	1	1	0	0	0.0	0.0	2	0	0	0	0	1	0	0	0	0	0	0	0	0	0	0	0
2020	Steelers	1	1	3	2	1	1	1	0.0	0.0	0	0	0	0	0	1	0	0	0	0	0	0	0	0	0	0	0
2021	Steelers	1	1	3	3	0	2	16	1.0	14.0	3	0	0	0	0	1	0	1	1	26	0	0	0	0	0	0	0
NFL TO	TALS	3	3	8	6	2	3	17	1.0	14.0	5	0	0	0	0	3	0	1	1	26	0	0	0	0	0	0	0

SINGLE-GAME HIGHS: DEFENSIVE

Total Tackles	10 at Cleveland Browns, Sep 09, 2018	Tackles For Loss	4 at Cleveland Browns, Sep 09, 2018
	8 vs. Green Bay Packers, Nov 12, 2023		3 at Cincinnati Bengals, Sep 11, 2022
	2 more at 8.		10 more at 3.
Solo Tackles	7 vs. Green Bay Packers, Nov 12, 2023	Interceptions	1 vs. Cincinnati Bengals, Nov 20, 2022
	7 at Cleveland Browns, Sep 09, 2018		1 at Cincinnati Bengals, Sep 11, 2022
Sacks	4.0 vs. Cleveland Browns, Jan 03, 2022		4 more at 1.
	3.5 vs. Baltimore Ravens, Dec 05, 2021	Interception Return Yards	17 at Cleveland Browns, Sep 10, 2017
Passes Defensed	3 vs. Seattle Seahawks, Oct 17, 2021		7 at San Francisco 49ers, Sep 22, 2019
	3 at Dallas Cowboys, Nov 08, 2020	Special Teams Tackles	1 vs. Tennessee Titans, Nov 16, 2017
Forced Fumbles	2 vs. San Francisco 49ers, Sep 10, 2023		1 at Cleveland Browns, Sep 10, 2017
	2 vs. Miami Dolphins, Oct 28, 2019	Longest Opp Fumble Return	16 vs. Cleveland Browns, Sep 18, 2023
	2 more at 2.		

Fumble Recoveries 1 vs. Baltimore Ravens, Oct 08, 2023 1 vs. Cleveland Browns, Sep 18, 2023

...8 more at 1.

SINGLE-GAME HIGHS - POSTSEASON: DEFENSIVE

Fumble Recoveries 3 at Kansas City Chiefs, Jan 16, 2022 1 at Kansas City Chiefs, Jan 16, 2022 Total Tackles 3 vs. Cleveland Browns, Jan 10, 2021 Tackles For Loss 2 at Kansas City Chiefs, Jan 16, 2022 2 vs. Jacksonville Jaguars, Jan 14, 2018 1 vs. Cleveland Browns, Jan 10, 2021 Solo Tackles 3 at Kansas City Chiefs, Jan 16, 2022 Longest Opp Fumble Return 26 at Kansas City Chiefs, Jan 16, 2022 2 vs. Cleveland Browns, Jan 10, 2021

1 vs. Jacksonville Jaguars, Jan 14, 2018 Sacks 1.0 at Kansas City Chiefs, Jan 16, 2022 Passes Defensed 1 at Kansas City Chiefs, Jan 16, 2022

> 1 vs. Cleveland Browns, Jan 10, 2021 1 vs. Jacksonville Jaguars, Jan 14, 2018

					-	020	W11111E	р		uc		OLIT	,,,,,	•		.00			,									
						TA	CKLES				- IN	ITERC	EPTI	ONS		-	0. FI	UMB				ST			MIS	;		
DATE	OPPONENT	P/S	TK	S	Α	SK	YDS	TFL	YDS	QBH	NO	YDS	LG	TD	PD	FF	FR	TD	YDS	TK	S	Α	FF	FR	S	Α	W/L	SCORE
09/10	49ers	S	5	5	0	3.0	17.0	1	9	5	0	0	0	0	1	2	1	0	0	0	0	0	0	0	0	0	L	7-30
09/18	Browns	S	4	2	2	1.0	7.0	2	8	4	0	0	0	0	1	0	1	1	16	0	0	0	0	0	0	0	W	26-22
09/24	at Raiders	S	2	2	0	2.0	16.0	2	16	3	0	0	0	0	0	0	0	0	0	0	0	0	0	0	0	0	W	23-18
10/01	at Texans	S	2	1	1	0.0	0.0	0	0	1	0	0	0	0	0	0	0	0	0	0	0	0	0	0	0	0	L	6-30
10/08	Ravens	S	2	2	0	2.0	15.0	2	15	2	0	0	0	0	2	0	1	0	18	0	0	0	0	0	0	0	W	17-10
10/22	at Rams	S	1	0	1	0.0	0.0	0	0	0	1	24	24	0	1	0	0	0	0	0	0	0	0	0	0	0	W	24-17
10/29	Jaguars	S	2	1	1	0.5	4.0	0	0	1	0	0	0	0	1	0	0	0	0	0	0	0	0	0	0	0	L	10-20
11/02	Titans	S	4	2	2	1.0	8.0	1	8	2	0	0	0	0	0	0	0	0	0	0	0	0	0	0	0	0	W	20-16
11/12	Packers	S	8	7	1	1.0	6.0	1	6	2	0	0	0	0	0	0	0	0	0	0	0	0	0	0	0	0	W	23-19
11/19	at Browns	S	6	4	2	1.0	2.0	2	6	3	0	0	0	0	0	0	0	0	0	0	0	0	0	0	0	0	L	10-13
11/26	at Bengals	S	5	5	0	2.0	15.0	1	9	2	0	0	0	0	0	1	0	0	0	0	0	0	0	0	0	0	W	16-10
12/03	Cardinals	S	6	3	3	0.5	3.0	1	2	2	0	0	0	0	1	0	0	0	0	0	0	0	0	0	0	0	L	10-24
12/07	Patriots	S	5	3	2	0.0	0.0	1	1	0	0	0	0	0	0	0	0	0	0	0	0	0	0	0	0	0	L	18-21
2023 TO	TALS	13-13	52	37	15	14.0	93.0	14	80	27	1	24	24	0	7	3	3	1	34	0	0	0	0	0	0	0	7-6	

2022 GAME-BY-GAME REGULAR-SEASON STATISTICS (STEELERS)

																			,									
						TA	CKLES	•			IN	TERC	EPTI	DNS		(). FL	JMB				ST			MIS	C		
DATE	OPPONENT	P/S	TK	S	Α	SK	YDS	TFL	YDS	QBH	NO	YDS	LG	TD	PD	FF	FR	TD	YDS	TK	S	Α	FF	FR	S	Α	W/L	SCORE
09/11	at Bengals	S	6	6	0	1.0	4.0	3	8	1	1	0	0	0	2	0	0	0	0	0	0	0	0	0	0	0	W	23-20+
09/18	Patriots										- 1	NJUR	ED R	ESER	VE.												L	14-17
09/22	at Browns										- 1	NJUR	ED R	ESER	VE												L	17-29
10/02	Jets										- 1	NJUR	ED R	ESER	VE												L	20-24
10/09	at Bills										- 1	NJUR	ED R	ESER	VE												L	3-38
10/16	Buccaneers										- 1	NJUR	ED R	ESER'	٧E												W	20-18
10/23	at Dolphins										- 1	NJUR	ED R	ESER'	٧E												L	10-16
10/30	at Eagles										- 1	NJUR	ED R	ESER'	٧E												L	13-35
11/13	Saints										- 1	NJUR	ED R	ESER'	VE												W	20-10
11/20	Bengals	S	6	2	4	0.5	3.0	0	0	1	1	0	0	0	2	0	0	0	0	0	0	0	0	0	0	0	L	30-37
11/28	at Colts	S	3	2	1	0.0	0.0	0	0	1	0	0	0	0	0	1	0	0	0	0	0	0	0	0	0	0	W	24-17
12/04	at Falcons	S	3	3	0	0.0	0.0	0	0	0	0	0	0	0	0	0	0	0	0	0	0	0	0	0	0	0	W	19-16
12/11	Ravens	S	5	3	2	1.0	4.0	1	4	1	0	0	0	0	0	0	0	0	0	0	0	0	0	0	0	0	L	14-16
12/18	at Panthers	S	2	1	1	1.5	14.0	1	9	2	0	0	0	0	0	0	0	0	0	0	0	0	0	0	0	0	W	24-16
12/24	Raiders	S	3	3	0	0.0	0.0	1	3	1	0	0	0	0	1	0	0	0	0	0	0	0	0	0	0	0	W	13-10
01/01	at Ravens	S	4	3	1	1.0	10.0	2	10	3	0	0	0	0	0	0	0	0	0	0	0	0	0	0	0	0	W	16-13
01/08	Browns	S	3	2	1	0.5	2.5	0	0	1	0	0	0	0	0	0	0	0	0	0	0	0	0	0	0	0	W	28-14
2022 TO	TALS	9-9	35	25	10	5.5	37.5	8	34	11	2	0	0	0	5	1	0	0	0	0	0	0	0	0	0	0	9-8	

^{+ -} Overtime

2021 GAME-BY-GAME REGULAR-SEASON STATISTICS (STEELERS)

					-		w/!!!!	, u		uo		02110	• • • •		٠	00 (.0,									
						TA	CKLES				- IN	ITERC	EPT	IONS		(O. Fl	JMB				ST			MIS	C		
DATE	OPPONENT	P/S	TK	S	Α	SK	YDS	TFL	YDS	QBH	NO	YDS	LG	TD	PD	FF	FR	TD	YDS	TK	S	Α	FF	FR	S	Α	W/L	SCORE
09/12	at Bills	S	3	3	0	2.0	10.0	1	5	5	0	0	0	0	0	1	0	0	0	0	0	0	0	0	0	0	W	23-16
09/19	Raiders	S	4	3	1	1.0	1.0	0	0	1	0	0	0	0	0	1	0	0	0	0	0	0	0	0	0	0	L	17-26
09/26	Bengals										0	N INA	CTIV	E LIS	Т												L	10-24
10/03	at Packers	S	4	3	1	2.0	6.0	2	6	2	0	0	0	0	0	0	1	0	0	0	0	0	0	0	0	0	L	17-27
10/10	Broncos	S	3	3	0	0.0	0.0	1	4	2	0	0	0	0	0	0	0	0	0	0	0	0	0	0	0	0	W	27-19
10/17	Seahawks	S	7	6	1	2.0	13.0	3	14	2	0	0	0	0	3	1	0	0	0	0	0	0	0	0	0	0	W	23-20+
10/31	at Browns	S	6	4	2	1.5	7.5	1	5	3	0	0	0	0	0	0	1	0	0	0	0	0	0	0	0	0	W	15-10
11/08	Bears	S	7	4	3	3.0	13.0	3	13	3	0	0	0	0	1	0	0	0	0	0	0	0	0	0	0	0	W	29-27
11/14	Lions	S	5	3	2	1.0	6.0	2	7	2	0	0	0	0	0	0	0	0	0	0	0	0	0	0	0	0	T	16-16
11/21	at Chargers										0	N INA	CTIV	E LIS	Т												L	37-41
11/28	at Bengals	S	2	1	1	0.0	0.0	0	0	0	0	0	0	0	0	0	0	0	0	0	0	0	0	0	0	0	L	10-41
12/05	Ravens	S	6	5	1	3.5	12.0	3	8	6	0	0	0	0	0	1	0	0	0	0	0	0	0	0	0	0	W	20-19
12/09	at Vikings	S	1	0	1	0.0	0.0	0	0	1	0	0	0	0	0	0	0	0	0	0	0	0	0	0	0	0	L	28-36
12/19	Titans	S	5	4	1	1.5	15.0	1	10	4	0	0	0	0	0	0	1	0	0	0	0	0	0	0	0	0	W	19-13
12/26	at Chiefs	S	1	1	0	0.0	0.0	0	0	0	0	0	0	0	0	0	0	0	0	0	0	0	0	0	0	0	L	10-36
01/03	Browns	S	5	5	0	4.0	25.0	3	25	5	0	0	0	0	2	0	0	0	0	0	0	0	0	0	0	0	W	26-14
01/09	at Ravens	S	5	3	2	1.0	3.0	1	3	3	0	0	0	0	1	1	0	0	0	0	0	0	0	0	0	0	W	16-13+
2021 TO	OTALS	15-15	64	48	16	22.5	111.5	21	100	39	0	0	0	0	7	5	3	0	0	0	0	0	0	0	0	0	9-7-1	

^{+ -} Overtime

						TA	CKLES				IN	TERC	EPTI	IONS			0. F	UMB			S	T			MIS	C		
DATE	OPPONENT	P/S	TK	S	Α	SK	YDS	TFL	YDS	QBH	NO	YDS	LG	TD	PD	FF	FR	TD	YDS	TK	S	A F	FF	FR	S	Α	W/L	SCORE
09/14	at Giants	S	1	1	0	0.0	0.0	1	1	2	1	0	0	0	2	0	0	0	0	0	0	0	0	0	0	0	W	26-16
09/20	Broncos	S	4	3	1	2.5	20.0	2	16	4	0	0	0	0	0	0	0	0	0	0	0	0	0	0	0	0	W	26-21
09/27	Texans	S	4	4	0	1.0	11.0	2	16	4	0	0	0	0	0	0	0	0	0	0	0	0	0	0	0	0	W	28-21
10/11	Eagles	S	3	3	0	1.0	8.0	3	13	3	0	0	0	0	0	0	0	0	0	0	0	0	0	0	0	0	W	38-29
10/18	Browns	S	3	2	1	0.0	0.0	1	1	1	0	0	0	0	0	0	0	0	0	0	0	0	0	0	0	0	W	38-7
10/25	at Titans	S	5	4	1	1.0	7.0	3	13	2	0	0	0	0	1	0	0	0	0	0	0	0	0	0	0	0	W	27-24
11/01	at Ravens	S	5	3	2	1.0	0.0	0	0	5	0	0	0	0	0	0	0	0	0	0	0	0	0	0	0	0	W	28-24
11/08	at Cowboys	S	1	0	1	0.5	8.5	0	0	3	0	0	0	0	3	0	0	0	0	0	0	0	0	0	0	0	W	24-19
11/15	Bengals	S	4	4	0	2.0	15.0	2	15	4	0	0	0	0	0	0	0	0	0	0	0	0	0	0	0	0	W	36-10
11/22	at Jaguars	S	2	2	0	0.0	0.0	0	0	2	0	0	0	0	0	0	0	0	0	0	0	0	0	0	0	0	W	27-3
12/02	Ravens	S	6	4	2	2.0	12.0	3	14	3	0	0	0	0	0	0	0	0	0	0	0	0	0	0	0	0	W	19-14
12/07	Football Team	S	6	5	1	1.0	7.0	2	9	4	0	0	0	0	0	1	0	0	0	0	0	0	0	0	0	0	L	17-23
12/13	at Bills	S	2	1	1	0.0	0.0	0	0	2	0	0	0	0	1	0	0	0	0	0	0	0	0	0	0	0	L	15-26
12/21	at Bengals	S	4	4	0	1.0	11.0	3	17	1	0	0	0	0	0	0	0	0	0	0	0	0	0	0	0	0	L	17-27
12/27	Colts	S	3	3	0	2.0	13.0	1	4	1	0	0	0	0	0	1	0	0	0	0	0	0	0	0	0	0	W	28-24
01/03	at Browns		ĺ								0	N INA	CTIV	E LIS	T?												L	22-24
2020 TC	TALS	15-15	53	43	10	15.0	112.5	23	119	41	1	0	0	0	7	2	0	0	0	0	0	0	0	0	0	0	12-4	

2019 GAME-BY-GAME REGULAR-SEASON STATISTICS (STEELERS)

																`												
						TA	CKLES				- IN	ITERCI	EPTI	ONS			0. F	UMB			S	T			MIS	C		
DATE	OPPONENT	P/S	TK	S	Α	SK	YDS	TFL	YDS	QBH	NO	YDS	LG	TD	PD	FF	FR	TD	YDS	TK	S	A F	F	R	S	Α	W/L	SCORE
09/08	at Patriots	S	2	1	1	0.0	0.0	1	3	3	0	0	0	0	0	0	0	0	0	0	0	0	0	0	0	0	L	3-33
09/15	Seahawks	S	6	3	3	1.0	8.0	1	8	1	0	0	0	0	0	1	0	0	0	0	0	0	0	0	0	0	L	26-28
09/22	at 49ers	S	2	2	0	0.0	0.0	0	0	2	- 1	7	7	0	2	0	1	0	0	0	0	0	0	0	0	0	L	20-24
09/30	Bengals	S	2	1	1	1.5	9.0	1	5	3	0	0	0	0	0	0	1	0	0	0	0	0	0	0	0	0	W	27-3
10/06	Ravens	S	5	4	1	1.0	6.0	3	8	1	0	0	0	0	0	0	0	0	0	0	0	0	0	0	0	0	L	23-26+
10/13	at Chargers	S	3	0	3	0.5	2.0	0	0	4	0	0	0	0	1	0	0	0	0	0	0	0	0	0	0	0	W	24-17
10/28	Dolphins	S	3	3	0	2.0	16.0	0	0	3	0	0	0	0	0	2	1	0	0	0	0	0	0	0	0	0	W	27-14
11/03	Colts	S	3	2	1	1.5	13.0	1	9	3	0	0	0	0	0	0	0	0	0	0	0	0	0	0	0	0	W	26-24
11/10	Rams	S	5	4	1	2.0	15.0	1	8	2	0	0	0	0	0	1	0	0	0	0	0	0	0	0	0	0	W	17-12
11/14	at Browns	S	4	2	2	1.0	4.0	1	4	2	0	0	0	0	1	0	0	0	0	0	0	0	0	0	0	0	L	7-21
11/24	at Bengals	S	2	2	0	1.0	9.0	1	1	1	0	0	0	0	1	1	0	0	0	0	0	0	0	0	0	0	W	16-10
12/01	Browns	S	2	1	1	1.0	6.0	1	6	3	0	0	0	0	0	0	0	0	0	0	0	0	0	0	0	0	W	20-13
12/08	at Cardinals	S	2	1	1	0.0	0.0	1	1	1	- 1	0	0	0	1	0	0	0	0	0	0	0	0	0	0	0	W	23-17
12/15	Bills	S	4	3	1	0.5	4.0	2	3	2	0	0	0	0	1	1	0	0	0	0	0	0	0	0	0	0	L	10-17
12/22	at Jets	S	5	2	3	1.0	8.0	0	0	3	0	0	0	0	0	1	1	0	0	0	0	0	0	0	0	0	L	10-16
12/29	at Ravens	S	5	4	1	0.5	4.0	0	0	2	0	0	0	0	1	1	0	0	0	0	0	0	0	0	0	0	L	10-28
2019 TO	TALS	16-16	55	35	20	14.5	104.0	14	56	36	2	7	7	0	8	8	4	0	0	0	0	0	0	0	0	0	8-8	

^{+ -} Overtime

2018 GAME-BY-GAME REGULAR-SEASON STATISTICS (STEELERS)

																			.,									
						TA	CKLES				II.	NTERC	EPTI	ONS		1	0. F	UMB				T			MIS	C		
DATE	OPPONENT	P/S	TK	S	Α	SK	YDS	TFL	YDS	QBH	NO	YDS	LG	TD	PD	FF	FR	TD	YDS	TK	S	A	FF	FR	S	Α	W/L	SCORE
09/09	at Browns	S	10	7	3	3.0	16.0	4	19	3	0	0	0	0	0	0	0	0	0	0	0	0	0	0	0	0	T	21-21
09/16	Chiefs	S	2	1	1	0.0	0.0	0	0	1	0	0	0	0	0	0	0	0	0	0	0	0	0	0	0	0	L	37-42
09/24	at Buccaneers	S	4	2	2	0.0	0.0	0	0	2	0	0	0	0	0	0	0	0	0	0	0	0	0	0	0	0	W	30-27
09/30	Ravens	S	4	3	1	0.0	0.0	0	0	0	0	0	0	0	0	0	0	0	0	0	0	0	0	0	0	0	L	14-26
10/07	Falcons	S	8	6	2	3.0	25.0	3	14	6	0	0	0	0	0	1	0	0	0	0	0	0	0	0	0	0	W	41-17
10/14	at Bengals	S	2	1	1	0.0	0.0	0	0	0	0	0	0	0	1	0	0	0	0	0	0	0	0	0	0	0	W	28-21
10/28	Browns	S	7	5	2	1.0	4.0	2	6	1	0	0	0	0	0	0	0	0	0	0	0	0	0	0	0	0	W	33-18
11/04	at Ravens	S	5	4	1	0.0	0.0	0	0	0	0	0	0	0	0	0	0	0	0	0	0	0	0	0	0	0	W	23-16
11/08	Panthers	S	1	1	0	1.0	12.0	0	0	2	0	0	0	0	0	1	0	0	0	0	0	0	0	0	0	0	W	52-21
11/18	at Jaguars	S	6	6	0	2.0	11.0	1	11	1	0	0	0	0	0	2	0	0	0	0	0	0	0	0	0	0	W	20-16
11/25	at Broncos	S	1	1	0	0.0	0.0	0	0	0	0	0	0	0	0	0	0	0	0	0	0	0	0	0	0	0	L	17-24
12/02	Chargers	S	1	1	0	0.0	0.0	0	0	1	0	0	0	0	0	0	0	0	0	0	0	0	0	0	0	0	L	30-33
12/09	at Raiders	S	4	2	2	0.0	0.0	0	0	0	0	0	0	0	1	0	0	0	0	0	0	0	0	0	0	0	L	21-24
12/16	Patriots	S	3	3	0	1.0	7.0	1	7	3	0	0	0	0	0	0	0	0	0	0	0	0	0	0	0	0	W	17-10
12/23	at Saints	S	3	3	0	1.0	6.0	1	6	1	0	0	0	0	1	0	0	0	0	0	0	0	0	0	0	0	L	28-31
12/30	Bengals	S	7	4	3	1.0	6.0	0	0	0	0	0	0	0	0	2	0	0	0	0	0	0	0	0	0	0	W	16-13
2018 TO	TALS	16-16	68	50	18	13.0	87.0	12	63	21	0	0	0	0	3	6	0	0	0	0	0	0	0	0	0	0	9-6-1	

						TA	CKLE	S			- IN	ITERC	EPTI	ONS			0. F	UMB				ST.			MIS	C		
DATE	OPPONENT	P/S	TK	S	Α	SK	YDS	TFL	YDS	QBH	NO	YDS	LG	TD	PD	FF	FR	TD	YDS	TK	S	Α	FF	FR	S	Α	W/L	SCORE
09/10	at Browns	S	6	5	1	2.0	11.0	2	11	2	1	17	17	0	1	0	0	0	0	1	1	0	0	0	0	0	W	21-18
09/17	Vikings	S	2	0	2	0.0	0.0	0	0	0	0	0	0	0	1	0	0	0	0	0	0	0	0	0	0	0	W	26-9
09/24	at Bears											IN.	IACT	IVE													L	17-23+
10/01	at Ravens	S	4	4	0	0.0	0.0	1	3	0	0	0	0	0	1	0	0	0	0	0	0	0	0	0	0	0	W	26-9
10/08	Jaguars	S	6	5	1	1.0	3.0	2	5	1	0	0	0	0	0	0	0	0	0	0	0	0	0	0	0	0	L	9-30
10/15	at Chiefs	S	1	1	0	0.0	0.0	0	0	0	0	0	0	0	0	0	0	0	0	0	0	0	0	0	0	0	W	19-13
10/22	Bengals	S	6	5	1	1.0	7.0	1	7	3	0	0	0	0	0	0	0	0	0	0	0	0	0	0	0	0	W	29-14
10/29	at Lions	S	2	1	1	0.0	0.0	0	0	0	0	0	0	0	1	0	0	0	0	0	0	0	0	0	0	0	W	20-15
11/12	at Colts	S	3	3	0	0.0	0.0	0	0	0	0	0	0	0	0	0	0	0	0	0	0	0	0	0	0	0	W	20-17
11/16	Titans	S	1	0	1	0.0	0.0	0	0	0	0	0	0	0	1	0	0	0	0	1	0	1	0	0	0	0	W	40-17
11/26	Packers	S	4	3	1	1.0	6.0	1	6	1	0	0	0	0	1	0	0	0	0	0	0	0	0	0	0	0	W	31-28
12/04	at Bengals	S	1	0	1	0.0	0.0	0	0	0	0	0	0	0	0	0	0	0	0	0	0	0	0	0	0	0	W	23-20
12/10	Ravens	S	4	4	0	1.0	8.0	1	4	3	0	0	0	0	0	1	0	0	0	0	0	0	0	0	0	0	W	39-38
12/17	Patriots	S	2	2	0	0.0	0.0	0	0	0	0	0	0	0	0	0	0	0	0	0	0	0	0	0	0	0	L	24-27
12/25	at Texans	S	2	0	2	0.0	0.0	0	0	0	0	0	0	0	1	0	0	0	0	0	0	0	0	0	0	0	W	34-6
12/31	Browns	S	8	6	2	1.0	1.0	2	6	3	0	0	0	0	0	0	0	0	0	0	0	0	0	0	0	0	W	28-24
2017 TO	PIATO	15-15	52	30	13	7.0	36.0	10	42	13	1	17	17	n	7	1	n	n	n	2	1	1	Λ	n	Λ	n	13-3	

²⁰¹⁷ TOTALS + - Overtime



DEFENSIVE LINEMAN

HEIGHT: 6-5 BIRTHPLACE St Louis MO WEIGHT: 307 HOW ACQUIRED: FA '23 BORN: July 22, 1996 NFL EXPERIENCE: 5th year

PRO CAREER

- Has played in 57 games (23 starts) over his four-year NFL career (Minnesota 2019-21; Chicago 2022)
- Has registered 125 tackles (57 solo), 15 quarterback hits, 8.0 sacks, seven tackles for loss, three forced fumbles and one pass defensed

COLLEGE: Arkansas

- Made NFL debut in Week 10 of 2019 (at Dallas)
- Made NFL starting debut in Week 17 of 2019 (vs. Chicago)

2022 (BEARS)

- Played in 17 regular-season games with a career-high 13 starts
- Recorded 35 tackles (18 solo), a career-best four tackles for loss, two quarterback hits and 1.0 sack
- Tied his single-game career high of six tackles in Week 6 vs. Washington

2021 (VIKINGS)

- Played in 17 regular-season games (nine starts)
- Set career highs in tackles (46), quarterback hits (10), sacks (5.0) and forced fumbles (two)
- Set single-game career highs with six tackles in Week 4 vs. Cleveland and Week 17 at Green Bay
- Strip sacked QB Sam Darnold in the fourth quarter of the Week 6 victory at Carolina
- Registered his second strip sack of the season on QB Aaron Rodgers in Week 11 vs. Green Bay

2020 (VIKINGS)

- Appeared in all 16 regular-season games for the first time in his career
- Recorded 31 tackles (12 solo), two quarterback hits and 0.5 sack
- Reached a season-high five tackles in Week 6 vs. Atlanta

2019 (VIKINGS)

- Played in seven regular-season games (one start)
- Registered 13 tackles (seven solo), 1.5 sack, one quarterback hit, one pass defensed and one forced fumble
- Made his NFL debut in Week 10 at Dallas, recording three tackles, 0.5 sack and one quarterback hit
- Notched the first start of his NFL career vs. Chicago in Week 17, making three total tackles and his first career full sack, forced fumble and a tackle for loss

TRANSACTIONS

- Signed a one-year contract with Pittsburgh on April 10, 2023
- Claimed off waivers by Chicago on Aug. 31, 2022
- Waived by Minnesota on Aug. 30, 2022
- Drafted by Minnesota in the sixth round (190th overall) of the 2019 NFL Draft

COLLEGE

- Appeared in 29 games (11 starts) at Arkansas (2014-18)
- Finished career with 62 tackles, 9.5 tackles for loss, 7.0 sacks, and three forced fumbles
- Moved into the starting lineup as a senior in 2018 and led the Razorbacks with 7.0 sacks and three forced fumbles among his defensive lineleading 49 tackles and 8.5 tackles for loss
- Played 621 snaps in 2018 after entering the season with just 114 snaps played over the previous three years combined
- Honored by the Little Rock Touchdown Club with the Dan Hampton Award (defensive lineman of the year) and the Paul Eells Award (perseverance through adversity)

- Attended Christian Brothers High School (MO)
- Helped his school to a record of 9-3 in 2013, including an undefeated season in district play
- Advanced to the third round of the Class 6A state playoffs as he tallied 66 tackles, including 14.5 for loss with five sacks
- As a junior, recorded 57 tackles, including five for loss with four sacks, and one fumble recovery as the Cadets finished 11-1 and advanced to the quarterfinal round of the state playoffs
- A three-star prospect according to ESPN, Rivals, Scout and 247Sports
- Ranked as the No. 10 prospect from Missouri and the No. 61 defensive tackle in the country by ESPN

REGULAR SEASON COMPARISON: DEFENSIVE - INDIANAPOLIS COLTS

				1	ACKLES									MISC	
DATE	OPP	W/L	GP/GS	TOT	SOLO	ASST	SACK	YDS.	INT	TFL	PD	QBH	TD	FF	FR
9/20/20	MIN @ IND	L	Р	2	2	0	0.0	0.0	0	0	0	0	0	0	0
TOTALS		0/1	1/0	2	2	0	0.0	0.0	0	0	0	0	0	0	0

				ARN	ION	WAT	TS' N	FL RE	GUL	AR SE	ASON	DEFE	NSIV	E ST	ATIS	TICS											
							TAC	KLES				ll ll	NTERC	EPT	IONS			0. F	JMB				ST			MIS	C
DATE	TEAM	GP	GS	TK	S	Α	TFL	YDS	SK	YDS	QBH	NO	YDS	LG	TD	PD	FF	FR	TD	YDS	TK	S	Α	FF	FR	S	Α
2019	Vikings	7	1	13	7	6	0	0	1.5	10.0	1	0	0	0	0	1	1	0	0	0	0	0	0	0	0	0	0
2020	Vikings	16	0	31	12	19	0	0	0.5	2.0	2	0	0	0	0	0	0	0	0	0	0	0	0	0	0	0	0
2021	Vikings	17	9	46	20	26	3	19	5.0	34.0	10	0	0	0	0	0	2	0	0	0	0	0	0	0	0	0	0
2022	Bears	17	13	35	18	17	4	9	1.0	7.0	2	0	0	0	0	0	0	0	0	0	0	0	0	0	0	0	0
2023	Steelers	11	0	11	3	8	0	0	0.5	4.0	2	0	0	0	0	0	0	0	0	0	0	0	0	0	0	0	0
NFL TO	TALS	68	23	136	60	76	7	28	8.5	57.0	17	0	0	0	0	1	3	0	0	0	0	0	0	0	0	0	0

				ļ	ARN	101	I WAT	TS' N	FL P(OSTSE	ASON	DEFE	NSIV	E ST/	ATIST	ICS											
							T.	ACKLE	S				NTERO	EPT	IONS			0. F	UMB				ST			MI	SC
DATE	TEAM	GP	GS	TK	S	Α	TFL	YDS	SK	YDS	QBH	NO	YDS	LG	TD	PD	FF	FR	TD	YDS	TK	S	Α	FF	FR	S	Α
2019	Vikings	0	0	0	0	0	0	0	0.0	0.0	0	0	0	0	0	0	0	0	0	0	0	0	0	0	0	0	0
NFL TO	TALS	0	0	0	0	0	0	0	0.0	0.0	0	0	0	0	0	0	0	0	0	0	0	0	0	0	0	0	0

SINGLE-GAME HIGHS: DEFENSIVE

Total Tackles 6 vs. Washington Commanders, Oct 13, 2022 6 at Green Bay Packers, Jan 02, 2022

...1 more at 6.

Solo Tackles 3 at Baltimore Ravens, Nov 07, 2021 3 vs. Detroit Lions, Oct 10, 2021

...2 more at 3. 1.0 at New York Jets, Nov 27, 2022 Sacks

1.0 vs. Pittsburgh Steelers, Dec 09, 2021 ...5 more at 1.0.

Forced Fumbles

Tackles For Loss

Passes Defensed 1 at Seattle Seahawks, Dec 02, 2019 1 vs. Green Bay Packers, Nov 21, 2021 1 at Carolina Panthers, Oct 17, 2021

...1 more at 1.

1 vs. Green Bay Packers, Dec 04, 2022 1 at New York Jets, Nov 27, 2022

...5 more at 1.

2023 GAME-BY-GAME REGULAR-SEASON STATISTICS (STEELERS)

																			,									
						T	ACKL	ES			ll ll	ITERC	EPTI	ONS			0. F	UMB				ST			MIS	C		
DATE	OPPONENT	P/S	TK	S	Α	SK	YDS	TFL	YDS	QBH	NO	YDS	LG	TD	PD	FF	FR	TD	YDS	TK	S	Α	FF	FR	S	Α	W/L	SCORE
09/10	49ers											ONI	NACT	ΓIVE	LIST												L	7-30
09/18	Browns	P	2	2	0	0.0	0.0	0	0	0	0	0	0	0	0	0	0	0	0	0	0	0	0	0	0	0	W	26-22
09/24	at Raiders	P	0	0	0	0.0	0.0	0	0	0	0	0	0	0	0	0	0	0	0	0	0	0	0	0	0	0	W	23-18
10/01	at Texans	P	0	0	0	0.0	0.0	0	0	0	0	0	0	0	0	0	0	0	0	0	0	0	0	0	0	0	L	6-30
10/08	Ravens	P	1	0	1	0.0	0.0	0	0	0	0	0	0	0	0	0	0	0	0	0	0	0	0	0	0	0	W	17-10
10/22	at Rams	P	0	0	0	0.0	0.0	0	0	0	0	0	0	0	0	0	0	0	0	0	0	0	0	0	0	0	W	24-17
10/29	Jaguars	P	2	0	2	0.5	4.0	0	0	2	0	0	0	0	0	0	0	0	0	0	0	0	0	0	0	0	L	10-20
11/02	Titans		l										INAC	TIVE													W	20-16
11/12	Packers	P	0	0	0	0.0	0.0	0	0	0	0	0	0	0	0	0	0	0	0	0	0	0	0	0	0	0	W	23-19
11/19	at Browns	P	3	0	3	0.0	0.0	0	0	0	0	0	0	0	0	0	0	0	0	0	0	0	0	0	0	0	L	10-13
11/26	at Bengals	P	0	0	0	0.0	0.0	0	0	0	0	0	0	0	0	0	0	0	0	0	0	0	0	0	0	0	W	16-10
12/03	Cardinals	P	2	1	1	0.0	0.0	0	0	0	0	0	0	0	0	0	0	0	0	0	0	0	0	0	0	0	L	10-24
12/07	Patriots	P	1	0	1	0.0	0.0	0	0	0	0	0	0	0	0	0	0	0	0	0	0	0	0	0	0	0	L	18-21
2023 TO	PIATO	11-0	11	3	8	0.5	4.0	n	n	2	n	n	n	n	n	n	n	n	n	Λ	n	Λ	n	U	Λ	n	7-6	

						TA	CKLES	3			IN	TERC					0. Fl	UMB				ST			MIS	;		
DATE	OPPONENT	P/S	TK	S	Α	SK	YDS	TFL	YDS	QBH	NO	YDS	LG	TD	PD	FF	FR	TD	YDS	TK	S	Α	FF	FR	S	Α	W/L	SCORE
09/11	49ers	Р	2	1	1	0.0	0.0	0	0	0	0	0	0	0	0	0	0	0	0	0	0	0	0	0	0	0	W	19-10
09/18	at Packers	P	1	1	0	0.0	0.0	0	0	0	0	0	0	0	0	0	0	0	0	0	0	0	0	0	0	0	L	10-27
09/25	Texans	Р	2	1	1	0.0	0.0	0	0	0	0	0	0	0	0	0	0	0	0	0	0	0	0	0	0	0	W	23-20
10/02	at Giants	S	3	1	2	0.0	0.0	0	0	0	0	0	0	0	0	0	0	0	0	0	0	0	0	0	0	0	L	12-20
10/09	at Vikings	S	3	1	2	0.0	0.0	1	1	0	0	0	0	0	0	0	0	0	0	0	0	0	0	0	0	0	L	22-29
10/13	Commanders	S	6	2	4	0.0	0.0	0	0	0	0	0	0	0	0	0	0	0	0	0	0	0	0	0	0	0	L	7-12
10/24	at Patriots	S	2	2	0	0.0	0.0	0	0	0	0	0	0	0	0	0	0	0	0	0	0	0	0	0	0	0	W	33-14
10/30	at Cowboys	S	3	2	1	0.0	0.0	0	0	0	0	0	0	0	0	0	0	0	0	0	0	0	0	0	0	0	L	29-49
11/06	Dolphins	S	1	1	0	0.0	0.0	0	0	0	0	0	0	0	0	0	0	0	0	0	0	0	0	0	0	0	L	32-35
11/13	Lions	S	2	2	0	0.0	0.0	1	0	0	0	0	0	0	0	0	0	0	0	0	0	0	0	0	0	0	L	30-31
11/20	at Falcons	S	1	1	0	0.0	0.0	0	0	0	0	0	0	0	0	0	0	0	0	0	0	0	0	0	0	0	L	24-27
11/27	at Jets	S	3	2	1	1.0	7.0	1	7	1	0	0	0	0	0	0	0	0	0	0	0	0	0	0	0	0	L	10-31
12/04	Packers	S	2	1	1	0.0	0.0	1	1	0	0	0	0	0	0	0	0	0	0	0	0	0	0	0	0	0	L	19-28
12/18	Eagles	S	1	0	1	0.0	0.0	0	0	0	0	0	0	0	0	0	0	0	0	0	0	0	0	0	0	0	L	20-25
12/24	Bills	S	0	0	0	0.0	0.0	0	0	0	0	0	0	0	0	0	0	0	0	0	0	0	0	0	0	0	L	13-35
01/01	at Lions	S	0	0	0	0.0	0.0	0	0	1	0	0	0	0	0	0	0	0	0	0	0	0	0	0	0	0	L	10-41
01/08	Vikings	Р	3	0	3	0.0	0.0	0	0	0	0	0	0	0	0	0	0	0	0	0	0	0	0	0	0	0	L	13-29
2022 TO	TALS	17-13	35	18	17	1.0	7.0	4	9	2	0	0	0	0	0	0	0	0	0	0	0	0	0	0	0	0	3-14	

2021 GAME-BY-GAME REGULAR-SEASON STATISTICS (VIKINGS)

														• • • •			١		,									
						T/	CKLES	\$			IN	TERC	EPTI	ONS			0. F	UMB				ST			MIS	C		
DATE	OPPONENT	P/S	TK	S	Α	SK	YDS	TFL	YDS	QBH	NO	YDS	LG	TD	PD	FF	FR	TD	YDS	TK	S	Α	FF	FR	S	Α	W/L	SCORE
09/12	at Bengals	Р	1	1	0	0.0	0.0	0	0	0	0	0	0	0	0	0	0	0	0	0	0	0	0	0	0	0	L	24-27+
09/19	at Cardinals	Р	1	1	0	0.0	0.0	0	0	0	0	0	0	0	0	0	0	0	0	0	0	0	0	0	0	0	L	33-34
09/26	Seahawks	Р	0	0	0	0.0	0.0	0	0	0	0	0	0	0	0	0	0	0	0	0	0	0	0	0	0	0	W	30-17
10/03	Browns	P	6	2	4	0.0	0.0	0	0	0	0	0	0	0	0	0	0	0	0	0	0	0	0	0	0	0	L	7-14
10/10	Lions	S	5	3	2	0.0	0.0	0	0	0	0	0	0	0	0	0	0	0	0	0	0	0	0	0	0	0	W	19-17
10/17	at Panthers	S	4	1	3	1.0	7.0	0	0	0	0	0	0	0	0	1	0	0	0	0	0	0	0	0	0	0	W	34-28+
10/31	Cowboys	S	3	1	2	0.0	0.0	0	0	0	0	0	0	0	0	0	0	0	0	0	0	0	0	0	0	0	L	16-20
11/07	at Ravens	S	3	3	0	1.0	5.0	1	5	2	0	0	0	0	0	0	0	0	0	0	0	0	0	0	0	0	L	31-34+
11/14	at Chargers	S	1	0	1	0.0	0.0	0	0	0	0	0	0	0	0	0	0	0	0	0	0	0	0	0	0	0	W	27-20
11/21	Packers	S	4	2	2	1.0	8.0	0	0	1	0	0	0	0	0	1	0	0	0	0	0	0	0	0	0	0	W	34-31
11/28	at 49ers	S	3	1	2	1.0	5.0	1	5	3	0	0	0	0	0	0	0	0	0	0	0	0	0	0	0	0	L	26-34
12/05	at Lions	P	1	1	0	0.0	0.0	0	0	1	0	0	0	0	0	0	0	0	0	0	0	0	0	0	0	0	L	27-29
12/09	Steelers	P	3	1	2	1.0	9.0	1	9	2	0	0	0	0	0	0	0	0	0	0	0	0	0	0	0	0	W	36-28
12/20	at Bears	P	0	0	0	0.0	0.0	0	0	0	0	0	0	0	0	0	0	0	0	0	0	0	0	0	0	0	W	17-9
12/26	Rams	P	2	1	1	0.0	0.0	0	0	0	0	0	0	0	0	0	0	0	0	0	0	0	0	0	0	0	L	23-30
01/02	at Packers	S	6	1	5	0.0	0.0	0	0	0	0	0	0	0	0	0	0	0	0	0	0	0	0	0	0	0	L	10-37
01/09	Bears	S	3	1	2	0.0	0.0	0	0	1	0	0	0	0	0	0	0	0	0	0	0	0	0	0	0	0	W	31-17
2021 TO	TALS	17-9	46	20	26	5.0	34.0	3	19	10	0	0	0	0	0	2	0	0	0	0	0	0	0	0	0	0	8-9	

^{+ -} Overtime

2020 GAME-BY-GAME REGULAR-SEASON STATISTICS (VIKINGS)

					-				ariiii								,		,									
						TA	CKLE	8			IN	TERC	EPTI	ONS			0. F	UMB				ST			MIS	C		
DATE	OPPONENT	P/S	TK	S	Α	SK	YDS	TFL	YDS	QBH	NO	YDS	LG	TD	PD	FF	FR	TD	YDS	TK	S	Α	FF	FR	S	Α	W/L	SCORE
09/13	Packers	Р	1	0	1	0.0	0.0	0	0	0	0	0	0	0	0	0	0	0	0	0	0	0	0	0	0	0	L	34-43
09/20	at Colts	P	2	2	0	0.0	0.0	0	0	0	0	0	0	0	0	0	0	0	0	0	0	0	0	0	0	0	L	11-28
09/27	Titans	P	0	0	0	0.0	0.0	0	0	0	0	0	0	0	0	0	0	0	0	0	0	0	0	0	0	0	L	30-31
10/04	at Texans	P	1	0	1	0.0	0.0	0	0	0	0	0	0	0	0	0	0	0	0	0	0	0	0	0	0	0	W	31-23
10/11	at Seahawks	P	1	0	1	0.0	0.0	0	0	0	0	0	0	0	0	0	0	0	0	0	0	0	0	0	0	0	L	26-27
10/18	Falcons	P	5	2	3	0.0	0.0	0	0	0	0	0	0	0	0	0	0	0	0	0	0	0	0	0	0	0	L	23-40
11/01	at Packers	P	1	0	1	0.0	0.0	0	0	0	0	0	0	0	0	0	0	0	0	0	0	0	0	0	0	0	W	28-22
11/08	Lions	P	4	1	3	0.5	2.0	0	0	1	0	0	0	0	0	0	0	0	0	0	0	0	0	0	0	0	W	34-20
11/16	at Bears	P	3	3	0	0.0	0.0	0	0	0	0	0	0	0	0	0	0	0	0	0	0	0	0	0	0	0	W	19-13
11/22	Cowboys	P	2	1	1	0.0	0.0	0	0	0	0	0	0	0	0	0	0	0	0	0	0	0	0	0	0	0	L	28-31
11/29	Panthers	P	3	0	3	0.0	0.0	0	0	0	0	0	0	0	0	0	0	0	0	0	0	0	0	0	0	0	W	28-27
12/06	Jaguars	P	1	0	1	0.0	0.0	0	0	0	0	0	0	0	0	0	0	0	0	0	0	0	0	0	0	0	W	27-24+
12/13	at Buccaneers	Р	1	0	1	0.0	0.0	0	0	1	0	0	0	0	0	0	0	0	0	0	0	0	0	0	0	0	L	14-26
12/20	Bears	Р	3	2	1	0.0	0.0	0	0	0	0	0	0	0	0	0	0	0	0	0	0	0	0	0	0	0	L	27-33
12/25	at Saints	Р	3	1	2	0.0	0.0	0	0	0	0	0	0	0	0	0	0	0	0	0	0	0	0	0	0	0	L	33-52
01/03	at Lions	Р	0	0	0	0.0	0.0	0	0	0	0	0	0	0	0	0	0	0	0	0	0	0	0	0	0	0	W	37-35
2020 TO	TALS	16-0	31	12	19	0.5	2.0	0	0	2	0	0	0	0	0	0	0	0	0	0	0	0	0	0	0	0	7-9	
+ - Overtim	ne																											

²⁰¹⁹ GAME-BY-GAME REGULAR-SEASON STATISTICS (VIKINGS)

						T	ACKLE	S			- 11	NTERO	EPTI	ONS			0. FL	JMB				ST			MIS	C		
DATE	OPPONENT	P/S	TK	S	Α	SK	YDS	TFL	YDS	QBH	NO	YDS	LG	TD	PD	FF	FR	TD	YDS	TK	S	Α	FF	FR	S	Α	W/L	SCORE
09/08	Falcons											ONI	NACT	IVE L	IST												W	28-12
09/15	at Packers												INAC	TIVE													L	16-21
09/22	Raiders												INAC	TIVE													W	34-14
09/29	at Bears												INAC	TIVE													L	6-16
10/06	at Giants												INAC	TIVE													W	28-10
10/13	Eagles												INAC	TIVE													W	38-20
10/20	at Lions												INAC	TIVE													W	42-30
10/24	Redskins												INAC	TIVE													W	19-9
11/03	at Chiefs												INAC	TIVE													L	23-26
11/10	at Cowboys	P	3	2	1	0.5	2.0	0	0	1	0	0	0	0	0	0	0	0	0	0	0	0	0	0	0	0	W	28-24
11/17	Broncos	P	2	0	2	0.0	0.0	0	0	0	0	0	0	0	0	0	0	0	0	0	0	0	0	0	0	0	W	27-23
12/02	at Seahawks	P	3	3	0	0.0	0.0	0	0	0	0	0	0	0	1	0	0	0	0	0	0	0	0	0	0	0	L	30-37
12/08	Lions	Р	0	0	0	0.0	0.0	0	0	0	0	0	0	0	0	0	0	0	0	0	0	0	0	0	0	0	W	20-7
12/15	at Chargers	Р	1	1	0	0.0	0.0	0	0	0	0	0	0	0	0	0	0	0	0	0	0	0	0	0	0	0	W	39-10
12/23	Packers	Р	1	0	1	0.0	0.0	0	0	0	0	0	0	0	0	0	0	0	0	0	0	0	0	0	0	0	L	10-23
12/29	Bears	S	3	1	2	1.0	8.0	0	0	0	0	0	0	0	0	1	0	0	0	0	0	0	0	0	0	0	L	19-21
2019 TO	TALS	7-1	13	7	6	1.5	10.0	0	0	1	0	0	0	0	1	1	0	0	0	0	0	0	0	0	0	0	10-6	

2019 GAME-BY-GAME POSTSEASON STATISTICS (VIKINGS)

						T	ACKL	ES			ı I	NTERC	EPTI	ONS			0. F	UMB				ST			MIS	C		
DATE	OPPONENT	P/S	TK	S	Α	SK	YDS	TFL	YDS	QBH	NO	YDS	LG	TD	PD	FF	FR	TD	YDS	TK	S	Α	FF	FR	S	Α	W/L	SCORE
01/05	at Saints											DI	D NO	T PL	AY .												W	26-20+
01/11	at 49ers											DI	D NO	T PL	ΑY												L	10-27
2019 TO	TALS		0	0	0	0.0	0.0	0	0	0	0	0	0	0	0	0	0	0	0	0	0	0	0	0	0	0	1-1	
+ - Overtin	ne																											•

r - Overtillie



HEIGHT: 6-4 WEIGHT: 235 BORN: April 10, 2000 **COLLEGE:** UT Martin **RODNEY WILLIAMS**

BIRTHPLACE Memphis. TN HOW ACQUIRED: FA '22 NFL EXPERIENCE: 1st year

PRO CAREER

♦ Has yet to make NFL debut

2022 (STEELERS)

◆ Spent the season on the Steelers practice squad

TRANSACTIONS

- Signed a reserve/future contract with Pittsburgh on Jan. 10, 2023
- Signed to the Steelers practice squad on Sept. 13, 2022
- Waived by Denver on Aug. 16, 2022
- Signed a contract with Denver on May 4, 2022

COLLEGE

- Played in 53 games (26 starts) at Tennessee-Martin (2016-21)
- Registered 99 receptions for 1,217 yards (12.3 avg.) with seven touchdowns
- Finished his career ranked ninth in school history in receptions

PERSONAL

- Attended Germantown High School (TN)
- Was named an all-metro performer and to the 15-AAA All-District second team in 2015
- Spotlighted as a top prospect in Tennessee by recruiter Murphy Fair

			RODNEY	WILLIAMS	NFL REGUI	AR SEASON	RUSHING	G/RECEIVI	NG STATIST	ICS			
					REC	EIVING				RUS	SHING		
DATE	TEAM	GP	GS	NO.	YDS.	AVG.	LG	TD	NO.	YDS.	AVG.	LG	TD
2022	Steelers	0	0	0	0	0.0	0	0	0	0	0.0	0	0
2023	Steelers	0	0	0	0	0.0	0	0	0	0	0.0	0	0
NFL TO	TALS	0	0	0	0	0.0	0	0	0	0	0.0	0	0

			RODNEY	WILLIAMS' N	IFL REGUL	AR SEASO	IN RETURN S	TATISTICS				
			KICKOFF	RETURNS					PUNT RETUR	RNS		
DATE	TEAM	RET.	YDS.	AVG.	LG	TD	NO.	FC	YDS.	AVG.	LG	TD
2022	Steelers	0	0	0.0	0	0	0	0	0	0.0	0	0
2023	Steelers	0	0	0.0	0	0	0	0	0	0.0	0	0
NFL TO	TALS	0	0	0.0	0	0	0	0	0	0.0	0	0

				REC	EIVING				RUS	HING				
DATE	OPPONENT	P/S	NO.	YDS.	AVG.	LG	TD	NO.	YDS.	AVG.	LG	TD	W/L	SCORE
09/10	49ers					PI	RACTICE S	QUAD					L	7-30
09/18	Browns					PI	RACTICE S	QUAD					W	26-22
09/24	at Raiders					PI	RACTICE S	QUAD					W	23-18
10/01	at Texans					PI	RACTICE S	QUAD					L	6-30
10/08	Ravens						DID NOT P	LAY					W	17-10
10/22	at Rams						DID NOT P	LAY					W	24-17
10/29	Jaguars						DID NOT P	LAY					L	10-20
11/02	Titans						DID NOT P	LAY					W	20-16
11/12	Packers						DID NOT P	LAY					W	23-19
11/19	at Browns						DID NOT P	LAY					L	10-13
11/26	at Bengals						DID NOT P	LAY					W	16-10
12/03	Cardinals						DID NOT P	LAY					L	10-24
12/07	Patriots						DID NOT P	LAY					L	18-21
2023 TO	TALS	0-0	0	0	0.0	0	0	0	0	0.0	0	0	7-6	

Steelers

				ALL WITHIL	DI WILLIE	Luobin	LIIOOII O		(OILLELINO	,				
				REC	EIVING				RU:	SHING				
DATE	OPPONENT	P/S	NO.	YDS.	AVG.	LG	TD	NO.	YDS.	AVG.	LG	TD	W/L	SCORE
09/18	Patriots					PR	ACTICE S	QUAD					L	14-17
09/22	at Browns					PR	ACTICE S	QUAD					L	17-29
10/02	Jets					PR	ACTICE S	QUAD					L	20-24
10/09	at Bills					PR	ACTICE S	QUAD					L	3-38
10/16	Buccaneers					PR	ACTICE S	QUAD					W	20-18
10/23	at Dolphins					PR	ACTICE S	QUAD					L	10-16
10/30	at Eagles					PR	ACTICE S	QUAD					L	13-35
11/13	Saints					PR	ACTICE S	QUAD					W	20-10
11/20	Bengals					PR	ACTICE S	QUAD					L	30-37
11/28	at Colts					PR	ACTICE S	QUAD					W	24-17
12/04	at Falcons					PR	ACTICE S	QUAD					W	19-16
12/11	Ravens					PR	ACTICE S	QUAD					L	14-16
12/18	at Panthers					PR	ACTICE S	QUAD					W	24-16
12/24	Raiders					PR	ACTICE S	QUAD					W	13-10
01/01	at Ravens					PR	ACTICE S	QUAD					W	16-13
01/08	Browns					PR	ACTICE S	QUAD					W	28-14
2022 TO	TALS	0-0	0	0	0.0	0	0	0	0	0.0	0	0	8-8	

WON 7, LOST 6						MIKI	ETOMLIN	(13 GAMES)
09/10	L	7-30		San	Francisco			67,679
09/18	W	26-22			eland			67,576
19/24	W	23-18			s Vegas			62,541
0/01	L	6-30			ouston			71,399
0/08	W	17-10			more			67.272
0/22	W	24-17			A. Rams			73,471
10/29	L	10-20			sonville			67,225
11/02	W	20-16		Tenr	essee			65,969
11/12	W	23-19		Gree	n Bay			67,617
11/19	L	10-13			eveland			67,919
11/26	W	16-10		at Ci	ncinnati			65,090
12/03	L	10-24		Arizo	ona			66,436
12/07	L	18-21		New	England			66,376
		2023	TEAN	M STAT	ISTICS			
							PIT	OPP.
Rush	ina						217 81	245 75
Pass							118	143
							118	27
Pena		ndo/Att					62/178	72/183
	Down-Ma Down Ef						34.8%	39.3%
	h Down-N						5/13	6/13
	h Down-R						38.5%	46.2%
TOTAL NET YARDS	DOMII L	···cicity					3,803	4.483
	Per Game						292.5	344.8
	Plays						784	842
	Per Play						4.9	5.3
NET YARDS RUSHIN							1,466	1,533
	Per Game						112.8	117.9
	Rushes						348	364
	Per Rush						4.2	4.2
NET YARDS PASSIN							2,337	2,950
	Per Game						179.8	226.9
	ed/Yards						27/196	36/228
	s Yards						2,533	3,178
	npts/Com	pletions					409/252	442/264
	of Comple						61.6%	59.7%
	ntercepte	ed					7	13
PUNTS/AVERAGE							73/44.7	62/46.3
	unting A	/erage					39.7	40.2
PUNT RETURN/AVG							24/6.6	25/9.0
KICKOFF RETURN/A							20/22.2	15/26.3
INTERCEPTION RET	URN/AV).					13/12.2	7/17.9
PENALTIES/YARDS	_						70/602	78/660
FUMBLES/BALL LOS	ST						11/4	21/8
TOUCHDOWNS							20	25
Rush							9	8
Pass Retur							2	17 0
EXTRA POINTS/ATT							17/17	18/20
TWO POINT CONVE		IT.					1/3	5/5
FIELD GOALS/ATTE							23/25	24/27
AVG. TIME OF POSS							28:58	31:02
		01	-	02	03	Q4		T PT:
* SCORE BY PERIOR	IS .			54	53	69		0 21
* SCORE BY PERIOD TEAM	IS	34						
TEAM)S			89	47	44		0 25
TEAM DPPONENTS SCORING	TD	34 70 RU	PA	89 RT	K-PAT	FG 44	2PT	S PT:
TEAM DPPONENTS SCORING C. Boswell	TD 0	34 70 RU 0	PA 0	89 RT 0	K-PAT 17/17	FG 23/25	2PT 0	S PT:
TEAM DPPONENTS SCORING C. Boswell N. Harris	TD 0 4	34 70 RU 0 4	PA 0 0	89 RT 0 0	K-PAT 17/17 0/0	FG 23/25 0/0	2PT 0 0	S PT: 0 8 0 2
TEAM DPPONENTS SCORING C. Boswell N. Harris D. Johnson	TD 0 4 3	34 70 RU 0 4	PA 0 0 3	89 RT 0 0	K-PAT 17/17 0/0 0/0	FG 23/25 0/0 0/0	2PT 0 0 0	S PT: 0 8 0 2 0 1:
TEAM OPPONENTS SCORING C. Boswell N. Harris D. Johnson G. Pickens	TD 0 4 3 3	34 70 RU 0 4 0	PA 0 0 3 3	RT 0 0 0 0 0 0	K-PAT 17/17 0/0 0/0 0/0	FG 23/25 0/0 0/0 0/0	2PT 0 0 0 0	S PT: 0 8 0 2 0 1: 0 1:
TEAM OPPONENTS SCORING C. Boswell N. Harris D. Johnson G. Pickens J. Warren	TD 0 4 3 3 3	34 70 RU 0 4 0 0 3	PA 0 0 3 3	89 RT 0 0 0 0	K-PAT 17/17 0/0 0/0 0/0 0/0	FG 23/25 0/0 0/0 0/0 0/0	2PT 0 0 0 0 0	S PT: 0 8 0 2 0 1: 0 1: 0 1:
FEAM DPPONENTS SCORING C. Boswell V. Harris D. Johnson G. Pickens J. Warren P. Freiermuth	TD 0 4 3 3 3 2	34 70 RU 0 4 0 0 3	PA 0 0 3 3 0 2	89 RT 0 0 0 0	K-PAT 17/17 0/0 0/0 0/0 0/0 0/0	FG 23/25 0/0 0/0 0/0 0/0 0/0	2PT 0 0 0 0 0 0	S PT 0 8 0 2 0 1 0 1 0 1 0 1 0 1
TEAM DPPONENTS SCORING C. Boswell N. Harris D. Johnson G. Pickens J. Warren P. Freiermuth C. Austin III	TD 0 4 3 3 3 2	34 70 RU 0 4 0 0 3 0	PA 0 0 3 3 0 2 1	89 RT 0 0 0 0 0	K-PAT 17/17 0/0 0/0 0/0 0/0 0/0 0/0 0/0	FG 23/25 0/0 0/0 0/0 0/0 0/0 0/0	2PT 0 0 0 0 0 0 1	S PT 0 8 0 2 0 1 0 1 0 1 0 1 0 1 0 0
TEAM DPPONENTS SCORING C. Boswell N. Harris D. Johnson G. Pickens J. Warren P. Freiermuth C. Austin III A. Highsmith	TD 0 4 3 3 3 2 1	34 70 RU 0 4 0 0 3 0	PA 0 0 3 3 0 2 1 0	89 RT 0 0 0 0 0 0 0	K-PAT 17/17 0/0 0/0 0/0 0/0 0/0 0/0 0/0 0/0	FG 23/25 0/0 0/0 0/0 0/0 0/0 0/0 0/0	2PT 0 0 0 0 0 0 1	S PT: 0 8 0 2 0 1: 0 1: 0 1: 0 1: 0 0 0
TEAM DPPONENTS SCORING C. Boswell N. Harris D. Johnson G. Pickens J. Warren P. Freiermuth C. Austin III A. Highsmith K. Pickett	TD 0 4 3 3 3 2 1 1 1 1	34 70 RU 0 4 0 0 3 0 0 0	PA 0 0 3 3 0 2 1 0 0 0	89 RT 0 0 0 0 0 0 0 1	K-PAT 17/17 0/0 0/0 0/0 0/0 0/0 0/0 0/0 0/0	FG 23/25 0/0 0/0 0/0 0/0 0/0 0/0 0/0 0/0	2PT 0 0 0 0 0 0 1 0 0	S PT: 0 8 0 2: 0 1: 0 1: 0 1: 0 0 0 0 0 0 0 0 0 0 0 0
TEAM OPPONENTS SCORING C. Boswell N. Harris D. Johnson G. Pickens J. Warren P. Freiermuth C. Austin III A. Highsmith K. Pickett M. Trubisky	TD 0 4 3 3 3 2 1 1 1 1 1 1	34 70 RU 0 4 0 0 3 0 0 0 0	PA 0 0 0 3 3 0 2 1 0 0 0 0	89 RT 0 0 0 0 0 0 0 0 0	K-PAT 17/17 0/0 0/0 0/0 0/0 0/0 0/0 0/0 0/0 0/0	FG 23/25 0/0 0/0 0/0 0/0 0/0 0/0 0/0 0/0 0/0 0/	2PT 0 0 0 0 0 0 1 0 0 0	S PT: 0 8 0 2: 0 1: 0 1: 0 1: 0 0 0 0 0 0 0 0 0 0 0 0
TEAM DPPONENTS SCORING C. Boswell N. Harris D. Johnson G. Pickens J. Warren P. Freiermuth C. Austin III A. Highsmith K. Pickett M. Trubisky T. Watt	TD 0 4 3 3 3 2 1 1 1 1	34 70 RU 0 4 0 0 3 0 0 0 0 1 1	PA 0 0 0 3 3 3 0 2 1 0 0 0 0 0 0	89 RT 0 0 0 0 0 0 0 1 0 1	K-PAT 17/17 0/0 0/0 0/0 0/0 0/0 0/0 0/0 0/0 0/0 0/	FG 23/25 0/0 0/0 0/0 0/0 0/0 0/0 0/0 0/0 0/0 0/	2PT 0 0 0 0 0 0 1 0 0 0 0 0 0	S PT: 0 8 8 0 2 0 1: 0 1: 0 1: 0 1: 0 1: 0 0 1: 0 0 0 0
TEAM DPPONENTS SCORING C. Boswell N. Harris D. Johnson G. Pickens J. Warren P. Freiermuth C. Austin III A. Highsmith K. Highswith M. Trubisky T. Watt M. Killebrew	TD 0 4 3 3 3 2 1 1 1 1 1 1 0 0	34 70 RU 0 4 0 0 3 0 0 0 1 1 1	PA 0 0 0 3 3 0 2 1 0 0 0 0 0 0 0	89 RT 0 0 0 0 0 0 0 1 0 0	K-PAT 17/17 0/0 0/0 0/0 0/0 0/0 0/0 0/0 0/0 0/0 0/	FG 23/25 0/0 0/0 0/0 0/0 0/0 0/0 0/0 0/0 0/0 0/	2PT 0 0 0 0 0 0 0 0 0 0 0 0 0 0 0 0 0 0 0	S PT: 0 8 0 2 0 1: 0 1: 0 1: 0 0 0 0 0 0 0 0 1 1 1 1
TEAM DPPONENTS SCORING C. Boswell N. Harris D. Johnson G. Pickens J. Warren P. Freiermuth C. Austin III A. Highsmith K. Pickett M. Trubisky T. Watt	TD 0 4 3 3 3 2 1 1 1 1	34 70 RU 0 4 0 0 3 0 0 0 0 1 1	PA 0 0 0 3 3 3 0 2 1 0 0 0 0 0 0	89 RT 0 0 0 0 0 0 0 1 0 1	K-PAT 17/17 0/0 0/0 0/0 0/0 0/0 0/0 0/0 0/0 0/0	FG 23/25 0/0 0/0 0/0 0/0 0/0 0/0 0/0 0/0 0/0 0/	2PT 0 0 0 0 0 0 0 0 0 0 0 0 0 0 0 0 0 0 0	S PT: 0 88 0 22 0 11 0 11 0 11 0 11 0 0 11 0 0 0 0

* RUSHING	NO	VDS	AVG		LONG		TD
N. Harris	NO. 171	690	4.0		25		4
J. Warren	109	612	5.6		74t		3
K. Pickett	42	54	1.3		11		1
M. Trubisky	14	53	3.8		15		1
C. Austin III	9	42	4.7		12		0
G. Pickens	2	15 0	7.5 0.0		16 0		0
C. Heyward TEAM	348	1,466	4.2		74t		9
OPPONENTS	364	1,533	4.2		69		8
* RECEIVING	TAR	NO.	YDS	AVG	LON	10	TD
G. Pickens	84	NU. 49	767	15.7	71	t	3
D. Johnson	67	37	475	12.8	39		3
J. Warren	53	42	272	6.5	30		0
A. Robinson II	41	27	225	8.3	31		0
P. Freiermuth	37	24	227	9.5	29		2
N. Harris	33 32	24 21	149 163	6.2	32 13		0
C. Heyward C. Austin III	28	17	180	7.8 10.6	72	t	0
D. Washington	9	6	53	8.8	12		0
M. Boykin	3	2	11	5.5	6		0
A. McFarland Jr.	2	2	11	5.5	6		0
R. Williams	2	0	0	0.0	0		0
G. Olszewski	1	1	0	0.0	0		0
TEAM	392 425	252 264	2,533 3,178	10.1 12.0	72 56		9
OPPONENTS				12.0		τ	17
* INTERCEPTIONS D. Kazee	NO. 2	YDS 37	AVG 18.5		LONG 30		TD 0
L. Wallace	2	0	0.0		0		0
K. Neal	1	32	32.0		32		0
A. Highsmith	1	30	30.0		30t		1
M. Walker	1	30	30.0		30		0
T. Watt	1	24	24.0		24		0
T. Thompson	1	6	6.0		6		0
C. Sullivan	1	0	0.0		0		0
J. Porter Jr. K. Alexander	1	0	0.0		0		0
P. Peterson	i	0	0.0		0		0
TEAM	13	159	12.2		32		1
OPPONENTS	7	125	17.9		33		
OPPUNENTS	,	125	17.7		33		0
* FUMBLES	FUM	LST	FF.		REC		TD
* FUMBLES G. Olszewski	FUM 2	LST 2	FF 0		REC 0		TD 0
* FUMBLES G. Olszewski J. Warren	FUM 2 2	LST 2 1	FF 0 0		REC 0 0		TD 0
* FUMBLES G. Olszewski J. Warren M. Trubisky	FUM 2 2 2	LST 2 1 1 1	FF 0 0 0		0 0 1		TD 0 0
* FUMBLES G. Olszewski J. Warren M. Trubisky N. Harris	FUM 2 2 1	LST 2 1 1 0	FF 0 0 0 0		REC 0 0 1		TD 0 0 0
* FUMBLES G. Olszewski J. Warren M. Trubisky N. Harris C. Austin III	FUM 2 2 2	LST 2 1 1 0 0 0	0 0 0 0 0		REC 0 0 1 0		TD 0 0 0 0
* FUMBLES G. Olszewski J. Warren M. Trubisky N. Harris	FUM 2 2 1 1	LST 2 1 1 0	FF 0 0 0 0		REC 0 0 1		0 0 0 0 0
* FUMBLES G. Olszewski J. Warren M. Trubisky N. Harris C. Austin III I. Seumalo	FUM 2 2 1 1 1 0 1 2	LST 2 1 1 1 0 0 0 0 0 0 0 0 0 0	FF 0 0 0 0 0 0		REC 0 0 1 0 1 1 1 0 2		TD 0 0 0 0
* FUMBLES G. Olszewski J. Warren M. Trubisky N. Harris C. Austin III I. Seumalo M. Cole K. Pickett G. Pickens	FUM 2 2 1 1 1 0 1 2	LST 2 1 1 1 0 0 0 0 0	FF 0 0 0 0 0 0 0 0 0 0 0 0 0 0 0 0 0 0		REC 0 0 1 0 1 1 1 0 2		TD 0 0 0 0 0 0 0
* FUMBLES G. Olszewski J. Warren M. Trubisky N. Harris C. Austin III I. Seumalo M. Cole K. Pickett G. Pickens TEAM	FUM 2 2 1 1 1 1 0 1 2 1 1 1 1 1 1 1 1 1 1 1	LST 2 1 1 1 0 0 0 0 0 0 0 0 0 0 0 0 0 4	FF 0 0 0 0 0 0 0 0 0 0 0 0 0 0 0 0 0 0		REC 0 0 1 1 0 1 1 0 2 0 5		TD 0 0 0 0 0 0 0
FUMBLES G. Olszewski J. Warren M. Trubisky N. Harris C. Austin III I. Seumalo M. Cole K. Pickett G. Pickens TEAM OPPONENTS	FUM 2 2 1 1 1 0 1 2 1 11 22	LST 2 1 1 1 0 0 0 0 0 0 0 0 0 4 4 8 8	FF 0 0 0 0 0 0 0 0 0 0		REC 0 0 1 1 0 1 1 0 2 0 5 5		TD 0 0 0 0 0 0 0 0 0 0 0 0 0 0 0 0 0 0 0
FUMBLES G. Olszewski J. Warren M. Trubisky N. Harris C. Austin III I. Seumalo M. Cole K. Pickett G. Pickets TEAM	FUM 2 2 1 1 1 0 1 2 1 11 21	LST 2 1 1 1 0 0 0 0 0 0 0 0 0 4 4 8 8	FF 0 0 0 0 0 0 0 0 0 0	TB	REC 0 0 1 1 0 1 1 1 0 2 2 0 5 5 5 IN	LG	TD 0 0 0 0 0 0 0 0 0 0 0 0 0 0 0 0 0 0 0
FUMBLES G. Olszewski J. Warren M. Trubisky N. Harris C. Austin III I. Seumalo M. Cole K. Pickett G. Pickens TEAM OPPONENTS - PUNTING P. Harvin III	FUM 2 2 1 1 1 0 1 2 1 11 21 NO. 62	LST 2 1 1 0 0 0 0 0 0 0 0 0 4 8 8 4VG 2,769 44.7	FF 0 0 0 0 0 0 0 0 0 0 0 0 0 0	5	REC 0 0 1 1 0 1 1 1 0 2 0 5 5 5 IN 25	63	TD 0 0 0 0 0 0 0 0 0 0 0 0 0 0 0 0 0 0 0
FUMBLES G. Olszewski J. Warren M. Trubisky N. Harris C. Austin III I. Seumalo M. Cole K. Pickett G. Pickets TEAM TEAM PUNTING P. Harvin III P. Harvin III S. Wing	FUM 2 2 1 1 1 0 1 2 1 11 21 NO. 62 11	LST 2 1 1 0 0 0 0 0 0 0 0 4 8 8 4 4 7 495 4 5 4 5 0	FF 0 0 0 0 0 0 0 0 0 0 0 0 0 0 0 0 0 0	5	REC 0 0 1 1 0 1 1 0 2 0 5 5 5	63 52	TD 0 0 0 0 0 0 0 0 0 0 0 0 0 0 0 0 0 0 0
* FUMBLES G. Olszewski J. Warren M. Trubisky N. Harris C. Austin III I. Seumalo M. Cole K. Pickens TEAM OPPONENTS *- PUNTING P. Harvin III B. Wing TEAM	FUM 2 2 1 1 1 0 1 2 1 11 21 NO. 62	LST 2 1 1 0 0 0 0 0 0 0 0 0 4 8 8 4VG 2,769 44.7	FF 0 0 0 0 0 0 0 0 0 0 0 0 0 0	5	REC 0 0 1 1 0 1 1 1 0 2 0 5 5 5 IN 25	63	TD 0 0 0 0 0 0 0 0 0 0 0 0 0 0 0 0 0 0 0
* FUMBLES G. Olszewski J. Warren M. Trubisky N. Harris C. Austin III I. Seumalo M. Cole K. Pickent TEAM OPPONENTS ** PUNTING P. Harvin III B. Wing TEAM OPPONENTS	FUM 2 2 1 1 1 0 1 2 1 11 21 NO. 62 11 73 62	LST 2 1 1 0 0 0 0 4 8 YDS AVG 2,769 44.7 495 45.0 3,264 44.7 2,869 46.3	FF 0 0 0 0 0 0 0 0 0 0 0 0 0 0 0 0 0 0	5 2 7 9	REC 0 0 1 0 1 1 0 2 0 5 5 IN 25 3 28 26	63 52 63 68	TD 0 0 0 0 0 0 0 0 0 0 0 0 0
* FUMBLES G. Olszewski J. Warren M. Trubisky N. Harris C. Austin III I. Seumalo M. Cole K. Pickens TEAM OPPONENTS *- PUNTING P. Harvin III B. Wing TEAM	FUM 2 2 1 1 1 1 0 0 1 2 1 1 1 1 2 1 NO. 62 1 1 1 73 62 RET 23	2 1 1 0 0 0 0 0 0 0 0 0 0 4 8 YDS AVG 2,769 44.7 495 45.0 3,264 44.7 2,869 46.3	FF 0 0 0 0 0 0 0 0 0 0 0 0 0 0 0 0 0 0	5 2 7 9 AVG 6.6	REC 0 0 1 1 0 1 1 1 0 2 0 5 5 5 1 1 1 2 2 0 5 5 2 1 2 1 2 1 2 1 2 1 2 1 2 1 2 1 2 1	63 52 63 68	TD 0 0 0 0 0 0 0 0 0 0 0
FUMBLES G. Olszewski G. Olszewski J. Warren M. Trubisky N. Harris C. Austin III I. Seumalo M. Cole K. Pickett G. Pickens TEAM PUNTING P. Harvin III B. Wing TEAM COPPONENTS PUNTING P. Harvin III C. Austin III C. Austin III C. Austin III C. Austin III C. Austin III C. Olszewski	FUM 2 2 1 1 1 0 0 1 2 1 1 1 2 1 1 1 2 1 1 7 3 6 2 RET 2 3 1	LST 2 1 1 0 0 0 0 0 0 0 0 0 0 0 0 4 4 8 8 45.0 45.0 45.0 45.0 46.3 2.869 46.3 10 1 1 1 1 1 1 1 1 1 1 1 1 1 1 1 1 1 1	FF 0 0 0 0 0 0 0 0 0 0 0 0 0 0 0 0 0 0	5 2 7 9 AVG 6.6 8.0	REC 0 0 1 1 0 2 0 5 5 5 IN 25 3 28 26 LON 21 8	63 52 63 68	TD 0 0 0 0 0 0 0 0 0 0 0 0 0 0 0 0 0 0 0
* FUMBLES G. Olszewski G. Olszewski J. Warren M. Trubisky N. Harris C. Austin III I. Seumalo M. Cole K. Pickens TEAM OPPONENTS ** PUNTING P. Harvin III B. Wing TEAM OPPONENTS ** PUNT KETURNS C. Austin III G. Olszewski TEAM	FUM 2 2 1 1 1 0 1 1 2 1 11 21 NO. 62 11 73 62 RET 23 1 1 24	LST 2 1 1 0 0 0 0 0 0 0 0 0 0 4 4 8 8 45.0 45.0 45.0 45.0 10 1 1 1 1 1 1 1 1 1 1 1 1 1 1 1 1 1	FF 0 0 0 0 0 0 0 0 0 0 0 0 0 0 0 0 0 0	5 2 7 9 AVG 6.6 8.0 6.6	REC 0 0 1 1 0 1 1 0 2 0 5 5 5 IN 25 3 28 26 LON 21 8 8 8 8 1 1 1 1 1 1 1 1 1 1 1 1 1	63 52 63 68	TD 0 0 0 0 0 0 0 0 0 0 0 0 0 0 0 0 0 0 0
* FUMBLES G. Olszewski J. Warren M. Trubisky N. Harris C. Austin III I. Seumalo M. Cole K. Pickens TEAM OPPONENTS ** PUNTING P. Harvin III B. Wing TEAM OPPONENTS ** PUNT BETURNS C. Austin III G. Olszewski TEAM OPPONENTS	FUM 2 2 1 1 1 0 0 1 2 1 1 1 2 1 1 1 2 1 1 7 3 6 2 RET 2 3 1	LST 2 1 1 0 0 0 0 0 0 0 0 0 0 0 0 4 4 8 8 45.0 45.0 45.0 45.0 46.3 2.869 46.3 10 1 1 1 1 1 1 1 1 1 1 1 1 1 1 1 1 1 1	FF 0 0 0 0 0 0 0 0 0 0 0 0 0 0 0 0 0 0	5 2 7 9 AVG 6.6 8.0	REC 0 0 1 1 0 2 0 5 5 5 IN 25 3 28 26 LON 21 8	63 52 63 68	TD 0 0 0 0 0 0 0 0 0 0 0 0 0 0 0 0 0 0 0
* FUMBLES G. Olszewski J. Warren M. Trubisky N. Harris C. Austin III I. Seumalo M. Cole K. Pickens TEAM OPPONENTS * PUNTING P. Harvin III B. Wing TEAM OPPONENTS * VINT BETURNS C. Austin III C. Olszewski TEAM OPPONENTS * KICKOFF RETURNS	FUM 2 2 1 1 1 0 1 2 1 1 11 21 NO. 62 11 73 62 RET 23 1 24 25	LST 2 1 1 0 0 0 0 0 0 0 0 0 0 0 0 0 0 0 0 0	FF 0 0 0 0 0 0 0 0 0 0 0 0 0 0 0 0 0 0	5 2 7 9 AVG 6.6 8.0 6.6	REC 0 0 1 1 0 1 1 1 0 2 0 5 5 5 1 1 25 3 28 26 LON 21 8 21 8 21 21 21 21 21 21 21 21 21 21 21 21 21	63 52 63 68	TD 0 0 0 0 0 0 0 0 0 0 0 0 0 0 0 0 0 0 0
*FUMBLES G. Olszewski J. Warren M. Trubisky N. Harris C. Austin III I. Seumalo M. Cole K. Pickent TEAM OPPONENTS *PUNTING P. Harvin III B. Wing TEAM OPPONENTS *PUNT RETURNS C. Austin III G. Olszewski TEAM OPPONENTS ** ** ** ** ** ** ** ** ** ** ** ** **	FUM 2 2 2 1 1 1 0 0 1 1 1 1 1 1 1 1 1 1 1 1	LST 2 1 1 0 0 0 0 0 0 0 0 0 0 0 0 0 0 0 0 0	FF 0 0 0 0 0 0 0 0 0 0 0 0 0 0 0 0 0 0	5 2 7 9 AVG 6.6 8.0 6.6	REC 0 0 0 1 1 0 0 1 1 1 0 0 2 0 5 5 5 1 IN 25 3 3 28 26 LON 21 8 21 21 21 SAN 21 37	63 52 63 68	TD 0 0 0 0 0 0 0 0 0 0 0 0 0 0 0 0 0 0 0
* FUMBLES G. Olszewski J. Warren M. Trubisky N. Harris C. Austin III I. Seumalo M. Cole K. Pickens TEAM OPPONENTS * PUNTING P. Harvin III B. Wing TEAM OPPONENTS * VINT BETURNS C. Austin III G. Olszewski TEAM OPPONENTS * KICKOFF RETURNS A. McFarland Jr. G. Igwebuike	FUM 2 2 2 1 1 1 1 0 1 1 2 1 1 1 1 2 1 1 1 1	LST 2 1 1 0 0 0 0 0 0 0 0 0 0 0 0 0 0 0 0 0	FF 0 0 0 0 0 0 0 0 0 0 0 0 0 0 0 0 0 0	5 2 7 9 AVG 6.6 8.0 6.6	REC 0 0 0 1 1 0 0 1 1 1 0 0 2 2 0 5 5 5 1 1 1 1 0 0 2 2 8 2 6 1 2 1 2 1 1 2 1 1 2 1 1 2 1 1 2 1 1 2 1	63 52 63 68	TD 0 0 0 0 0 0 0 0 0 0 0 0 0 0 0 0 0 0 0
FUMBLES G. Olszewski J. Warren M. Trubisky N. Harris C. Austin III I. Seumalo M. Cole K. Pickett G. Pickens TEAM OPPONENTS PUNTING P. Harvin III B. Wing TEAM OPPONENTS PUNT KETURNS C. Austin III G. Olszewski TEAM OPPONENTS KICKOFF RETURNS A. McFarland Jr. G. Igwebuike D. King III	2 2 1 1 1 1 2 1 1 1 2 1 1 7 3 6 2 1 1 2 4 2 5 NO. 6 6 7 4	LST 2 1 1 0 0 0 0 0 0 0 0 0 0 0 0 0 0 0 0 0	FF 0 0 0 0 0 0 0 0 0 0 0 0 0 0 0 0 0 0	5 2 7 9 AVG 6.6 8.0 6.6	REC 0 0 0 1 1 0 2 1 0 0 5 5 5 5 3 28 26 LONG 37 36 27	63 52 63 68	TD 0 0 0 0 0 0 0 0 0 0 0 0 0 0 0 0 0 0 0
* FUMBLES G. Olszewski G. Olszewski J. Warren M. Trubisky N. Harris C. Austin III L. Seumalo M. Cole K. Pickett G. Pickens TEAM OPPONENTS * PUNTING P. Harvin III B. Wing TEAM OPPONENTS * PUNT RETURNS C. Austin III C. Olszewski TEAM A. McFarland Jr. G. Olszewski C. Igwebuike D. King II G. Olszewski	FUM 2 2 2 1 1 1 0 0 1 1 1 2 1 1 1 2 1 1 1 7 3 6 2 1 1 1 2 2 3 1 4 2 5 1 1 4 4 2 2 1 1 1 1 1 2 1 1 1 1 1 1 1 1	LST 2 1 1 0 0 0 0 0 0 0 0 0 0 0 0 0 0 0 0 0	FF 0 0 0 0 0 0 0 0 0 0 0 0 0 0 0 0 0 0	5 2 7 9 AVG 6.6 8.0 6.6	REC 0 0 0 1 1 0 0 1 1 1 0 0 2 2 5 5 5 5 8 2 1 2 1 2 1 2 1 LONG 37 36 27 24 7	63 52 63 68	TD 0 0 0 0 0 0 0 0 0 0 0 0 0 0 0 0 0 0 0
FUMBLES G. Olszewski J. Warren M. Trubisky N. Harris C. Austin III I. Seumalo M. Cole K. Pickett G. Pickens TEAM OPPONENTS PUNTING P. Harvin III B. Wing TEAM OPPONENTS PUNT KETURNS C. Austin III G. Olszewski TEAM OPPONENTS KICKOFF RETURNS A. McFarland Jr. G. Igwebuike D. King III	FUM 2 2 2 1 1 1 1 0 0 1 1 2 2 1 1 1 1 1 1 1	LST 2 1 1 0 0 0 0 0 0 0 0 0 0 0 0 0 0 0 0 0	FF 0 0 0 0 0 0 0 0 0 0 0 0 0 0 0 0 0 0	5 2 7 9 AVG 6.6 8.0 6.6	REC 0 0 1 1 0 1 1 1 1 0 2 0 5 5 5 3 28 26 LON 21 8 21 1 20 1 1 1 3 3 6 2 7 2 4 7 3 7 3 7 3 7 3 7 3 7 3 7 3 7 3 7 3 7	63 52 63 68	0 0 0 0 0 0 0 0 0 0 0 0 0 0 0 0 0 0 0
*FUMBLES G. Olszewski G. Olszewski M. Trubisky N. Harris C. Austin III I. Seumalo M. Cole K. Pickens TEAM OPPONENTS **PUNTING P. Harvin III B. Wing TEAM OPPONENTS **PUNT RETURNS C. Austin III G. Olszewski TEAM OPPONENTS **PUNT RETURNS C. Austin III G. Olszewski TEAM OPPONENTS **CHORE TEAM OPPONENT	FUM 2 2 2 1 1 1 0 0 1 1 1 2 1 1 1 2 1 1 1 7 3 6 2 1 1 1 2 2 3 1 4 2 5 1 1 4 4 2 2 1 1 1 1 1 2 1 1 1 1 1 1 1 1	LST 2 1 1 0 0 0 0 0 0 0 0 0 0 0 0 0 0 0 0 0	FF 0 0 0 0 0 0 0 0 0 0 0 0 0 0 0 0 0 0	5 2 7 9 AVG 6.6 8.0 6.6	REC 0 0 0 1 1 0 0 1 1 1 0 0 2 2 5 5 5 5 8 2 1 2 1 2 1 2 1 LONG 37 36 27 24 7	63 52 63 68	TD 0 0 0 0 0 0 0 0 0 0 0 0 0 0 0 0 0 0 0
* FUMBLES G. Olszewski G. Olszewski J. Warren M. Trubisky N. Harris C. Austin III L. Seumalo M. Cole K. Pickens TEAM FORMANIA FOR	FUM 2 2 2 1 1 1 1 0 0 1 1 2 1 1 1 1 2 1 1 1 1	LST 2 1 1 0 0 0 0 0 4 8 8 VDS AV6 2,769 44.7 2,869 46.3 11 11 11 123 VDS 164 161 88 24 7 1444 494 494 494 494 494 494 494 494 49	FF 0 0 0 0 0 0 0 0 0 0 0 0 0 0 0 0 0 0	5 2 7 9 AVG 6.6 8.0 6.6 9.0	REC 0 0 1 1 0 1 1 1 1 0 2 2 0 5 5 5 IM 25 3 28 26 LON 21 21 21 21 LONG 37 37 37 49 40-49 40-49	63 52 63 68	TD 0 0 0 0 0 0 0 0 0 0 0 0 0 0 0 0 0 0 0
FUMBLES G. Olszewski G. Olszewski M. Trubisky N. Harris C. Austin III I. Seumalo M. Cole K, Pickent TEAM OPPONENTS PUNTING P. Harvin III B. Wing TEAM OPPONENTS PUNT BETURNS C. Austin III G. Olszewski G. Olszewski G. Pickens TEAM OPPONENTS FUKCOFF RETURNS A. McFarland Jr. G. Igwebuike D. King II G. Olszewski G. Pickens TEAM OPPONENTS FUKCOFF RETURNS A. McFarland Jr. G. Olszewski G. Pickens TEAM OPPONENTS FIELD GOALS C. Boswell	FUM 2 2 2 1 1 1 1 1 2 1 1 1 1 2 1 1 1 1 1	LST 2 1 1 0 0 0 0 0 0 0 0 0 0 0 0 0 0 0 0 0	FF 0 0 0 0 0 0 0 0 0 0 0 0 0 0 0 0 0 0	5 2 7 9 AVG 6.6 8.0 6.6 9.0	0 0 1 1 0 1 1 0 0 2 0 1 1 1 0 0 2 0 1 1 1 0 0 1 1 1 1	63 52 63 68	TO 0 0 0 0 0 0 0 0 0 0 0 0 0 0 0 0 0 0 0
FUMBLES G. Olszewski J. Warren M. Trubisky N. Harris C. Austin III I. Seumalo M. Cole K. Pickett G. Pickens TEAM OPPONENTS FUNTING P. Harvin III B. Wing TEAM OPPONENTS FUNT RETURNS C. Austin III G. Olszewski TEAM OPPONENTS KICKOFF RETURNS A. McFarland Jr. G. Igwebuike D. King II G. Olszewski TEAM OPPONENTS FIELD GOALS	FUM 2 2 2 1 1 1 1 0 0 1 1 2 1 1 1 1 2 1 1 1 1	LST 2 1 1 0 0 0 0 0 4 8 8 VDS AV6 2,769 44.7 2,869 46.3 11 11 11 123 VDS 164 161 88 24 7 1444 494 494 494 494 494 494 494 494 49	FF 0 0 0 0 0 0 0 0 0 0 0 0 0 0 0 0 0 0	5 2 7 9 AVG 6.6 8.0 6.6 9.0	REC 0 0 1 1 0 1 1 1 1 0 2 2 0 5 5 5 IM 25 3 28 26 LON 21 21 21 21 LONG 37 37 37 49 40-49 40-49	63 52 63 68	TD 0 0 0 0 0 0 0 0 0 0 0 0 0 0 0 0 0 0 0

C. Boswell: (-) (526, 506) (436, 426, 576) (356, 236) (436, 256, 426) (536) (226, 61WR) (296, 306) (426, 496, 356) (286) (416, 348, 336) (296, 45WR) (566) (979, 45WR) (566) (979, 45WR) (436, 326, 406) (436, 43WL), 556) (266) (366, 386, 396) (236) (236) (351L), 416, 51WL) (506, 516, 386, 576) (366, 366, 486) (316, 286) (256, 346) (476) (516)

2-Pt Conv: P. Freiermuth 1, N. Harris 0, TM 1-3, OPP 5-5

SACKS: T. Watt 14. 0, A. Highsmith 6.0, M. Golden 3.0, E. Roberts 2.5, C. Heyward 2.0, N. Herbig 2.0, L. Ogunjobi 2.0, K. Benton 1.0, E. Riley 1.0, D. Leal 1.0, K. Alexander 1.0, A. Watts 0.5, TM 36.0, OPP 27.0 FUM/LOST: G. Oiszewski 2/2, J. Warren 2/1, K. Pickett 2/0, M. Trubisky 1/1, M. Cole 1/0, G. Pickens 1/0, C. Austin III 1/0, N. Harris 1/0, TM 11/4, OPP 21/8

* PASSING	ATT	CMP	YDS	CMP%	YDS/ATT	TD	TD%	INT	INT%	LONG	SACK	LOST	RATING
K. Pickett	324	201	2,070	62.0	6.4	6	1.9	4	1.2	72t	23	173	81.4
M. Trubisky	84	51	463	60.7	5.5	3	3.6	3	3.6	26	4	23	72.7
C. Heyward	1	0	0	0.0	0.0	0	0.0	0	0.0	0	0	0	39.6
TEAM	409	252	2,533	61.6	6.2	9	2.2	7	1.7	72t	27	196	79.4
OPPONENTS	442	264	3,178	59.7	7.2	17	3.8	13	2.9	56t	36	228	82.4

POS.	PLAYER	TKL.	AST.	TOTAL	TFL	SACKS/YDS.	PR	FR	FF	INT./YDS.	PD
LB	Elandon Roberts	54	32	86	10	2.5/19.5	5	0	0	0/0	2
S	Minkah Fitzpatrick	43	21	64	1	0.0/0.0	0	0	0	0/0	2
S	Damontae Kazee	42	14	56	0	0.0/0.0	0	2	0	2/37	3
LB	Cole Holcomb	31	23	54	4	0.0/0.0	2	1	2	0/0	2
LB	T.J. Watt	37	15	52	14	14.0/93.0	27	3	3	1/24	7
S	Keanu Neal	33	17	50	1	0.0/0.0	0	1	0	1/32	2
LB	Alex Highsmith	27	22	49	7	6.0/37.5	16	0	2	1/30	2
LB	Kwon Alexander	32	9	41	5	1.0/3.0	2	0	1	1/0	1
CB	Joey Porter Jr.	27	9	36	1	0.0/0.0	0	0	0	1/0	7
CB	Patrick Peterson	27	6	33	0	0.0/0.0	0	0	0	1/0	10
DT	Larry Ogunjobi	16	17	33	2	2.0/13.0	6	1	1	0/0	2
DT	Keeanu Benton	14	17	31	1	1.0/9.0	6	0	2	0/0	2
CB	Levi Wallace	22	6	28	0	0.0/0.0	0	0	0	2/0	10
DT	Cameron Heyward	20	5	25	5	2.0/14.0	3	0	0	0/0	0
DT	Montravius Adams Sr.	11	12	23	2	0.0/0.0	0	0	1	0/0	0
LB	Mykal Walker	12	8	20	1	0.0/0.0	0	0	0	1/30	1
LB	Nick Herbig	11	5	16	5	2.0/15.0	2	0	1	0/0	0
S	Trenton Thompson	13	2	15	0	0.0/0.0	0	0	0	1/6	3
DE	DeMarvin Leal	10	5	15	2	1.0/2.0	2	0	0	0/0	1
CB	Chandon Sullivan	7	7	14	0	0.0/0.0	0	0	1	1/0	4
DT	Isaiahh Loudermilk	6	8	14	0	0.0/0.0	0	0	0	0/0	2
LB	Mark Robinson	9	4	13	0	0.0/0.0	0	0	0	0/0	0
LB	Markus Golden	9	2	11	3	3.0/16.0	5	0	0	0/0	0
DL	Armon Watts	3	8	11	0	0.5/4.0	2	0	0	0/0	0
S	Elijah Riley	3	4	7	2	1.0/2.0	1	0	0	0/0	0
LB	Blake Martinez	2	2	4	0	0.0/0.0	0	0	0	0/0	0
S	Miles Killebrew	3	0	3	1	0.0/0.0	0	0	0	0/0	0
CB	Darius Rush	2	1	3	0	0.0/0.0	0	0	0	0/0	1
	STEELERS TOTALS	526	281	807	67	36.0/228.0	79	8	14	13/159	64
	OPP. TOTALS	467	309	776	67	27.0/196.0	74	3	6	7/125	56

Ast.=Assist, TFL=Tackle for a Loss, PR=Pressures, Int.=Interception, FR=Fumble Recovery, FF=Forced Fumble, PD=Pass Defense

202	23 STEELERS SP	ECIA	L TE	AMS
POS.	PLAYER	TKL.	AST.	COMB.
S	Killebrew, Miles	10	1	11
CB	Pierre, James	5	2	7
LB	Herbig, Nick	4	1	5
LB	Robinson, Mark	3	2	5
TE	Williams, Rod	3	1	4
LS	Kuntz, Christian	2	2	4
WR	Boykin, Miles	2	1	3
CB	Sullivan, Chandon	2	0	2
LB	Carpenter, Tariq	1	1	2
S	Riley, Elijah	0	2	2
TE/FB	Heyward, Connor	1	0	1
CB	Porter Jr., Joey	0	1	1
	TOTALS	33	14	47

ption, FR=Fumble Recov	ery, FF=F	orced Fumble, PD=P	ass Defer	se					
			DEFE	NSIVE STATS	BY R	ANK			
SACKS		INTERCEPTI	ONS	TACKLES FOR	LOSS	PASSES DEFEN	ISED	PRESSURE	S
PLAYER	NO.	PLAYER	NO.	PLAYER	NO.	PLAYER		PLAYER	NO.
T. Watt	14.0	D. Kazee	2	T. Watt	14	P. Peterson	10	T. Watt	27
A. Highsmith	6.0	L. Wallace	2	E. Roberts	10	L. Wallace	10	A. Highsmith	16
M. Golden	3.0	K. Alexander	1	A. Highsmith	7	J. Porter Jr.	7	K. Benton	6
E. Roberts	2.5	A. Highsmith	1	K. Alexander	5	T. Watt	7	L. Ogunjobi	6
N. Herbig	2.0	K. Neal	1	N. Herbig	5	C. Sullivan	4	M. Golden	5
C. Heyward	2.0	P. Peterson	1	C. Heyward	5	D. Kazee	3	E. Roberts	5
L. Ogunjobi	2.0	J. Porter Jr.	1	C. Holcomb	4	T. Thompson	3	C. Heyward	3
K. Alexander	1.0	C. Sullivan	1	M. Golden	3	K. Benton	2	K. Alexander	2
K. Benton	1.0	T. Thompson	1	M. Adams Sr.	2	M. Fitzpatrick	2	N. Herbig	2
D. Leal	1.0	M. Walker	1	D. Leal	2	A. Highsmith	2	C. Holcomb	2
E. Riley	1.0	T. Watt	1	L. Ogunjobi	2	C. Holcomb	2	D. Leal	2
A. Watts	0.5			E. Riley	2	I. Loudermilk	2	A. Watts	2
				K. Benton	1	K. Neal	2	E. Riley	1
				M. Fitzpatrick	1	L. Ogunjobi	2		
				M. Killebrew	1	E. Roberts	2		
				K. Neal	1	K. Alexander	1		
				J. Porter Jr.	1	D. Leal	1		
				M. Walker	1	D. Rush	1		
						M. Walker	1		

PLAYER	TACKLES	SOLO	ASSISTS	FOR FUMBLES	FUMBLE REC	BLKD FG	BLKD PAT	BLKD PUNT
Miles Killebrew	11	10	1	0	0	0	0	1
James Pierre	7	5	2	0	0	0	0	0
Nick Herbig	5	4	1	0	0	0	0	0
Mark Robinson	5	3	2	0	0	0	0	0
Rod Williams	4	3	1	0	0	0	0	0
Christian Kuntz	4	2	2	0	0	0	0	0
Miles Boykin	3	2	1	0	0	0	0	0
Chandon Sullivan	2	2	0	0	0	0	0	0
Tariq Carpenter	2	1	1	0	0	0	0	0
Elijah Riley	2	0	2	0	0	0	0	0
Connor Heyward	1	1	0	0	0	0	0	0
Joey Porter Jr.	1	0	1	0	0	0	0	0
Calvin Austin III	0	0	0	0	1	0	0	0
Patrick Peterson	0	0	0	0	0	0	1	0
2023 TOTALS	47	33	14	0	1	0	1	1

							OFFENS	E						
DATE	OPPONENT	WR	LT	LG	C	RG	RT	TE	RB	QB	WR	WR	TE	FB
9/10	San Francisco 49ers	G. Pickens	D. Moore Jr.	I. Seumalo	M. Cole	J. Daniels	C. Okorafor	P. Freiermuth	N. Harris	K. Pickett	A. Robinson II	D. Johnson	-	-
9/18	Cleveland Browns	G. Pickens	D. Moore Jr.	I. Seumalo	M. Cole	J. Daniels	C. Okorafor	P. Freiermuth	N. Harris	K. Pickett	A. Robinson II		D. Washington	-
9/24	at Las Vegas Raiders	G. Pickens	D. Moore Jr.	I. Seumalo	M. Cole	J. Daniels	C. Okorafor	P. Freiermuth	N. Harris	K. Pickett	A. Robinson II		D. Washington	-
10/1	at Houston Texans	G. Pickens	D. Moore Jr.	I. Seumalo	M. Cole	N. Herbig	C. Okorafor	P. Freiermuth	N. Harris	K. Pickett	A. Robinson II		D. Washington	-
10/8	Baltimore Ravens	G. Pickens	B. Jones	I. Seumalo	M. Cole	N. Herbig	C. Okorafor	D. Washington	N. Harris	K. Pickett	A. Robinson II	C. Austin III	-	-
10/22	at Los Angeles Rams	G. Pickens	D. Moore Jr.	I. Seumalo	M. Cole	J. Daniels	C. Okorafor	C. Heyward	N. Harris	K. Pickett	A. Robinson II	D. Johnson	-	-
10/29	Jacksonville Jaguars	G. Pickens	D. Moore Jr.	I. Seumalo	M. Cole	J. Daniels	C. Okorafor		N. Harris	K. Pickett	A. Robinson II	D. Johnson	-	C. Heyward
11/2	Tennessee Titans	G. Pickens	D. Moore Jr.	I. Seumalo	M. Cole	J. Daniels	B. Jones		N. Harris	K. Pickett	A. Robinson II	D. Johnson	-	C. Heyward
11/12	Green Bay Packers	G. Pickens	D. Moore Jr.	I. Seumalo	M. Cole	J. Daniels	B. Jones	D. Washington	N. Harris	K. Pickett	A. Robinson II	D. Johnson	-	-
11/19	at Cleveland Browns	G. Pickens	D. Moore Jr.	I. Seumalo	M. Cole	J. Daniels	B. Jones	P. Freiermuth	N. Harris	K. Pickett	A. Robinson II	D. Johnson	-	-
11/26	at Cincinnati Bengals	G. Pickens	D. Moore Jr.	I. Seumalo	M. Cole	J. Daniels	B. Jones	P. Freiermuth	N. Harris	K. Pickett	A. Robinson II	D. Johnson	-	-
12/3	Arizona Cardinals	G. Pickens	D. Moore Jr.	I. Seumalo	M. Cole	J. Daniels	B. Jones	P. Freiermuth	N. Harris	K. Pickett	A. Robinson II	D. Johnson	-	-
12/7	New England Patriots	G. Pickens	D. Moore Jr.	I. Seumalo	M. Cole	J. Daniels	B. Jones	D. Washington	N. Harris	M. Trubisky	A. Robinson II	D. Johnson	-	-
12/16	at Indianapolis Colts	-	-	-						-	-		-	-
12/23	Cincinnati Bengals	-	-	-	-	-	-	-	-	-	-	-	-	-
12/31	at Seattle Seahawks	-	-	-						-	-		-	-
1/7	at Baltimore Ravens	-	-	-			-				-		-	-

							DEFENSE							
DATE	OPPONENT	DE	DT	NT	LOLB	LILB	RILB	ROLB	LCB	FS	SS	RCB	NICKEL	СВ
9/10	San Francisco 49ers	L. Ogunjobi	C. Heyward	M. Adams Sr.	T. Watt	C. Holcomb	E. Roberts	A. Highsmith	P. Peterson	M. Fitzpatrick	K. Neal	L. Wallace	-	-
9/18	Cleveland Browns	L. Ogunjobi	D. Leal	M. Adams Sr.	T. Watt	C. Holcomb	E. Roberts	A. Highsmith	P. Peterson	M. Fitzpatrick	K. Neal		D. Kazee	
9/24	at Las Vegas Raiders	L. Ogunjobi	D. Leal	M. Adams Sr.	T. Watt	C. Holcomb	E. Roberts	A. Highsmith	P. Peterson	M. Fitzpatrick	K. Neal	L. Wallace		
10/1	at Houston Texans	L. Ogunjobi	D. Leal	M. Adams Sr.	T. Watt	C. Holcomb	E. Roberts	A. Highsmith	P. Peterson	M. Fitzpatrick	K. Neal	L. Wallace	-	
10/8	Baltimore Ravens	L. Ogunjobi	K. Benton	M. Adams Sr.	T. Watt	C. Holcomb	E. Roberts	A. Highsmith	P. Peterson	M. Fitzpatrick	K. Neal	L. Wallace	-	-
10/22	at Los Angeles Rams	L. Ogunjobi	-	M. Adams Sr.	T. Watt	C. Holcomb	K. Alexander	A. Highsmith	P. Peterson	M. Fitzpatrick	D. Kazee	L. Wallace	C. Sullivan	
10/29	Jacksonville Jaguars	L. Ogunjobi	D. Leal	M. Adams Sr.	T. Watt	C. Holcomb	E. Roberts	A. Highsmith	P. Peterson	M. Fitzpatrick	K. Neal	J. Porter Jr.	-	
11/2	Tennessee Titans	L. Ogunjobi	C. Heyward	M. Adams Sr.	T. Watt	C. Holcomb	E. Roberts	A. Highsmith	P. Peterson	K. Neal	D. Kazee	J. Porter Jr.	-	
11/12	Green Bay Packers	L. Ogunjobi	C. Heyward	K. Benton	T. Watt	K. Alexander	E. Roberts	A. Highsmith	P. Peterson	D. Kazee	K. Neal	J. Porter Jr.	-	
11/19	at Cleveland Browns	L. Ogunjobi	C. Heyward	K. Benton	T. Watt	M. Walker	E. Roberts	A. Highsmith	P. Peterson	D. Kazee		J. Porter Jr.	-	L. Wallace
11/26	at Cincinnati Bengals	L. Ogunjobi	C. Heyward	K. Benton	T. Watt	M. Walker	E. Roberts	A. Highsmith	T. Thompson	M. Killebrew	D. Kazee	J. Porter Jr.	-	-
12/3	Arizona Cardinals	L. Ogunjobi	C. Heyward	K. Benton	T. Watt	M. Walker	E. Roberts	A. Highsmith	P. Peterson	M. Fitzpatrick	D. Kazee	J. Porter Jr.	-	
12/7	New England Patriots	L. Ogunjobi	C. Heyward	K. Benton	T. Watt	B. Martinez	E. Roberts	A. Highsmith	P. Peterson	M. Fitzpatrick	D. Kazee	J. Porter Jr.	-	-
12/16	at Indianapolis Colts	-	-	-			-			-		-	-	
12/23	Cincinnati Bengals	-	-	-		-	-	-	-	-	-		-	-
12/31	at Seattle Seahawks	-	-	-			-			-		-	-	-
1/7	at Baltimore Ravens	-	-	-		-			-	-	-		-	-
D L .					_									_

Rookies underlined.

PLAYERS	9/10	9/18	9/24	10/1	BAL 10/8	AT LAR 10/22	JAX 10/29	TEN 11/2	GB 11/12	11/19	11/26	ARI 12/3	NE 12/7	12/16	12/23	12/21	1/7	CD	23	DMB	,
Montravius Adams Sr.	NT	NT	NT	NT	NT	NT	NT	NT	SI	SI	SI.	SI	P P	12/10	12/23	12/31	1//	9/81	8/24	0	T
won Alexander	P	P	P	P	P	LILB	P	P	LILB	IR	IR	IR	IR	-	-	-	-	9/104	2/88	0	t
pencer Anderson	X	X	X	P	P	Y	X	X	X	X	X	P	P			-		4/4	0/0	9	t
	P	P	P	P	WR	P	P	P	P	P	P	P	P	-	-	-	÷	13/13	1/1	0	
alvin Austin III	PS	PS	PS	PS	PS	PS	PS	PS	PS	PS	PS	PS	PS	-	-	-	i i	0/3	0/1	0	+
uq Barcoo	PS									DT				-	-	-	-				ł
eeanu Benton	P	P	P	P	DT P	P	P	P	DT P	P	DT P	DT P	DT P	-	-	-	-	13/13	6/6	0	
hris Boswell														-	-	-		13/129	0/0	0	1
liles Boykin	P	P	P	P	P	P	P	P	P	P	P	P	Р	-	-	-	-	13/69	0/25	0	+
nthony Brown	PS	^	Α	^	^	^	^	^	^	^	^	^	^	-	-	-	-	0/94	0/69	0	4
lason Cole	C	C	C	С	С	С	C	C	С	С	С	C	C	-	-	-	-	13/90	13/69	0	
ack Colletto	Α	^	A		Α	Α	^	PS		Α	Α	Α		-	-	-	-	0/0	0/0	0	-
ylan Cook	SI	SI	SI	Χ	X	SI	SI	SI	SI	SI	SI	SI	SI	-	-	-	-	0/0	0/0	2	4
acob Copeland	Α	٨	Α	٨	Α	Α	۸	۸			Α	PS	۸	-	-	-	-	0/0	0/0	0	I
ames Daniels	RG	RG	RG	SI	SI	RG	RG	RG	RG	RG	RG	RG	RG	-	-	-	-	11/82	11/76	0	1
ellen Diesch	Α	Α	Α	Α.	A	Α	۸.	Α	Α.	Α	Α	PS	Α	-	-	-	-	0/0	0/0	0	T
evin Dotson	A	۸	A	Α	Α		۸	۸	Α	Α	Α	A	Α	-	-	-	-	1/41	1/32	0	1
alen Elliott	Α	Α	A	Α	Α	Α	Α	PS	PS	PS	PS	A	Α	-	-	-		0/8	0/1	0	1
reiden Fehoko	PS	PS	SI	SI	X	SI	SI	SI	SI	PS	PS	PS	PS	-		-	-	0/19	0/4	1	Ħ
oey Fisher	10	۸ .	A	۸ .	Α	Λ	Δ,	PS	۸	۸ ۸	۸ ۸	Α.	۸ .	-	-	-		0/0	0/0	0	۲
	PS	SI	SI	P	PS	PS		PS	PS		PS	PS	PS	-	-	-			0/0	0	4
ez Fitzpatrick							PS			PS				-	-	-	-	1/6			4
linkah Fitzpatrick	FS	FS	FS	FS	FS	FS	FS	SI	SI	SI	SI	FS	FS	-	-	-	٠.	9/88	9/83	0	4
at Freiermuth	TE	TE	TE	TE	SI	IR	IR	IR	IR	TE	TE	TE	Р	-	-	-	-	8/40	7/24	0	
loah Gindorff		^	Α	^	PS	Α	^	Α	۸		^	٨	Α	-	-	-	-	0/0	0/0	0	
1arkus Golden	P	Р	Р	Р	P	P	P	Р	Р	P	P	Р	SI	-	-	-	-	12/123	0/68	0	1
endrick Green	Α	٨	Α		Α	Α	٨	Α	٨	Α	Α	٨	٨	-	-	-	L-	1/16	1/16	0	_1
lajee Harris	RB	RB	RB	RB	RB	RB	RB	RB	RB	RB	RB	RB	RB	-	-		-	13/47	13/47	0	1
ressley Harvin III	P	Р	Р	SI	SI	P	P	Р	Р	P	P	Р	Р		-		-	11/43	0/0	0	i
late Herbig	P	P	P	C	C	P	P	P	P	P	P	P	P	-	-		-	13/57	2/30	0	d
lick Herbia	P	P	P	P	P	P	P	P	P	P	P	P	P					13/13	0/0	0	1
Cameron Heyward	DT	IR	IR	IR	IR	IR	IR	DT	DT	DT	DT	DT	DT	-			-	7/190	7/155	0	+
Connor Heyward	P	P	P	P	P	TE	FB	TE	P	P	P	P	P				1	13/30	3/3	0	4
Jonnor Heyward Alex Highsmith	ROLB	ROLB	ROLB	ROLB	ROLB	ROLB	ROLB	ROLB	ROLB	ROLB	ROLB	ROLB	ROLB	-	-	-	-	13/30	13/51	0	+
														-	-	-	-				4
Cole Holcomb	LILB	LILB	LILB	LILB	LILB	LILB	LILB	LILB	IR	IR	IR	IR	IR	-	-	-	-	8/58	8/56	0	4
ander Horvath	PS	PS	PS	PS	PS	۸	^	۸		Α	Α	٨	٨	-	-	-	-	0/15	0/2	0	
odwin Igwebuike	Α	Α	Α		A	٨	^	۸		SI	Α	٨	٨	-	-	-	-	0/30	0/1	0	
Nyles Jack	Α	۸	A	Α	Α	۸	Α	۸		PS	PS	PS	PS	-	-	-	-	0/104	0/96	0	Т
iontae Johnson	WR	۸	IR	IR	IR	WR	WR	WR	WR	WR	WR	WR	WR	-	-	-	-	9/73	9/65	0	T
(yron Johnson	A	۸	A	٨	Α	PS	PS	PS	PS	PS	PS	Р	Р	-	-	-	-	2/18	0/0	0	+
Broderick Jones	P	Р	Р	Р	LT	P	P	LT	RT	RT	RT	RT	RT	-	-	-	-	13/13	7/7	0	7
)amontae Kazee	P	FS	P	P	P	FS	P	FS	FS	FS	FS	FS	FS	-		-	-	13/91	8/61	0	t
Ailes Killebrew	P	P	P	P .	P	P	P	P	P	P	FS	P	P	-		-		13/125	1/5	0	+
Christian Kuntz	P	P	P	P	P	P	P	P	P	P	P	P	P		-	-	-	13/47	0/0	0	+
	P	DT	DT		SI	P	DT	P	P	P	P	P	SI	-	-	-	-				4
DeMarvin Leal				DT		P								-	-	-		11/22	4/6	0	+
saiahh Loudermilk	P	Р	Р	Р	P		Р	Р	Р	P	Р	Р	Р	-	-	-	-	13/39	0/5	0	+
Ionathan Marshall	PS	PS	PS	PS	PS	PS	PS	PS	PS	PS	PS	PS	PS	-	-	-	-	0/4	0/0	0	
Ryan McCollum	Α	PS	PS	PS	X	PS	PS	PS	PS	PS	PS	PS	PS	-	-	-	-	0/13	0/1	1	
Anthony McFarland Jr.	P	۸	IR	IR	IR	IRD	IRD	IRD	P	P	SI	SI	SI	-	-	-	-	3/17	0/0	0	T
enzel Mims	Α	۸	A	٨	Α	۸	۸	PS	٨	Α	Α	A	٨	-	-	-	-	0/30	0/15	0	П
an Moore Jr.	LT	LT	LT	LT	SI	LT	LT	LT	LT	LT	LT	LT	LT	-	-	-	-	12/45	12/45	0	1
(eanu Neal	SS	SS	SS	SS	SS	Р	SS	SS	SS	Active	IR	IR	IR	-	-	-	-	9/89	8/69	0	1
arry Ogunjobi	DE	DE	DE	DE	DE	DE	DE	DE	DE	DE	DE	DE	DE					13/105	13/92	0	Ť
Chukwuma Okorafor	RT	RT	RT	RT	RT	RT	RT	P	P	X	X	P	P					11/74	7/59	2	+
	KI	KI.	KI	KI	K1	K I	KI		Α	A .	A .	Α.	Α .	-	-	-	· ·				+
adree Ollison			- 01		-	HOTT	Α	PS		A .	-	Α		-	-	-	-	0/22	0/0	0	4
Gunner Olszewski	SI	P	SI	SI	P	NOTT		Λ Λ	^	Α .		Α .	^	-	-		-	2/61	0/4	0	+
David Perales	PS	PS	PS	PS	PS	PS	PS		^			٨	^	-	-	-	-	0/0	0/0	0	4
Patrick Peterson	LCB	LCB	LCB	LCB	LCB	LCB	LCB	LCB	LCB	LCB	P	LCB	LCB	-	-	-	-	13/197	12/196	0	J
Seorge Pickens	WR	WR	WR	WR	WR	WR	WR	WR	WR	WR	WR	WR	WR	-	-	-	-	13/30	13/25	0	7
Cenny Pickett	QB	QB	QB	QB	QB	QB	QB	QB	QB	QB	QB	QB	SI		-		-	12/25	12/24	0	1
lames Pierre	P	P	P	P	P	P	P	P	P	P	P	P	SI		-		-	12/62	0/6	0	1
loey Porter Jr.	P	P	P	P .	P	P	LCB	LCB	RCB	RCB	RCB	RCB	RCB	-	-	-	-	13/13	7/7	0	t
Monte Pottebaum	RET	RET	RET	RET	RET	RET	RET	RET	RET	RET	RET	RET	RET					0/0	0/0	0	1
lijah Riley	P	P	P	P	P	P	P	P	P	P	IR	IR	IR				-	10/27	0/7	0	+
landon Roberts	RILB	RILB	RILB	RILB	RILB	P	RILB	RILB	RILB	RILB	RILB	RILB	RILB					13/119	12/87	0	4
														-	-	-					4
Allen Robinson II	WR	WR	WR	WR	WR	WR	WR	WR	WR	WR	WR	WR	WR	-	-	-		13/123	13/119	0	4
Mark Robinson	P	P	P	P	P	P	P	P	P	P	Р	Р	Р	-	-	-	-	13/17	0/2	0	1
Mason Rudolph	SI	SI	SI	SI	SI	SI	SI	SI	SI	SI	SI	SI	Χ	-	-	-	-	0/17	0/10	1	1
Oarius Rush	Α	٨	٨	Α	Α	SI	X	P	SI	SI	P	SI	Р		ĿĨ	-	Ŀ	3/3	0/0	1	J
losiah Scott	PS	PSI	PSI	PSI	PSI	٨	^	۸	٨	٨	٨	٨	٨	-	-	-	-	0/23	0/4	0	1
saac Seumalo	LG	LG	LG	LG	LG	LG	LG	LG	LG	LG	LG	LG	LG	-	-		-	13/94	13/73	0	1
Chandon Sullivan	P	P	P	P	P	LB	P	P	Р	P	P	Р	Р	-	-		-	13/84	1/32	0	Ħ
renton Thompson	Active	Active	Active	Active	Active	Active	Active	Active	P	P	SS	SS	P	-	-	-	-	5/6	2/2	0	1
Cory Trice Jr.	IR	IR	IR	IR	IR	IR	IR	IR	IR	IR	IR	IR	IR	-	-		-	0/0	0/0	0	t
Mitch Trubisky	X	X	X	P	X	X	P	X	X	X	X	P	OB					4/68	1/56	9	4
Mykal Walker	Α	Α .	Α		A .	Α.	Α .	Λ	۸	Α	A .	LILB	4D				i i	1/50	1/21	0	Н
	DOD.	P		DCD	non	DCD	_	P	P								-				4
evi Wallace	RCB		RCB	RCB	RCB	RCB	SI			LCB	P	P	P	-	-	-		12/79	6/67	0	Ц
aylen Warren	P	P	P	P	P	P	P	P	P	P	P	Р	P	-	-			13/29	0/0	0	1
arnell Washington	P	TE	TE	TE	TE	P	P	P	TE	P	P	P	TE	-	-	-	-	13/13	6/6	0	_
cotty Washington	Α	۸	A	Α	A	٨	PS	PS	PS	Α	A	A	Α	-	-		-	0/1	0/0	0	í
rmon Watts	SI	Р	Р	P	P	P	P	SI	P	P	P	Р	Р		-		-	11/68	0/23	0	Ť
.J. Watt	LOLB	LOLB	LOLB	LOLB	LOLB	LOLB	LOLB	LOLB	LOLB	LOLB	LOLB	LOLB	LOLB	-	-	-	-	13/100	13/100	0	į
	A	A.	A	۸ .	P	P	P	P	P	P	P	P	P					9/9	0/0	0	ŕ
	1		PS	PS	Active	Active	Active	-	Active	Active	Active	Active	Active	-	-		Ė	0/0	0/0	0	H
od Williams	DC							Active												U	
od Williams odney Williams	PS	PS				ACTIVE					ACTIVE	100170	A		-						4
od Williams odney Williams rad Wing	Α	Α	A	P	P	A	^	۸	^	Α	Α	Α	Α	-				2/66	0/0	0	j
od Williams odney Williams						IR	^ IR	^ IR	^ IR	A IR	A IR	A IR	A IR	-	-	-	-				

Lecenu. ACAPS-Starter, P-Player was a substitution, SI=On inactive List, X=Did Not Play (Non-injury), PS=Practice Squad, IR=Injured Reserve, RET=Reserve/Retired, IRD=Injured Reserve - Designated For Return, PSI=Practice Squad Injured, NOTT=Not on any Team, NOT=Not on Roster, *=With Other Team

INDIVIDUAL SINGLE-GAME H	IIGHS		OPPONENT	DATE
RUSHING	100			44.440
Rushing Yards Rushing Attempts	129 19	Jaylen Warren Najee Harris	at Browns at Raiders	11/19 09/24
Rushing Average	14.3	Jaylen Warren	at Browns	11/19
Rushing Touchdowns	1	Mitch Trubisky Najee Harris	vs. Patriots at Bengals	12/07 11/26
		Jaylen Warren	at Browns	11/19
	,	Najee Harris	vs. Packers	11/12
		Jaylen Warren Najee Harris	vs. Packers vs. Titans	11/12 11/02
		Najee Harris	at Rams	10/22
		Kenny Pickett	at Rams	10/22
DECEMBE		Jaylen Warren	at Rams	10/22
RECEIVING Pass Receptions	9	Pat Freiermuth	at Bengals	11/26
Receiving Yards	130	George Pickens	vs. Ravens	10/08
Touchdown Receptions	1	Diontae Johnson	vs. Patriots	12/07
		Diontae Johnson Diontae Johnson	vs. Cardinals vs. Titans	12/03 11/02
		George Pickens	vs. Jaguars	10/29
		George Pickens	vs. Ravens	10/08
		Calvin Austin III Pat Freiermuth	at Raiders at Raiders	09/24 09/24
		George Pickens	vs. Browns	09/18
DAGGING		Pat Freiermuth	vs. 49ers	09/10
PASSING Passes Attempted	46	Kenny Pickett	vs. 49ers	09/10
Passes Completed	31	Kenny Pickett Kenny Pickett	vs. 49ers vs. 49ers	09/10
Completion Percentage	72.7	Kenny Pickett	at Bengals	11/26
Passing Yards Yards Per Attempt	278 9.2	Kenny Pickett Kenny Pickett	at Bengals at Rams	11/26 10/22
Touchdown Passes	2	Kenny Pickett	at Rains at Raiders	09/24
Interceptions Thrown	2	Mitch Trubisky	vs. Jaguars	10/29
DUNT DETUDNO		Kenny Pickett	vs. 49ers	09/10
PUNT RETURNS Punt Returns	3	Calvin Austin III	vs. Patriots	12/07
Tunt Neturio		Calvin Austin III	at Bengals	11/26
		Calvin Austin III	at Browns	11/19
Punt Return Yards	51	Calvin Austin III Calvin Austin III	at Rams at Browns	10/22 11/19
KICKOFF RETURNS	51	Calvin Austin III	at blowlis	11/12
Kickoff Returns	3	Anthony McFarland Jr.	vs. Packers	11/12
		Desmond King II	at Texans	10/01
Kickoff Return Yards	91	Anthony McFarland Jr. Anthony McFarland Jr.	vs. 49ers vs. 49ers	09/10 09/10
PUNTS	,,	Authory moralitation.	10. 1000	63,10
Punts	9	Pressley Harvin III	at Browns	11/19
Punts Inside the 20	4	Pressley Harvin III	at Browns	11/19
Punts Inside the 20	4	Pressley Harvin III Pressley Harvin III	at Browns vs. Browns	09/18
		Pressley Harvin III	at Browns	
Punts Inside the 20 Punting Average INTERCEPTIONS Interceptions Made	53.8	Pressley Harvin III Pressley Harvin III Pressley Harvin III Levi Wallace	at Browns vs. Browns at Raiders at Raiders	09/18 09/24 09/24
Punts Inside the 20 Punting Average INTERCEPTIONS Interceptions Made INT Return Yards	53.8	Pressley Harvin III Pressley Harvin III Pressley Harvin III	at Browns vs. Browns at Raiders	09/18 09/24
Punts Inside the 20 Punting Average INTERCEPTIONS Interceptions Made INT Return Yards TACKLES	53.8 2 32	Pressley Harvin III Pressley Harvin III Pressley Harvin III Levi Wallace Keanu Neal	at Browns vs. Browns at Raiders at Raiders vs. Packers	09/18 09/24 09/24 11/12
Punts Inside the 20 Punting Average INTERCEPTIONS Interceptions Made INT Return Yards	53.8	Pressley Harvin III Pressley Harvin III Pressley Harvin III Levi Wallace	at Browns vs. Browns at Raiders at Raiders	09/18 09/24 09/24
Punts Inside the 20 Punting Average INT ERCEPTIONS Interceptions Made INT Return Yards TACKLES Tackles Sacks SCORING	53.8 2 32 15 3.0	Pressley Harvin III Pressley Harvin III Pressley Harvin III Levi Wallace Keanu Neal Elandon Roberts T.J. Watt	at Browns vs. Browns at Raiders at Raiders vs. Packers at Browns vs. 49ers	09/18 09/24 09/24 11/12 11/19 09/10
Puntis Inside the 20 Punting Average INTERCEPTIONS Interceptions Made INT Return Yards TACKLES Tackles Sacks	53.8 2 32	Pressley Harvin III Pressley Harvin III Pressley Harvin III Levi Wallace Keanu Neal Elandon Roberts T.J. Watt Diontae Johnson	at Browns vs. Browns at Raiders at Raiders vs. Packers at Browns vs. 49ers vs. Patriots	09/18 09/24 09/24 11/12 11/19 09/10
Punts Inside the 20 Punting Average INT ERCEPTIONS Interceptions Made INT Return Yards TACKLES Tackles Sacks SCORING	53.8 2 32 15 3.0	Pressley Harvin III Pressley Harvin III Pressley Harvin III Levi Wallace Keanu Neal Elandon Roberts T.J. Watt Diontae Johnson Mitch Trubisky	at Browns vs. Browns at Raiders at Raiders vs. Packers at Browns vs. 49ers vs. Patriots vs. Patriots vs. Patriots	09/18 09/24 09/24 11/12 11/19 09/10 12/07
Punts Inside the 20 Punting Average INT ERCEPTIONS Interceptions Made INT Return Yards TACKLES Tackles Sacks SCORING	53.8 2 32 15 3.0	Pressley Harvin III Pressley Harvin III Pressley Harvin III Levi Wallace Keanu Neal Elandon Roberts T.J. Watt Diontae Johnson Mitch Trubisky Diontae Johnson Najee Harris	at Browns vs. Browns at Raiders at Raiders vs. Packers at Browns vs. 49ers vs. Patriots vs. Patriots vs. Gardinals at Bengals at Bengals	09/18 09/24 09/24 11/12 11/19 09/10 12/07 12/07 12/03 11/26
Punts Inside the 20 Punting Average INT ERCEPTIONS Interceptions Made INT Return Yards TACKLES Tackles Sacks SCORING	53.8 2 32 15 3.0	Pressley Harvin III Pressley Harvin III Pressley Harvin III Levi Wallace Keanu Neal Elandon Roberts T.J. Watt Diontae Johnson Mitch Trubisky Diontae Johnson Najee Harris Jaylen Warren	at Browns vs. Browns at Raiders at Raiders vs. Packers at Browns vs. 49ers vs. Patriots vs. Patriots vs. Cardinals at Bengals at Browns	99/18 09/24 09/24 11/12 11/19 09/10 12/07 12/07 12/03 11/26 11/19
Punts Inside the 20 Punting Average INT ERCEPTIONS Interceptions Made INT Return Yards TACKLES Tackles Sacks SCORING	53.8 2 32 15 3.0	Pressley Harvin III Pressley Harvin III Pressley Harvin III Levi Wallace Keanu Neal Elandon Roberts T.J. Watt Diontae Johnson Mitch Trubisky Diontae Johnson Najee Harris	at Browns vs. Browns at Raiders at Raiders vs. Packers at Browns vs. 49ers vs. Patriots vs. Patriots vs. Gardinals at Bengals at Bengals	09/18 09/24 09/24 11/12 11/19 09/10 12/07 12/07 12/03 11/26
Punts Inside the 20 Punting Average INT ERCEPTIONS Interceptions Made INT Return Yards TACKLES Tackles Sacks SCORING	53.8 2 32 15 3.0	Pressley Harvin III Pressley Harvin III Pressley Harvin III Pressley Harvin III Levi Wallace Keanu Neal Elandon Roberts T.J. Watt Diontae Johnson Mitch Trubisky Diontae Johnson Najee Harris Jaylen Warren Najee Harris Jaylen Warren Najee Harris	at Browns vs. Browns at Raiders at Raiders at Raiders vs. Packers at Browns vs. 49ers vs. Patriots vs. Patriots vs. Cardinals at Bengals at Browns vs. Packers vs. Packers vs. Packers vs. Packers vs. Packers vs. Teackers vs. Teackers vs. Teackers vs. Teachers	99/18 09/24 09/24 11/12 11/19 99/10 12/07 12/07 12/03 11/26 11/19 11/12 11/12 11/12
Punts Inside the 20 Punting Average INT ERCEPTIONS Interceptions Made INT Return Yards TACKLES Tackles Sacks SCORING	53.8 2 32 15 3.0	Pressley Harvin III Pressley Harvin III Pressley Harvin III Pressley Harvin III Levi Wallace Keanu Neal Elandon Roberts T.J. Watt Diontae Johnson Mitch Trubisky Diontae Johnson Najee Harris Jaylen Warren Najee Harris Jaylen Warren Najee Harris Dajee Harris Diontae Johnson	at Browns vs. Browns at Raiders at Raiders vs. Packers at Browns vs. Pariots vs. Patriots vs. Patriots vs. Patriots vs. Cardinals at Bengals at Browns vs. Packers vs. Packers vs. Tackers vs. Tackers vs. Ttans vs. Ttans	99/18 09/24 09/24 11/12 11/19 09/10 12/07 12/03 11/26 11/19 11/12 11/12 11/12
Punts Inside the 20 Punting Average INT ERCEPTIONS Interceptions Made INT Return Yards TACKLES Tackles Sacks SCORING	53.8 2 32 15 3.0	Pressley Harvin III Pressley Harvin III Pressley Harvin III Pressley Harvin III Levi Wallace Keanu Neal Elandon Roberts T.J. Watt Diontae Johnson Mitch Trubisky Diontae Johnson Najee Harris Jaylen Warren Najee Harris Jaylen Warren Najee Harris	at Browns vs. Browns at Raiders at Raiders at Raiders vs. Packers at Browns vs. 49ers vs. Patriots vs. Patriots vs. Cardinals at Bengals at Browns vs. Packers vs. Packers vs. Packers vs. Packers vs. Packers vs. Teackers vs. Teackers vs. Teackers vs. Teachers	99/18 09/24 09/24 11/12 11/19 99/10 12/07 12/07 12/03 11/26 11/19 11/12 11/12 11/12
Punts Inside the 20 Punting Average INT ERCEPTIONS Interceptions Made INT Return Yards TACKLES Tackles Sacks SCORING	53.8 2 32 15 3.0	Pressley Harvin III Pressley Harvin III Pressley Harvin III Pressley Harvin III Levi Wallace Keanu Neal Elandon Roberts T.J. Watt Diontae Johnson Mitch Trubisky Diontae Johnson Najee Harris Jaylen Warren Najee Harris Jaylen Warren Najee Harris Diontae Johnson George Pickens Najee Harris Jaylen Warren Najee Harris Johnson George Pickens Najee Harris Jaylen Warren Najee Harris	at Browns vs. Browns at Raiders at Raiders vs. Packers at Browns vs. Agers vs. Patriots vs. Patriots vs. Patriots vs. Cardinals at Bengals at Browns vs. Packers vs. Packers vs. Patrians vs. Packers vs. Titans vs. Itans vs. Jaguers at Rams at Rams at Rams	99/18 09/24 09/24 11/12 11/19 11/19 09/10 12/07 12/07 12/03 11/26 11/19 11/12 11/102 11/02 10/22
Punts Inside the 20 Punting Average INT ERCEPTIONS Interceptions Made INT Return Yards TACKLES Tackles Sacks SCORING	53.8 2 32 15 3.0	Pressley Harvin III Pressley Harvin III Pressley Harvin III Pressley Harvin III Levi Wallace Keanu Neal Elandon Roberts T.J. Watt Diontae Johnson Mitch Trubisky Diontae Johnson Najee Harris Jaylen Warren Najee Harris Jaylen Warren Najee Harris Jaylen Warren Najee Harris Jaylen Warren Najee Harris Jaylen Warren Najee Harris Jaylen Warren Najee Harris Jaylen Warren George Pickens Najee Harris Jaylen Warren George Pickens Compe Pickens Compe Pickens Compe Pickens Compe Pickens Compe Pickens Compe Pickens Compe Pickens Compe Pickens Compe Pickens Compe Pickens	at Browns vs. Browns at Raiders at Raiders vs. Packers at Browns vs. 49ers vs. Patriots vs. Patriots vs. Cardinals at Browns vs. 49ers vs. Patriots vs. Cardinals at Browns vs. Packers vs. Packers vs. Packers vs. Packers vs. Titans vs. Jaguars at Rams vs. Rawes vs. Rawes	99/18 09/24 09/24 11/19 11/19 11/19 09/10 12/07 12/07 12/07 12/03 11/26 11/19 11/12
Punts Inside the 20 Punting Average INT ERCEPTIONS Interceptions Made INT Return Yards TACKLES Tackles Sacks SCORING	53.8 2 32 15 3.0	Pressley Harvin III Pressley Harvin III Pressley Harvin III Pressley Harvin III Levi Wallace Keanu Neal Elandon Roberts T.J. Watt Diontae Johnson Mitch Trubisky Diontae Johnson Najee Harris Jaylen Warren Najee Harris Jaylen Warren Najee Harris Jointae Johnson George Pickens Najee Harris Jaylen Warren Najee Harris Cegrige Pickens Najee Harris Jaylen Warren Ceorge Pickens Calvin Austren George Pickens Calvin Austrin III	at Browns vs. Browns at Raiders at Raiders vs. Packers at Browns vs. Agers vs. Patriots vs. Patriots vs. Patriots vs. Cardinals at Bengals at Browns vs. Packers vs. Pratriots vs. Packers vs. Titans vs. Jaguars at Rams at Rams at Rams at Rams at Rams at Rams	99/18 09/24 09/24 11/12 11/19 11/19 09/10 12/07 12/07 12/07 12/03 11/26 11/19 11/12 11/02 11/02 10/22 10/28 10/22
Punts Inside the 20 Punting Average INT ERCEPTIONS Interceptions Made INT Return Yards TACKLES Tackles Sacks SCORING	53.8 2 32 15 3.0	Pressley Harvin III Pressley Harvin III Pressley Harvin III Pressley Harvin III Levi Wallace Keanu Neal Elandon Roberts T.J. Watt Diontae Johnson Mitch Trubisky Diontae Johnson Najee Harris Jaylen Warren Najee Harris Jaylen Warren Najee Harris Jointae Johnson George Pickens Najee Harris Jaylen Warren Najee Harris Jaylen Warren Najee Harris Jaylen Warren Najee Harris Jaylen Warren Rogerge Pickens Calvin Austin III Pat Freiermuth George Pickens	at Browns vs. Browns at Raiders at Raiders vs. Packers at Browns vs. Packers at Browns vs. Patriots vs. Patriots vs. Patriots vs. Patriots vs. Cardinals at Bengals at Browns vs. Packers vs. Titans vs. Jackers vs. Titans vs. Jaquarts at Rams at Rams at Rams at Rams vs. Ravens at Raiders at Raiders at Raiders vs. Browns	99/18 09/24 09/24 11/19 09/24 11/19 11/19 09/10 12/07 12/07 12/07 12/07 11/02 11/19 11/12 11/02 10/29 10/22 10/08 09/24 09/24
Punting Average INTERCEPTIONS Interceptions Made INT Return Yards TACKLES TACKLES TACKLES TACKLES TOWNED TO	53.8 2 32 15 3.0	Pressley Harvin III Pressley Harvin III Pressley Harvin III Pressley Harvin III Levi Wallace Keanu Neal Elandon Roberts T.J. Watt Diontae Johnson Mitch Trubisky Diontae Johnson Najee Harris Jaylen Warren Najee Harris Jaylen Warren Najee Harris Diontae Johnson George Pickens Najee Harris Jaylen Warren Najee Harris Ceorge Pickens Najee Harris Jaylen Warren George Pickens Calvin Austin III Pat Freiermuth George Pickens Pat Freiermuth	at Browns vs. Browns at Raiders at Raiders vs. Packers at Browns vs. Agers vs. Patriots vs. Patriots vs. Patriots vs. Cardinals at Bengals at Browns vs. Packers vs. Packers vs. Patriots vs. Patriots vs. Raiders vs. Raiders vs. Raiders at Rams at Rams vs. Rayens at Rams vs. Rayens at Raiders at Raiders at Raiders vs. Browns vs. Browns vs. Bayens at Raiders at Raiders at Raiders at Raiders vs. Browns vs. Browns vs. Browns vs. Browns	99/18 99/24 09/24 11/12 11/19 09/10 12/07 12/07 12/07 12/03 11/26 11/19 11/12 11/12 11/12 11/12 11/12 11/12 11/02 10/22 10/08 09/24 09/18
Punts Inside the 20 Punting Average INT ERCEPTIONS Interceptions Made INT Return Yards TACKLES Tackles Sacks SCORING	53.8 2 32 15 3.0	Pressley Harvin III Pressley Harvin III Pressley Harvin III Pressley Harvin III Levi Wallace Keanu Neal Elandon Roberts T.J. Watt Diontae Johnson Mitch Trubisky Diontae Johnson Najee Harris Jaylen Warren Najee Harris Jaylen Warren Najee Harris Jaylen Warren Najee Harris Jaylen Warren Najee Harris Jaylen Warren Najee Harris Jaylen Warren Najee Harris Jaylen Warren Ceorge Pickens Najee Harris Jaylen Warren George Pickens Calvin Austin III Pat Freiermuth George Pickens Pat Freiermuth Chris Boswell	at Browns vs. Browns at Raiders at Raiders vs. Packers at Browns vs. Patriots vs. Patriots vs. Patriots vs. Patriots vs. Cardinals at Bengals at Browns vs. Packers vs. Fackers vs. Fackers vs. Titans vs. Jaguars at Rams st Rams at Rams at Rams vs. Ravens at Raiders at Raiders vs. Browns vs. Packers vs. Titans vs. Jaguars at Rams vs. Aguars at Rams vs. Ravens at Raiders vs. Ravens at Raiders vs. Browns vs. 49ers at Bengals	99/18 09/24 09/24 11/12 11/19 09/10 12/07 12/03 11/26 11/19 11/12 11/12 11/12 11/02 10/22 10/22 10/22 10/28 09/24 09/24 09/18 09/10 11/26
Punting Average INTERCEPTIONS Interceptions Made INT Return Yards TACKLES TACKLES TACKLES TACKLES TOWNED TO	53.8 2 32 15 3.0	Pressley Harvin III Pressley Harvin III Pressley Harvin III Pressley Harvin III Levi Wallace Keanu Neal Elandon Roberts T.J. Watt Diontae Johnson Mitch Trubisky Diontae Johnson Najee Harris Jaylen Warren Najee Harris Jaylen Warren Najee Harris Diontae Johnson George Pickens Najee Harris Jaylen Warren Najee Harris Ceorge Pickens Najee Harris Jaylen Warren George Pickens Calvin Austin III Pat Freiermuth George Pickens Pat Freiermuth	at Browns vs. Browns at Raiders at Raiders vs. Packers at Browns vs. Agers vs. Patriots vs. Patriots vs. Patriots vs. Cardinals at Bengals at Browns vs. Packers vs. Packers vs. Patriots vs. Patriots vs. Raiders vs. Raiders vs. Raiders at Rams at Rams vs. Rayens at Rams vs. Rayens at Raiders at Raiders at Raiders vs. Browns vs. Browns vs. Bayens at Raiders at Raiders at Raiders at Raiders vs. Browns vs. Browns vs. Browns vs. Browns	99/18 99/24 09/24 11/12 11/19 09/10 12/07 12/07 12/07 12/03 11/26 11/19 11/12 11/12 11/12 11/12 11/12 11/12 11/02 10/22 10/08 09/24 09/18
Punting Average INTERCEPTIONS Interceptions Made INT Return Yards TACKLES Tackles Sacks SCORING Touchdowns	53.8 2 32 15 3.0	Pressley Harvin III Pressley Harvin III Pressley Harvin III Pressley Harvin III Levi Wallace Keanu Neal Elandon Roberts T.J. Watt Diontae Johnson Mitch Trubisky Diontae Johnson Najee Harris Jaylen Warren Najee Harris Jaylen Warren Najee Harris Diontae Johnson George Pickens Najee Harris Jaylen Warren Najee Harris Diontae Johnson George Pickens Najee Harris Jaylen Warren George Pickens Calvin Austin III Pat Freiermuth George Pickens Pat Freiermuth Chris Boswell Chris Boswell	at Browns vs. Browns at Raiders at Raiders vs. Packers at Browns vs. Patriots vs. Patriots vs. Patriots vs. Patriots vs. Cardinals at Bengals at Browns vs. Packers vs. Packers vs. Packers vs. Packers vs. Packers vs. Packers vs. Packers vs. Packers vs. Fitans vs. Titans vs. Titans vs. Titans vs. Titans vs. Titans vs. Trans vs. Towns at Rams at Rams at Rams vs. Ravens at Raiders vs. Browns vs. 49ers at Bengals vs. Packers	99/18 09/24 09/24 11/12 11/19 09/10 12/07 12/07 12/07 12/07 11/12 11/12 11/12 11/12 11/12 11/12 11/12 11/02 10/22 10/08 09/24 09/18 09/10 11/26 11/12
Puntis Inside the 20 Punting Average INTERCEPTIONS Interceptions Made INT Return Yards TACKLES Tackles Sacks SCORING Touchdowns Field Goals Attempted	4 53.8 2 32 15 3.0 1	Pressley Harvin III Pressley Harvin III Pressley Harvin III Pressley Harvin III Levi Wallace Keanu Neal Elandon Roberts T.J. Watt Diontae Johnson Mitch Trubisky Diontae Johnson Najee Harris Jaylen Warren Najee Harris Jaylen Warren Najee Harris Jaylen Warren Najee Harris Jaylen Warren Najee Harris Jaylen Warren Najee Harris Jaylen Warren Najee Harris Jaylen Warren Ceorge Pickens Calvin Austin III Pat Freiermuth George Pickens Pat Freiermuth George Pickens Pat Freiermuth Chris Boswell Chris Boswell	at Browns vs. Browns at Raiders at Raiders vs. Packers at Browns vs. 49ers vs. Patriots vs. Patriots vs. Cardinals at Browns vs. 49ers vs. Packers vs. Packers vs. Packers vs. Packers vs. Packers vs. Packers vs. Titans vs. Jaguars at Rams at Rams at Rams vs. Ravens at Raiders at Raiders vs. Browns vs. Browns vs. Strowns vs. Packers vs. Browns at Raiders at Raiders vs. Browns vs. Agers at Bengals vs. Packers vs. Ravens	99/18 09/24 09/24 11/12 11/12 11/19 09/10 12/07 12/07 12/07 12/07 12/07 11/12 11/12 11/12 11/12 11/12 11/12 11/12 11/12 11/12 11/02 10/22
Punting Average INTERCEPTIONS Interceptions Made INT Return Yards TACKLES Tackles Sacks SCORING Touchdowns Field Goals Attempted MISC. YARDS Yards From Scrimmage	3 3 3 3 3 3	Pressley Harvin III Pressley Harvin III Pressley Harvin III Pressley Harvin III Levi Wallace Keanu Neal Elandon Roberts T.J. Watt Diontae Johnson Mitch Trubisky Diontae Johnson Najee Harris Jaylen Warren Najee Harris Jaylen Warren Najee Harris Jaylen Warren Najee Harris Jaylen Warren Najee Harris Jaylen Warren Najee Harris Jaylen Warren Najee Harris Johnson George Pickens Calvin Austin III Pat Freiermuth George Pickens Pat Freiermuth Chris Boswell Chris Boswell Chris Boswell	at Browns vs. Browns at Raiders at Raiders vs. Packers at Browns vs. Agers vs. Patriots vs. Patriots vs. Patriots vs. Patriots vs. Cardinals at Bengals at Browns vs. Packers vs. Titans vs. Packers vs. Titans vs. Jaquars at Rams at Rams at Rams vs. Ravens at Raiders at Raiders vs. Brokers vs. Ravens vs. Agers vs. Ravens vs. Agers vs. Ravens vs. Agers vs. Ravens vs. Packers vs. Ravens vs. Packers vs. Ravens vs. Packers	99/18 09/24 11/12 11/19 09/10 11/19 11/19 11/12 11/19 11/12 11/10
Punting Average INTERCEPTIONS Interceptions Made INT Return Yards TACKLES Tackles Sacks SCORING Touchdowns Field Goals Attempted MISC. YARDS Yards From Scrimmage Combined Net Yards	4 53.8 2 32 15 3.0 1	Pressley Harvin III Pressley Harvin III Pressley Harvin III Pressley Harvin III Levi Wallace Keanu Neal Elandon Roberts T.J. Watt Diontae Johnson Mitch Trubisky Diontae Johnson Najee Harris Jaylen Warren Najee Harris Jaylen Warren Najee Harris Jaylen Warren Najee Harris Jaylen Warren Najee Harris Jaylen Warren Najee Harris Jaylen Warren Najee Harris Jaylen Warren Ceorge Pickens Calvin Austin III Pat Freiermuth George Pickens Pat Freiermuth George Pickens Pat Freiermuth Chris Boswell Chris Boswell	at Browns vs. Browns at Raiders at Raiders vs. Packers at Browns vs. Packers at Browns vs. Patriots vs. Patriots vs. Patriots vs. Cardinals at Bengals at Browns vs. Packers vs. Fackers vs. Titans vs. Jackers vs. Titans vs. Jaguars at Rams at Rams at Rams vs. Ravens at Raiders vs. Packers vs. Ravens vs. Packers vs. Ravens vs. Ravens	99/18 09/24 11/19 11/19 11/19 11/19 12/07 12/07 12/07 12/07 11/19 11/12 11/19 11/12 11/02 11/02 10/22 10/08 99/24 99/24 99/18 09/10 11/12 10/08
Punting Average INTERCEPTIONS Interceptions Made INT Return Yards TACKLES Tackles Sacks SCORING Touchdowns Field Goals Attempted MISC. YARDS Yards From Scrimmage Combined Net Yards LONGEST PLAYS	3 3 3 3 3 3	Pressley Harvin III Pressley Harvin III Pressley Harvin III Pressley Harvin III Levi Wallace Keanu Neal Elandon Roberts T.J. Watt Diontae Johnson Mitch Trubisky Diontae Johnson Najee Harris Jaylen Warren Najee Harris Jaylen Warren Najee Harris Jaylen Warren Najee Harris Jaylen Warren Najee Harris Jaylen Warren Najee Harris Jaylen Warren Najee Harris Johnson George Pickens Calvin Austin III Pat Freiermuth George Pickens Pat Freiermuth Chris Boswell Chris Boswell Chris Boswell	at Browns vs. Browns at Raiders at Raiders vs. Packers at Browns vs. Agers vs. Patriots vs. Patriots vs. Patriots vs. Patriots vs. Cardinals at Bengals at Browns vs. Packers vs. Titans vs. Packers vs. Titans vs. Jaquars at Rams at Rams at Rams vs. Ravens at Raiders at Raiders vs. Brokers vs. Ravens vs. Agers vs. Ravens vs. Agers vs. Ravens vs. Agers vs. Ravens vs. Packers vs. Ravens vs. Packers vs. Ravens vs. Packers	99/18 09/24 11/12 11/19 09/10 11/19 11/19 11/12 11/19 11/12 11/10
Punting Average INTERCEPTIONS Interceptions Made INT Return Yards TACKLES Tackles Sacks SCORING Touchdowns Field Goals Attempted MISC: YARDS Yards From Scrimmage Combined Ret Yards RUSHING RUSHIN	3 3 3 3 3 3 3	Pressley Harvin III Pressley Harvin III Pressley Harvin III Pressley Harvin III Levi Wallace Keanu Neal Elandon Roberts T.J. Watt Diontae Johnson Mitch Trubisky Diontae Johnson Najee Harris Jaylen Warren Najee Harris Jaylen Warren Najee Harris Jaylen Warren Najee Harris Jaylen Warren Najee Harris Jaylen Warren Najee Harris Jaylen Warren Soorge Pickens Calvin Austin III Pat Freiermuth George Pickens Pat Freiermuth Chris Boswell Chris Boswell Chris Boswell Chris Boswell Chris Boswell Chris Boswell Chris Boswell Chris Boswell George Pickens George Pickens	at Browns vs. Browns at Raiders at Raiders vs. Packers at Browns vs. 49ers vs. Patriots vs. Patriots vs. Cardinals at Browns vs. 49ers vs. Patriots vs. Cardinals at Browns vs. Packers vs. Titans vs. Jackers vs. Packers vs. Flans vs. Jackers vs. Sarders vs. Sarders vs. Sarders vs. Sarders vs. Packers vs. Sarders vs. Sarders vs. Sarders vs. Sarders vs. Sarders vs. Browns at Rams vs. Ravens at Raiders at Raiders at Raiders vs. Browns vs. Savens at Bengals vs. Packers vs. Ravens vs. Ravens vs. Ravens	99/18 09/24 09/24 11/19 11/19 09/10 12/07 12/07 12/07 12/07 12/03 11/26 11/19 11/12
Punting Average INTERCEPTIONS Interceptions Made INT REUTH YARDS Tackles Tackles Tackles Tackles Tackles Tackles Sacks SCORING Touchdowns Field Goals Attempted MISC. YARDS Yards From Scrimmage Combined Net Yards LONGEST PLAYS RUSHING RUN Fom Scrimmage	3 3 146 146	Pressley Harvin III Pressley Harvin III Pressley Harvin III Pressley Harvin III Levi Wallace Keanu Neal Elandon Roberts T.J. Watt Diontae Johnson Mitch Trubisky Diontae Johnson Najee Harris Jaylen Warren Najee Harris Jaylen Warren Najee Harris Jaylen Warren Najee Harris Jaylen Warren Najee Harris Jaylen Warren Najee Harris Jaylen Warren George Pickens Najee Harris Jaylen Warren George Pickens Pat Freiermuth George Pickens Pat Freiermuth Chris Boswell Chris Boswell Chris Boswell George Pickens George Pickens Pat Freiermuth Chris Boswell Chris Boswell George Pickens George Pickens George Pickens George Pickens	at Browns vs. Browns at Raiders vs. Packers at Browns vs. Packers at Browns vs. Patriots vs. Patriots vs. Patriots vs. Patriots vs. Cardinals at Bengals at Bengals at Browns vs. Packers vs. Titans vs. Packers vs. Titans vs. Jaquars at Rams at Rams at Rams vs. Ravens at Raiders at Raiders at Raiders vs. Brokers vs. Ravens vs. Ravens vs. Ravens vs. Ravens vs. Ravens vs. Ravens vs. Ravens vs. Ravens	99/18 09/24 11/19 11/19 11/19 11/19 12/07 12/07 12/07 12/07 11/19 11/12 11/19 11/12 11/02 11/02 11/02 10/02
Punts Inside the 20 Punting Average INTERCEPTIONS Interceptions Made INT Return Yards TACKLES Tackles Sacks SCORING Touchdowns Field Goals Attempted MISC. YARDS Yards From Scrimmage Combined Net Yards LONGEST PLAYS RUSHING Run From Scrimmage Touchdown Run	3 3 3 3 3 3 3	Pressley Harvin III Pressley Harvin III Pressley Harvin III Pressley Harvin III Levi Wallace Keanu Neal Elandon Roberts T.J. Watt Diontae Johnson Mitch Trubisky Diontae Johnson Najee Harris Jaylen Warren Najee Harris Jaylen Warren Najee Harris Jaylen Warren Najee Harris Jaylen Warren Najee Harris Jaylen Warren Najee Harris Jaylen Warren Soorge Pickens Calvin Austin III Pat Freiermuth George Pickens Pat Freiermuth Chris Boswell Chris Boswell Chris Boswell Chris Boswell Chris Boswell Chris Boswell Chris Boswell Chris Boswell George Pickens George Pickens	at Browns vs. Browns at Raiders at Raiders vs. Packers at Browns vs. 49ers vs. Patriots vs. Patriots vs. Cardinals at Browns vs. 49ers vs. Patriots vs. Cardinals at Browns vs. Packers vs. Titans vs. Jackers vs. Packers vs. Flans vs. Jackers vs. Sarders vs. Sarders vs. Sarders vs. Sarders vs. Packers vs. Sarders vs. Sarders vs. Sarders vs. Sarders vs. Sarders vs. Browns at Rams vs. Ravens at Raiders at Raiders at Raiders vs. Browns vs. Savens at Bengals vs. Packers vs. Ravens vs. Ravens vs. Ravens	99/18 09/24 09/24 11/19 11/19 09/10 12/07 12/07 12/07 12/07 12/03 11/26 11/19 11/12
Punting Average INTERCEPTIONS Interceptions Made INT Return Yards TACKLES Tackles Sacks SCORING Touchdowns Field Goals Attempted MISC. YARDS Yards From Scrimmage Combined Net Yards LONGEST PLAYS RUSHING Run From Scrimmage Touchdown Nun RECELIVING	3 3 146 146	Pressley Harvin III Pressley Harvin III Pressley Harvin III Pressley Harvin III Levi Wallace Keanu Neal Elandon Roberts T.J. Watt Diontae Johnson Mitch Trubisky Diontae Johnson Najee Harris Jaylen Warren Najee Harris Jaylen Warren Najee Harris Jaylen Warren Najee Harris Jaylen Warren Najee Harris Jaylen Warren Najee Harris Jaylen Warren George Pickens Najee Harris Jaylen Warren George Pickens Pat Freiermuth George Pickens Pat Freiermuth Chris Boswell Chris Boswell Chris Boswell George Pickens George Pickens Pat Freiermuth Chris Boswell Chris Boswell George Pickens George Pickens George Pickens George Pickens	at Browns vs. Browns at Raiders vs. Packers at Browns vs. Packers at Browns vs. Patriots vs. Patriots vs. Patriots vs. Patriots vs. Cardinals at Bengals at Bengals at Browns vs. Packers vs. Titans vs. Packers vs. Titans vs. Jaquars at Rams at Rams at Rams vs. Ravens at Raiders at Raiders at Raiders vs. Brokers vs. Ravens vs. Ravens vs. Ravens vs. Ravens vs. Ravens vs. Ravens vs. Ravens vs. Ravens	99/18 09/24 11/19 11/19 11/19 11/19 12/07 12/07 12/07 12/07 11/19 11/12 11/19 11/12 11/02 11/02 11/02 10/02
Punting Average INTERCEPTIONS Interceptions Made INT Return Yards TACKLES Tackles Sacks SCORING Touchdowns Field Goals Attempted MISC: YARDS Yards From Scrimmage Combined Net Yards Combined Net Yards LONGEST PLAYS RUSHING Run From Scrimmage Touchdown Run RECEIVING Pass Reception Touchdown Reception	3 3 146 146 146	Pressley Harvin III Pressley Harvin III Pressley Harvin III Pressley Harvin III Levi Wallace Keanu Neal Elandon Roberts T.J. Watt Diontae Johnson Mitch Trubisky Diontae Johnson Najee Harris Jaylen Warren Najee Harris Jaylen Warren Najee Harris Jaylen Warren Najee Harris Jaylen Warren Najee Harris Jaylen Warren Najee Harris Jaylen Warren Najee Harris Jaylen Warren Najee Harris Jaylen Warren Kajee Harris Jaylen Warren Ceorge Pickens Calvin Austin III Pat Freiermuth George Pickens Pat Freiermuth Chris Boswell Chris Boswell Chris Boswell George Pickens George Pickens Pat Freiermuth Chris Boswell Chris Boswell Chris Boswell Jaylen Warren Jaylen Warren Jaylen Warren	at Browns vs. Browns at Raiders vs. Packers at Raiders vs. Packers at Browns vs. 49ers vs. Patriots vs. Patriots vs. Patriots vs. Cardinals at Bengals at Browns vs. 49ers vs. Packers vs. Titans vs. Jaguars at Rams vs. Jaguars at Rams at Rams at Rams vs. Jaguars at Rams vs. Backers vs. Fackers vs. Titans vs. Jaguars vs. Jaguars vs. Agens at Raiders at Raiders vs. Browns vs. 49ers at Bengals vs. Packers vs. Ravens at Raiders vs. Ravens at Raiders vs. Ravens vs. Ravens	99/18 09/24 11/19 09/24 11/19 11/19 11/19 11/19 11/19 11/10 11/19 11/10
Punting Average INTERCEPTIONS Interceptions Made INT REUTH YARDS Tackles Tackl	3 3 146 146 146 74 74 72 72	Pressley Harvin III Pressley Harvin III Pressley Harvin III Pressley Harvin III Levi Wallace Keanu Neal Elandon Roberts T.J. Watt Diontae Johnson Mitch Trubisky Diontae Johnson Najee Harris Jaylen Warren Najee Harris Jaylen Warren Najee Harris Jaylen Warren Najee Harris Jaylen Warren Najee Harris Jaylen Warren Najee Harris Jaylen Warren George Pickens Najee Harris Jaylen Warren George Pickens Calvin Austin III Pat Freiermuth George Pickens Pat Freiermuth Chris Boswell Chris Boswell Chris Boswell George Pickens George Pickens George Pickens George Pickens Pat Freiermuth Chris Boswell Chris Boswell Chris Boswell Chris Boswell George Pickens George Pickens George Pickens	at Browns vs. Browns at Raiders vs. Packers at Raiders vs. Packers at Browns vs. 49ers vs. Patriots vs. Patriots vs. Patriots vs. Cardinals at Bengals at Browns vs. Packers vs. Fackers vs. Fackers vs. Titans vs. Jaguars at Rams at Rams at Rams vs. Ravens at Raiders at Raiders vs. Packers vs. Ravens	99/18 09/24 11/19 11/19 11/19 11/19 11/19 11/19 11/19 11/19 11/19 11/10
Punting Average INTERCEPTIONS Interceptions Made INT Return Yards TACKLES Tackles Sacks SCORING Touchdowns Field Goals Attempted MISC: YARDS Yards From Scrimmage Combined Net Yards Combined Net Yards LONGEST PLAYS RUSHING Run From Scrimmage Touchdown Run RECEIVING Pass Reception Touchdown Reception	3 3 146 146 146 74 74 72	Pressley Harvin III Pressley Harvin III Pressley Harvin III Pressley Harvin III LevI Wallace Keanu Neal Elandon Roberts T.J. Watt Diontae Johnson Mitch Trubisky Diontae Johnson Najee Harris Jaylen Warren Najee Harris Jaylen Warren Najee Harris Jaylen Warren Najee Harris Jaylen Warren Najee Harris Jaylen Warren Najee Harris Jaylen Warren Kajee Harris Jaylen Warren George Pickens Calvin Austin III Pat Freiermuth George Pickens Pat Freiermuth Chris Boswell Chris Boswell Chris Boswell Chris Boswell George Pickens George Pickens George Pickens George Pickens George Pickens George Pickens Daylen Warren Jaylen Warren Jaylen Warren Jaylen Warren Jaylen Warren Jaylen Warren	at Browns vs. Browns at Raiders vs. Packers at Raiders vs. Packers at Browns vs. 49ers vs. Patriots vs. Patriots vs. Patriots vs. Cardinals at Bengals at Browns vs. Packers vs. Titans vs. Jackers vs. Titans vs. Jaquarts at Rams at Rams at Rams vs. Ravens at Raiders vs. Brokers vs. Ravens vs. Ravens vs. Ravens vs. Packers vs. Ravens vs. Ravens vs. Ravens vs. Ravens vs. Ravens vs. Ravens vs. Ravens vs. Ravens vs. Ravens vs. Ravens	99/18 99/24 11/19 99/24 11/19

RETURNS				
Longest Opponent's Fumble Return	18	T.J. Watt	vs. Ravens	10/08
Punt Return	21	Calvin Austin III	at Browns	11/19
Kickoff Return Interception Return	37	Anthony McFarland Jr. Keanu Neal	vs. Packers vs. Packers	11/12 11/12
Longest INT Return for TD	30	Alex Highsmith	vs. Browns	09/18
KICKING				
Punt	63	Pressley Harvin III	at Raiders	09/24
Field Goal	57	Chris Boswell	at Raiders	09/24
Field Goal Attempt	61	Chris Boswell	vs. Jaguars	10/29
OPPONENT SINGLE-GAME HIGHS	;		OPPONENT	DATE
RUSHING				
Rushing Yards	152	Christian McCaffrey	vs. 49ers	09/10
Rushing Attempts	25 7.8	James Conner	vs. Cardinals vs. Packers	12/03
Rushing Average Rushing Touchdowns	2	AJ Dillon James Conner	vs. Packers vs. Cardinals	11/12
RECEIVING				12,00
Pass Receptions	13	Davante Adams	at Raiders	09/24
Receiving Yards	172	Davante Adams	at Raiders	09/24
Touchdown Receptions	2	Hunter Henry Nico Collins	vs. Patriots at Texans	12/07 10/01
		Davante Adams	at Raiders	09/24
		Brandon Aiyuk	vs. 49ers	09/10
PASSING				
Passes Attempted	44	Jimmy Garoppolo	at Raiders	09/24
Passes Completed Completion Percentage	28 75.0	Jimmy Garoppolo Trevor Lawrence	at Raiders vs. Jaguars	09/24 10/29
Passing Yards	324	Jimmy Garoppolo	at Raiders	09/24
Yards Per Attempt	10.2	C.J. Stroud	at Texans	10/01
Touchdown Passes Interceptions Thrown	3	Bailey Zappe Jimmy Garoppolo	vs. Patriots at Raiders	12/07 09/24
PUNT RETURNS	3	зініну вагоррою	at natures	09/24
Punt Returns	5	DeAndre Carter	at Raiders	09/24
Punt Return Yards	44	DeAndre Carter	at Raiders	09/24
KICKOFF RETURNS				
Kickoff Returns	5	Keisean Nixon	vs. Packers	11/12
Kickoff Return Yards	139	Keisean Nixon	vs. Packers	11/12
Punts	9	Bryce Baringer	vs. Patriots	12/07
Punts Inside the 20	3	Bryce Baringer	vs. Patriots	12/07
		Corey Bojorquez	at Browns	11/19
		Ryan Stonehouse	vs. Titans	11/02
		Jordan Stout Mitch Wishnowsky	vs. Ravens vs. 49ers	10/08 09/10
Punting Average	57.0	Ryan Stonehouse	vs. Titans	11/02
INTERCEPTIONS				
Interceptions Made	1	Jabrill Peppers	vs. Patriots	12/07
		Antonio Johnson Andrew Wingard	vs. Jaguars vs. Jaguars	10/29 10/29
		Steven Nelson	at Texans	10/01
		Grant Delpit	vs. Browns	09/18
		Talanoa Hufanga Charvarius Ward	vs. 49ers vs. 49ers	09/10 09/10
INT Return Yards	33	Steven Nelson	at Texans	10/01
TACKLES				
Tackles	14	Jahlani Tavai	vs. Patriots	12/07
Sacks	3.0	Drake Jackson	vs. 49ers	09/10
SCORING Touchdowns	2	Hunter Henry	vs. Patriots	12/07
Touchdowns		James Conner	vs. Patriots vs. Cardinals	12/07
		Nico Collins	at Texans	10/01
		Davante Adams	at Raiders	09/24
Field Goals Attempted	4	Brandon Aiyuk Brandon McManus	vs. 49ers vs. Jaguars	09/10 10/29
Field Goals Made	4	Brandon McManus	vs. Jaguars	10/29
MISC. YARDS				
Yards From Scrimmage	172	Davante Adams	at Raiders	09/24
Combined Net Yards	172	Davante Adams	at Raiders	09/24
OPPONENTS LONGEST PLAYS			OPPONENT	DATE
RUSHING				
Run From Scrimmage	69	Jerome Ford	vs. Browns	09/18
Touchdown Run	65	Christian McCaffrey	vs. 49ers	09/10
RECEIVING	54	Tanada Falancia da	- Lawrence	10/00
Pass Reception Touchdown Reception	56 56	Travis Etienne Jr. Travis Etienne Jr.	vs. Jaguars vs. Jaguars	10/29 10/29
PASSING	30	Trans Edeline Of.	.v. vaguara	10/25
Passing Long	56	Trevor Lawrence	vs. Jaguars	10/29
Touchdown Pass Long	56	Trevor Lawrence	vs. Jaguars	10/29
RETURNS				
Longest Opponent's Fumble Return Punt Return	28 21	DJ Turner II James Proche	at Bengals at Browns	11/26 11/19
Kickoff Return	49	Keisean Nixon	vs. Packers	11/19
Interception Return	33	Steven Nelson	at Texans	10/01
KICKING				
Punt Field Goal	68 55	Ethan Evans	at Rams	10/22
	55	Dustin Hopkins	vs. Browns	09/18
Field Goal Attempt	55	Dustin Hopkins	vs. Browns	09/18

		2023 REGULAR SEASON BIG YA 100-YARD PASS REG					
DATE	OPPONENT	PLAYER	REC.	YDS.	AVG.	LG	TD
9/18	vs. Browns	George Pickens	4	127	31.8	71T	1
10/8	vs. Ravens	George Pickens	6	130	21.7	41T	1
10/22	at Rams	George Pickens	5	107	21.4	31	0
11/26	at Bengals	Pat Freiermuth	9	120	13.3	29	0
		100-YARD RUSHE	RS				
DATE	OPPONENT	PLAYER	ATT.	YDS.	AVG.	LG	TD
11/12	vs. Packers	Jaylen Warren	15	101	6.7	20	1
11/19	at Browns	Jaylen Warren	9	129	14.3	74T	1
		300-YARD PASSE					
DATE	OPPONENT	PLAYER	ATT.	YDS.	COMP.	LG	TD
		2023 OPPONENTS BIG YAR	DACE CAMES				
		100-YARD PASS REC					
DATE	OPPONENT	PLAYER	REC.	YDS.	AVG.	LG	TD
9/10	vs. 49ers	Brandon Aiyuk	8	129	16.1	23	2
9/24	at Raiders	Davante Adams	13	172	13.2	32T	2
10/1	at Texans	Nico Collins	7	168	24.0	52T	2
10/22	at Rams	Puka Nacua	8	154	19.3	36	0
		100-YARD RUSHE					
DATE	OPPONENT	PLAYER	ATT.	YDS.	AVG.	LG	TD
9/10	vs. 49ers	Christian McCaffrey	22 16	152 106	6.9	65T 69	1
9/18	vs. Browns	Jerome Ford			6.6		0
12/3	vs. Cardinals	James Conner	25	105	4.2	29	2
DATE	OPPONENT	300-YARD PASSE Player	RS ATT.	YDS.	COMP.	LG	TD
9/24	at Raiders	Jimmy Garoppolo	44	324	28	32T	2
10/1	at Texans	C.J. Stroud	30	306	16	52T	2
10/1	at icvails	0.0. Sti 000	00	200		521	-

	ADDAUGUE		ATTEL ED A DI AVED	WD 0	BOURI	DE0111 T		ann ni iven	VDO	BAUDI	DECLU T
DATE 00/10	OPPONENT	QTR 3	STEELERS PLAYER	YDS.	1 10 DIT OF	Punt Punt	QTR	OPP. PLAYER	YDS. 23	2-11-PIT 49	Field Goal
09/10	San Francisco	4	K. Pickett -> D. Johnson K. Pickett -> A. Robinson II	26 31	1-10-PIT 25 3-11-PIT 39	Downs	1 2 4	B. Purdy -> B. Aiyuk B. Purdy -> D. Samuel B. Purdy -> B. Aiyuk	22 22 22	2-11-PH 49 1-15-PH 39 3-4-SF 25	Touchdown Punt
09/18	Cleveland	2 2 3 3	K. Pickett -> J. Warren K. Pickett -> G. Pickens K. Pickett -> G. Pickens K. Pickett -> G. Pickens	30 71T 25 23	3-3-PIT 32 1-10-PIT 29 3-10-PIT 25 2-10-PIT 25	Punt Touchdown Field Goal Punt	2 4	D. Watson -> D. Njoku D. Watson -> A. Cooper	29 23	1-20-CLE 15 2-10-CLE 23	Field Goal Fumble
09/24	at Las Vegas	1 3	K. Pickett -> C. Austin III K. Pickett -> G. Pickens	72T 32	3-7-PIT 28 3-5-PIT 26	Touchdown Field Goal	1 4	J. Garoppolo -> D. Adams J. Garoppolo -> D. Adams	32T 26	4-1-PIT 32 1-10-LV 20	Touchdown Touchdown
10/01	at Houston	3	K. Pickett -> N. Harris	32	3-4-HOU 40	Field Goal	1 2 2 2 3 4	C. Stroud -> D. Pierce C. Stroud -> D. Schultz C. Stroud -> J. Metchie III C. Stroud -> N. Collins C. Stroud -> N. Collins C. Stroud -> N. Collins	27 29 22 42 24 52T	2-6-PIT 39 2-7-HOU 35 2-12-HOU 18 1-10-HOU 22 2-11-HOU 41 3-7-HOU 48	Touchdown Field Goal Punt Field Goal Touchdown Touchdown
10/08	Baltimore	2 3 4 4 4	K. Pickett -> G. Pickens K. Pickett -> G. Pickens K. Pickett -> J. Warren K. Pickett -> G. Pickens K. Pickett -> G. Pickens	21 23 23 21 41T	2-10-PIT 10 1-10-PIT 26 3-8-PIT 46 3-4-PIT 37 2-9-BAL 41	Punt Punt Field Goal Touchdown Touchdown	2 3 3	L. Jackson -> Z. Flowers L. Jackson -> Z. Flowers L. Jackson -> N. Agholor	29 20 30	3-18-BAL 40 2-7-BAL 26 1-10-BAL 18	Downs Punt Punt
10/22	at L.A. Rams	2 4 4 4	K. Pickett -> G. Pickens K. Pickett -> D. Johnson K. Pickett -> G. Pickens K. Pickett -> G. Pickens K. Pickett -> G. Pickens	20 39 21 31	2-9-PIT 26 3-8-PIT 43 1-10-PIT 34 3-3-PIT 21	Punt Touchdown Touchdown End Game	1 2 2 2 2 3 3	M. Stafford -> P. Nacua M. Stafford -> C. Kupp M. Stafford -> P. Nacua M. Stafford -> P. Nacua M. Stafford -> T. Atwell M. Stafford -> P. Nacua M. Stafford -> P. Nacua	30 24 22 36 31T 32 20	1-10-LAR 19 3-11-LAR 24 3-11-LAR 49 3-3-LAR 19 2-10-PIT 31 1-10-LAR 37 3-7-PIT 28	Missed FG Punt Field Goal Touchdown Touchdown Touchdown Touchdown
10/29	Jacksonville	3	M. Trubisky -> G. Pickens	22T	2-3-JAX 22	Touchdown	1 1 2 3 4	T. Lawrence -> C. Ridley T. Lawrence -> C. Kirk T. Lawrence -> C. Kidley T. Lawrence -> T. Etienne Jr. T. Lawrence -> E. Engram	26 29 27 56T 34	3-7-JAX 35 3-4-JAX 26 2-9-PIT 45 2-10-JAX 44 1-20-JAX 48	Field Goal Fumble Interceptio n Touchdown Field Goal
11/02	Tennessee	4	K. Pickett -> D. Johnson	32	3-6-PIT 45	Touchdown	1 2 2 2 3 4 4	W. Levis -> D. Hopkins W. Levis -> N. Westbrook-Ikhine W. Levis -> K. Philips W. Levis -> K. Philips W. Levis -> D. Henry W. Levis -> T. Burks W. Levis -> C. Moore	29 23 24 21 23 21 29	1-23-TEN 5 3-13-TEN 41 1-10-TEN 36 1-10-PIT 40 2-4-PIT 48 1-10-TEN 8 2-10-TEN 35	Punt Touchdown Field Goal Field Goal Field Goal Punt Interceptio n
11/12	Green Bay	3	K. Pickett -> G. Pickens	28	1-10-PIT 34	Field Goal	1 2 3 3 4 4 4	J. Love -> D. Wicks J. Love -> J. Reed J. Love -> R. Doubs J. Love -> L. Busgrave J. Love -> L. Musgrave J. Love -> D. Wicks J. Love -> D. Wicks J. Love -> J. Reed	23 35T 20 36 28 32 46	2-7-PIT 45 3-16-PIT 35 2-6-GB 26 3-7-GB 49 1-10-GB 25 3-10-PIT 47 1-10-GB 19	Touchdown Touchdown Field Goal Field Goal Interceptio n Interceptio n Interceptio n
11/19	at Cleveland		NONE					NONE			
11/26	at Cincinnati	1 1 2 4	K. Pickett -> P. Freiermuth K. Pickett -> P. Freiermuth K. Pickett -> D. Johnson K. Pickett -> G. Pickens	24 29 39 43	1-10-PIT 25 3-13-PIT 38 3-3-PIT 38 3-8-PIT 37	Punt Fumble Field Goal Field Goal	2 2 3 4	J. Browning -> J. Chase J. Browning -> T. Irwin J. Browning -> J. Chase J. Browning -> J. Mixon	31 25 25 39	2-4-PIT 47 2-9-CIN 12 1-10-PIT 46 1-10-CIN 25	Touchdown Punt Interceptio n Field Goal
12/03	Arizona	1 3 4	K. Pickett -> G. Pickens M. Trubisky -> G. Pickens M. Trubisky -> D. Johnson	38 25 26	2-1-PIT 46 3-14-PIT 44 1-5-ARI 30	Field Goal Missed FG Touchdown	2	K. Murray -> E. Higgins	21	3-3-ARI 8	Touchdown
12/07	New England	2 4 4	M. Trubisky -> D. Johnson M. Trubisky -> D. Johnson M. Trubisky -> A. Robinson II	25T 24 21	2-5-NE 25 1-10-PIT 13 1-10-PIT 37	Touchdown End Game End Game	1 2 2	B. Zappe -> J. Smith-Schuster B. Zappe -> J. Smith-Schuster B. Zappe -> H. Henry	37 28 24T	1-10-NE 37 3-3-NE 48 1-10-PIT 24	Touchdown Touchdown Touchdown
01/07	at Baltimore		-	-	-	-		-	-	-	
12/23	Cincinnati		-	-	-	-	-	-	-	-	
12/16	at Indianapoli			_					_		
12/31 TOTALS	at Seattle		958 (30.9), 5 TDS	_	-			1,439 (28.8), 6 TDS	-		-
TOTALS		31.	7JU (JU.7), J ID3				30 -	1,437 (20.0), 0 103			

DATE	OPPONENT	OTR	STEELERS PLAYER	YDS.	DOWN	RESULT	QTR	OPP. PLAYER	YDS.	DOWN	RESULT
09/1	San Francisco	2	Najee Harris	24	3-1-PIT 14	Touchdown	1	Christian	17	2-1-PIT 25	Touchdown
0			•				1	McCaffrey	11	2-10-SF 44	Touchdown Touchdown
							3	Christian McCaffrey	65T 11	1-10-SF 35 1-10-SF 8	Punt
							4	Christian	17	3-11-PIT 41	Field Goal
								McCaffrey			
								Christian McCaffrey			
								Brock Purdy			
09/1	Cleveland	3	Najee Harris	21	1-10-PIT 20	Punt	1	Nick Chubb	20	1-10-CLE 28	Fumble
8		3	Najee Harris	17	1-10-PIT 41	Punt	3	Jerome Ford Deshaun Watson	69 12	2-5-CLE 30 2-5-CLE 25	Touchdown Punt
09/2	at Las Vegas	2	Javlen Warren	11	1-10-LV 48	Field Goal	4	Josh Jacobs	10	1-10-PIT 38	Touchdown
4	at Las vegas	2	Kenny Pickett	10	3-9-LV 36	Field Goal	•	30311 340003	10	1 10 1 11 30	
		3	Najee Harris	17	1-10-LV 30	Touchdown					
10/0	at Houston	3	Najee Harris	15	1-10-PIT 25 2-6-HOU 41	Field Goal Field Goal	1	Dameon Pierce C.J. Stroud	13	2-10-HOU 31	Touchdown Touchdown
'		3	Jaylen Warren Najee Harris	18 23	1-10-PIT 24	Downs	2	Dameon Pierce	11 12	2-8-HOU 46 1-10-PIT 36	Field Goal
			riajee riairio	20			4	Dameon Pierce	10	2-9-HOU 15	Touchdown
10/0	Baltimore	2	George Pickens	16	1-10-BAL 40	Field Goal	1	Lamar Jackson	26	3-2-BAL 33	Punt
8		4	Jaylen Warren Jaylen Warren	10 16	1-10-BAL 31 1-10-BAL 21	Field Goal Field Goal	1	Gus Edwards Justice Hill	11 14T	2-4-PIT 25 2-10-PIT 14	Touchdown Touchdown
10/2	at L.A. Rams	4	Jaylen Warren	13T	2-5-LAR 13	Touchdown	1	Darrell Henderson	16	2-10-LAR 37	Punt
2	at Est. Hamo	4	Najee Harris	10	1-10-LAR 45	Touchdown	1	Jr.	11	1-10-LAR 49	Missed FG
							3	Royce Freeman Royce Freeman	15	1-10-LAR 29	Missed FG
10/2	Jacksonville	2	Calvin Austin III	10	2-7- 50	Field Goal	1	Trevor Lawrence	10	2-17-JAX 25	Field Goal
9 2	Jacksonvine	2	Kenny Pickett	10	1-10-JAX 48	Missed FG	2	Travis Etienne Jr.	12	1-10-PIT 18	Interception
			•				2	Travis Etienne Jr.	10	2-4-JAX 43	Field Goal Punt
11/0	T	1	Naisa Hamia	10T	1-10-TEN 10	Touchdown	2	Travis Etienne Jr.	13 15	1-10-PIT 45 1-10-PIT 24	Touchdown
11/0	Tennessee	2	Najee Harris Jaylen Warren	15	1-10-TEN 10 1-10-TEN 36	Field Goal	3	Derrick Henry Derrick Henry	11	1-10-PH 24 1-10-TEN 35	Field Goal
		2	Jaylen Warren	14	1-10-TEN 21	Field Goal					
		3 4	Najee Harris Jaylen Warren	25 13	2-7-PIT 16 3-1-PIT 28	Field Goal Touchdown					
		4	Jaylen Warren	22	1-10-TEN 23	Touchdown					
11/1	Green Bay	1	Jaylen Warren	12	1-10-GB 28	Touchdown	2	AJ Dillon	40	1-10-GB 31	Touchdown
2		1	Najee Harris	11 16T	3-1-GB 41 1-10-GB 16	Touchdown Touchdown					
		4	Jaylen Warren Najee Harris	24	2-7-PIT 28	Punt					
		4	Jaylen Warren	11	1-10-PIT 34	Field Goal					
		4	Jaylen Warren Kenny Pickett	20 11	1-10-GB 45 3-6-PIT 28	Field Goal Punt					
		4	Jaylen Warren	11	3-19-PIT 30	Punt					
11/1	at Cleveland	2	Jaylen Warren	11	2-1-PIT 37	Punt	1	Jerome Ford	13	2-5-PIT 25	Touchdown
9		3 4	Jaylen Warren Jaylen Warren	74T 21	2-9-PIT 26 2-9-CLE 48	Touchdown Field Goal	4	Kareem Hunt	16	2-11-CLE 13	Punt
		4	Jaylen Warren	12	1-10-CLE 27	Field Goal					
		4	Najee Harris	17	3-22-CLE 27	Field Goal					
11/2	at Cincinnati	1	Najee Harris	20	1-10-PIT 11	Field Goal Field Goal		NONE			
6		4	Najee Harris Najee Harris	22 13	1-10-PIT 33 1-10-CIN 45	Field Goal					
12/0	Arizona	2	Jaylen Warren	18	1-10-PIT 37	Downs	2	Michael Carter	19	3-6-ARI 33	Touchdown
3		2	Najee Harris	11	1-10-ARI 33	Downs Missed FC	4	James Conner	29	1-10-ARI 25	End Game
		3	Najee Harris	11	1-10-PIT 37	Missed FG	4	James Conner James Conner	10 11	3-6-PIT 42 2-9-PIT 31	End Game End Game
12/0	New England	1	Mitch Trubisky	15	1-10-PIT 31	Field Goal	1	Bailey Zappe	11	3-9-PIT 25	Touchdown
7	Trem England	2	Calvin Austin III	12	1-10-PIT 37	Touchdown	4	Ezekiel Elliott	12	2-13-NE 49	Punt
01/0	at Baltimore	-	-	-	-	-	-	-	-	-	-
12/2	Cincinnati	-	-	-	-	-	-	-	-	-	-
12/1	at Indianapolis	-	-	-	-	-	-	-	-	-	-
12/3	at Seattle	-	-	-	-	-	-	-	-	-	-
1 TOTALS		43 -	713 (16.6), 4 TDS				34 -	603 (17.7), 2 TDS			

			RUSHES				RECEPTION				RETURNS		
DATE	OPPONENT		PLAYER		RESULT	GAIN		QTR	RESULT	GAIN	PLAYER		RESULT
09/10	San Francisco	24	Najee Harris	2	TD	26	Diontae Johnson	3	Punt	32	Anthony McFarland Jr.	1	Punt
						31	Allen Robinson II	4	Downs	34	(KR) Anthony McFarland Jr. (KR)	2	Punt
09/18	Cleveland	21	Najee Harris	3'	Punt	30	Jaylen Warren	2	Punt	30t	Alex Highsmith (INT)	1	INT
		17	Najee Harris	3	Punt	71t	George Pickens	2	TD				
						25	George Pickens	3	FG				
						23	George Pickens	3	Punt				
09/24	at Las Vegas	11	Jaylen Warren	2'	FG	72t	Calvin Austin III	1	TD				
		10	Kenny Pickett	2'	FG	32	George Pickens	3	FG				
		17	Najee Harris	3	TD								
10/01	at Houston	15	Najee Harris	3'	FG	32	Najee Harris	3	FG				
		18	Jaylen Warren	3'	FG								
		23	Najee Harris	3	Downs								
10/08	Baltimore	16	George Pickens	2	FG	21	George Pickens	2	Punt				
		10	Jaylen Warren	4'	FG	23	George Pickens	3	Punt				
		16	Jaylen Warren	4	FG	23	Jaylen Warren	4	FG				
						21	George Pickens	4'	TD				
						41t	George Pickens	4	TD				
10/22	at L.A. Rams	13t	Jaylen Warren	4	TD	20	George Pickens	2	Punt				
		10	Najee Harris	4	TD	39	Diontae Johnson	4	TD				
						21	George Pickens	4	TD				
						31	George Pickens	4	Game				
10/29	Jacksonville	10	Calvin Austin III	2	FG	22t	George Pickens	3	TD	36	Godwin Igwebuike (KR)	2	Miss FG
		10	Kenny Pickett	2	Miss FG								
11/02	Tennessee	10t	Najee Harris	1	TD	32	Diontae Johnson	4	TD				
		15	Jaylen Warren	2'	FG								
		14	Jaylen Warren	2'	FG								
		25	Najee Harris	3	FG								
		13	Jaylen Warren	4'	TD								
		22	Jaylen Warren	4	TD							1	
11/12	Green Bay	12	Jaylen Warren	1 1'	TD TD	28	George Pickens	3	FG	37	Anthony McFarland Jr. (KR)	3	FG
		11	Najee Harris							32	Keanu Neal (INT)	4	INT
		16t	Jaylen Warren	2'	TD					30	Damontae Kazee (INT)	4	INT
		24	Najee Harris	4	Punt								
		11	Jaylen Warren	4' 4'	FG FG								
		20	Jaylen Warren	4'	Punt								
		11	Kenny Pickett	4	Punt								
11/19	at Cleveland	11	Jaylen Warren	2	Punt					_		-	
11/19	at Cleveland	74t	Jaylen Warren Jaylen Warren	3	TD								
		21	Jaylen Warren	4'	FG								
		12	Jaylen Warren	4'	FG								
		17	Najee Harris	4	FG								
11/26	at Cincinnati	20	Najee Harris	1	FG	24	Pat Freiermuth	1	Punt			+	+
,20	a. omoninan	22	Najee Harris	4'	FG	29	Pat Freiermuth	1	Fumble				
		13	Najee Harris	4	FG	39	Diontae Johnson	2	FG				
			jee Hallio	Ι.		43	George Pickens	4	FG				
12/03	Arizona	18	Jaylen Warren	2'	Downs	38	George Pickens	1	FG			+	_
.2,00	, I Z O I I I	11	Najee Harris	2'	Downs	25	George Pickens	3	Miss FG				
		11	Najee Harris	3	Miss FG		Diontae Johnson	4	TD				
12/07	New England	15	Mitch Trubisky	1	FG	25t	Diontae Johnson	2	TD	30	Mykal Walker (INT)	3	INT
.2,01	Liigiallu	12	Calvin Austin III	2	TD	24	Diontae Johnson	4'	Game	"	, Huinel (IIVI)	"	
		1	Su. /III / Gudiii III	-	.5	21	Allen Robinson II	4	Game				
12/16	at Indianapolis	+						-			_	+	-
12/10	Cincinnati	+-		+	_	-	_	-		-	_	+-	-
12/23	at Seattle	+=	L		_	_	L	-		_	_	+-	-
TBD	at Baltimore	+-		-	H -	-			-	-		+-	-
- result w	ithin the same drive												

^{&#}x27; - result within the same drive

			RUSHES				RECEPTIONS				RETURNS		
DATE	OPPONENT	GAIN	PLAYER	OTR	RESULT	GAIN	PLAYER	OTR	RESULT	GAIN	PLAYER	QT R	RESUL
	San Francisco	17	Christian McCaffrey	1	TD		Brandon Aiyuk	1	FG	OAIII	LATER		KLOOL
,		11	Christian McCaffrey	1	TD	22	Deebo Samuel	2	TD				
		65t	Christian McCaffrey	3	TD	22	Brandon Aiyuk	4	Punt				
		11	Christian McCaffrey	3	Punt		-						
		17	Brock Purdy	4	FG								
9/18	Cleveland	20	Nick Chubb	1	Fumble	29	David Njoku	2	FG				
		69	Jerome Ford	3	TD	23	Amari Cooper	4	Fumble				
		12	Deshaun Watson	3	Punt								
9/24	at Las Vegas	10	Josh Jacobs	4	TD	32t	Davante Adams	1	TD				
						26	Davante Adams	4	TD				
10/01	at Houston	13	Dameon Pierce	1'	TD	27	Dameon Pierce	1	TD	35	Devin Singletary (KR)	1	TD
		11	C.J. Stroud	1'	TD	29	Dalton Schultz	2	FG	33	Steven Nelson (INT)	1	INT
		12	Dameon Pierce	2	FG	22	John Metchie III	2	Punt				
		10	Dameon Pierce	4	TD	42	Nico Collins	2	FG				
						24	Nico Collins	3	TD				
						52t	Nico Collins	4	TD				
0/08	Baltimore	26	Lamar Jackson	1	Punt	29	Zay Flowers	2	Downs				
		11	Gus Edwards	1'	TD	20	Zay Flowers	3	Punt				
		14t	Justice Hill	1	TD	30	Nelson Agholor	3	Punt				
10/22	at L.A. Rams	16	Darrell Henderson Jr.	1	Punt	30	Puka Nacua	1	Miss FG				
		11	Royce Freeman	1	Miss FG	24	Cooper Kupp	2	Punt				
		15	Royce Freeman	3	Miss FG	22	Puka Nacua	2	FG				
						36	Puka Nacua	2'	TD				
						31t	Tutu Atwell	2'	TD				
						32	Puka Nacua	3'	TD				
						20	Puka Nacua	3	TD				
0/29	Jacksonville	10	Trevor Lawrence	1	FG	26	Calvin Ridley	1	FG				
		12	Travis Etienne Jr.	2	INT	29	Christian Kirk	1	Fumble				
		10	Travis Etienne Jr.	2	FG	27	Calvin Ridley	2	INT				
		13	Travis Etienne Jr.	4	Punt	56t	Travis Etienne Jr.	3	TD				
						34	Evan Engram	4	FG				
11/02	Tennessee	15	Derrick Henry	2	TD	29	DeAndre Hopkins	1	Punt				
		11	Derrick Henry	3	FG	23	Nick Westbrook-Ikhine	2	TD				
						24	Kyle Philips	2'	FG				
						21	Kyle Philips	2'	FG				
						23	Derrick Henry	3	FG				
						21	Treylon Burks	4	Punt				
						29	Chris Moore	4	INT				
11/12	Green Bay	40	AJ Dillon	2	TD	23	Dontayvion Wicks	1	TD	36	Keisean Nixon (KR)	1	TD
						35t	Jayden Reed	2	TD	49	Keisean Nixon (KR)	3	FG
						20	Romeo Doubs	3'	FG				
						36	Luke Musgrave	3'	FG				
						28	Luke Musgrave	4'	INT				
						32	Dontayvion Wicks	4'	INT				
						46	Jayden Reed	4	INT				
11/19	at Cleveland	13	Jerome Ford	1	TD								
		16	Kareem Hunt	4	Punt								
11/26	at Cincinnati					31	Ja'Marr Chase	2	TD	46	Trayveon Williams	2	TD
								١.			(KR)		
						25	Trenton Irwin	2	Punt				
						25	Ja'Marr Chase	3	INT				
						39	Joe Mixon	4	FG				
				2	TD	21	Elijah Higgins	2	TD				
2/03	Arizona	19	Michael Carter				I						
2/03	Arizona	29	James Conner	4'	Game								
2/03	Arizona	29 10		4' 4'	Game								
		29 10 11	James Conner James Conner James Conner	4' 4' 4	Game Game								
	Arizona New England	29 10	James Conner James Conner	4' 4'	Game	37	JuJu Smith-Schuster	1	TD	32	Jabrill Peppers (INT)	2	INT
		29 10 11	James Conner James Conner James Conner	4' 4' 4	Game Game	37 28	JuJu Smith-Schuster JuJu Smith-Schuster	2'	TD TD	32	Jabrill Peppers (INT)	2	INT
		29 10 11	James Conner James Conner James Conner Bailey Zappe	4' 4' 4	Game Game TD					32	Jabrill Peppers (INT)	2	INT
12/07		29 10 11	James Conner James Conner James Conner Bailey Zappe	4' 4' 4	Game Game TD	28	JuJu Smith-Schuster	2'	TD	32	Jabrill Peppers (INT)	2	INT
12/07	New England	29 10 11 11 11 12	James Conner James Conner James Conner Bailey Zappe	4' 4' 4 1 4	Game Game TD Punt	28 24t	JuJu Smith-Schuster	2' 2	TD TD		Jabrill Peppers (INT)		
12/07 12/16 12/23	New England at Indianapolis Cincinnati	29 10 11 11 12	James Conner James Conner James Conner Bailey Zappe	4' 4' 4 1 4	Game Game TD Punt	28 24t	JuJu Smith-Schuster	2' 2	TD TD		Jabrill Peppers (INT)		

⁻ result within the same drive

DATE	OPPONENT	OTR	RETUR N	STEELERS PLAYER	YDS	DOWN	RESULT	OTR	RETUR N	OPP. PLAYER	YD S.	DOWN	RESULT
09/10	San Francisco	1 2	K0 K0	Anthony McFarland Jr. Anthony McFarland	32 34	SF 32 SF 24	Touchdown Punt		Punt Punt INT	Ray-Ray McCloud III Ray-Ray McCloud III Talanoa Hufanga	15	SF 32 PIT 38 SF 49	Touchdown Fumble Field Goal
09/18	Cleveland	1 2 4	INT Punt FUM	Jr. Alex Highsmith Calvin Austin III T.J. Watt	30T 14 16T	PIT 35 CLE 39 PIT 35	Field Goal Field Goal Punt	1	FUM	Grant Delpit	14	PIT 23	Touchdown
09/24	at Las Vegas			NONE				1 4 4	Punt Punt Punt	DeAndre Carter DeAndre Carter DeAndre Carter	12 13 16	LV 26 LV 20 LV 48	Touchdown Touchdown Field Goal
10/01	at Houston			NONE				1 1 2	KO INT Punt	Devin Singletary Steven Nelson Tank Dell	35 33 14	HOU 35 PIT 45 HOU 22	Interception Field Goal Field Goal
10/08	Baltimore	4	FUM	T.J. Watt	18	BAL 18	Field Goal	4	FUM	Kevon Seymour	20	PIT 7	Interception
10/22	at L.A. Rams	3	INT	T.J. Watt	24	LAR 7	Touchdown			NONE			
10/29	Jacksonville	3	KO	Godwin Igwebuike	36	PIT 35	Fumble	1 2 0	Punt Punt INT	Jamal Agnew Jamal Agnew Antonio Johnson	12 13 23	JAX 32 JAX 37	Field Goal Interception
11/02	Tennessee	2	Punt	Calvin Austin III	12	PIT 17	Punt			NONE			
11/12	Green Bay	2 3 4 0	Punt K0 INT INT	Calvin Austin III Anthony McFarland Jr. Keanu Neal Damontae Kazee	14 37 32 30	PIT 46 PIT 35 PIT 24	Field Goal Punt Punt	1 2 3	K0 Punt K0	Keisean Nixon Keisean Nixon Keisean Nixon	36 12 49	GB 35 GB 46 GB 35	Touchdown Punt Punt
11/19	at Cleveland	2 4 4	Punt Punt Punt	Calvin Austin III Calvin Austin III Calvin Austin III	15 15 21	PIT 33 PIT 28 PIT 30	Punt Field Goal Punt	3 4	Punt Punt	James Proche James Proche	21 12	PIT 48 CLE 35	Interception Field Goal
11/26	at Cincinnati			NONE				1 2	FUM KO	DJ Turner II Trayveon Williams	28 46	CIN 39 CIN 35	Punt Punt
12/03	Arizona	1	Punt	Calvin Austin III	11	PIT 37	Punt	1	Punt	Greg Dortch	10	ARI 35	Field Goal
12/07	New England	3	INT	Mykal Walker	30	NE 16	Downs	2	INT	Jabrill Peppers	32	PIT 11	Touchdown
12/16	at Indianapolis	-		-	-	-	-	-		-	-		
12/23	Cincinnati			-	-	-	-	-		-			
12/31	at Seattle			-	-	-	-	-		-			
01/07	at Baltimore			-	-	-	-	-		-			
TOTALS	3	18 - 4	121 (23	.4), 2 TDS				23 - !	513 (22	3), 0 TDS			

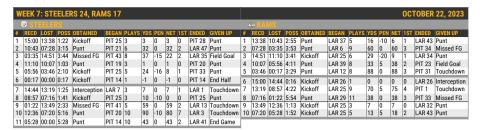
W	EEK 1	: STE	ELER	S 7, 49E	RS 30																	SEF	TE	MBER	10, 2023
	⇒ 🚻												•	э <mark>491</mark>											
#	RECD	LOST	POSS	OBTAINED	BEGAN	PLAYS	YDS	PEN	NET	1ST	ENDED	GIVEN UP	#	RECD	LOST	POSS	OBTAINED	BEGAN	PLAYS	YDS	PEN	NET	1ST	ENDED	GIVEN UP
1	15:00	13:15	1:45	Kickoff	PIT 25	3	-5	0	-5	0	PIT 20	Punt	1	13:15	09:29	3:46	Punt	SF 46	7	54	0	54	3	PIT 8	Touchdown
2	09:29	08:00	1:29	Kickoff	PIT 27	3	5	0	5	0	PIT 32	Interception	2	08:00	04:38	3:22	Interception				-5	25	1	PIT 23	Field Goal
3	04:38	03:05	1:33	Kickoff	PIT 32	3	2	-5	-3	0	PIT 29	Punt	3	03:05	13:30	4:35	Punt	SF 32	9	73	-5	68	5	PIT 19	Touchdown
4	13:30	12:17	1:13	Kickoff	PIT 25	3	-5	-5	-10	0	PIT 15	Punt	4	12:17	08:22	3:55	Punt		7	27	10	37	2	PIT 13	Field Goal
5	08:22	06:53	1:29	Kickoff	PIT 36	3	4	0	4	0	PIT 40	Punt	5	06:53	01:35	5:18	Punt	SF 24	11	39	-5	34	3	PIT 42	Punt
6	01:35	00:10	1:25	Punt	PIT 5	12	76	19	95	6	SF 3	Touchdown	6	00:10	00:00	0:10	Kickoff	SF 25	1	-1	0	-1	0	SF 25	End Half
7	14:02	12:00	2:02	Kickoff	PIT 25	4	30	0	30	1	SF 45	Punt	7	15:00	14:02	0:58	Kickoff	SF 25	2	75	0	75	2	SF 35	Touchdown
8	06:54	05:42	1:12	Punt	PIT 6	3	6	0	6	0	PIT 12	Punt	8	12:00	06:54	5:06	Punt	SF 17	7	28	-5	23	2	SF 40	Punt
9	05:35	02:02	3:33	Fumble	SF 39	8	20	11	31	2	SF 8	Downs	9	05:42	05:35	0:07	Punt	PIT 38	1	-8	0	-8	0	PIT 38	Fumble
10	12:44	10:08	2:36	Punt	PIT 4	7	48	0	48	3	SF 48	Interception	10	02:02	12:44			SF 8		47	0	47	2	PIT 45	Punt
11	05:30	01:10	4:20	Kickoff	PIT 25	12	58	-15	43	3	SF 25	Downs	11	10:08	05:30	4:38	Interception	SF 49	9	29	0	29	2	PIT 22	Field Goal
Т													12	01:10	00:00	1:10	Downs	SF 32	2	-2	0	-2	0	SF 31	End Game

W	EEK 2	: STE	ELER	S 26, BR	OWNS	22																SE	PTE	MBER	18, 2023
	∌ 🚻												9	B BR											
#	RECD	LOST	POSS	OBTAINED	BEGAN	PLAYS	YDS	PEN	NET	1ST	ENDED	GIVEN UP	#	RECD	LOST	POSS	OBTAINED	BEGAN	PLAYS	YDS	PEN	NET	1ST	ENDED	GIVEN UP
1	08:46	08:07	0:39	Kickoff	PIT 9	3	7	0	7	0	PIT 16	Interception	1	15:00	14:51	0:09	Kickoff	CLE 25	1	0	0	0	0	CLE 25	Interception
2	06:38	04:14	2:24	Missed FG	PIT 33	3	12	-5	7	0	PIT 40	Punt	2	14:51	08:46	6:05	Kickoff	CLE 25	11	60	-10	50	3	PIT 25	Field Goal
3	00:22	00:08	0:14	Fumble	PIT 42	1	0	-5	-5	0	PIT 37	Fumble	3	08:07	06:38	1:29	Interception	PIT 19	4	-6	0	-6	0	PIT 25	Missed FG
4	14:02	11:15	2:47	Kickoff	PIT 25	6	35	0	35	1	CLE 40	Punt	4	04:14	00:22	3:52	Punt	CLE 5	8	53	0	53	2	PIT 43	Fumble
5	10:31	09:11	1:20	Punt	CLE 39	4	5	0	5	0	CLE 34	Field Goal	5	00:08	14:02	1:06		PIT 23		23	0	23	2	PIT 3	Touchdown
6	07:41	06:05	1:36	Punt	PIT 18	4	82	0	82	2	PIT 29	Touchdown	6	11:15	10:31	0:44	Punt	CLE 9	3	-2	0	-2	0	CLE 7	Punt
7	05:08	02:46	2:22	Punt	PIT 47	6	12	0	12	1	CLE 41	Punt	7	09:11	07:41	1:30	Kickoff	CLE 25	3	3	0	3	0	CLE 28	Punt
8	00:22	00:00	0:22	Kickoff	PIT 25	1	-1	0	-1	0	PIT 25	End Half	8	06:05	05:08	0:57	Kickoff	CLE 25	3	-1	0	-1	0	CLE 24	Punt
9		11:47			PIT 25		44	0		2		Field Goal	_	02:46	_			CLE 25	7	33	5	38	2	PIT 37	Field Goal
10	10:01	07:30	2:31	Kickoff	PIT 25	5	27	0	27	1	CLE 48	Punt	10	11:47	10:01	1:46	Kickoff	CLE 25	4	75	0	75	2	PIT 1	Touchdown
11	03:59	01:11	2:48	Punt	PIT 20	5	39	0	39	2	CLE 41	Punt	11	07:30	03:59	3:31	Punt	CLE 20	8	43	-15	28	2	CLE 48	Punt
12	10:35	09:01	1:34	Fumble	PIT 44	3	-11	0	-11	0	PIT 33	Punt	12	01:11	10:35	5:36		CLE 1		78	-25	53	3	CLE 41	Fumble
	04:37			Punt	PIT 25	3	6	0	6	0	PIT 31			09:01				CLE 6		10	0	10	1		Fumble
14	01:00	00:00	1:00	Downs		2	-2	0	-2	0	PIT 49	End Game	14	06:58	04:37	2:21	Kickoff	CLE 25	5	8	0	8	1	CLE 33	Punt
_													15	02:55	01:00	1:55	Punt	CLE 25	7	31	-5	26	2	PIT 49	Downs

W	EEK 3	: STE	ELEF	RS 23, RAII	DERS 1	18																SE	PTE	MBER	24, 2023
-	∌ 511	EELER											Ų	9 <u> </u>	DERS										
#	RECD	LOST	POSS	OBTAINED	BEGAN	PLAYS	YDS	PEN	NET	1ST	ENDED	GIVEN UP	#	RECD	LOST	POSS	OBTAINED	BEGAN	PLAYS	YDS	PEN	NET	1ST	ENDED	GIVEN UP
1	15:00	12:56	2:04	Kickoff	PIT 25	3	9	0	9	0	PIT 34	Punt	1	12:56	11:27	1:29	Punt	LV 12	3	7	0	7	0	LV 19	Punt
2	11:27	10:27	1:00	Punt	PIT 23	3	4	0	4	0	PIT 27		2	10:27	07:04	3:23	Punt	LV 26	7	79	-5	74	3	PIT 32	Touchdown
3	07:04	06:12	0:52	Kickoff	PIT 25	3	75	0	75	1	PIT 28	Touchdown	3	06:12	04:29	1:43	Kickoff	LV 25		5	0	5	0	LV 30	Punt
4	04:29	00:49	3:40	Punt	PIT 25	6	14	0	14	1	PIT 39	Punt	4	00:49	12:24	3:25	Punt	LV 14	8	43	0	43	2	PIT 43	Interception
5	12:24	08:33	3:51	Interception	PIT 31	8	29	15	44	3	LV 25	Field Goal	5	08:33	07:04	1:29	Kickoff	LV 25	3	12	-5	7	0	LV 32	Punt
6	07:04	01:56	5:08	Punt	PIT 23	11	43	11	54	4	LV 23	Field Goal	6	01:56	00:38	1:18	Kickoff	LV 25	5	15	0	15	1	LV 40	Punt
7	00:38	00:00	0:38	Punt	PIT 20	1	6	0	6	0	PIT 20	End Half	7	15:00	13:57	1:03	Kickoff	LV 25	3	7	0	7	0	LV 32	Punt
8	13:57	09:28	4:29	Punt	PIT 9	9	52	0	52	2	LV 39	Field Goal	8	09:28	07:15	2:13	Kickoff	LV 25	5	27	0	27	1	PIT 48	Interception
9	07:15	03:56	3:19	Interception	PIT 19	6	81	0	81	5	LV 13	Touchdown	9	03:56	13:13	5:43	Kickoff	LV 25	10	68	-15	53	3	PIT 22	Downs
10	13:13	11:32	1:41	Downs	PIT 22	3	8	0	8	0	PIT 30	Punt	10	11:32	05:41	5:51	Punt	LV 20	11	66	14	80	7	PIT 1	Touchdown
11	05:41	04:35	1:06	Kickoff	PIT 25	3	2	0	2	0	PIT 27	Punt	11	04:35	02:22	2:13	Punt	LV 48	9	33	11	44	2	PIT 8	Field Goal
12	02:22	00:12	2:10	Kickoff	PIT 25	6	11	0	11	1	PIT 36	Punt	12	00:12	00:05	0:07	Punt	LV 15	1	0	0	0	0	LV 15	Interception
13	00:05	00:00	0:05	Interception	LV 31	1	-1	0	-1	0	LV 31	End Game													

W	EEK 4	: STE	ELEF	S 6, TE	KANS 3	0																	00	TOBE	R 1, 2023
	∂ 571												•	V TE											
#	RECD	LOST	POSS	OBTAINED	BEGAN	PLAYS	YDS	PEN	NET	1ST	ENDED	GIVEN UP	#	RECD	LOST	POSS	OBTAINED	BEGAN	PLAYS	YDS	PEN	NET	1ST	ENDED	GIVEN UP
1	08:55	04:46	4:09	Kickoff	PIT 19	8	13	0	13	2	PIT 32	Interception	1	15:00	08:55	6:05	Kickoff	HOU 31	12	70	-1	69	6	PIT 2	Touchdowr
2	01:20	14:52	1:28	Kickoff	PIT 25	3	2	0	2	0	PIT 27	Punt	2	04:46	01:20	3:26	Interception	PIT 45	9	27	0	27	2	PIT 18	Field Goal
3	12:09	10:37	1:32	Kickoff	PIT 21	3	2	0	2	0	PIT 23	Punt	3	14:52	12:09	2:43	Punt	HOU 32	7	48	0	48	2	PIT 20	Field Goal
4	07:05	04:26	2:39	Downs	PIT 28	5	21	0	21	1	PIT 49	Punt	4	10:37	07:05	3:32	Punt	HOU 33	6	39	0	39	2	PIT 28	Downs
5	01:57	00:41	1:16	Punt	PIT 15	5	15	10	25	1	PIT 40	Punt	5	04:26	01:57	2:29	Punt	HOU 20	5	30	-5	25	1	HOU 45	Punt
6	15:00	09:31	5:29	Kickoff	PIT 25	10	58	0	58	3	H0U 17	Field Goal	6	00:41	00:00	0:41	Punt	HOU 22	5	57	0	57	2	PIT 21	Field Goal
7	08:40	05:47	2:53	Punt	HOU 46	7	41	0	41	1	HOU 5	Field Goal	7	09:31	08:40	0:51	Kickoff	HOU 25	3	4	-14	-10	0	H0U 15	Punt
8	04:43	01:10	3:33	Punt	PIT 24	7	34	0	34	2	HOU 33	Downs	8	05:47	04:43	1:04	Kickoff	HOU 25	4	17	0	17	1	HOU 42	Punt
9	10:50	10:03	0:47	Kickoff	PIT 28	3	8	0	8	0	PIT 36	Punt	9	01:10	10:50	5:20	Downs	HOU 42	10	68	-10	58	4	PIT 6	Touchdowr
10	03:39	00:00	3:39	Kickoff	PIT 25	7	31	0	31	2	HOU 48	End Game	10	10:03	03:39	6:24	Punt	HOU 14	11	91	-5	86	4	HOU 48	Touchdown

W	EEK 5	K 5: STEELERS 17, RAVENS 10																					0	СТОВЕ	R 8, 2023
	⊕ 👣	EELEI											-	e. RA											
#	RECD	LOST	POSS	OBTAINED	BEGAN	PLAYS	YDS	PEN	NET	1ST	ENDED	GIVEN UP		RECD	LOST	POSS	OBTAINED	BEGAN	PLAYS	YDS	PEN	NET	1ST	ENDED	GIVEN UP
1	12:36	09:12	3:24	Punt	PIT 4	6	16	0	16	1	PIT 20	Punt	1	15:00	12:36	2:24	Kickoff	BAL 25	6	34	0	34	1	PIT 41	Punt
2	06:15	04:45	1:30	Kickoff	PIT 25	3	4	0	4	0	PIT 29	Punt	2	09:12	06:15	2:57	Punt	BAL 41	7	59	0	59	4	PIT 14	Touchdown
3	12:23	08:09	4:14	Kickoff	PIT 10	10	43	0	43	3	BAL 47	Punt	3	04:45	12:23	7:22	Punt	BAL 32	15	64	0	64	5	PIT 4	Field Goal
4	05:31	03:16	2:15	Fumble	PIT 49	7	26	0	26	2	BAL 25	Field Goal	4	08:09	05:31	2:38	Punt	BAL 8	5	35	0	35	2	BAL 33	Fumble
5	00:13	00:00	0:13	Downs	PIT 23	1	-1	0	-1	0	PIT 23	End Half	5	03:16	00:13	3:03	Kickoff	BAL 25	11	52	0	52	3	PIT 23	Downs
6	15:00	13:05	1:55	Kickoff	PIT 25	3	9	0	9	0	PIT 34	Punt	6	13:05	10:07	2:58	Punt	BAL 23	5	28	0	28	1	PIT 49	Punt
7	10:07	05:48	4:19	Punt	PIT 13	8	27	0	27	2	PIT 40	Punt	7	05:48	03:14	2:34	Punt	BAL 18	4	31	5	36	2	PIT 46	Punt
8	03:14	13:37	4:37	Punt	PIT 15	8	43	0	43	3	BAL 42	Punt	8	13:37	11:12	2:25	Punt	BAL 20	3	4	-10	-6	0	BAL 14	Safety
9	11:12	07:10	4:02	Kickoff	PIT 44	9	49	0	49	3	BAL 7	Field Goal	9	07:10	05:33	1:37	Kickoff	BAL 25	3	8	0	8	0	BAL 33	Punt
10	04:06	01:17	2:49	Interception	PIT 20	8	80	0	80	3	BAL 41	Touchdown						PIT 7	3	2	0	2	0		Interception
11	01:02	00:49	0:13	Fumble	BAL 18	4	-6	0	-6	0	BAL 24	Field Goal	11	01:17	01:02	0:15	Kickoff	BAL 25	2	11	0	11	1	BAL 44	Fumble
12	00:15	00:00	0:15	Downs	BAL 37	1	-1	0	-1	0	BAL 37	End Game	12	00:49	00:15	0:34	Kickoff	BAL 25	4	7	-10	-3	0	BAL 28	Downs

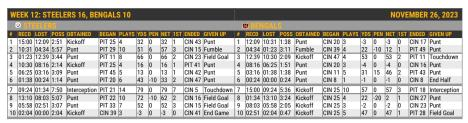


V	EEK:	3: STI	ELE	RS 10, JAG	UARS	20																	0C1	OBER	29, 2023
	⊕ 👣												3	⊚ J _4(
#	RECD	LOST	POSS	OBTAINED	BEGAN	PLAYS	YDS	PEN	NET	1ST	ENDED	GIVEN UP	#	RECD	LOST	POSS	OBTAINED	BEGAN	PLAYS	YDS	PEN	NET	1ST	ENDED	GIVEN UP
1	15:00	14:03	0:57	Kickoff	PIT 25	3	-5	0	-5	0	PIT 20	Punt	1	14:03	10:47	3:16	Punt	JAX 47	6	19	2	21	1	PIT 32	Field Goal
2	10:47	09:23	1:24	Kickoff	PIT 25	3	4	0	4	0	PIT 29	Punt	2	09:23	05:54	3:29	Punt	JAX 32	7	36	0	36	1	PIT 32	Field Goal
3	05:54	04:27	1:27	Kickoff	PIT 25	3	8	0	8	0	PIT 33	Punt	3	04:27	00:23	4:04	Punt	JAX 20	7	38	15	53	3	PIT 18	Fumble
4	00:23	13:35	1:48	Fumble	PIT 29	3	2	0	2	0	PIT 31	Punt	4	13:35	10:15	3:20	Punt	JAX 37	6	57	0	57	3	PIT 6	Interception
5	10:15	03:59	6:16	Interception	PIT 2	12	61	32	93	5	JAX 5	Field Goal	5	03:59	01:04	2:55	Kickoff	JAX 37	9	38	5	43	3	PIT 20	Field Goal
6	01:04	00:00	1:04	Kickoff	PIT 32	6	30	-5	25	2	JAX 43	Missed FG	6	15:00	10:22	4:38	Kickoff	JAX 25	9	39	0	39	3	PIT 35	Fumble
7	10:22	08:57	1:25	Fumble	PIT 36	3	-9	0	-9	0	PIT 27	Punt	7	08:57	07:33	1:24	Punt	JAX 30	3	5	0	5	0	JAX 35	Punt
8	07:33	05:18	2:15	Punt	PIT 11	5	16	0	16	1	PIT 27	Punt	8	05:18	05:05	0:13	Punt	JAX 44	2	56	0	56	1	JAX 44	Touchdown
9	05:05	00:53	4:12	Kickoff	PIT 25	8	75	0	75	4	JAX 22	Touchdown	9	00:53	10:14	5:39	Kickoff	JAX 27	10	38	-5	33	3	PIT 40	Punt
10	10:14	09:20	0:54	Punt	PIT 20	2	2	5	7	0	PIT 27	Interception	10	09:20	04:35	4:45	Interception	JAX 41	7	55	-15	40	2	PIT 19	Field Goal
11	04:35	02:25	2:10	Kickoff	PIT 25	9	15	0	15	2	PIT 40	Downs	11	02:25	01:52	0:33	Downs	PIT 40	3	-4	5	1	0	PIT 39	Punt
12	01:52	00:00	1:52	Punt	PIT 2	9	62	-5	57	3	JAX 41	Interception	П		_										

١	WEEK	9: ST	EELE	RS 20, TIT	ANS 1	16																	ИО	/EMBE	R 2, 2023
н														₩											
#	RECD	LOST	POSS	OBTAINED	BEGAN	PLAYS	YDS	PEN	NET	1ST	ENDED	GIVEN UP	#	RECD	LOST	POSS	OBTAINED	BEGAN	PLAYS	YDS	PEN	NET	1ST	ENDED	GIVEN UP
1	15:00	10:11	4:49	Kickoff	PIT 22	10	83	-5	78	5	TEN 10	Touchdown	1	10:11	02:48	7:23	Kickoff	TEN 10	14	32	40	72	5	PIT 18	Field Goal
2	02:48	01:53	0:55	Kickoff	PIT 25	3	2	0	2	0	PIT 27	Punt	2	01:53	13:59	2:54	Punt	TEN 18	4	36	-18	18	1	TEN 36	Punt
3	13:59	13:01	0:58	Punt	PIT 17	3	2	0	2	0	PIT 19	Punt	3	13:01	06:35	6:26	Punt	TEN 27	11	73	0	73	5	PIT 2	Touchdown
4	1 06:35	01:16	5:19	Kickoff	PIT 24	10	55	10	65	5	TEN 11	Field Goal	4	01:16	00:00	1:16	Kickoff	TEN 25	8	57	0	57	3	PIT 18	Field Goal
5	13:58	05:41	8:17	Punt	PIT 13	15	70	5	75	5	TEN 12	Field Goal	5	15:00	13:58	1:02	Kickoff	TEN 25	3	2	0	2	0	TEN 27	Punt
6	00:19	12:25	2:54	Kickoff	PIT 25	6	19	0	19	1	PIT 44	Punt	6	05:41	00:19	5:22	Kickoff	TEN 25	9	40	5	45	3	PIT 30	Field Goal
7	7 09:13	04:02	5:11	Punt	PIT 8	11	94	-2	92	6	TEN 3	Touchdown	7	12:25	09:13	3:12	Punt	TEN 8	6	33	0	33	2	TEN 41	Punt
8	02:06	01:44	0:22	Downs	PIT 47	3	2	0	2	0	PIT 49	Punt	8	04:02	02:06	1:56	Kickoff	TEN 48	4	6	0	6	0	PIT 46	Downs
9	00:06	00:00	0:06	Interception	PIT 20	1	-1	0	-1	0	PIT 20	End Game	9	01:44	00:06	1:38	Punt	TEN 15	12	61	5	66	4	PIT 19	Interception

W	EEK :	10: ST	EELE	RS 23, PA	CKER	S 19																N	OVE	MBER	12, 2023
	∌ 5 †													s P./.											
#	RECD	LOST	POSS	OBTAINED	BEGAN	PLAYS	YDS	PEN	NET	1ST	ENDED	GIVEN UP	#	RECD	LOST	POSS	OBTAINED	BEGAN	PLAYS	YDS	PEN	NET	1ST	ENDED	GIVEN UP
1	15:00	10:01	4:59	Kickoff	PIT 25	9	58	17	75	6	GB 4	Touchdown	1	10:01	04:42	5:19	Kickoff	GB 31	10	69	0	69	4	PIT 8	Touchdown
2	04:42	14:12	5:30	Kickoff	PIT 40	11	55	5	60	5	GB 16	Touchdown	2	14:12	13:06	1:06	Kickoff	GB 23	3	2	0	2	0	GB 25	Punt
3	13:06	08:08	4:58	Punt	PIT 46	8	25	5	30	2	GB 24	Field Goal	3	08:08	04:14	3:54	Kickoff	GB 13	7	80	7	87	4	PIT 35	Touchdown
4	04:14	03:12	1:02	Kickoff	PIT 15	3	1	0	1	0	PIT 16	Punt	4	03:12	02:35	0:37	Punt	GB 46	3	6	0	6	0	PIT 48	Punt
5	02:35	01:20	1:15	Punt	PIT 9	5	37	0	37	2	PIT 46	Punt	5	01:20	00:00	1:20	Punt	GB 15	2	4	0	4	0	GB 10	End Half
6	09:08	07:10	1:58	Kickoff	PIT 22	3	10	-10	0	0	PIT 22	Punt	6	15:00	09:08	5:52	Kickoff	PIT 44	11	31	0	31	2	PIT 13	Field Goal
7	03:04	01:05	1:59	Kickoff	PIT 34	5	35	0	35	1	GB 31	Field Goal	7	07:10	03:04	4:06	Punt	GB 22	9	68	0	68	2	PIT 10	Field Goal
8	14:06	11:45	2:21	Punt	PIT 25	5	27	0	27	1	GB 48	Punt	8	01:05	14:06	1:59	Kickoff	GB 34	3	-1	-5	-6	0	GB 28	Punt
9	09:24	05:14	4:10	Punt	PIT 34	8	49	0	49	3	GB 17	Field Goal	9	11:45	09:24	2:21	Punt	GB 9	6	13	0	13	1	GB 22	Punt
10	03:20	00:59	2:21	Interception	PIT 24	6	27	-10	17	1	PIT 41	Punt	10	05:14	03:20	1:54	Kickoff	GB 25	6	61	0	61	2	PIT 14	Interception
													11	00:59	00:00	0:59	Punt	GB 19	7	65	0	65	2	PIT 16	Interception

W	EEK 1	1: ST	EELE	ERS 10, BR	OWN	S 13																N	OVI	EMBER	19, 2023
-	9 5⊺!													e. BRI											
#	RECD	LOST	POSS	OBTAINED	BEGA	PLAYS	YDS	PEN	NET	1ST	ENDED	GIVEN UP		RECD	LOST	POSS	OBTAINED	BEGAN	PLAYS	YDS	PEN	NET	1ST	ENDED	GIVEN UP
1	10:28	08:24	2:04	Punt	PIT 9	3	-2	0	-2	0	PIT 7	Punt	1	15:00	10:28	4:32	Kickoff	CLE 25	8	31	0	31	2	PIT 44	Punt
2	04:35	01:16	3:19	Kickoff	PIT 2	5 5	18	0	18	1	PIT 43	Punt	2	08:24	04:35	3:49	Punt		7	44	6	50	4	PIT 1	Touchdown
3	14:52	11:09	3:43	Punt	PIT 1	8	42	-5	37	2	CLE 47	Punt	3	01:16	14:52	1:24	Punt	CLE 10	3	9	0	9	0	CLE 19	Punt
4	08:49	05:29	3:20	Punt	PIT 3	3 5	7	0	7	1	PIT 40	Punt	4	11:09	08:49	2:20	Punt	CLE 11	3	7	0	7	0	CLE 18	Punt
5	00:05	00:00	0:05	Kickoff	PIT 2	5 1	-1	0	-1	0	PIT 25	End Half	5	05:29	00:05	5:24	Punt	CLE 17	17	72	5	77	7	PIT 6	Field Goal
6	15:00	14:10	0:50	Kickoff	PIT 2	5 2	75	0	75	1	PIT 26	Touchdown	6	14:10	09:42	4:28	Kickoff	CLE 25	9	25	0	25	2		Punt
7	09:42	07:52	1:50	Punt	PIT 13	3	7	0	7	0	PIT 20	Punt	7	07:52	06:54	0:58	Punt	CLE 36	3	5	0	5	0	CLE 41	Punt
8	06:54	04:06	2:48	Punt	PIT 2	7	17	-10	7	1	PIT 27	Punt	8	04:06	01:30	2:36	Punt	PIT 48	6	-3	15	12	1	PIT 36	Interception
9	01:30	00:50	0:40	Interception	PIT 2	3	2	0	2	0	PIT 25	Punt	9	00:50	14:50	1:00	Punt	PIT 45	3	-4	0	-4	0	PIT 49	Punt
10	14:50	07:40	7:10	Punt	PIT 2	3 13	62	0	62	4	CLE 10	Field Goal	10	07:40	05:47	1:53	Kickoff	CLE 25	3	12	-10	2	0	CLE 27	Punt
11	05:47	03:29	2:18	Punt	PIT 4	3 4	9	0	9	1	CLE 43	Punt	11	03:29	01:42	1:47	Punt	CLE 14	5	18	0	18	1	CLE 32	Punt
12	01:42	01:18	0:24	Punt	PIT 3	3	0	0	0	0	PIT 30	Punt	12	01:18	00:02	1:16	Punt	CLE 35	8	43	5	48	3	PIT 17	Field Goal
13	00:02	00:00	0:02	Kickoff	PIT 2	5 1	13	0	13	1	PIT 25	End Game	г												



Ī	WE	EK 1	3: ST	EELE	RS 10, C	ARDIN	IALS 2	24																DEC	EMBE	R 3, 2023
ı	4													١,	CAI											
ı	ŧ	RECD	LOST	POSS	OBTAINED	BEGAN	PLAYS	YDS	PEN	NET	1ST	ENDED	GIVEN UP		RECD	LOST	POSS	OBTAINED	BEGAN	PLAYS	YDS	PEN	NET	1ST	ENDED	GIVEN UP
1	1	15:00	12:01	2:59	Kickoff	PIT 24	7	65	0	65	2	ARI 11	Field Goal	1	12:01	11:07	0:54	Kickoff	ARI 29	3	0	0	0	0	ARI 29	Punt
1	2	11:07	09:16	1:51	Punt	PIT 29	3	2	0	2	0	PIT 31	Punt	2	09:16	05:44	3:32	Punt	ARI 35	7	22	10	32	2	PIT 33	Field Goal
1	3	05:44	02:37	3:07	Kickoff	PIT 25	5	17	0	17	1	PIT 42	Punt	3	02:37	01:07	1:30	Punt	ARI 16	3	-1	0	-1	0	ARI 15	Punt
-	4	01:07	14:48	1:19	Punt	PIT 37	3	4	0	4	0	PIT 41	Punt	4	14:48	12:44	2:04	Punt	ARI 34	4	5	5	10	1	ARI 44	Punt
1	5	12:44	04:51	7:53	Punt	PIT 20	12	68	11	79	5	ARI 1	Downs	5	04:51	00:15	4:36	Downs	ARI 1	15	109	-10	99	5	PIT 5	Touchdown
Ī	5 1	00:15	00:00	0:15	Kickoff	PIT 25	1	-1	0	-1	0	PIT 25	End Half	6	15:00	14:04	0:56	Kickoff	ARI 25	3	6	0	6	0	ARI 31	Punt
Г	7	14:04	10:29	3:35	Punt	PIT 7	7	22	-5	17	2	PIT 30	Fumble	7	10:29	07:18	3:11	Fumble	PIT 21	7	14	7	21	3	PIT 1	Touchdown
1	8	07:18	03:20	3:58	Kickoff	PIT 25	9	53	-5	48	3	ARI 27	Missed FG	8	03:20	12:19	6:01	Missed FG	ARI 35	9	43	-15	28	2	PIT 37	Punt
1	9	12:19	10:36	1:43	Punt	PIT 4	3	5	0	5	0	PIT 9	Punt	9	10:36	08:28	2:08	Punt	PIT 33	4	33	0	33	2	PIT 9	Touchdown
Ŀ	10	08:28	04:25	4:03	Kickoff	PIT 25	10	70	5	75	5	ARI 2	Touchdown	10	04:25	00:00	4:25	Kickoff	ARI 25	9	47	5	52	3	PIT 22	End Game

W	EEK 1	4: ST	EELE	ERS 18, PA	TRIOT	S 21																[DECI	EMBE	R 7, 2023
e	9 5∏													∞ <u>P</u> Λ'	[RIO]										
ŧ	RECD	LOST	POSS	OBTAINED	BEGAN	PLAYS	YDS	PEN	NET	1ST	ENDED	GIVEN UP	#	RECD	LOST	POSS	OBTAINED	BEGAN	PLAYS	YDS	PEN	NET	1ST	ENDED	GIVEN UP
1	11:12	06:39	4:33	Kickoff	PIT 31	7	20	11	31	2	NE 38	Field Goal	1	15:00	11:12	3:48	Kickoff	NE 25	8	75	0	75	4	PIT 11	Touchdown
2	04:49	03:49	1:00	Punt	PIT 21	3	4	0	4	0	PIT 25	Punt	2	06:39	04:49	1:50	Kickoff	NE 25	3	12	-10	2	0	NE 27	Punt
3	02:05	14:47	2:18	Punt	PIT 15	5	12	0	12	1	PIT 27	Interception	3	03:49	02:05	1:44	Punt	NE 27	5	28	0	28	2	PIT 45	Punt
1	14:14	12:45	1:29	Kickoff	PIT 25	3	2	0	2	0	PIT 27	Punt	4	14:47	14:14	0:33	Interception	PIT 11	2	11	0	11	1	PIT 8	Touchdow
i	11:13	09:48	1:25	Punt	PIT 20	3	5	0	5	0	PIT 25	Punt	5	12:45	11:13	1:32	Punt	NE 28	3	6	0	6	0	NE 34	Punt
5	07:38	02:50	4:48	Kickoff	PIT 25	8	70	5	75	5	NE 25	Touchdown	6	09:48	07:38	2:10	Punt	NE 41	4	59	0	59	2	PIT 24	Touchdown
7	00:19	00:00	0:19	Punt	PIT 9	1	-1	0	-1	0	PIT 9	End Half	7	02:50	00:19	2:31	Kickoff	NE 11	8	28	0	28	2	NE 39	Punt
3	15:00	07:51	7:09	Kickoff	PIT 17	11	32	0	32	3	PIT 49	Punt	8	07:51	05:12	2:39	Punt	NE 20	4	21	-10	11	1	NE 31	Punt
)	05:12	03:07	2:05	Punt	PIT 26	3	7	0	7	0	PIT 33	Punt	9	03:07	00:58	2:09	Punt	NE 31	4	12	0	12	1	NE 43	Interceptio
10	00:58	14:54	1:04	Interception	NE 16	4	9	0	9	0	NE 8	Downs	10	14:54	13:23	1:31	Downs	NE 7	3	8	0	8	0	NE 15	Punt
11	13:23	11:44	1:39	Punt	NE 26	4	19	7	26	3	NE 1	Touchdown	11	11:44	08:24	3:20	Kickoff	NE 25	5	20	0	20	1	NE 45	Punt
2	08:24	04:58	3:26	Punt	PIT 20	7	18	-5	13	1	PIT 33	Punt	12	04:58	02:44	2:14	Punt	NE 14	3	9	0	9	0	NE 23	Punt
3	02:44	01:55	0:49	Punt	PIT 27	6	22	0	22	1	PIT 49	Downs	13	01:55	00:15	1:40	Downs	PIT 48	3	14	-5	9	0	PIT 39	Punt
4	00:15	00:00	0:15	Punt	PIT 13	2	45	0	45	2	PIT 37	End Game	П									_			

DRIVE CHARTS

					STEE	LERS							OPPO	NENT			
			FIRS	T HALF			SECO	ND HALF			FIRS	T HALF			SECO	ND HALF	
DATE	OPPONENT	PLAYS	YDS	TIME	RESULT	PLAYS	YDS	TIME	RESULT	PLAYS	YDS	TIME	RESULT	PLAYS	YDS	TIME	RESULT
09/10	49ers	3	-5	1:45	Punt	4	30	2:02	Punt	7	54	3:46	TD	2	75	0:58	TD
09/18	Browns	3	7	0:39	INT	9	44	3:13	FG	1	0	0:09	INT	4	75	1:46	TD
09/24	at Raiders	3	9	2:04	Punt	9	52	4:29	FG	3	7	1:29	Punt	3	7	1:03	Punt
10/01	at Texans	8	13	4:09	INT	10	58	5:29	FG	12	69	6:05	TD	3	-10	0:51	Punt
10/08	Ravens	6	16	3:24	Punt	3	9	1:55	Punt	6	34	2:24	Punt	5	28	2:58	Punt
10/22	at Rams	3	3	1:22	Punt	3	7	1:25	TD	5	6	2:55	Punt	1	0	0:16	INT
10/29	Jaguars	3	-5	0:57	Punt	3	-9	1:25	Punt	6	21	3:16	FG	9	39	4:38	FUM
11/02	Titans	10	78	4:49	TD	15	75	8:17	FG	14	72	7:23	FG	3	2	1:02	Punt
11/12	Packers	9	75	4:59	TD	3	0	1:58	Punt	10	69	5:19	TD	11	31	5:52	FG
11/19	at Browns	3	-2	2:04	Punt	2	75	0:50	TD	8	31	4:32	Punt	9	25	4:28	Punt
11/26	at Bengals	4	32	2:51	Punt	14	79	7:50	TD	3	-3	1:38	Punt	10	57	5:36	INT
12/03	Cardinals	7	65	2:59	FG	7	17	3:35	FUM	3	0	0:54	Punt	3	6	0:56	Punt
12/07	Patriots	7	31	4:33	FG	11	32	7:09	Punt	8	75	3:48	TD	4	11	2:39	Punt

STEEL	ERS																					
		STARTING																				
	OPPONENT	QB	Poss	TD	PAT	2-PT	M-2PT		FGA	MFG	BK-FG	PUNT	INT	FUM	SAF	DWNS	HF	GM	PTS			PTS/POSS
9/10	San Francisco	Pickett	11	1	1	0	0	0	0	0	0	6	2	0	0	2	0	0	7	9.1	9.1	0.64
9/18	Cleveland	Pickett	14	1	2	1	0	2	2	0	0	7	1	1	0	0	1	1	12	7.1	21.4	0.86
9/24	at Las Vegas	Pickett	13	2	2	0	0	3	3	0	0	6	0	0	0	0	1	1	23	15.4	38.5	1.77
10/1	at Houston	Pickett	10	0	0	0	0	2	2	0	0	5	1	0	0	1	0	1	6	0.0	20.0	0.60
10/8	Baltimore	Pickett	12	1	0	1	0	3	3	0	0	6	0	1	1	0	1	1	15	8.3	33.3	1.25
10/22	at L.A. Rams	Pickett	11	3	3	0	0	1	1	0	0	5	0	0	0	0	1	1	24	27.3	36.4	2.18
10/29	Jacksonville	Pickett	12	1	1	0	0	1	2	1	0	6	2	0	0	1	0	0	10	8.3	16.7	0.83
11/2	Tennessee	Pickett	9	2	2	0	0	2	2	0	0	4	0	0	0	0	0	1	20	22.2	44.4	2.22
11/12	Green Bay	Pickett	10	2	2	0	0	3	3	0	0	5	0	0	0	0	0	0	23	20.0	50.0	2.30
11/19	at Cleveland	Pickett	13	1	1	0	0	1	1	0	0	9	0	0	0	0	1	1	10	7.7	15.4	0.77
11/26	at Cincinnati	Pickett	10	1	1	0	0	3	3	0	0	4	0	1	0	0	0	1	16	10.0	40.0	1.60
12/3	Arizona	Pickett	10	1	1	0	0	1	2	1	0	4	0	1	0	1	1	0	10	10.0	20.0	1.00
12/7	New England	Trubisky	14	2	2	1	1	1	1	0	0	6	1	0	0	2	1	1	18	14.3	21.4	1.29
12/16	at Indianapolis												-								-	
12/23	Cincinnati												-		-		-		-		-	
12/31	at Seattle												-		-		-		-		-	
1/7	at Baltimore																					
	2023 TOTALS		149	18	18	3	1	23	25	2	0	73	7	4	1	7	7	9	194	12.1	27.5	1.30

OPPOI	NENTS																					
DATE	OPPONENT	STARTING QB	POSS	TD	PAT	2-PT	M-2PT	FG	FGA	MFG	BK-FG	PUNT	INT	FUM	SAF	DWNS	HF	GM	PTS	TD%	SCORE%	PTS/POSS
9/10	San Francisco	Purdy	12	3	3	0	0	3	3	0	0	3	0	1	0	0	1	1		25.0	50.0	2.50
9/18	Cleveland	Watson	15	2	2	2	2	2	3	1	0	5	1	3	0	1	0	0	22	13.3	26.7	1.47
9/24	at Las Vegas	Garoppolo	12	2	2	1	1	1	1	0	0	5	3	0	0	1	0	0	18	16.7	25.0	1.50
	at Houston	Stroud	10	3	3	0	0	3	3	0	0	3	0	0	0	1	0	0	30	30.0	60.0	3.00
10/8	Baltimore	Jackson	12	1	1	0	0	1	1	0	0	5	1	2	0	2	0	0	10	8.3	25.0	0.83
10/22	at L.A. Rams	Stafford	10	2	1	1	1	1	3	2	0	4	1	0	0	0	0	0	17	20.0	30.0	1.70
10/29	Jacksonville	Lawrence	11	1	1	1	1	4	4	0	0	3	1	2	0	0	0	0	20	9.1	45.5	1.82
11/2	Tennessee	Levis	9	1	1	0	0	3	3	0	0	3	1	0	0	1	0	0	16	11.1	44.4	1.78
11/12	Green Bay	Love	11	2	1	0	0	2	2	0	0	4	2	0	0	0	1	0	19	18.2	36.4	1.73
11/19	at Cleveland	Thompson-Robinson	12	1	1	0	0	2	2	0	0	8	1	0	0	0	0	0	13	8.3	25.0	1.08
	at Cincinnati	Browning	10	1	1	0	0	1	1	0	0	6	1	0	0	0	1	0	10	10.0	20.0	1.00
12/3	Arizona	Murray	10	3	3	0	0	1	1	0	0	5	0	0	0	0	0	1	24	30.0	40.0	2.40
12/7	New England	Zappe	13	3	3	0	0	0	0	0	0	9	1	0	0	0	0	0	21	23.1	23.1	1.62
12/16	at Indianapolis	-			-		-		-		-		-		-		-			-	-	-
12/23	Cincinnati	-			-		-		-		-		-		-		-			-		-
12/31	at Seattle	-			-		-						-		-					-		-
1/7	at Baltimore	-			-		-		-		-		-		-		-			-		-
	2023 TOTALS		147	25	23	5	5	24	27	3	0	63	13	8	0	6	3	2	250	17.0	34.0	1.70

DATE	OPPONENT	ACOUIRED	DRIVE START	PLAYS	VAPNS	OITIME	FIRST	SCORING PLAY	PIT	OPP
	San Francisco		PIT 5	12	95	Q2 1:25	6	P. Freiermuth: 3-yard pass from K. Pickett	7	20
09/18	Cleveland	Punt	CLE 39	4	5	Q2 1:20	0	C. Boswell: 52-yard FG	10	11
		Punt	PIT 18	4	82	Q2 1:36	2	G. Pickens: 71-yard pass from K. Pickett	16	11
00/04		Kickoff	PIT 25	9	44	Q3 3:13	2	C. Boswell: 50-ýard FG	19	14 7
09/24	at Las Vegas	Kickoff Interception	PIT 25 PIT 31	3 8	75 44	Q1 0:52 Q2 3:51	1 3	C. Austin III: 72-yard pass from K. Pickett C. Boswell: 43-yard FG	7 10	7
		Punt	PIT 23	11	54	02 5:08	4	C. Boswell: 42-yard FG	13	7
		Punt	PIT 9	9	52	Q3 4:29	2	C. Boswell: 57-yard FG	16	7
		Interception	PIT 19	6	81	Q3 3:19	5	P. Freiermuth: 13-yard pass from K. Pickett	23	7
10/01	at Houston	Kickoff	PIT 25	10	58	Q3 5:29	3	C. Boswell: 35-yard FG	3	16
10/00	D-14:	Punt	HOU 46 PIT 49	7	41 26	Q3 2:53	1	C. Boswell: 23-yard FG	6	16 10
10/08	Baltimore	Fumble Kickoff	PIT 49	9	49	Q2 2:15 Q4 4:02	2	C. Boswell: 43-yard FG C. Boswell: 25-yard FG	8	10
		Interception	PIT 20	8	80	04 2:49	3	G. Pickens: 41-yard pass from K. Pickett	14	10
		Fumble	BAL 18	4	-6	Q4 0:13	0	C. Boswell: 42-yard FG	17	10
10/22	at L.A. Rams	Missed FG	PIT 43	8	22	Q1 3:44	2	Q2: C. Boswell: 53-yard FG	3	0
		Interception Missed FG	LAR 7 PIT 41	3 5	7 59	Q3 1:25 Q3 2:33	1 2	K. Pickett: 1-yard run Q4: J. Warren: 13-yard run	10 17	9 17
		Punt	PIT 20	10	80	04 5:16	7	N. Harris: 3-yard run	24	17
10/29	Jacksonville	Interception	PIT 2	12	93	02 6:16	5	C. Boswell: 22-vard FG	3	6
.0,2,	oud.icommic	Kickoff	PIT 25	8	75	Q3 4:12	4	G. Pickens: 22-yard pass from M. Trubisky	10	17
11/02	Tennessee	Kickoff	PIT 22	10	78	Q1 4:49	5	N. Harris: 10-yard run	7	0
		Kickoff Punt	PIT 24 PIT 13	10 15	65 75	Q2 5:19	5 5	C. Boswell: 29-yard FG	10 13	10 13
		Punt	PIT 13	15	75 92	Q3 8:17 Q4 5:11	5 6	C. Boswell: 30-yard FG D. Johnson: 3-yard pass from K. Pickett	20	16
11/12	Green Bay	Kickoff	PIT 25	9	75	01 4:59	6	N. Harris: 4-vard run	7	0
11712	Orcen buy	Kickoff	PIT 40	11	60	Q1 5:30	5	Q2: J. Warren: 16-yard run	14	7
		Punt	PIT 46	8	30	Q2 4:58	2	C. Boswell: 42-yard FG	17	7
		Kickoff Punt	PIT 34 PIT 34	5 8	35 49	Q3 1:59 Q4 4:10	1	C. Boswell: 49-ýard FG C. Boswell: 35-yard FG	20 23	19 19
11/10	at Cleveland	Kickoff	PIT 25	2	75	0310:50	1	J. Warren: 74-vard run	7	10
11/19	at Gievelaliu	Punt	PIT 28	13	62	Q4 7:10	4	C. Boswell: 28-yard FG	10	10
11/26	at Cincinnati	Punt	PIT 11	8	66	01 3:44	2	O2: C. Boswell: 41-vard FG	3	0
,20	at omominati	Interception	PIT 21	14	79	Q3 7:50	7	N. Harris: 5-yard run	10	7
		Punt	PIT 22	10	62	Q4 5:07	2	C. Boswell: 34-yard FG	13	7
10/00	A	Punt	PIT 33	7	52	Q4 3:07	3	C. Boswell: 33-yard FG	16	7
12/03	Arizona	Kickoff Kickoff	PIT 24 PIT 25	/ 10	65 75	Q1 2:59 Q4 4:03	2	C. Boswell: 29-yard FG D. Johnson: 2-yard pass from M. Trubisky	3 10	0 24
12/07	New England	Kickoff	PIT 31	7	31	01 4:33	2	C. Boswell: 56-vard FG	3	7
12/0/	ivew Lilylanu	Kickoff	PIT 25	8	75	Q2 4:48	5	D. Johnson: 25-yard pass from M. Trubisky	10	21
		Punt	NE 26	4	26	Q4 1:39	3	M. Trubisky: 1-yard run	18	21
	AVG			8.1	57.1	3:50	3.2	·		

DATE	OPPONENT	ACQUIRED	DRIVE START	PLAYS	YARDS	QITIME	FIRST DOWNS	SCORING PLAY	PIT	OPP
	San Francisco		SF 46	7	54	Q1 3:46	3	B. Aiyuk: 8-yard pass from B. Purdy	0	7
		Interception	PIT 48	6	25	01 3:22	1	J. Moody: 41-yard FG	0	10
		Punt Punt	SF 32 50 vard line	7	68 37	Q1 4:35 02 3:55	5 2	Q2: B. Aiyuk: 19-yard pass from B. Purdy J. Moody: 32-yard FG	0 0	17 20
		Kickoff	SF 25	2	75	Q3 0:58	2	C. McCaffrey: 65-yard run	7	27
		Interception	SF 49	9	29	Q4 4:38	2	J. Moody: 40-yard FG	7	30
09/18	Cleveland	Kickoff	CLE 25	11	50	Q1 6:05	3	D. Hopkins: 43-yard FG	7	3
		Fumble Punt	PIT 23 CLE 25	4 7	23 38	Q1 1:06 Q2 2:24	2	Q2: J. Ford: 3-yard pass from D. Watson D. Hopkins: 55-yard FG	7 16	11 14
		Kickoff	CLE 25	4	75	03 1:46	2	P. Strong Jr.: 1-yard run	19	22
09/24	at Las Vegas	Punt	LV 26	7	74	Q1 3:23	3	D. Adams: 32-yard pass from J. Garoppolo	0	7
	, ,	Punt	LV 20	11	80	Q4 5:51	7	D. Adams: 1-yard pass from J. Garoppolo	23	15
		Punt	LV 48	9	44	Q4 2:13	2	D. Carlson: 26-yard FG	23	18
10/01	at Houston	Kickoff Interception	HOU 31 PIT 45	12 9	69 27	Q1 6:05 01 3:26	6 2	D. Pierce: 2-yard pass from C. Stroud K. Fairbairn: 36-yard FG	0 0	7 10
		Punt	HOU 32	7	48	Q2 2:43	2	K. Fairbairn: 38-yard FG	0	13
		Punt	HOU 22	5	57	Q2 0:41	2	K. Fairbairn: 39-yard FG	0	16
		Downs	H0U 42	10	58	Q3 5:20	4	Q4: D. Schultz: 6-yard pass from D. Singletary	6	23
10/00	D. Iv	Punt	H0U 14	11	86	Q4 6:24	4	N. Collins: 52-yard pass from C. Stroud	6	30
10/08	Baltimore	Punt Punt	BAL 41 BAL 32	7 15	59 64	Q1 2:57 Q1 7:22	4 5	J. Hill: 14-yard run Q2: J. Tucker: 23-yard FG	0	7 10
10/22	at L.A. Rams	Punt	LAR 39	8	38	Q2 4:11	2	B. Maher: 41-yard FG	3	3
		Punt	LAR 12	8	88	Q2 3:29	3	T. Atwell: 31-yard pass from M. Stafford	3	9
		Kickoff	LAR 25	9	75	Q3 4:22	4	D. Henderson Jr.: 1-yard run	10	17
10/29	Jacksonville	Punt Punt	JAX 47 JAX 32	6 7	21 36	Q1 3:16 Q1 3:29	1 1	B. McManus: 50-yard FG	0	3
		Kickoff	JAX 32 JAX 37	9	43	0212:55	3	B. McManus: 51-yard FG B. McManus: 38-yard FG	3	6
		Punt	JAX 44	2	56	Q3 0:13	1	T. Etienne Jr.: 56-yard pass from T. Lawrence	3	17
		Interception	JAX 41	7	40	Q4 4:45	2	B. McManus: 37-yard FG	10	20
11/02	Tennessee	Kickoff	TEN 10	14	72	Q1 7:23	5	N. Folk: 36-yard FG	7 7	3
		Punt Kickoff	TEN 27 TEN 25	11 8	73 57	Q2 6:26 Q2 1:16	5 3	D. Henry: 2-yard run N. Folk: 36-yard FG	10	10 13
		Kickoff	TEN 25	9	45	Q3 5:22	3	N. Folk: 48-yard FG	13	16
11/12	Green Bay	Kickoff	GB 31	10	69	Q1 5:19	4	R. Doubs: 8-yard pass from J. Love	7	7
		Kickoff	GB 13	7	87	Q2 3:54	4	J. Reed: 35-yard pass from J. Love	17	13
		Kickoff Punt	PIT 44 GB 22	11 9	31 68	Q3 5:52 Q3 4:06	2	A. Carlson: 31-yard FG A. Carlson: 28-yard FG	17 17	16 19
11/19	at Cleveland	Punt	50 vard line	7	50	01 3:49	4	J. Ford: 1-yard run	0	7
,		Punt	CLÉ 17	17	77	Q2 5:24	7	D. Hopkins: 25-yard FG	0	10
		Punt	CLE 35	8	48	Q4 1:16	3	D. Hopkins: 34-yard FG	10	13
11/26	at Cincinnati	Kickoff	CIN 47	4	53	Q2 2:09	2	D. Sample: 11-yard pass from J. Browning	3	7
12/03	Arizona	Kickoff Punt	CIN 25 ARI 35	5 7	47 32	Q4 0:47 Q1 3:32	2	E. McPherson: 47-yard FG	16 3	10
12/03	AIIZUIIA	Downs	ARI 33	15	32 99	0214:36	5	M. Prater: 51-yard FG T. McBride: 5-yard pass from K. Murray	3	10
		Fumble	PIT 21	7	21	Q3 3:11	3	J. Conner: 1-yard run	3	17
		Punt	PIT 33	4	33	Q4 2:08	2	J. Conner: 9-yard run	3	24
12/07	New England	Kickoff	NE 25	8	75	Q1 3:48	4	E. Elliott: 11-yard pass from B. Zappe	0	7
		Interception Punt	PIT 11 NE 41	2	11 59	Q2 0:33 Q2 2:10	1 2	H. Henry: 8-yard pass from B. Zappe H. Henry: 24-yard pass from B. Zappe	3	14 21
12/16						Q2 2.10 		Lenny. 24 yard pass from b. Zappe		
12/23		=-	-	-	-		-	-	-	-
12/31		=	-	-	-		-	-	-	-
01/07		-	-		-	-	-	-	-	-
	AVG			8.0	54.0	3:38	3.0			
	TOTALS			392	2,644	178:41	146			

PLAYS	;			NET Y	ARDS		TIME		
DATE	OPPONENT	PL/	AYS	DATE	OPPONENT	NET YARDS	DATE	OPPONENT	TIME
11/2	Tennessee	15	(field goal)	9/10	San Francisco	95 (touchdown) [PEN: 19, GROSS: 76]	11/2	Tennessee	8:17 (field goal)
11/26	at Cincinnati	14	(touchdown)	10/29		93 (field goal) [PEN: 32, GROSS: 61]	12/3	Arizona	7:53 (downs)
	at Cleveland		(field goal)	11/2		92 (touchdown) [PEN: -2, GROSS: 94]		at Cincinnati	7:50 (touchdown)
9/10	San Francisco	12	(touchdown)	9/18		82 (touchdown) [PEN: 0, GROSS: 82]	11/19	at Cleveland	7:10 (field goal)
9/10	San Francisco	12	(downs)	9/24		81 (touchdown) [PEN: 0, GROSS: 81]	12/7	New England	7:09 (punt)
12/3	Arizona		(downs)	10/8		80 (touchdown) [PEN: 0, GROSS: 80]		Jacksonville	6:16 (field goal)
	Jacksonville	12	(field goal)	10/22		80 (touchdown) [PEN: -10, GROSS: 90]	11/12	Green Bay	5:30 (touchdown)
11/12	Green Bay	11	(touchdown)	11/26	at Cincinnati	79 (touchdown) [PEN: 0, GROSS: 79]	10/1	at Houston	5:29 (field goal)
9/24	at Las Vegas	11	(field goal)	12/3	Arizona	79 (downs) [PEN: 11, GROSS: 68]	10/22	at L.A. Rams	5:28 (end of game)
12/7	New England	11	(punt)	12/7	New England	75 (touchdown) [PEN: 5, GROSS: 70]	9/24	at Las Vegas	5:08 (field goal)
10/1	at Houston	10	(field goal)	11/19		75 (touchdown) [PEN: 0, GROSS: 75]	10/8	Baltimore	4:37 (punt)
10/8	Baltimore	10	(punt)	11/12		75 (touchdown) [PEN: 17, GROSS: 58]	9/10	San Francisco	4:20 (downs)
10/22	at L.A. Rams	10	(touchdown)	10/1	at Houston	58 (field goal) [PEN: 0, GROSS: 58]	9/18	Cleveland	3:13 (field goal)
10/22	at L.A. Rams	10	(end of game)	12/16	at Indianapolis	-	12/16	at Indianapolis	
9/18	Cleveland	9 (1	ield goal)	12/23	Cincinnati	-	12/23	Cincinnati	
	at Indianapolis			12/31	at Seattle	-	12/31	at Seattle	-
12/23	Cincinnati			1/7	at Baltimore	-	1/7	at Baltimore	
12/31	at Seattle			-	-	-	-	-	-
1/7	at Baltimore			-	-	-	-	-	-

LONGEST DRIVES

PLAYS	3			NET Y	ARDS		TIME		
DATE	OPPONENT	PL/	AYS	DATE	OPPONENT	NET YARDS	DATE	OPPONENT	TIME
11/19	at Cleveland	17	(field goal)	12/3	Arizona	99 (touchdown) [PEN: -10, GROSS: 109]	11/2	Tennessee	7:23 (field goal)
10/8	Baltimore	15	(field goal)	10/22	at L.A. Rams	88 (touchdown) [PEN: 0, GROSS: 88]	10/8	Baltimore	7:22 (field goal)
12/3	Arizona	15	(touchdown)	11/12	Green Bay	87 (touchdown) [PEN: 7, GROSS: 80]	10/1	at Houston	6:24 (touchdown)
11/2	Tennessee	14	(field goal)	10/1	at Houston	86 (touchdown) [PEN: -5, GROSS: 91]	9/18	Cleveland	6:05 (field goal)
10/1	at Houston	12	(touchdown)	9/24	at Las Vegas	80 (touchdown) [PEN: 14, GROSS: 66]	12/3	Arizona	6:01 (punt)
10/22	at L.A. Rams	11	(missed fg)	11/19	at Cleveland	77 (field goal) [PEN: 5, GROSS: 72]	10/22	at L.A. Rams	5:54 (missed fg)
9/24	at Las Vegas	11	(touchdown)	12/7	New England	75 (touchdown) [PEN: 0, GROSS: 75]	11/12	Green Bay	5:52 (field goal)
9/18	Cleveland	11	(fumble)	9/10	San Francisco	75 (touchdown) [PEN: 0, GROSS: 75]	9/24	at Las Vegas	5:51 (touchdown)
9/18	Cleveland	11	(field goal)	9/18	Cleveland	75 (touchdown) [PEN: 0, GROSS: 75]	10/29	Jacksonville	5:39 (punt)
11/12	Green Bay	11	(field goal)	11/2	Tennessee	73 (touchdown) [PEN: 0, GROSS: 73]	11/26	at Cincinnati	5:36 (interception)
9/10	San Francisco	11	(punt)	10/8	Baltimore	64 (field goal) [PEN: 0, GROSS: 64]	11/19	at Cleveland	5:24 (field goal)
10/29	Jacksonville	10	(punt)	10/29	Jacksonville	57 (interception) [PEN: 0, GROSS: 57]	9/10	San Francisco	5:18 (punt)
11/26	at Cincinnati	10	(interception)	11/26	at Cincinnati	57 (interception) [PEN: 0, GROSS: 57]	12/7	New England	3:48 (touchdown)
12/7	New England	8 (punt)	12/16	at Indianapolis	-	12/16	at Indianapolis	-
12/7	New England	8 (1	touchdown)	12/23	Cincinnati	-	12/23	Cincinnati	-
12/16	at Indianapolis	-		12/31	at Seattle	-	12/31	at Seattle	-
12/23	Cincinnati			1/7	at Baltimore	-	1/7	at Baltimore	-
12/31	at Seattle	-		-	-	-		-	-
1/7	at Baltimore			-	-	=			-

DATE	OPPONENT	OFFENSE	DEFENSE
09/10	San Francisco	TD - Pass	TD - Pass
		Downs	TD - Pass
			FG - 32 yards
09/18	Cleveland	NONE	Missed FG
			TD - Pass
			TD - Run
09/24	at Las Vegas	TD - Pass	TD - Pass
	_		FG - 26 yards
10/01	at Houston	FG - 35 yards	TD - Pass
		FG - 23 yards	FG - 36 yards
		· ·	TD - Pass
10/08	Baltimore	FG - 25 yards	TD - Run
		FG - 42 ýards	FG - 23 yards
		<u> </u>	Interception
10/22	at L.A. Rams	TD - Run	TD - Run
		TD - Run	
		TD - Run	
10/29	Jacksonville	FG - 22 yards	Fumble
			Interception
			FG - 37 yards
11/02	Tennessee	TD - Run	FG - 36 yards
		FG - 29 yards	TD - Run
		FG - 30 yards	FG - 36 yards
		TD - Pass	Interception
11/12	Green Bay	TD - Run	TD - Pass
		TD - Run	FG - 31 yards
		FG - 35 yards	FG - 28 yards Interception
			Interception
11/19	at Cleveland	FG - 28 yards	TD - Run
11/19	at Gievelaliu	ru - 20 yalus	FG - 25 yards
			FG - 34 yards
11/26	at Cincinnati	Fumble	TD - Pass
11/20	at Cilicililati	TD - Run	Interception
		FG - 34 yards	interception
		FG - 33 yards	
12/03	Arizona	FG - 29 vards	TD - Pass
12,00	Alizona	Downs	TD - Run
		TD - Pass	TD - Run
12/07	New England	Downs	TD - Pass
, .,		TD - Run	TD - Pass
12/16	at Indianapolis	_	-
12/23	Cincinnati	-	
12/31	at Seattle	-	
01/07	at Baltimore		
01/0/	at Daitiiiore	_	

	OFFENSE	DEEENCE
Inside the 20	28	37
Scores	24	29
Touchdowns	12	18
Field Goals	12	11
Total Points in 20	121	163
Fumbles	1	1
Interceptions	0	6
Missed Field Goals	0	1
Lost on Downs	3	0
End of Half/Game	0	0
TDs Outside	6	7
Red-Zone Percentage	42.9	48.6

								STEI	ELERS									
						Miss			Blk/				D	rive End	ls		Score	
Date	Opponent	Pos	TD	PAT	2-Pt.	PAT	FG	FGA	MFG	INT	Fum	Dwns	Half	Game	Pts	TD%	Pct.	Pts/Poss
09/10	San Francisco	2	1	1	0	0	0	0	0	0	0	1	0	0	7	50.0	50.0	3.5
09/18	Cleveland	0	0	0	0	0	0	0	0	0	0	0	0	0	0	0.0	0.0	0.0
09/24	at Las Vegas	1	1	1	0	0	0	0	0	0	0	0	0	0	7	100.0	100.0	7.0
10/01	at Houston	2	0	0	0	0	2	2	0	0	0	0	0	0	6	0.0	100.0	3.0
10/08	Baltimore	2	0	0	0	0	2	2	0	0	0	0	0	0	6	0.0	100.0	3.0
10/22	at L.A. Rams	3	3	3	0	0	0	0	0	0	0	0	0	0	21	100.0	100.0	7.0
10/29	Jacksonville	1	0	0	0	0	1	1	0	0	0	0	0	0	3	0.0	100.0	3.0
11/02	Tennessee	4	2	2	0	0	2	2	0	0	0	0	0	0	20	50.0	100.0	5.0
11/12	Green Bay	3	2	2	0	0	1	1	0	0	0	0	0	0	17	66.7	100.0	5.7
11/19	at Cleveland	1	0	0	0	0	1	1	0	0	0	0	0	0	3	0.0	100.0	3.0
11/26	at Cincinnati	4	1	1	0	0	2	2	0	0	1	0	0	0	13	25.0	75.0	3.3
12/03	Arizona	3	1	1	0	0	1	1	0	0	0	1	0	0	10	33.3	66.7	3.3
12/07	New England	2	1	0	1	0	0	0	0	0	0	1	0	0	8	50.0	50.0	4.0
12/16	at Indianapolis	-	-	-	-	-			-		-	-	-			-		-
12/23	Cincinnati	-	-			-			-		-	-						
12/31	at Seattle	-	-	-	-	-			-		-	-	-			-		-
01/07	at Baltimore	-	-		-	-			-		-	-	-	-	-	-		-
	TOTALS	28	12	11	1	0	12	12	0	0	1	3	0	0	121	42.9	85.7	4.3

								OPPO	NENT									
						Miss			Blk/				D	rive End	ls		Score	
Date	Opponent	Pos	TD	PAT	2-Pt.	PAT	FG	FGA	MFG	INT	Fum	Dwns	Half	Game	Pts	TD%	Pct.	Pts/Poss
09/10	San Francisco	3	2	2	0	0	1	1	0	0	0	0	0	0	17	66.7	100.0	5.7
09/18	Cleveland	3	2	0	2	0	0	1	1	0	0	0	0	0	16	66.7	66.7	5.3
09/24	at Las Vegas	2	1	0	1	0	1	1	0	0	0	0	0	0	11	50.0	100.0	5.5
10/01	at Houston	3	2	2	0	0	1	1	0	0	0	0	0	0	17	66.7	100.0	5.7
10/08	Baltimore	3	1	1	0	0	1	1	0	1	0	0	0	0	10	33.3	66.7	3.3
10/22	at L.A. Rams	1	1	0	1	0	0	0	0	0	0	0	0	0	8	100.0	100.0	8.0
10/29	Jacksonville	3	0	0	0	0	1	1	0	1	1	0	0	0	3	0.0	33.3	1.0
11/02	Tennessee	4	1	1	0	0	2	2	0	1	0	0	0	0	13	25.0	75.0	3.3
11/12	Green Bay	5	1	1	0	0	2	2	0	2	0	0	0	0	13	20.0	60.0	2.6
11/19	at Cleveland	3	1	1	0	0	2	2	0	0	0	0	0	0	13	33.3	100.0	4.3
11/26	at Cincinnati	2	1	1	0	0	0	0	0	1	0	0	0	0	7	50.0	50.0	3.5
12/03	Arizona	3	3	3	0	0	0	0	0	0	0	0	0	0	21	100.0	100.0	7.0
12/07	New England	2	2	2	0	0	0	0	0	0	0	0	0	0	14	100.0	100.0	7.0
12/16	at Indianapolis				-		-				-		-					
12/23	Cincinnati						-						-					
12/31	at Seattle				-		-				-	-	-					
01/07	at Baltimore						-						-					
	TOTALS	37	18	14	4	0	11	12	1	6	1	0	0	0	163	48.6	78.4	4.4

							STEEL	ERS										(OPPO	IENT					
			ST DOV	VN	2	ND DO	VN	3	RD DO	WN	4T	H DO	WN	13	ST DOV	VN	2	ND DO	WN	31	RD DOV	/N	41	TH DO	WN
Date	Opponent	Att	Yds	Avg	Att	Yds	Avg	Att	Yds	Avg	Att	Yds	Avg	Att	Yds	Avg	Att	Yds	Avg	Att	Yds	Avg	Att	Yds	Avg
09/10	San Francisco	24	81	3.4	19	94	4.9	15	66	4.4	3	-2	-0.7	30	177	5.9	22	126	5.7	13	77	5.9	1	11	11.0
09/18	Cleveland	22	119	5.4	17	49	2.9	14	87	6.2	0	0	0.0	33	147	4.5	29	180	6.2	17	84	4.9	2	1	0.5
09/24	at Las Vegas	27	138	5.1	18	61	3.4	15	134	8.9	0	0	0.0	29	116	4.0	23	143	6.2	13	71	5.5	2	32	16.0
10/01	at Houston	22	78	3.5	19	58	3.1	14	98	7.0	1	-9	-9.0	32	161	5.0	24	214	8.9	12	80	6.7	1	0	0.0
10/08	Baltimore	28	107	3.8	22	120	5.5	15	62	4.1	0	0	0.0	29	136	4.7	22	115	5.2	14	90	6.4	2	-6	-3.0
10/22	at L.A. Rams	25	131	5.2	17	81	4.8	13	87	6.7	1	1	1.0	26	124	4.8	20	103	5.2	16	127	7.9	0	0	0.0
10/29	Jacksonville	27	119	4.4	23	128	5.6	12	14	1.2	2	0	0.0	29	121	4.2	23	155	6.7	13	101	7.8	0	0	0.0
11/02	Tennessee	28	142	5.1	20	94	4.7	12	90	7.5	0	0	0.0	31	195	6.3	22	116	5.3	13	23	1.8	2	6	3.0
11/12	Green Bay	28	181	6.5	18	79	4.4	13	56	4.3	1	8	8.0	25	162	6.5	22	82	3.7	16	137	8.6	2	18	9.0
11/19	at Cleveland	23	74	3.2	19	117	6.2	14	57	4.1	1	1	1.0	29	86	3.0	26	111	4.3	17	58	3.4	1	4	4.0
11/26	at Cincinnati	31	214	6.9	20	33	1.7	17	174	10.2	0	0	0.0	18	117	6.5	13	108	8.3	10	-3	-0.3	0	0	0.0
12/03	Arizona	27	159	5.9	19	104	5.5	11	54	4.9	1	0	0.0	25	85	3.4	21	68	3.2	17	129	7.6	0	0	0.0
12/07	New England	28	129	4.6	21	107	5.1	14	25	1.8	3	3	1.0	24	144	6.0	18	84	4.7	13	75	5.8	0	0	0.0
12/16	at Indianapolis		-									-			-			-			-				
12/23	Cincinnati		-																		-				
12/31	at Seattle		-																		-				
01/07	at Baltimore		-																		-				
	TOTALS	340	1.672	4.9	252	1,125	4.5	179	1,004	5.6	13	2	0.2	360	1,771	4.9	285	1,605	5.6	184	1,049	5.7	13	66	5.1

					91	EELERS						
Date	Opponent	3rd & 1	3rd & 2	3rd & 3	3rd & 4	3rd & 5	3rd & 6	3rd & 7	3rd & 8	3rd & 9	3rd & 10+	Total
09/10	San Francisco	2/2	2/2	0/1	0/2	0/2	0/2	0/0	0/1	0/0	1/3	5 / 15
09/18	Cleveland	0/1	0/1	1/2	0/0	0/1	0/0	0/0	1/1	0/1	2/7	4 / 14
09/24	at Las Vegas	1/2	1/2	0/0	0/1	1/1	0/2	1/2	1/2	1/1	0/2	6 / 15
10/01	at Houston	2/2	0/2	0/0	2/2	0/1	0/0	2/2	0/2	0/0	0/3	6 / 14
10/08	Baltimore	0/1	0/0	0/0	1/2	0/0	2/3	1/4	1/1	1/1	0/3	6 / 15
10/22	at L.A. Rams	2/2	0/0	1/1	0/0	0/0	0/0	0/2	1/2	0/2	0/3	4 / 12
10/29	Jacksonville	0/0	2/4	1/1	0/0	0/1	0/1	0/2	0/0	0/0	0/3	3 / 12
11/02	Tennessee	1/1	2/2	1/2	0/0	0/0	2/2	0/1	0/2	0/0	0/2	6 / 12
11/12	Green Bay	2/3	0/2	1/2	0/0	0/0	1/1	0/0	0/0	0/1	0/4	4 / 13
11/19	at Cleveland	1/1	0/1	0/0	1/2	0/1	0/0	0/0	0/1	0/0	1/8	3 / 14
11/26	at Cincinnati	1/1	0/1	1/1	1/2	1/1	1/2	0/0	1/1	1/1	1/7	8 / 17
12/03	Arizona	0/0	0/1	1/2	0/0	1/4	0/2	0/0	0/0	1/1	1/1	4/11
12/07	New England	1/1	0/1	0/1	1/1	0/2	0/2	0/0	0/2	0/2	1/2	3 / 14
12/16	at Indianapolis	-	-	-			-	-	-			-
12/23	Cincinnati	-	-	-	-	-	-	-	-	-		-
12/31	at Seattle	-	-	-		-	-	-	-			-
01/07	at Baltimore	-	-	-			-	-	-			-
	TOTALS	13 / 17	7 / 19	7 / 13	6 / 12	3 / 14	6 / 17	4 / 13	5 / 15	4/10	7 / 48	62 / 178
		76.5%	36.8%	53.8%	50.0%	21.4%	35.3%	30.8%	33.3%	40.0%	14.6%	34.8%
		3RD & 1	1-3: 27 / 49	= 55.1%	3RD & 4	-6: 15 / 43	= 34.9%	3R	D & 7-10+: 2	20 / 86 = 23	3.3%	
					OP	PONENT						
Date	Opponent	3rd & 1	3rd & 2	3rd & 3	3rd & 4	3rd & 5	3rd & 6	3rd & 7	3rd & 8	3rd & 9	3rd & 10+	Total
09/10	San Francisco	1/2	0 / 1	0/0	1/1	0/0	1/2	1/2	1/2	0/0	1/3	6 / 13
09/18	Cleveland	1/2	0/0	1/1	1/1	0/0	1/1	0/3	0/1	0/0	1/7	5/16
09/24	at Las Vegas	4/5	0/0	0/2	0/2	0/1	0/0	0/0	0/0	0/0	0/3	4 / 13
10/01	at Houston	1/2	0/0	2/2	1/1	0/1	0/3	1/1	0/0	0/1	1/1	6 / 12
10/08	Baltimore	1/1	2/2	0/1	0/1	0/1	0/2	0/1	0/0	0/0	2/5	5 / 14
10/22	at L.A. Rams	3/3	0/0	1/2	0/1	0/1	1/1	2/2	0/0	0/1	2/5	9/16

2/2

0/0

1/1

1/2

0/0

1/1

0/1

10/29

11/02

11/19

11/26

12/03

12/07

12/16

12/23

12/31

Jacksonville

Tennessee

at Cleveland

at Cincinnati

New England

Cincinnati

at Seattle

at Indianapolis

Green Bay

Arizona

0/1

1/1

1/2

0/0

0 / 1

1/1

1/3

1/1

1/1

2/2

2/2

1/2

1/1

1/1

_

1/1

0/1

0/1

1/2

0/0

0/2

0/0

1/1

0/2

0/1

0/1

0/2

2/2

0/0

0/0

0/0

0/1

0/1

0/0

3/3

0/0

1/1

0/2

2/3

0/1

0/2

0/0

1/2

0/0

0/3

0/1

0/1

0/0

1/1

0/0

0/1

0/1

0/1

0/1

1/1

0/1

1/2

0/5

1/2

2/3

0/6

0/2

1/5

0/4

11 / 51

21.6%

6 / 13

3 / 13

8 / 16

4/17

2/10

10 / 17

4 / 13

_

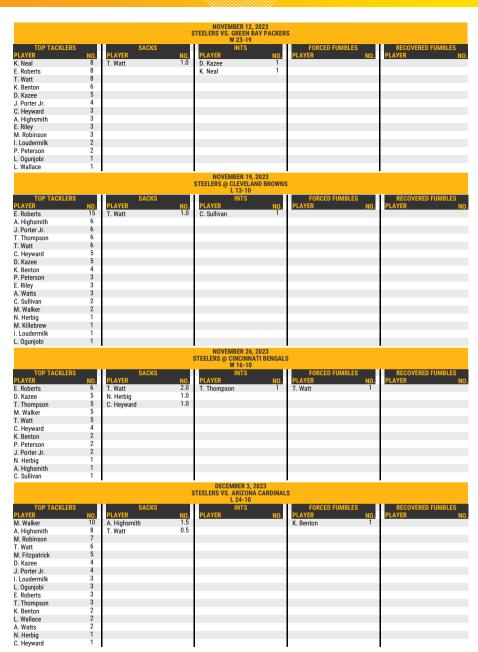
72 / 183

39.3%

				STEE	LERS					OPPO	NENT		
Date	Opponent	4th & 1	4th & 2	4th & 3	4th & 4	4th & 5+	Total	4th & 1	4th & 2	4th & 3	4th & 4	4th & 5+	Total
09/10	San Francisco	0/0	0/0	1/1	0/1	0/1	1/3	1/1	0/0	0/0	0/0	0/0	1/1
09/18	Cleveland	0/0	0/0	0/0	0/0	0/0	0/0	0/1	0/0	0/0	0/0	0/1	0/2
09/24	at Las Vegas	0/0	0/0	0/0	0/0	0/0	0/0	1/1	0/0	0/0	0/0	0/1	1/2
10/01	at Houston	0/1	0/0	0/0	0/0	0/0	0/1	0/1	0/0	0/0	0/0	0/0	0 / 1
10/08	Baltimore	0/0	0/0	0/0	0/0	0/0	0/0	0/0	0 / 1	0/0	0/0	0/1	0/2
10/22	at L.A. Rams	1/1	0/0	0/0	0/0	0/0	1/1	0/0	0/0	0/0	0/0	0/0	0/0
10/29	Jacksonville	0/0	0/1	0/0	0/0	0/1	0/2	0/0	0/0	0/0	0/0	0/0	0 / 0
11/02	Tennessee	0/0	0/0	0/0	0/0	0/0	0/0	1/1	0/0	0/0	0/1	0/0	1/2
11/12	Green Bay	1/1	0/0	0/0	0/0	0/0	1/1	0/0	1/1	0/0	0/0	1/1	2/2
11/19	at Cleveland	1/1	0/0	0/0	0/0	0/0	1/1	1/1	0/0	0/0	0/0	0/0	1/1
11/26	at Cincinnati	0/0	0/0	0/0	0/0	0/0	0/0	0/0	0/0	0/0	0/0	0/0	0 / 0
12/03	Arizona	0/1	0/0	0/0	0/0	0/0	0/1	0/0	0/0	0/0	0/0	0/0	0/0
12/07	New England	1/1	0/2	0/0	0/0	0/0	1/3	0/0	0/0	0/0	0/0	0/0	0/0
12/16	at Indianapolis	-	-	-	-				-	-	-		
12/23	Cincinnati	-	-	-	-	-	-		-	-	-	-	
12/31	at Seattle	-	-	-	-		-		-	-	-		-
01/07	at Baltimore			-					-		-		
	TOTALS	4/6	0/3	1/1	0/1	0/2	5 / 13	4/6	1/2	0/0	0/1	1/4	6 / 13
		66.7%	0.0%	100.0%	0.0%	0.0%	38.5%	66.7%	50.0%	0.0%	0.0%	25.0%	46.2%

			SEPTEMBER 10, 202	3		
		STEELEI	SEPTEMBER 10, 202 RS VS. SAN FRANCIS L 30-7			
TOP TACKLERS PLAYER	SACKS NO. PLAYER		INTS Yer	NO. PLAYER	ED FUMBLES No.	RECOVERED FUMBLES PLAYER
(. Alexander	8 T. Watt	3.0		T. Watt	2	T. Watt
. Roberts Highsmith	7			C. Holcomb		
. Holcomb	5					
. Neal	5					
. Watt	5					
I. Fitzpatrick . Kazee	4					
. Benton	3					
I. Golden	3					
. Leal . Wallace	3					
I. Adams Sr.	2					
. Ogunjobi	2					
. Peterson	2					
l. Herbig Loudermilk	1					
. Porter Jr.	1					
		STEELE	SEPTEMBER 18, 202 RS VS. CLEVELAND	3 RPOWNS		_
TOD TACKLEDS	SACKS	STEELE	W 26-22		ED ELIMBI EC	DECOVERED FILMELES
TOP TACKLERS LAYER	NO. PLAYER	NO. PLA	INTS Yer	NO. PLAYER	ED FUMBLES No.	PLAYER
. Alexander	9 M. Golden	1.0 A. H	ighsmith	1 M. Adams S		D. Kazee
. Holcomb	8 A. Highsmith	1.0		A. Highsmit		L. Ogunjobi
. Highsmith	7 D. Leal 6 L. Ogunjobi	1.0 1.0		C. Holcomb	1	T. Watt
. Fitzpatrick . Kazee	6 L. Ogunjobi 6 E. Riley	1.0				
. Neal	6 T. Watt	1.0				
Wallace	5					
Ogunjobi . Sullivan	4					
Watt	4					
. Adams Sr.	3					
Herbig	3					
Leal Benton	3 2					
. Golden	2					
Peterson	2					
. Roberts	2 2					
. Watts . Riley	1					
		STEEL	SEPTEMBER 24, 202 ERS @ LAS VEGAS R W 23-18	3 AIDERS		
TOP TACKLERS	SACKS		INTS		ED FUMBLES	RECOVERED FUMBLES
	NO. PLAYER	NO. PLA	YER	NO. PLAYER	NO.	PLAYER
I. Fitzpatrick . Alexander	7 K. Benton		allace eterson	2		
. Wallace	6 M. Golden	1.0	terson			
Holcomb	5					
. Peterson	5					
Neal Roberts	4 3					
. Adams Sr.	2					
. Golden	2					
Kazee	2					
Leal Porter Jr.	2 2					
. Robinson	2					
Watt	2					
Benton	1					
						l
	1		OCTOBER 1, 2023			
Ogunjobi	·	STEE	LERS @ HOUSTON T L 30-6			
Ogunjobi TOP TACKLERS	SACKS		LERS @ HOUSTON T L 30-6 INTS	FORC	ED FUMBLES	RECOVERED FUMBLES
Ogunjobi TOP TACKLERS AYER	·	NO. PLA	LERS @ HOUSTON T L 30-6 INTS	FORC NO. PLAYER	ED FUMBLES No. 1	RECOVERED FUMBLES
Ogunjobi TOP TACKLERS AYER Fitzpatrick Roberts	NO. PLAYER 11 10		LERS @ HOUSTON T L 30-6 INTS	FORC	NO.	RECOVERED FUMBLES PLAYER
Ogunjobi TOP TACKLERS AYER Fitzpatrick Roberts Holcomb	NO. PLAYER 11 10 7		LERS @ HOUSTON T L 30-6 INTS	FORC NO. PLAYER	NO.	RECOVERED FUMBLES PLAYER
Ogunjobi TOP TACKLERS AYER Fitzpatrick Roberts Holcomb Peterson	NO. PLAYER SACKS PLAYER 7 5		LERS @ HOUSTON T L 30-6 INTS	FORC NO. PLAYER	NO.	RECOVERED FUMBLES PLAYER
Ogunjobi TOP TACKLERS AYER Fitzpatrick Roberts Holcomb Peterson Adams Sr.	NO. 11 10 7 5 5 4 4		LERS @ HOUSTON T L 30-6 INTS	FORC NO. PLAYER	NO.	RECOVERED FUMBLES PLAYER
TOP TACKLERS AYER Fitipatrick Roberts Holcomb Peterson Adams Sr. Alexander Benton	NO. PLAYER 11 10 7 5 4 4 4 4 4 4 4 4 4 4		LERS @ HOUSTON T L 30-6 INTS	FORC NO. PLAYER	NO.	RECOVERED FUMBLES
TOP TACKLERS AVER Fitzpatrick Roberts Holcomb Peterson Adams Sr. Alexander Benton Neal	NO. 11 11 10 7 5 4 4 4 4 4 4 4 4 4 4 4 4 4 4 4 4 4 4		LERS @ HOUSTON T L 30-6 INTS	FORC NO. PLAYER	NO.	RECOVERED FUMBLES
TOP TACKLERS AVER Fitzpatrick Roberts Holcomb Peterson Adams Sr. Alexander Benton Neal Ogunjobi	NO. 11 10 7 5 4 4 4 4 4 4 4 4 4 4 4 4 4 4 4 4 4 4		LERS @ HOUSTON T L 30-6 INTS	FORC NO. PLAYER	NO.	RECOVERED FUMBLES PLAYER
Ogunjobi TOP TACKLERS AYER Fitzpatrick Roberts Holcomb Peterson Adams Sr. Alexander Benton Neal Ogunjobi Wallace	NO. 11 10 7 5 4 4 4 4 4 4 4 4 4 4 4 4 4 4 4 4 4 4		LERS @ HOUSTON T L 30-6 INTS	FORC NO. PLAYER	NO.	RECOVERED FUMBLES
Ogunjobi TOP TACKLERS AYER Fitzpatrick Roberts Holcomb Peterson Adams Sr. Alexander Benton Neal Ogunjobi Wallace Highsmith Kazee	NO. 11 10 7 5 5 4 4 4 4 4 4 4 4 4 4 4 3 3 3 3		LERS @ HOUSTON T L 30-6 INTS	FORC NO. PLAYER	NO.	RECOVERED FUMBLES
Ogunjobi TOP TACKLERS LAYER Fitzpatrick Roberts Holcomb Peterson Adams Sr. Alexander Benton Neal Ogunjobi Wallace Highsmith Kazee Leal	NO. 11 11 11 17 5 4 4 4 4 4 4 4 4 4 4 4 4 4 4 4 4 4 4		LERS @ HOUSTON T L 30-6 INTS	FORC NO. PLAYER	NO.	RECOVERED FUMBLES
Ogunjobi TOP TACKLERS AYER Fitzpatrick Roberts Holcomb Peterson Adams Sr. Alexander Benton Neal Ogunjobi Wallace Highsmith Kazee	NO. 11 10 7 5 5 4 4 4 4 4 4 4 4 4 4 4 3 3 3 3		LERS @ HOUSTON T L 30-6 INTS	FORC NO. PLAYER	NO.	RECOVERED FUMBLES

		OCTOB Steelers vs. B	ER 8, 2023 ALTIMORE RAVENS 17-10	
TOP TACKLERS	SACKS		NTS FORCED FU	
PLAYER M. Fitzpatrick	9 T. Watt	NO. 2.0 J. Porter Jr.	NO. PLAYER 1 A. Highsmith	NO. PLAYER 1 D. Kazee
C. Holcomb	9 K. Alexander	1.0	L. Ogunjobi	1 T. Watt
. Roberts	8 A. Highsmith	1.0	C. Sullivan	1
. Alexander	6			
. Neal	5			
. Benton . Kazee	3			
. Wallace	3			
I. Adams Sr.	2			
. Highsmith	2			
Loudermilk	2			
. Porter Jr.	2 2			
. Sullivan . Watt	2			
. Ogunjobi	1			
P. Peterson	1			
. Watts	1	00700	TD 00 0000	
		W	ER 22, 2023 OS ANGELES RAMS 24-17	
TOP TACKLERS	SACKS		NTS FORCED FU	MBLES RECOVERED FUMBLES
LAYER 1. Fitzpatrick	NO. PLAYER 11 N. Herbig	NO. 1.0 PLAYER T. Watt	NO. PLAYER	NO. PLAYER
i. Fitzpatrick . Holcomb	8 L. Ogunjobi	1.0 1. watt	. 1	
). Kazee	7			
M. Adams Sr.	4			
(. Neal	4			
. Ogunjobi	4 3			
. Alexander P. Peterson	3			
. Porter Jr.	3			
Roberts	3			
. Wallace	3			
N. Herbig	2			
A. Highsmith	2 2			
). Leal C. Sullivan	1			
. Watt	1			
Levier. J. Holcomb K. Neal J. Kazee Ogunjobi J. Porter Jr. Roberts M. Adams Sr. A. Highsmith M. Golden G. Alexander M. Fitzpatrick M. Killebrew Loudermilk Peterson S. Sullivan T. Watt K. Watt K. Benton H. Herbitg L. Leal	No. 1	NO. 1.5 0.5 0.5 0.5	1 K. Alexander N. Herbig	NO. 1 C. Holcomb 1 K. Neal
		NOVEM STEELERS VS. 1 W	BER 2, 2023 Ennessee Titans 20-16	
TOP TACKLERS	SACKS		NTS FORCED FU	MBLES RECOVERED FUMBLES
Roberts	9 A. Highsmith	NO. PLAYER 2.0 K. Alexander	NO. PLAYER	NU. PLATER
C. Neal	7 M. Golden	1.0		
. Heyward	6 T. Watt	1.0		
. Ogunjobi	5			
. Highsmith . Kazee	4			
). Kazee [*] . Watt	4			
P. Peterson	3			
J. Porter Jr.	3			
). Rush	3			
K. Alexander	2			
K. Benton	2			
C. Holcomb	2 2			
). Leal . Loudermilk	2			



			ST	DECEMBER 7, 20 EELERS VS. NEW ENGLA L 21-18	23 ND PATRIC	ots	
TOP TACKLERS PLAYER N. Herbig	NO. 6 6	SACKS PLAYER C. Heyward	NO. 1.0 1.0	INTS PLAYER M. Walker	NO. 1	FORCED FUMBLES PLAYER NO.	RECOVERED FUMBLES PLAYER NO.
C. Heyward E. Roberts M. Fitzpatrick	6	E. Roberts	1.0				
T. Watt B. Martinez	5						
J. Porter Jr. D. Kazee	4						
P. Peterson M. Walker	3						
M. Adams Sr. A. Highsmith	2						
L. Ogunjobi K. Benton	1						
M. Robinson T. Thompson	1						
L. Wallace A. Watts	1						

DATE	OPPONENT	TT	SOLO	ASST	SACKS	SACK YDS	INTS	INT YDS	PD	DTD	DS	TFL	QBH	FF	FR
9/10	San Francisco	67	43	24	3	17.0	0	0.0	5	0	0	5	7	3	1
9/18	Cleveland	79	56	23	6	25.0	1	30.0	8	2	0	9	11	3	3
9/24	at Las Vegas	57	41	16	4	31.0	3	0.0	6	0	0	5	8	0	0
10/1	at Houston	70	39	31	0	0.0	0	0.0	4	0	0	3	6	1	0
10/8	Baltimore	61	43	18	4	26.0	1	0.0	6	0	1	6	6	3	2
10/22	at L.A. Rams	61	36	25	2	12.0	1	24.0	2	0	0	4	4	0	0
10/29	Jacksonville	67	50	17	3	21.0	1	7.0	2	0	0	5	6	2	2
11/2	Tennessee	59	35	24	4	27.0	1	0.0	6	0	0	6	10	0	0
11/12	Green Bay	57	39	18	1	6.0	2	62.0	7	0	0	5	5	0	0
11/19	at Cleveland	70	42	28	1	2.0	1	0.0	6	0	0	5	4	0	0
11/26	at Cincinnati	39	28	11	4	30.0	1	6.0	6	0	0	4	5	1	0
12/3	Arizona	64	39	25	2	13.0	0	0.0	3	0	0	5	5	1	0
12/7	New England	56	35	21	2	18.0	1	30.0	3	0	0	5	2	0	0
12/16	at Indianapolis										-	-			
12/23	Cincinnati		-				-			-	-	-			
12/31	at Seattle	-	-		-					-	-	-			
1/7	at Baltimore										-	-			
	2023 TOTALS	807	526	281	36	228.0	13	159.0	64	2	1	67	79	14	8

	AMERICAN FOOT	BALL CONFERENCE				
	TOTAL	OFFENSE	DACC	TOTAL	DEFENSE	DACC
altimore Ravens	TOTAL 3	RUSH *1	PASS 9	TOTAL 2	RUSH 6	PASS 3
uffalo Bills	2	4	3	7	9	6
incinnati Bengals	10	15	7	16	12	14
leveland Browns	9	3	11	*1	5	*1
enver Broncos	11	5	14	15	16	12
	5	12	2	10	4	13
ouston Texans						
dianapolis Colts		7	8	13	14	9
acksonville Jaguars		11	5	12	2	16
ansas City Chiefs	4	8	4	4	10	4
as Vegas Raiders	15	16	10	8	13	5
os Angeles Chargers		13	6	14	8	15
iami Dolphins	*1	2	*1	6	3	7
ew England Patriots	14	10	13	5	*1	8
ew York Jets	16	14	16	3	15	2
ittsburgh Steelers	13	6	15	11	11	10
ennessee Titans	12	9	12	9	7	11
	NATIONAL FOOT	BALL CONFERENCE				
		OFFENSE			DEFENSE	
	TOTAL	RUSH	PASS	TOTAL	RUSH	PASS
rizona Cardinals	14	6	14	12	15	6
tlanta Falcons	8	4	12	5	8	5
arolina Panthers	15	12	15	2	11	*1
hicago Bears	12	2	13	6	2	12
allas Cowboys	3	7	*1	*1	7	2
etroit Lions	2	3	3	8	5	10
reen Bay Packers	10	10	10	10	16	-
os Angeles Rams		8	6	9	9	11
innesota Vikings		14	4	4	3	- 7
ew Orleans Saints	7	11	8	7	13	3
ew York Giants		9	16	13	14	ç
niladelphia Eagles		5	7	11	4	14
ın Francisco 49ers		*1	2	3	*1	8
eattle Seahawks	•	15	9	15	12	13
ampa Bay Buccaneers		16	11	14	6	15
Jackington Commanders						16
/ashington Commanders	9	13	5	16	10	16
ashington Commanders	9				10	16
ashington Commanders	9 NATIONAL FO	13 OTBALL LEAGUE OFFENSE	5	16	10 DEFENSE	
	9 NATIONAL FO	13 OTBALL LEAGUE OFFENSE RUSH	5 PASS	16 TOTAL	DEFENSE RUSH	PASS
rizona Cardinals	9 NATIONAL FO	13 OTBALL LEAGUE OFFENSE RUSH 9	5 PASS 30	16 TOTAL 23	DEFENSE RUSH 30	PASS
rizona Cardinalstlanta Falcons	9 NATIONAL FOO TOTAL 26 15	13 OTBALL LEAGUE OFFENSE RUSH 9 6	5 PASS 30 21	16 TOTAL 23 11	DEFENSE RUSH 30 15	PASS 13
rizona Cardinals	9 NATIONAL FOO TOTAL 26 15 6	13 OTBALL LEAGUE OFFENSE RUSH 9 6 *1	5 PASS 30 21 19	16 TOTAL 23 11 2	DEFENSE RUSH 30 15 12	PASS 13
rizona Cardinals lanta Falcons altimore Ravens Uffalo Bills	9 NATIONAL FOO TOTAL 26 15 6 5	13 OTBALL LEAGUE OFFENSE RUSH 9 6 *1	5 PASS 30 21 19 5	16 TOTAL 23 11 2 14	10 DEFENSE RUSH 30 15 12 19	PASS 13 9 4
rizona Cardinals Llanta Falcons altimore Ravens Urfalo Bills arolina Panthers	9 NATIONAL FOO TOTAL 26 15 6 5 30	13 OTBALL LEAGUE OFFENSE RUSH 9 6 *1 10 21	5 PASS 30 21 19 5 31	16 TOTAL 23 11 2 14 4	10 DEFENSE RUSH 30 15 12 19 22	PASS 13 9 4 11
rizona Cardinals Llanta Falcons altimore Ravens Urfalo Bills arolina Panthers	9 NATIONAL FOO TOTAL 26 15 6 5 30 21	13 OTBALL LEAGUE OFFENSE RUSH 9 6 *1 10 21 4	5 PASS 30 21 19 5	16 TOTAL 23 11 2 14	10 DEFENSE RUSH 30 15 12 19 22 2	PASS 13 9 4 11 3 23
rizona Cardinals lanta Falcons sultimore Ravens uffalo Bills arolina Panthers hicago Bears ncinnati Bengals	9 NATIONAL FOO TOTAL 26 15 6 5 30 21 22	13 OTBALL LEAGUE OFFENSE RUSH 9 6 *1 10 21 4 31	5 PASS 30 21 19 5 31 26 16	16 TOTAL 23 11 2 14 4 12 31	10 DEFENSE RUSH 30 15 12 19 22 2 24	PASS 13 9 4 11 3 23 27
rizona Cardinals lanta Falcons sultimore Ravens uffalo Bills arolina Panthers hicago Bears ncinnati Bengals	9 NATIONAL FOO TOTAL 26 15 6 5 30 21 22	13 OTBALL LEAGUE OFFENSE RUSH 9 6 *1 10 21 4	5 PASS 30 21 19 5 31 26	16 TOTAL 23 11 2 14 4 12	10 DEFENSE RUSH 30 15 12 19 22 2	PASS 13 9 4 11 3 23 27
rizona Cardinalstlanta Falcons	9 NATIONAL FOO TOTAL 26 15 6 5 30 21 22 19	13 OTBALL LEAGUE OFFENSE RUSH 9 6 *1 10 21 4 31	5 PASS 30 21 19 5 31 26 16	16 TOTAL 23 11 2 14 4 12 31	10 DEFENSE RUSH 30 15 12 19 22 2 24	PASS 13 9 4 11 3 23 27 *1
rizona Cardinals Llanta Falcons altimore Ravens Uffalo Bills arolina Panthers hicago Bears ncinati Bengals eveland Browns	9 NATIONAL FO TOTAL 26 15 6 5 30 21 22 19 4	13 OTBALL LEAGUE OFFENSE RUSH 9 6 *1 10 21 4 31 7	5 PASS 30 21 19 5 31 26 16 23	16 TOTAL 23 11 2 14 4 12 31 *1	10 DEFENSE RUSH 30 15 12 19 22 2 24 11	PASS 13 9 4 11 3 23 27 *1
rizona Cardinals Ilanta Falcons Iltimore Ravens Iffalo Bills arolina Panthers hicago Bears ncinnati Bengals eveland Browns Ilalas Cowboys	9 NATIONAL FOI TOTAL 26 15 6 5 30 21 22 19 4 24	13 OTBALL LEAGUE OFFENSE RUSH 9 6 *1 10 21 4 31 7	5 PASS 30 21 19 5 31 26 16 23 2	16 TOTAL 23 11 2 14 4 12 31 *1 3	10 DEFENSE RUSH 30 15 12 19 22 2 24 11 13	PASS 13 9 4 111 3 23 27 *1
izona Cardinals lanta Falcons Iltimore Ravens Iffalo Bills arolina Panthers nicago Bears ncinnati Bengals eveland Browns Illas Cowboys enter Broncos etroit Lions	9 NATIONAL FO TOTAL 26 15 6 5 30 21 22 19 4 24 3	13 OTBALL LEAGUE OFFENSE RUSH 9 6 *1 10 21 4 31 7 11 13	5 PASS 30 21 19 5 31 26 16 23 2 27	16 TOTAL 23 11 2 14 4 12 31 *1 3 30	10 DEFENSE RUSH 30 15 12 19 22 2 24 11 13 32	PASS 13 9 4 11 3 23 27 *1 5 24
izona Cardinals Ilanta Falcons Iltimore Ravens Iffalo Bills Irarolina Panthers Ilicago Bears Incinati Bengals Eveland Browns Ilalas Cowboys Enver Broncos Entoit Lions Even Bay Packers	9 NATIONAL FO TOTAL 26 15 6 5 30 21 22 19 4 24 24 3 18	13 OTBALL LEAGUE OFFERSE RUSH 9 6 *1 10 21 4 31 7 11 13 5 19	5 PASS 30 21 19 5 31 26 16 23 2 27 7 18	16 TOTAL 23 11 2 14 4 12 31 *1 3 30 15	10 DEFENSE RUSH 30 15 12 19 22 2 4 11 13 32 9 31	PASS 13 9 4 111 3 23 27 *1
rizona Cardinals lanta Falcons Julimore Ravens Juffalo Bills Julimore Ravens Julimore Ravens Julimore Ravens Julimore Ravens Julimore Ravens Julimore Ravens Julimore Ravens Julimore Ravens Julimore Ravens Julimore Ravens Julimore Ravens Julimore Ravens Julimore Ravens Julimore Ravens	9 NATIONAL FO TOTAL 26 15 6 5 30 21 22 19 4 4 24 3 18 9	13 OFBALL LEAGUE OFFENSE RUSH 9 6 *1 10 21 4 31 7 11 13 5 19 25	5 30 21 19 5 31 26 16 23 2 27 7 18 4	16 TOTAL 23 111 2 14 4 12 31 *1 3 00 15	10 DEFENSE RUSH 30 15 12 19 22 2 4 11 13 32 9 31 8	PASS 13 9 4 111 3 23 27 *1 8 24 19 8 26
izona Cardinals Ilanta Falcons Iltimore Ravens Iffalo Bills Irodina Panthers Inicago Bears Incinnati Bengals Ileveland Browns Illas Cowboys Il	9 NATIONAL FO TOTAL 26 15 6 5 30 21 22 19 4 24 3 18 9 14	13 OTBALL LEAGUE OFFENSE RUSH 9 6 *1 10 21 4 31 7 11 13 5 19 25 16	5 PASS 30 21 19 5 31 26 16 23 2 27 7 18	16 TOTAL 23 11 2 14 4 12 31 *1 3 30 15 19 20 25	10 DEFENSE RUSH 30 15 12 19 22 2 4 11 13 32 9 31	PASS 13 13 14 11 13 22 27 *** 19 8 20 11
izona Cardinals Ilanta Falcons Iltimore Ravens Iffalo Bills Irarolina Panthers Ilicago Bears Incinati Bengals Eveland Browns Ilalas Cowboys Enver Broncos Entroit Lions Even Bay Packers Duston Texans Idianapolis Colts Ecksonville Jaguars	9 NATIONAL FO TOTAL 26 15 6 5 30 21 22 19 4 24 24 3 18 9 14 11	13 OTBALL LEAGUE OFFERSE RUSH 9 6 *1 10 21 4 31 7 11 13 5 19 25 16 24	5 PASS 30 21 19 5 31 26 16 23 2 27 7 18 4 17 9	16 TOTAL 23 11 2 14 4 12 31 *1 3 00 15 19 20 25 24	10 DEFENSE RUSH 30 15 12 19 22 2 4 11 13 32 9 31 8 26 T 4	PASS 13 9 4 111 3 23 27 *1 8 24 19 8 26 17 31
izona Cardinals lanta Falcons Julimore Ravens Juffalo Bills Julimore Ravens Juffalo Bills Julimore Ravens Juli	9 NATIONAL FO TOTAL 26 15 6 5 30 21 22 19 4 24 3 18 9 14 11 7	133 OTBALL LEAGUE OFFENSE RUSH 9 6 *1 10 21 4 31 7 11 13 5 19 25 16 24 17	5 PASS 30 21 19 5 31 26 16 23 2 27 7 18 4 17	16 TOTAL 23 111 2 14 4 12 31 *1 3 30 15 19 20 25 24 6	10 DEFENSE RUSH 30 15 12 19 22 2 24 11 13 32 9 31 8 26 T 4 20	PASS 13 9 24 11 9 24 19 19 26 17 31
izona Cardinals lanta Falcons litimore Ravens Iffalo Bills roolina Panthers iicago Bears ncinnati Bengals eveland Browns illas Cowboys never Broncos trioti Lions een Bay Packers usunna Desarra dianapolis Colts cksonville Jaguars insas City Chiefs s Vegas Raiders	9 NATIONAL FO TOTAL 26 6 5 30 21 22 19 4 4 24 3 18 9 14 11 7 29	13 OTBALL LEAGUE OFFENSE RUSH 9 6 *1 10 21 4 31 7 11 13 5 19 25 16 24 17 32	5 PASS 30 21 19 5 31 26 16 23 2 27 7 18 4 17 9 6 22	16 TOTAL 23 11 2 14 4 12 31 **1 3 30 15 19 20 25 24 6 16	10 DEFENSE RUSH 30 15 12 19 22 2 4 11 13 32 9 31 8 26 T 4 20 25	PASS 133 9 1 1 1 1 1 1 1 1 1 1 1 1 1 1 1 1 1
izona Cardinals Ilanta Falcons Iltimore Ravens Iffalo Bills Irarolina Panthers Ilcago Bears Incinati Bengals Illas Cowboys I	9 NATIONAL FO TOTAL 26 15 6 5 30 21 22 19 4 24 3 18 9 14 11 7 29 17	13 OTBALL LEAGUE OFFERSE RUSH 9 6 *1 10 21 4 31 7 11 13 5 19 25 16 24 17 32 26	5 PASS 30 21 19 5 31 26 16 23 2 27 7 18 4 17 9 6 22 10	16 TOTAL 23 11 2 14 4 12 31 *1 3 30 15 19 20 25 24 6 16 29	10 DEFENSE RUSH 30 15 12 19 22 24 11 13 32 9 31 8 26 T 4 20 25 16	PASS 133 1 1 1 1 1 1 1 1 1 1 1 1 1 1 1 1 1
izona Cardinals lanta Falcons Iltimore Ravens Iffalo Bills Intolina Panthers Incipant Bengals Illia Cowboys Illia Cowboys Interest Bengals Interest Bengals Interest Bengals Illia Cowboys Illia Cowboys Interest Bengals Illia Cowboys Interest Bengals Illia Cowboys Illia Cowboys Illia Cowboys Interest Bengals Illia Cowboys Il	9 NATIONAL FO TOTAL 26 15 6 5 30 21 22 19 4 24 3 18 9 14 11 7 29 17	13 OTBALL LEAGUE OFFENSE RUSH 9 6 *1 10 21 4 31 7 11 13 5 19 25 16 24 17 32 26 12	5 PASS 30 21 19 5 31 12 26 16 23 2 27 7 18 4 17 9 6 22 10 12	16 TOTAL 23 111 2 14 4 12 31 *1 3 30 15 19 20 25 24 6 16 29 18	10 DEFENSE RUSH 30 15 12 19 22 2 24 11 13 32 9 31 8 26 T 4 20 25 16	PASS 133 5 1 1 1 1 1 1 1 1 1 1 1 1 1 1 1 1 1
izona Cardinals lanta Falcons litimore Ravens Iffalo Bills orolina Panthers licago Bears Incinnati Bengals eveland Browns allas Cowboys enver Broncos stroit Lions een Bay Packers Juston Texans dianapolis Colts ccksonville Jaguars Insas City Chiefs Is Vegas Raiders Is Angeles Chargers I	9 NATIONAL FO TOTAL 26 6 5 30 21 22 19 4 24 3 18 9 14 11 7 7 29 17 10 *1	13 OTBALL LEAGUE OFFENSE RUSH 9 6 *1 10 21 4 31 7 11 13 5 19 25 16 24 17 32 26 12 2	5 PASS 30 21 19 5 31 16 23 2 7 7 18 4 17 9 6 22 10 12 *1	16 TOTAL 23 11 2 14 4 12 31 **1 3 30 15 19 20 25 24 6 16 29 18	10 DEFENSE RUSH 30 15 12 19 22 2 4 11 13 32 9 31 8 26 T 4 20 25 16 17 7	PASS 131 111 111 111 111 111 111 111 111 1
izona Cardinals lanta Falcons Iltimore Ravens Iffalo Bills Irrolina Panthers Ilicago Bears Incinnati Bengals Illas Cowboys Illas	9 NATIONAL FO TOTAL 26 15 6 5 30 21 12 22 19 4 24 3 18 9 14 11 7 29 17 10 *1 12	133 OTBALL LEAGUE OFFENSE RUSH 9 6 *1 10 21 4 31 7 11 13 5 19 25 16 24 17 32 24 17 22 26 12 27	5 PASS 30 21 19 5 31 26 16 23 2 27 7 18 4 17 9 6 6 22 10 12 *1 8	16 TOTAL 23 111 2 14 4 12 31 *1 3 00 15 19 20 25 24 6 16 29 18 9 10	10 DEFENSE RUSH 30 15 12 19 22 2 24 11 13 32 9 31 8 26 T 4 20 25 16 17 7	PASS 133 9 2 2 2 2 2 2 2 2 2 2 2 2 2 2 2 2 2 2
izona Cardinals Ilanta Falcons Iltimore Ravens Iffalo Bills Irrolina Panthers Inicago Bears Incinnati Bengals Illiance Weeland Browns Illiance Cowboys Illiance Broncos Introli Lions Interest Bay Packers Interest Bay Pac	9 NATIONAL FO TOTAL 26 5 30 21 22 19 4 24 3 18 9 14 11 7 29 17 10 *1 12 28	13 OTBALL LEAGUE OFFENSE RUSH 9 6 *1 10 21 4 31 7 11 13 5 19 25 16 24 17 32 26 12 2 27 22	5 PASS 30 21 19 5 31 26 16 23 2 27 7 18 4 17 9 6 22 10 12 *1 8 25	16 TOTAL 23 111 2 14 4 12 31 *1 3 30 15 19 20 25 24 6 16 29 18 9 10 8	10 DEFENSE RUSH 30 15 12 19 22 2 4 11 13 32 9 31 8 26 T 4 20 25 16 17 7 5 3	PASSS 133 13 13 13 13 13 13 13 13 13 13 13 13
izona Cardinals Ilanta Falcons Iltimore Ravens Iffalo Bills Irarolina Panthers Ilicago Bears Incinalti Bengals Illians	9 NATIONAL FO TOTAL 26 6 5 30 21 22 19 4 24 3 18 9 14 11 7 7 29 17 10 *1 12 28 13	13 OTBALL LEAGUE OFFENSE RUSH 9 6 *1 10 21 4 31 7 11 13 5 19 25 16 24 17 32 26 12 27 22 20	5 PASS 30 21 119 5 31 26 16 23 2 27 7 18 4 17 9 6 22 10 12 *1 8 25 14	16 TOTAL 23 11 2 14 4 12 31 **1 3 30 15 19 20 25 24 6 16 29 18 9 10 8 13	10 DEFENSE RUSH 30 15 12 19 22 2 4 11 13 32 9 31 8 26 T 4 20 25 16 17 7 5 3 26 T	PASS 133 15 11 11 15 15 15 15 15 15 15 15 15 15
sizona Cardinals Ilanta Falcons Iltimore Ravens Iffalo Bills Irolina Panthers Inciago Bears Incinnati Bengals Illias Cowboys I	9 NATIONAL FO TOTAL 26 15 6 5 30 21 12 22 19 4 24 3 18 9 14 11 7 29 17 10 *1 12 28 13 31	133 OTBALL LEAGUE OFFENSE RUSH 9 6 *1 10 21 4 31 7 11 13 5 19 25 16 24 17 32 26 11 2 2 27 22 20 114	5 PASS 30 21 19 5 31 26 6 23 2 7 7 18 4 17 9 6 22 10 12 *1 8 25 14 32	16 TOTAL 23 111 2 14 4 12 31 *1 3 30 15 19 20 25 24 6 16 29 18 9 10 8 13	10 DEFENSE RUSH 30 15 12 19 22 2 24 11 13 32 9 31 8 26 T 4 20 25 16 17 7 5 3 26 T 29	PASS 133 111 35 223 277 ** ** * * * * * * * * * * * * * * *
sizona Cardinals Ilanta Falcons Iltimore Ravens Iffalo Bills Irolina Panthers Inciago Bears Incinnati Bengals Illias Cowboys I	9 NATIONAL FO TOTAL 26 15 6 5 30 21 22 19 4 4 24 3 18 9 14 11 7 29 17 10 *1 12 28 13 31 31 32	13 OTBALL LEAGUE OFFENSE RUSH 9 6 *1 10 21 4 31 7 11 13 5 19 25 16 24 17 32 26 16 12 27 22 20 14 30	5 PASS 30 21 19 5 31 26 16 23 2 27 7 18 4 17 9 6 22 10 12 *1 8 25 14 32 29	16 TOTAL 23 111 2 14 4 12 31 *1 3 30 15 19 20 25 24 6 16 29 18 9 10 8 13 26 5	10 DEFENSE RUSH 30 15 12 19 22 2 4 11 13 32 9 31 8 26 T 4 20 25 16 17 7 5 3 26 T	PASS 133 5 24 111 32 22 27 **† \$ \$ 20 20 20 21 111 111 111 111 111 111 111
izona Cardinals Ilanta Falcons Iltimore Ravens Iffalo Bills Irrolina Panthers Inicago Bears Incinnati Bengals Illiance Weeland Browns Illiance Cowboys Illiance Sowboys Illiance	9 NATIONAL FO TOTAL 26 15 6 5 30 21 12 22 19 4 24 3 18 9 14 11 7 29 17 10 *1 12 28 13 31	133 OTBALL LEAGUE OFFENSE RUSH 9 6 *1 10 21 4 31 7 11 13 5 19 25 16 24 17 32 26 11 2 2 27 22 20 114	5 PASS 30 21 19 5 31 26 6 23 2 7 7 18 4 17 9 6 22 10 12 *1 8 25 14 32	16 TOTAL 23 111 2 14 4 12 31 *1 3 30 15 19 20 25 24 6 16 29 18 9 10 8 13	10 DEFENSE RUSH 30 15 12 19 22 2 24 11 13 32 9 31 8 26 T 4 20 25 16 17 7 5 3 26 T 29	PASS 133 5 24 111 32 22 27 **† \$ \$ 20 20 20 21 111 111 111 111 111 111 111
izona Cardinals Ilanta Falcons Ilanta Falcons Iltimore Ravens Iffalo Bills Iradina Panthers Ilicago Bears Incinati Bengals Illas Cowboys Illas	9 NATIONAL FO TOTAL 26 15 6 5 30 21 22 19 4 4 24 3 18 9 14 11 7 29 17 10 *1 12 28 13 31 31 32	13 OTBALL LEAGUE OFFENSE RUSH 9 6 *1 10 21 4 31 7 11 13 5 19 25 16 24 17 32 26 16 12 27 22 20 14 30	5 PASS 30 21 19 5 31 26 16 23 2 27 7 18 4 17 9 6 22 10 12 *1 8 25 14 32 29	16 TOTAL 23 111 2 14 4 12 31 **1 3 30 15 19 20 25 24 6 16 29 18 9 10 8 13 26 5	DEFENSE RUSH 30 15 12 19 22 24 11 13 32 9 31 8 26 T 4 20 25 16 17 7 5 3 26 T 29 28	PASS 133 5 4 111 6 6 100 100 111 111 111 111 111 111
rizona Cardinals lanta Falcons altimore Ravens Iffalo Bills arrolina Panthers niciago Bears ncinnati Bengals eveland Browns allas Cowboys enver Broncos etroit Lions even Bay Packers nouston Texans dianapolis Colts ccksonville Jaguars nasas City Chiefs is Vegas Raiders so Angeles Chargers so Angeles Rams iami Dolphins innesota Vikings ew England Patriots ew Orleans Saints ew Ork Jets iliadelphia Eagles ttsburgh Steelers	9 NATIONAL FO TOTAL 26 15 6 5 30 21 12 22 19 4 24 3 18 9 14 11 7 29 17 10 **1 12 28 13 31 32 8 27	133 OTBALL LEAGUE OFFENSE RUSH 9 6 *1 10 21 4 31 7 11 13 5 19 25 16 24 17 32 26 12 2 27 22 20 14 30 8 15	5 PASS 30 21 19 5 31 26 6 23 2 27 7 18 4 17 9 6 22 10 12 *1 8 25 14 32 29 13 28	16 TOTAL 23 111 2 14 4 12 31 *1 3 30 15 19 20 25 24 6 16 29 18 9 10 8 13 26 5 22 21	10 DEFENSE RUSH 30 15 12 19 22 2 4 11 13 32 9 31 8 26 T 4 20 25 16 17 7 5 3 26 T 29 28 6 21	PASS 133 1 2 2 2 2 2 2 2 2 2 2 2 2 2 2 2 2 2
izona Cardinals Ilanta Falcons Iltimore Ravens Iffalo Bills Irardina Panthers Incianal Bengals Illimore Ravens	9 NATIONAL FO TOTAL 26 15 6 5 30 21 22 19 4 4 24 3 18 9 14 11 7 7 29 17 10 *1 12 28 13 31 32 8 27 2	13 OTBALL LEAGUE OFFENSE RUSH 9 6 *1 10 21 4 31 7 11 13 5 19 25 16 24 17 32 26 16 12 2 2 27 27 22 20 14 30 8 8 15	5 PASS 30 21 19 5 31 26 16 23 2 27 7 18 4 17 9 6 22 10 12 *1 8 25 14 32 29 13 28 3	16 TOTAL 23 111 2 14 4 12 31 **1 3 30 15 19 20 25 24 6 16 29 18 9 10 8 13 26 5 5 22 21 7	10 DEFENSE RUSH 30 15 12 19 22 24 11 13 32 9 31 8 26 T 4 20 25 16 17 7 5 3 26 T 29 28 6 21 *1	PASS 13 13 15 15 15 15 15 15 15 15 15 15 15 15 15
izona Cardinals lanta Falcons Iltimore Ravens Iffalo Bills Irolina Panthers Ilciago Bears Incinnati Bengals Illias Cowboys Ill	9 NATIONAL FO TOTAL 26 15 6 5 30 21 12 22 19 4 24 3 18 9 14 11 7 29 17 10 *1 12 28 13 31 32 8 27 2 20	13 OTBALL LEAGUE OFFENSE RUSH 9 6 *1 10 21 4 31 7 11 13 5 19 225 16 24 17 32 26 12 27 22 20 14 30 8 15 3	5 PASS 30 21 19 5 31 26 6 23 2 7 7 18 4 17 9 6 22 27 10 12 *1 8 25 14 32 29 13 28 3 15	16 TOTAL 23 111 2 14 4 12 31 *1 3 30 15 19 20 25 24 6 16 29 18 9 10 8 13 26 5 22 21 7	10 DEFENSE RUSH 300 15 12 19 22 2 4 11 13 32 9 31 8 26 T 7 7 7 5 3 26 T 29 28 6 21 *11 23	PASS 133 13
izona Cardinals lanta Falcons soltimore Ravens Iffalo Bills arrolina Panthers nicago Bears ncinnati Bengals eveland Browns allas Cowboys enver Broncos ettroit Lions even Bay Packers nouston Texans dianapolis Colts acksonville Jaguars ansas City Chiefs sis Vegas Raiders sos Angeles Chargers sos Angeles Rams iami Dolphins innesota Vikings ew England Patriots ew Orleans Saints ew York Giants ew York Jets siladelphia Eagles ttsburgh Steelers in Francisco 49ers estale Seahawks inna Bay Buccaneers infalosio Bills interes and interes a	9 NATIONAL FO TOTAL 26 15 6 5 30 21 22 19 4 24 3 18 9 14 11 7 29 17 10 *1 12 28 13 31 32 8 27 2 2 20 23	133 OTBALL LEAGUE OFFENSE RUSH 9 6 *1 10 21 4 31 7 11 13 5 19 25 16 24 17 32 26 12 2 27 22 20 14 30 8 15 3 28	5 PASS 30 21 19 5 31 26 6 23 2 27 7 18 4 17 9 6 22 10 12 *1 8 25 14 32 29 13 28 3 15 20	16 TOTAL 23 111 2 14 4 12 31 *1 3 30 15 19 20 25 24 6 16 29 18 9 10 8 13 26 5 22 21 7 28 27	10 DEFENSE RUSH 30 15 12 19 22 2 24 11 13 32 9 31 8 26 T 4 20 25 16 17 7 5 3 26 T 29 28 6 21 *1 23	PASS 13 1 1 1 1 1 1 1 1 1 1 1 1 1 1 1 1 1
rizona Cardinals lanta Falcons altimore Ravens Iffalo Bills arrolina Panthers niciago Bears ncinnati Bengals eveland Browns allas Cowboys enver Broncos etroit Lions even Bay Packers nouston Texans dianapolis Colts ccksonville Jaguars nasas City Chiefs is Vegas Raiders so Angeles Chargers so Angeles Rams iami Dolphins innesota Vikings ew England Patriots ew Orleans Saints ew Ork Jets iliadelphia Eagles ttsburgh Steelers	9 NATIONAL FO TOTAL 26 15 6 5 30 21 12 22 19 4 24 3 18 9 14 11 7 29 17 10 *1 12 28 13 31 32 8 27 2 20	13 OTBALL LEAGUE OFFENSE RUSH 9 6 *1 10 21 4 31 7 11 13 5 19 225 16 24 17 32 26 12 27 22 20 14 30 8 15 3	5 PASS 30 21 19 5 31 26 6 23 2 7 7 18 4 17 9 6 22 27 10 12 *1 8 25 14 32 29 13 28 3 15	16 TOTAL 23 111 2 14 4 12 31 *1 3 30 15 19 20 25 24 6 16 29 18 9 10 8 13 26 5 22 21 7	10 DEFENSE RUSH 300 15 12 19 22 2 4 11 13 32 9 31 8 26 T 7 7 7 5 3 26 T 29 28 6 21 *11 23	160 PASS 133 134 141 111 111 111 111 111 111 111

NFL												
		OFF	ENSE		DEFENSE							
				*POINTS				*POINTS				
WEEK	TOTAL	RUSH	PASS	SCORED	TOTAL	RUSH		SCORED				
1	27	T-31	15	30	29	30	21	T-25				
2	31	31	18	26	30	32	16	T-23				
3	27	30	17	22	28	T-30	22	T-19				
4	29	29 25		T-25	30	29	26	23				
5	30	30	27	T-29	30	28	24	17				
7	31	28	25	T-26	30	28	25	T-17				
8	30	28	25	29	30	27	24	18				
9	29	25	25	29	31	29	25	13				
10	28	20	29	26	28	25	27	T-11				
11	28	16 31		28	27	23	23	7				
12	26	T-14	28	28	25 22		24	5				
13	26	14	28	28	21	22	19	6				
14	27	15	28	27	21 21		21	7				
15	-			-		-	-					
16	-		-	-		-	-					
17	-			-		-	-					
18	-			-		-						

*Points	per	game

AFC												
		OFF	ENSE		DEFENSE							
WEEK	TOTAL	RUSH	PASS	*POINTS SCORED	TOTAL	RUSH	PASS	*POINTS SCORED				
1	15	16	9	15	14	14	10	13				
2	15	16	10	12	15	16	8	T-12				
3	13	15	11	11	14	T-14	11	T-9				
4	14	14	11	T-12	14	14	13	12				
5	15	14	13	T-14	14	13	12	9				
7	15	14	12	13	14	14	12	T-9				
8	15	14	12	14	14	12	12	10				
9	14	12	12	14	15	13	13	9				
10	14	11	15	12	13	12	14	7				
11	14	8	16	14	13	11	11	5				
12	12	7	15	14	13	11	12	3				
13	12	7	15	14	11	11	10	4				
14	13	6	15	13	11	11	10	4				
15	-		-	-		-	-	-				
16	-		-	-		-	-	-				
17	-		-	-		-	-	-				
18	-		-			-		-				

I	09/10	09/18	09/24	10/01	10/08	10/22	10/29	11/02	11/12	11/19	11/26	12/03	12/07	10/16	12/22	12/31	01/07	
			@	@		@				@	@			@		@	@	
FIRST DOWNS	SF	CLE	LV	HOU	BAL	LAR	JAX	TEN	GB	CLE	CIN	ARI	NE	IND	CIN	SEA	BAL	Totals
FIRST DOWNS Total	15	9	17	12	17	17	17	22	21	12	22	18	18					217
Rushing	3	3	5	7	6	8	4	10	12	8	6	4	5					81
Passing	9	6	10	4	11	9	12	9	6	4	15	13	10					118
Penalty	3	0	2	1	0	0	1	3	3	0	1	1	3					18
THIRD DOWNS																		
Attempts	15	14	15	14	15	12	12	12	13	14	17	11	14					178
Converted	5 33.3%	4 28.6%	6 40.0%	6 42.9%	6 40.0%	4 33.3%	3 25.0%	6 50.0%	4 30.8%	3 21.4%	8 47.1%	4 36.4%	3 21.4%					62 34.8%
Percentage	33.3%	20.0%	40.0%	42.9%	40.0%	33.3%	23.0%	30.0%	30.0%	21.4/0	47.1%	30.4%	21.4%					34.0%
FOURTH DOWNS Attempts	3	0	0	1	0	1	2	0	1	1	0	1	3					13
Converted	1	0	0	Ö	0	i	0	0	i	i	0	ò	1					5
Percentage	33.3%	0	0	0.0%	Ō	100.0%	0.0%	0	100.0%	100.0%	Ō	0.0%	33.3%					38.5%
TOT. OFFENSE																		
Net Yards	239	255	333	225	289	300	261	326	324	249	421	317	264					3,803
Plays	61	53	60	56	65	56	64	60	60	57	68	58	66					784
Avg./Play	3.9	4.8	5.6	4.0	4.4	5.4	4.1	5.4	5.4	4.4	6.2	5.5	4.0					4.9
RUSHING	41	FF	105	114	87	0.0	70	166	205	172	153	130	82					1 ///
Net Yards Rush. Att.	41 10	55 21	105 31	114 25	87 30	86 29	70 18	166 30	205 36	1/2 26	153 33	130 31	82 28					1,466 348
Avg./Att.	4.1	2.6	3.4	4.6	2.9	3.0	3.9	5.5	5.7	6.6	4.6	4.2	2.9					4.2
PASSING																		
Net Yards	198	200	228	111	202	214	191	160	119	77	268	187	182					2,337
Attempts	46	30	28	28	32	25	43	30	23	28	33	27	36					409
Completions	31	15	16	18	18	17	25	19	14	15	24	18	22					252
Intercepted	2	1	0	1	0	0	2	0	0	0	0	0	1					7
Gross Yards	232 5.0	222	235 1.0	132 3.0	224 3.0	230 2.0	211 3.0	160 0.0	126 1.0	106 3.0	278 2.0	187 0.0	190 2.0					2,533 27.0
Sacked Yards Lost	34	2.0	7	21	22	16	20	0.0	7	29	10	0.0	8					196
ADVANCES	34			- 21		10	- 20	- 0			10	- 0	- 0					170
Rushes	10	21	31	25	30	29	18	30	36	26	33	31	28					348
Completions	31	15	16	18	18	17	25	19	14	15	24	18	22					252
Totals	41	36	47	43	48	46	43	49	50	41	57	49	50					600
Total Drives	11	14	13	10	12	11	12	9	10	13	10	10	14					149
PENALTIES											_							
Number	6	5	6	2	3	8	6	10	3	6	5	9	1					70
Yards	60	31	45	18	30	76	52	80	27	46	55	77	5					602
FUMBLES Number	0	1	0	2	1	1	2	0	0	0	1	2	1					11
Lost	0	1	0	0	i	0	0	0	0	0	i	1	0					4
PUNTING											<u> </u>						-	
Yards	254	320	323	238	257	218	257	200	224	355	172	179	267					3,264
Punts	6	7	6	5	6	5	6	4	5	9	4	4	6					73
Net Avg.	35.5	40.0	46.5	40.8	37.3	43.6	37.2	48.3	42.4	35.3	33.0	38.8	41.2					39.7
Gross Avg.	42.3	45.7	53.8	47.6	42.8	43.6	42.8	50.0	44.8	39.4	43.0	44.8	44.5					44.7
SCORING	-	0.0		,	17	0.4	10	00	00	10	1.	10	10					040
Points	7 0	26 7	23 7	6 0	17 0	24 0	10 0	20 7	23 7	10 0	16 0	10 3	18 3					210 34
Q1 Q2	7	9	6	0	3	3	3	3	10	0	3	0	7					54 54
Q2 Q3	Ó	3	10	6	0	7	7	3	3	7	7	0	Ó					53
Q4	0	7	0	0	14	14	0	7	3	3	6	7	8					69
ОТ	0	0	0	0	0	0	0	0	0	0	0	0	0					0
TD Rushing	0	0	0	0	0	3	0	1	2	1	1	0	1					9
TD Passing	1 0	1 0	2	0	1 0	0	1 0	1 0	0	0	0	1 0	1 0					9
TD KO Returns TD Punt Returns	0	0	0	0	0	0	0	0	0	0	0	0	0					0
TD Sp. Teams	0	0	0	0	0	0	0	0	0	0	0	0	0					0
TD Def. Returns	Ö	2	0	0	Ö	0	0	0	0	0	0	Ö	0					2
FG Attempts	0	2	3	2	3	1	2	2	3	1	3	2	1					25
FG Made	0	2	3	2	3	1	1	2	3	1	3	1	1					23
Safety	0	0	0	0	1	0	0	0	0	0	0	0	0					1
2-Pt Attempts	0	1 0	0	0	1 0	0	0	0	0	0	0	0	1 1					3 1
2-Pt Made Time of Possession	22:37	24:32	30:03	27:25	29:46	28:14	25:44	28:51	30:33	28:33	0 37:17	30:43	32:19					376:37
Time of Fussession	22.07	27.02	30.03	27.23	27.70	20.14	20.74	20.01	30.00	20.00	37.17	30.73	32.13					5,0.07

	09/10	09/18	09/24	10/01	10/08	10/22	10/29	11/02	11/12	11/19	11/26	12/03	12/07	12/16	12/23	12/31	01/07	
	SF	CLE	@ LV	@ HOU	BAL	@ LAR	JAX	TEN	GB	@ CLE	@ CIN	ARI	NE	@ IND	CIN	@ SEA	@ BAL	Totals
FIRST DOWNS	- 01	OLL		1100	DAL	LAIN	UAA	ILIV	OD	OLL	Olit	AIN	146	1140	OIII	OLA	DAL	roturs
Total	22	20	19	24	19	19	20	23	17	20	10	18	14					245
Rushing	8	7	4	9	7	8	6	5	3	7	0	8	3					75
Passing	13	12	12	14	11	8	11	12	13	10	9	7	11					143
Penalty	1	1	3	1	1	3	3	6	1	3	1	3	0					27
THIRD DOWNS																		
Attempts	13	16	13	12	14	16	13	13	16	17	10	17	13					183
Converted	6	5	4	6	5	9	6	3	8	4	2	10	4					72
Percentage	46.2%	31.3%	30.8%	50.0%	35.7%	56.3%	46.2%	23.1%	50.0%	23.5%	20.0%	58.8%	30.8%					39.3%
FOURTH DOWNS																		
Attempts	1	2	2	1	2	0	0	2	2	1	0	0	0					13
Converted	1	0	1	Ó	0	ō	0	1	2	1	ō	Ō	ō					6
Percentage	100.0%	0.0%	50.0%	0.0%	0.0%	ō	ō	50.0%	100.0%	100.0%	ō	ō	ō					46.2%
																		101210
TOT. OFFENSE Net Yards	391	408	362	451	335	354	377	340	399	259	222	282	303					4.483
Plays	66	81	67	69	67	62	65	68	65	73	41	63	55					842
	5.9	5.0	5.4	6.5	5.0	5.7	5.8	5.0	6.1	3.5	5.4	4.5	5.5					5.3
Avg./Play	0.7	0.0	0.7	0.0	0.0	0.7	0.0	0.0	0.1	0.0	0.4	7.0	0.0					0.0
RUSHING New Yeards	188	198	69	139	125	135	106	105	116	96	25	150	81					1,533
Net Yards	34	35	19	38	25	31	30	25	24	29	25 11	38	25					364
Rush. Att.	5.5	5.7	3.6	3.7	5.0	4.4	3.5	4.2	4.8	3.3	2.3	3.9	3.2					364 4.2
Avg./Att.	5.5	J./	3.0	3./	J.U	4.4	3.3	4.2	4.8	ა.ა	2.3	3.9	o.Z					4.2
PASSING																		
Net Yards	203	210	293	312	210	219	271	235	283	163	197	132	222					2,950
Attempts	29	40	44	31	38	29	32	39	40	43	26	23	28					442
Completions	19	22	28	17	22	14	24	22	21	24	19	13	19					264
Intercepted	0	1	3	0	1	1	1	1	2	1	1	0	1					13
Gross Yards	220	235	324	312	236	231	292	262	289	165	227	145	240					3,178
Sacked	3.0	6.0	4.0	0.0	4.0	2.0	3.0	4.0	1.0	1.0	4.0	2.0	2.0					36.0
Yards Lost	17	25	31	0	26	12	21	27	6	2	30	13	18					228
ADVANCES																		
Rushes	34	35	19	38	25	31	30	25	24	29	11	38	25					364
Completions	19	22	28	17	22	14	24	22	21	24	19	13	19					264
Totals	53	57	47	55	47	45	54	47	45	53	30	51	44					628
Total Drives	12	15	12	10	12	10	11	9	11	12	10	10	13					147
PENALTIES																		
Number	11	8	7	8	2	5	6	7	5	1	5	6	7					78
Yards	85	81	60	63	20	40	72	51	32	10	36	51	59					660
FUMBLES																		
Number	3	4	1	2	4	0	2	0	2	0	1	2	0					21
Lost	ī	3	Ó	0	2	ō	2	0	0	ō	Ó	0	ō					8
PUNTING	·																-	
Yards	134	238	262	114	154	208	131	171	179	380	251	252	395					2,869
Punts	3	5	5	3	5	4	3	3	4	8	6	5	9					63
Net Avg.	44.0	40.8	47.4	35.0	29.2	43.5	37.0	52.7	39.8	38.6	38.2	44.2	38.3					40.2
Gross Avg.	44.7	47.6	52.4	38.0	30.8	52.0	43.7	57.0	44.8	47.5	41.8	50.4	43.9					45.5
	77.7	47.0	UZ.4	00.0	00.0	02.0	70.7	07.0	77.0	47.3	71.0	JU	70.7					70.0
SCORING	30	22	18	30	10	17	20	16	19	13	10	24	21					250
Points	10	3	7	10	7	0	6	3	7	7	0	3	7					70
Q1	10	3 11	0	6	3	9	3	10	6	3	7	7	14					89
Q2	7	8	0	0	0	8	8	3	6	0	0	7	0					47
Q3	3	8	11	14	0	0	3	0	0	3	3	7	0					47
Q4	0	0	0	0	0	0	0	0	0	0	0	0	0					0
OT TD Durching	1	1	0	0	1	1	0	1	0	1	0	2	0					8
TD Rushing	2	1	2	3	0	1	1	0	2	0	1	1	3					17
TD Passing	0	0	0	0	0	0	0	0	0	0	0	0	0					0
TD KO Returns	0	0	0	0	0	0	0	0	0	0	0	0	0					0
TD Punt Returns	0	0	0	0	0	0	0	0	0	0	0	0	0					0
TD Sp. Teams	•	0	0	-	-	0	0	0	0	0	0	-	0					0
TD Def. Returns	0		1	0	0		4	•	2			0						U 27
FG Attempts	3	3 2		3	1	3	4	3	2	2	1	1	0					2/
FG Made	3		1	3		1		3			1		0					
Safety	0	0	0	0	0	0	0	0	0	0	0	0	0					0
2-Pt Attempts	0	2	1	0	0	1	1	0	0	0	0	0	0					5
2-Pt Made	0	2	1	0	0	1	1	0	0	0	0	0	0					5
Time of Possession	37:23	35:28	29:57	32:35	30:14	31:46	34:16	31:09	29:27	31:27	22:43	29:17	27:41					403:23

		2023 REGULAR SEASON - DEFENSIVE TAKEAW	ΔVS			
DATE	OPPONENT	TAKEAWAY	QTR.	SCORE	YD-LINE	RESULT
09/10	San Francisco	T. Watt FR (T. Watt FF)	3	7-27	PIT-46	Downs
09/18	Cleveland	A. Highsmith INT (D. Watson)	1	7-0	CLV-30	TD
		L. Ogunjobi FR (M. Adams Sr. FF)	1	7-3	PIT-42	Fumble
		D. Kazee FR (C. Holcomb FF)	4	19-22	PIT-44	Punt
		T. Watt FR (A. Highsmith FF)	4	26-22	CLV-16	TD
09/24	at Las Vegas	L. Wallace INT (J. Garoppolo)	2	7-7	PIT-31	FG
		P. Peterson INT (J. Garoppolo) L. Wallace INT (J. Garoppolo)	3 4	16-7 23-18	PIT-19 LV-31	TD EOG
10/01	at Houston	None	4	23-10	LV-31	EUG
,					DIE 40	
10/08	Baltimore	D. Kazee FR (L. Ogunjobi FF) J. Porter Jr. INT (L. Jackson: touchback)	2	0-10 8-10	PIT-48 PIT-(-4)	FG TD
		T. Watt FR (A. Highsmith FF)	4	14-10	BLT-36	FG
10/22	at L.A. Rams	T. Watt INT (M. Stafford)	3	3-9	LA-31	TD
10/29	Jacksonville	C. Holcomb FR (K. Alexander FF)	1	0-6	PIT-29	Punt
10/29	Jacksonville	D. Kazee INT (T. Lawrence)	2	0-6	PIT-(-5)	FG
		K. Neal FR (N. Herbig FF)	3	3-9	PIT-36	Punt
11/02	Tennessee	K. Alexander INT (W. Levis: touchback)	4	20-16	PIT-(-1)	EOG
11/12	Green Bay	K. Neal INT (J. Love)	4	23-19	PIT-(-8)	Punt
	•	D. Kazee INŤ (J. Lové)	4	23-19	PIT-2	EOG
11/19	at Cleveland	C. Sullivan INT (D. Thompson-Robinson)	3	7-10	PIT-23	Punt
11/26	at Cincinnati	T. Thompson INT (J. Browning)	3	3-7	PIT-15	TD
12/03	Arizona	None				
12/07	New England	M. Walker INT (B. Zappe)	3	10-21	NE-46	Downs
12/16	·		-	-		-
12/23		-	-	-	-	-
12/31	<u> </u>	-				-
01/07		_	-	-		-

	20	023 REGULAR SEASON - OFFENSIVE GIVEAWAYS	3			
DATE	OPPONENT	TAKEAWAY	QTR.	SCORE	YD-LINE	RESULT
09/10	San Francisco	K. Pickett INT (C. Ward) K. Pickett INT (T. Hufanga)	1 4	0-7 7-27	SF-43 SF-26	FG FG
09/18	Cleveland	K. Pickett INT (G. Delpit) G. Olszewski fumble (D. Ward FF; G. Delpit FR)	1 1	7-3 7-3	PIT-19 PIT-37	Missed FG TD
09/24	at Las Vegas	None				
10/01	at Houston	K. Pickett INT (S. Nelson)	1	0-7	HST-22	FG
10/08	Baltimore	None				
10/22	at L.A. Rams	None				
10/29	Jacksonville	M. Trubisky INT (A. Wingard) M. Trubisky INT (A. Johnson)	4 4	10-17 10-20	JAX-41 JAX-6	FG EOG
11/02	Tennessee	None				
11/12	Green Bay	None				
11/19	at Cleveland	None				
11/26	at Cincinnati	J. Warren fumble (Z. Carter FF; D. Turner II FR)	1	0-0	CIN-11	Punt
12/03	Arizona	M. Trubisky fumble (D. Stills FR)	3	3-10	PIT-21	TD
12/07	New England	M. Trubisky INT (J. Peppers)	2	3-7	PIT-43	TD
12/16		=		-		-
12/23		=	-	-	-	-
12/31		=		-		-
01/07		=	-	-	-	-

		2023 REGULAR SEASON - SPECIAL TEAMS/MISC GIVE	AWAYS			
DATE	OPPONENT	TAKEAWAY	QTR.	SCORE	YD-LINE	RESULT
10/08	Baltimore	G. Olszewski fumble (J. Moon FF; K. Seymour	4	8-10	PIT-27	INT

	2023 REGULAR SEAS	ON - TURNOVERS
Offense:	10 Giveaways 34 Points (3 TD, 4 FG)	Ratio
Defense:	21 Takeaways 53 Points (6 TD, 4 FG)	+10 (21 takes, 11 gives)
Special Teams:	1 Giveaway 0 Points (0 TD, 0 FG)	Points Off Turnovers Ratio
	0 Takeaways 0 Points (0 TD, 0 FG)	+19 (53 scored, 34 allowed)

		FOR	CED TURNO	VERS		TURN	OVERS CON	VERTED		OUTO	OME
DATE	OPPONENT	FUM	INTS	TOTAL	TD	FG	PTS.	PTS. PCT.	TD PCT.	NET DIFF.	RESULT
09/10	Pittsburgh	1	0	1	0	0	0	0.0	0.0	-1	L
09/10	San Francisco	0	2	2	0	2	6	100.0	0.0	+1	W
00/40	Pittsburgh	3	1	4	2	0	14	50.0	100.0	+2	W
09/18	Cleveland	1	1	2	1	0	8	50.0	100.0	-2	L
09/24	Pittsburgh	0	3	3	1	1	10	66.7	50.0	+3	W
09/24	at Las Vegas	0	0	0	0	0	0	0.0	0.0	-3	L
10/01	Pittsburgh	0	0	0	0	0	0	0.0	0.0	-1	L
10/01	at Houston	0	1	1	0	1	3	100.0	0.0	+1	W
10/08	Pittsburgh	2	1	3	1	2	12	100.0	33.3	+2	W
10/08	Baltimore	1	0	1	0	0	0	0.0	0.0	-2	L
10/00	Pittsburgh	0	1	1	1	0	7	100.0	100.0	+1	W
10/22	at L.A. Rams	0	0	0	0	0	0	0.0	0.0	-1	L
10/00	Pittsburgh	2	1	3	0	1	3	33.3	0.0	+1	L
10/29	Jacksonville	0	2	2	0	1	3	50.0	0.0	-1	W
11/02	Pittsburgh	0	1	1	0	0	0	0.0	0.0	+1	W
11/02	Tennessee	0	0	0	0	0	0	0.0	0.0	-1	L
11/12	Pittsburgh	0	2	2	0	0	0	0.0	0.0	+2	W
11/12	Green Bay	0	0	0	0	0	0	0.0	0.0	-2	L
11/19	Pittsburgh	0	1	1	0	0	0	0.0	0.0	+1	L
11/19	at Cleveland	0	0	0	0	0	0	0.0	0.0	-1	W
11/26	Pittsburgh	0	1	1	1	0	7	100.0	100.0	0	W
11/20	at Cincinnati	1	0	1	0	0	0	0.0	0.0	0	L
12/03	Pittsburgh	0	0	0	0	0	0	0.0	0.0	-1	L
12/03	Arizona	1	0	1	1	0	7	100.0	100.0	+1	W
12/07	Pittsburgh	0	1	1	0	0	0	0.0	0.0	0	L
12/0/	New England	0	1	1	1	0	7	100.0	100.0	0	W
12/16		-	-	-	-	-	-	-			-
12/23		_	-	-	-	-	-	-	-	-	-
12/31		-	-	-	-	-	-	-	-	-	-
TBD		-	-	-			-	-			
	STEELERS	8	13	21	6	4	53	47.6	60.0	+10	7-6
	OPPONENTS	4	7	11	3	4	34	63.6	42.9	-10	6-7

DACCINO.													
PASSING:			Mag	01100		CONN	IOR HEY	WARD		13.150		01/0/0	
DATE OPP.	ATT	СМР	YDS	CMP%	Y/A	Y/C	עו	ID%	INT	INT%	LG	SK/YD	RATE
09/10 San Francisco	0	0	0	0.0%	0.0	0.0	0	0.0%	0	0.0%	0	0/0	0.0
09/18 Cleveland	0	0	0	0.0%	0.0	0.0	0	0.0%	0	0.0%	0	0/0	0.0
09/24 at Las Vegas	0	0	0	0.0%	0.0	0.0	0	0.0%	0	0.0%	0	0/0	0.0
10/01 at Houston	0	0	0	0.0%	0.0	0.0	0	0.0%	0	0.0%	0	0/0	0.0
10/08 Baltimore	0	0	0	0.0%	0.0	0.0	0	0.0%	0	0.0%	0	0/0	0.0
10/22 at L.A. Rams	0	0	0	0.0%	0.0	0.0	0	0.0%	0	0.0%	0	0/0	0.0
10/29 Jacksonville	0	0	0	0.0%	0.0	0.0	0	0.0%	0	0.0%	0	0/0	0.0
11/02 Tennessee	0	0	0	0.0%	0.0	0.0	0	0.0%	0	0.0%	0	0/0	0.0
11/12 Green Bay	0	0	0	0.0%	0.0	0.0	0	0.0%	0	0.0%	0	0/0	0.0
11/19 at Cleveland	0	0	0	0.0%	0.0	0.0	0	0.0%	0	0.0%	0	0/0	0.0
11/26 at Cincinnati	0	0	0	0.0%	0.0	0.0	0	0.0%	0	0.0%	0	0/0	0.0
12/03 Arizona	0	0	0	0.0%	0.0	0.0	0	0.0%	0	0.0%	0	0/0	0.0
12/07 New England	1	0	0	0.0%	0.0	0.0	0	0.0%	0	0.0%	0	0/0	39.6
	<u> </u>			0.0%	0.0	0.0		0.0%		0.070		0,0	07.0
12/16 at Indianapolis													
12/23 Cincinnati													
12/31 at Seattle													
01/07 at Baltimore													
TOTALS	1	0	0	0.0%	0.0	0.0	0	0.0%	0	0.0%	0	0/0	39.6
PASSING:						KEN	INY PICK	FTT					
DATE OPP.	ATT	CMP	YDS	CMP%	Y/A	Y/C	TD	TD%	INT	INT%	LG	SK/YD	RATE
		21							2				
09/10 San Francisco	46	31	232	67.4%	5.0	7.5	1	2.2%	2	4.3%	31	5/34	68.4
09/18 Cleveland	30	15	222	50.0%	7.4	14.8	1	3.3%	1	3.3%	71t	2/22	71.8
09/24 at Las Vegas	28	16	235	57.1%	8.4	14.7	2	7.1%	0	0.0%	72t	1/7	108.5
10/01 at Houston	23	15	114	65.2%	5.0	7.6	0	0.0%	1	4.3%	32	3/21	59.0
10/08 Baltimore	32	18	224	56.3%	7.0	12.4	1	3.1%	0	0.0%	41t	3/22	88.5
10/22 at L.A. Rams	25	17	230	68.0%	9.2	13.5	0	0.0%	0	0.0%	39	2/16	97.1
10/29 Jacksonville	16	10	73	62.5%	4.6	7.3	0	0.0%	0	0.0%	16	1/5	73.2
11/02 Tennessee	30	19	160	63.3%	5.3	8.4	1	3.3%	0	0.0%	32	0/0	88.2
11/12 Green Bay	23	14	126	60.9%	5.5	9.0	0	0.0%	0	0.0%	28	1/7	75.6
11/19 at Cleveland	28	15	106	53.6%	3.8	7.1	0	0.0%	0	0.0%	14	3/29	62.5
11/26 at Cincinnati	33	24	278	72.7%	8.4	11.6	0	0.0%	0	0.0%	43	2/10	97.8
12/03 Arizona	10	7	70	70.0%	7.0	10.0	0	0.0%	0	0.0%	38	0/0	89.6
12/07 New England		•					INACTIVE					-, -	
12/16 at Indianapolis													
12/23 Cincinnati													
12/23 Cincinnati 12/31 at Seattle													
12/23 Cincinnati 12/31 at Seattle 01/07 at Baltimore													
12/23 Cincinnati 12/31 at Seattle	324	201	2,070	62.0%	6.4	10.3	6	1.9%	4	1.2%	72T	23/173	81.4
12/23 Cincinnati 12/31 at Seattle 01/07 at Baltimore	324	201	2,070	62.0%	6.4	10.3	6	1.9%	4	1.2%	72T	23/173	81.4
12/23 Cincinnati 12/31 at Seattle 01/07 at Baltimore	324	201	2,070	62.0%	6.4				4	1.2%	72T	23/173	81.4
12/23 Cincinnati 12/31 at Seattle 01/07 at Baltimore TOTALS PASSING:		201 CMP	2,070 YDS	62.0% CMP%	6.4 Y/A		ON RUDO		4 INT	1.2% INT%	72T		81.4 RATE
12/23 Cincinnati 12/31 at Seattle 01/07 at Baltimore TOTALS PASSING: DATE OPP.	324 ATT				6.4 Y/A	MAS		DLPH TD%				23/173 SK/YD	
12/23 Cincinnati 12/21 at Seattle 01/07 at Baltimore TOTALS PASSING: DATE OPP. 09/10 San Francisco					6.4 Y/A	MAS Y/C	ON RUDO TD NACTIVE	DLPH TD% LIST					
12/23 Cincinnati 12/31 at Seattle 01/07 at Baltimore TOTALS PASSING: DATE OPP. 09/10 San Francisco 09/18 Cleveland					6.4 Y/A	MAS Y/C ON I	ON RUDO TD NACTIVE	DLPH TD% LIST LIST					
12/23 Cincinnati 12/31 at Seattle 01/07 at Baltimore TOTALS PASSING: DATE OPP. 09/10 San Francisco 09/18 Cleveland 09/24 at Las Vegas					6.4 Y/A	MAS Y/C ON I	ON RUDO TD NACTIVE NACTIVE NACTIVE	DLPH TD% LIST LIST LIST					
12/23 Cincinnati 12/31 at Seattle 01/07 at Baltimore TOTALS PASSING: DATE OPP. 09/10 San Francisco 09/18 Cleveland 09/24 at Las Vegas 10/01 at Houston					6.4 Y/A	MAS Y/C ON I ON I	ON RUDO TD NACTIVE NACTIVE NACTIVE	DLPH TD% LIST LIST LIST LIST					
12/23 Cincinnati 12/31 at Seattle 01/07 at Baltimore TOTALS PASSING: DATE OPP. 09/10 San Francisco 09/24 at Las Vegas 10/01 at Houston 10/08 Baltimore					6.4 Y/A	MAS Y/C ON I ON I ON I	ON RUDO TD NACTIVE NACTIVE NACTIVE NACTIVE	DLPH TD% LIST LIST LIST LIST LIST					
12/23 Cincinnati 12/31 at Seattle 01/07 at Baltimore TOTALS PASSING: DATE OPP. 09/10 San Francisco 09/18 Cleveland 09/24 at Las Vegas 10/01 at Houston 10/08 Baltimore 10/02 at L.A. Rams					6.4 Y/A	MAS Y/C ON I ON I ON I ON I	ON RUDO TD NACTIVE NACTIVE NACTIVE NACTIVE NACTIVE	DLPH TD% LIST LIST LIST LIST LIST LIST					
12/23 Cincinnati 12/31 at Seattle 01/07 at Baltimore TOTALS PASSING: DATE OPP. 09/10 San Francisco 09/24 at Las Vegas 10/01 at Houston 10/08 Baltimore					6.4 Y/A	MAS Y/C ON I ON I ON I ON I ON I	ON RUDO TD NACTIVE NACTIVE NACTIVE NACTIVE NACTIVE NACTIVE	DLPH TD% LIST LIST LIST LIST LIST LIST LIST					
12/23 Cincinnati 12/31 at Seattle 01/07 at Baltimore TOTALS PASSING: DATE OPP. 09/10 San Francisco 09/18 Cleveland 09/24 at Las Vegas 10/01 at Houston 10/08 Baltimore 10/02 at L.A. Rams					6.4 Y/A	MAS Y/C ON I ON I ON I ON I ON I	ON RUDO TO NACTIVE NACTIVE NACTIVE NACTIVE NACTIVE NACTIVE	DLPH TD% LIST LIST LIST LIST LIST LIST LIST LIST					
12/23 Cincinnati 12/31 at Seattle 01/07 at Baltimore TOTALS PASSING: DATE OPP. 09/10 San Francisco 09/24 at Las Vegas 10/01 at Houston 10/08 Baltimore 10/22 at L.A. Rams 10/29 Jacksonville 11/02 Tennessee					6.4 Y/A	MAS Y/C ON I ON I ON I ON I ON I	ON RUDO TD NACTIVE NACTIVE NACTIVE NACTIVE NACTIVE NACTIVE	DLPH TD% LIST LIST LIST LIST LIST LIST LIST LIST					
12/23 Cincinnati 12/31 at Seattle 01/07 at Baltimore TOTALS PASSING: DATE OPP. 09/10 San Francisco 09/18 Cleveland 09/24 at Las Vegas 10/01 at Houston 10/08 Baltimore 10/22 at L.A. Rams 10/29 Jacksonville 11/02 Tennessee 11/12 Green Bay					6.4 Y/A	MAS Y/C ON I ON I ON I ON I ON I	ON RUDO TD NACTIVE NACTIVE NACTIVE NACTIVE NACTIVE NACTIVE NACTIVE NACTIVE NACTIVE NACTIVE	DLPH TD% LIST LIST LIST LIST LIST LIST LIST LIST					
12/23 Cincinnati 12/31 at Seattle 01/07 at Baltimore TOTALS PASSING: DATE OPP. 09/10 San Francisco 09/18 Cleveland 09/24 at Las Vegas 10/01 at Houston 10/08 Baltimore 10/22 at La A Rams 10/29 Jacksonville 11/02 Tennessee 11/12 Green Bay 11/19 at Cleveland					6.4 Y/A	MAS Y/C ON I ON I ON I ON I ON I ON I ON I	ON RUDO TD NACTIVE NACTIVE NACTIVE NACTIVE NACTIVE NACTIVE NACTIVE NACTIVE NACTIVE NACTIVE NACTIVE NACTIVE NACTIVE	DLPH TD% LIST LIST LIST LIST LIST LIST LIST LIST					
12/23 Cincinnati 12/31 at Seattle 01/07 at Baltimore TOTALS PASSING: DATE OPP. 09/10 San Francisco 09/18 Cleveland 09/24 at Las Vegas 10/01 at Houston 10/08 Baltimore 10/22 at L.A. Rams 10/29 Jacksonville 11/02 Tennessee 11/12 Green Bay 11/19 at Cleveland 11/26 at Cincinnati					6.4 Y/A	MAS Y/C ON I ON I ON I ON I ON I ON I	ON RUDO TD NACTIVE NACTIVE NACTIVE NACTIVE NACTIVE NACTIVE NACTIVE NACTIVE NACTIVE NACTIVE NACTIVE NACTIVE NACTIVE NACTIVE	DLPH TD% LIST LIST LIST LIST LIST LIST LIST LIS					
12/23 Cincinnati 12/31 at Seattle 01/07 at Baltimore TOTALS PASSING: DATE OPP. 09/10 San Francisco 09/18 Cleveland 09/24 at Las Vegas 10/01 at Houston 10/02 at L.A. Rams 10/29 Jacksonville 11/02 Tennessee 11/12 Green Bay 11/19 at Cleveland 11/26 at Cincinnati 11/203 Arizona					6.4 Y/A	MAS Y/C ON I ON I ON I ON I ON I ON I	ON RUDO TO NACTIVE NACTIVE NACTIVE NACTIVE NACTIVE INACTIVE NACTIVE NACTIVE NACTIVE NACTIVE NACTIVE NACTIVE NACTIVE NACTIVE NACTIVE	DLPH TD% LIST LIST LIST LIST LIST LIST LIST LIST					
12/23 Cincinnati 12/31 at Seattle 01/07 at Baltimore TOTALS PASSING: DATE OPP. 09/10 San Francisco 09/18 Cleveland 09/24 at Las Vegas 10/01 at Houston 10/08 Baltimore 10/22 at L.A. Rams 10/29 Jacksonville 11/02 Tennessee 11/12 Green Bay 11/19 at Cleveland 11/26 at Cincinnati					6.4 Y/A	MAS Y/C ON I ON I ON I ON I ON I ON I	ON RUDO TO NACTIVE NACTIVE NACTIVE NACTIVE NACTIVE INACTIVE NACTIVE NACTIVE NACTIVE NACTIVE NACTIVE NACTIVE NACTIVE NACTIVE NACTIVE	DLPH TD% LIST LIST LIST LIST LIST LIST LIST LIST					
12/23 Cincinnati 12/31 at Seattle 01/07 at Baltimore TOTALS PASSING: DATE OPP. 09/10 San Francisco 09/18 Cleveland 09/24 at Las Vegas 10/01 at Houston 10/02 at L.A. Rams 10/29 Jacksonville 11/02 Tennessee 11/12 Green Bay 11/19 at Cleveland 11/26 at Cincinnati 11/203 Arizona					6.4 Y/A	MAS Y/C ON I ON I ON I ON I ON I ON I	ON RUDO TO NACTIVE NACTIVE NACTIVE NACTIVE NACTIVE INACTIVE NACTIVE NACTIVE NACTIVE NACTIVE NACTIVE NACTIVE NACTIVE NACTIVE NACTIVE	DLPH TD% LIST LIST LIST LIST LIST LIST LIST LIST					
12/23 Cincinnati 12/31 at Seattle 01/07 at Baltimore TOTALS PASSING: DATE OPP. 09/10 San Francisco 09/18 Cleveland 09/24 at Las Vegas 10/01 at Houston 10/02 at L.A. Rams 10/29 Jacksonville 11/02 Tennessee 11/12 Green Bay 11/19 at Cleveland 11/26 at Cincinnati 12/03 Arizona 12/07 New England 12/16 at Indianapolis					6.4 Y/A	MAS Y/C ON I ON I ON I ON I ON I ON I	ON RUDO TO NACTIVE NACTIVE NACTIVE NACTIVE NACTIVE NACTIVE NACTIVE NACTIVE NACTIVE NACTIVE NACTIVE NACTIVE NACTIVE NACTIVE	DLPH TD% LIST LIST LIST LIST LIST LIST LIST LIST					
12/23 Cincinnati 12/31 at Seattle 01/07 at Baltimore TOTALS PASSING: DATE OPP. 09/10 San Francisco 09/18 Cleveland 09/24 at Las Vegas 10/01 at Houston 10/02 at L.A. Rams 10/29 Jacksonville 11/02 Tennessee 11/12 Green Bay 11/19 at Cleveland 11/26 at Cincinnati 12/03 Arizona 12/07 New England 12/16 at Indianapolis 12/23 Cincinnati					6.4 Y/A	MAS Y/C ON I ON I ON I ON I ON I ON I	ON RUDO TO NACTIVE NACTIVE NACTIVE NACTIVE NACTIVE NACTIVE NACTIVE NACTIVE NACTIVE NACTIVE NACTIVE NACTIVE NACTIVE NACTIVE	DLPH TD% LIST LIST LIST LIST LIST LIST LIST LIST					
12/23 Cincinnati 12/31 at Seattle 01/07 at Baltimore TOTALS PASSING: DATE OPP. 09/10 San Francisco 09/18 Cleveland 09/24 at Las Vegas 10/01 at Houston 10/08 Baltimore 10/22 at L.A. Rams 10/29 Jacksonville 11/02 Tennessee 11/12 Green Bay 11/19 at Cleveland 11/26 at Cincinnati 12/07 New England 12/16 at Indianapolis 12/13 at Seattle					6.4 Y/A	MAS Y/C ON I ON I ON I ON I ON I ON I	ON RUDO TO NACTIVE NACTIVE NACTIVE NACTIVE NACTIVE NACTIVE NACTIVE NACTIVE NACTIVE NACTIVE NACTIVE NACTIVE NACTIVE NACTIVE	DLPH TD% LIST LIST LIST LIST LIST LIST LIST LIST					
12/23 Cincinnati 12/31 at Seattle 01/07 at Baltimore TOTALS PASSING: DATE OPP. 09/10 San Francisco 09/18 Cleveland 09/24 at Las Vegas 10/01 at Houston 10/02 at L.A. Rams 10/29 Jacksonville 11/02 Tennessee 11/12 Green Bay 11/19 at Cleveland 11/26 at Cincinnati 12/03 Arizona 12/07 New England 12/16 at Indianapolis 12/23 Cincinnati 12/31 at Seattle 01/07 at Baltimore	ATT	CMP	YDS	CMP%	Y/A	MAS Y/C ON N ON N ON N ON N ON N ON N ON N ON	ON RUDO TO NACTIVE NACTIVE NACTIVE NACTIVE NACTIVE NACTIVE NACTIVE NACTIVE NACTIVE NACTIVE NACTIVE NACTIVE NACTIVE NACTIVE NACTIVE	DIPH TD% LIST LIST LIST LIST LIST LIST LIST LIST	INT	INT%	LG	SK/YD	RATE
12/23 Cincinnati 12/31 at Seattle 01/07 at Baltimore TOTALS PASSING: DATE OPP. 09/10 San Francisco 09/18 Cleveland 09/24 at Las Vegas 10/01 at Houston 10/08 Baltimore 10/22 at L.A. Rams 10/29 Jacksonville 11/02 Tennessee 11/12 Green Bay 11/19 at Cleveland 11/26 at Cincinnati 12/07 New England 12/16 at Indianapolis 12/13 at Seattle					6.4 Y/A	MAS Y/C ON I ON I ON I ON I ON I ON I	ON RUDO TO NACTIVE NACTIVE NACTIVE NACTIVE NACTIVE NACTIVE NACTIVE NACTIVE NACTIVE NACTIVE NACTIVE NACTIVE NACTIVE NACTIVE	DLPH TD% LIST LIST LIST LIST LIST LIST LIST LIST					
12/23 Cincinnati 12/31 at Seattle 01/07 at Baltimore TOTALS PASSING: DATE OPP. 09/10 San Francisco 09/18 Cleveland 09/24 at Las Vegas 10/01 at Houston 10/02 at L.A. Rams 10/29 Jacksonville 11/02 Tennessee 11/12 Green Bay 11/19 at Cleveland 11/26 at Cincinnati 12/03 Arizona 12/07 New England 12/16 at Indianapolis 12/23 Cincinnati 12/31 at Seattle 01/07 at Baltimore	ATT	CMP	YDS	CMP%	Y/A	MASS Y/C ON I ON I ON I ON I ON I ON I ON I ON I	ON RUDO TO NACTIVE NACTIVE NACTIVE NACTIVE NACTIVE NACTIVE NACTIVE NACTIVE NACTIVE NACTIVE NACTIVE NACTIVE NACTIVE NACTIVE NACTIVE NACTIVE NACTIVE NACTIVE OLD OLD OLD OLD OLD OLD OLD OLD OLD OLD	DLPH TD% LIST LIST LIST LIST LIST LIST LIST LIST	INT	INT%	LG	SK/YD	RATE
12/23 Cincinnati 12/31 at Seattle 01/07 at Baltimore TOTALS PASSING: DATE OPP. 09/10 San Francisco 09/18 Cleveland 09/24 at Las Vegas 10/01 at Houston 10/02 at LA. Rams 10/29 Jacksonville 11/02 Tennessee 11/12 Green Bay 11/19 at Cleveland 11/26 at Cincinnati 12/03 Arizona 12/07 New England 12/16 at Indianapolis 12/23 Cincinnati 12/31 at Seattle 01/07 at Baltimore TOTALS PASSING:	ATT	СМР	YDS	CMP%	V/A 0.0	MASS Y/C ON I ON I ON I ON I ON I ON I ON I ON I	ON RUDO TO NACTIVE NACTIVE NACTIVE NACTIVE NACTIVE NACTIVE NACTIVE NACTIVE NACTIVE NACTIVE NACTIVE NACTIVE NACTIVE NACTIVE NACTIVE	DLPH TD% LIST LIST LIST LIST LIST LIST LIST LIST	INT	INT% 0.0%	LG	SK/YD	0.0
12/23 Cincinnati 12/31 at Seattle 01/07 at Baltimore TOTALS PASSING: DATE OPP. 09/10 San Francisco 09/18 Cleveland 09/24 at Las Vegas 10/01 at Houston 10/02 at L.A. Rams 10/29 Jacksonville 11/02 Tennessee 11/12 Green Bay 11/19 at Cleveland 11/26 at Cincinnati 12/07 New England 12/16 at Indianapolis 12/23 Cincinnati 12/31 at Seattle 01/07 at Baltimore TOTALS	ATT	CMP	YDS	CMP%	Y/A	MAS Y/C ON I ON I ON I ON I ON I ON I ON I ON I	ON RUDO TO NACTIVE TO O	DLPH TD% LIST LIST LIST LIST LIST LIST LIST LIST	INT	INT%	LG	SK/YD	RATE
12/23 Cincinnati	ATT	СМР	YDS	CMP%	V/A 0.0	MASS Y/G ON J ON J ON J ON J ON J ON J ON J ON J	ON RUDO TD NACTIVE NACTIVE NACTIVE NACTIVE NACTIVE NACTIVE NACTIVE NACTIVE NACTIVE NACTIVE NACTIVE NACTIVE NACTIVE NACTIVE NACTIVE NACTIVE OB NACTIVE NACTIVE NACTIVE NACTIVE NACTIVE NACTIVE NACTIVE NACTIVE NACTIVE NACTIVE TO TPLAY (NO)	DLPH TD% LIST LIST LIST LIST LIST LIST LIST LIST	INT	INT% 0.0%	LG	SK/YD	0.0
12/23 Cincinnati 12/31 at Seattle 01/07 at Baltimore TOTALS PASSING: DATE OPP. 09/10 San Francisco 09/18 Cleveland 09/24 at Las Vegas 10/01 at Houston 10/02 at L.A. Rams 10/29 Jacksonville 11/02 Tennessee 11/12 Green Bay 11/19 at Cleveland 11/26 at Cincinnati 12/03 Arizona 12/07 New England 12/16 at Indianapolis 12/23 Cincinnati 12/13 at Seattle 01/07 at Baltimore TOTALS PASSING: DATE OPP. 09/10 San Francisco 09/18 Cleveland	ATT	СМР	YDS	CMP%	V/A 0.0	MAS Y/C ON I ON I ON I ON I ON I ON I ON I ON I	ON RUDO' TO TO MACTIVE	DLPH TD% LIST LIST LIST LIST LIST LIST LIST LIST	INT	INT% 0.0%	LG	SK/YD	0.0
12/23 Cincinnati	ATT	CMP 0	VDS 0	CMP% 0.0%	V/A 0.0	MASS Y/C ON I ON I ON I ON I ON I ON I ON I ON I	ON RUDOT TO NACTIVE NACTIVE NACTIVE NACTIVE NACTIVE NACTIVE NACTIVE NACTIVE NACTIVE NACTIVE NACTIVE NACTIVE NACTIVE TO TO TO TO TO TO TO TO TO TO TO TO TO	DLPH TD% LIST LIST LIST LIST LIST LIST LIST LIST	INT O O	INT% 0.0% INT%	LG	SK/YD O/O SK/YD	0.0
12/23 Cincinnati 12/31 at Seattle 01/07 at Baltimore TOTALS PASSING: DATE OPP. 09/10 San Francisco 09/18 Cleveland 09/24 at Las Vegas 10/01 at Houston 10/02 at L.A. Rams 10/29 Jacksonville 11/02 Tennessee 11/12 Green Bay 11/19 at Cleveland 11/26 at Cincinnati 12/03 Arizona 12/07 New England 12/13 at Seattle 01/07 at Baltimore TOTALS PASSING: DATE OPP. 09/10 San Francisco 09/18 Cleveland 09/24 at Las Vegas	ATT	СМР	YDS	CMP%	V/A 0.0	MASS Y/C ON I ON I ON I ON I ON I ON I ON I ON I	ON RUDUO TO TO NACTIVE NACTIVE NACTIVE NACTIVE NACTIVE NACTIVE NACTIVE NACTIVE NACTIVE NACTIVE NACTIVE NACTIVE NACTIVE TO TO TO TO TO TO TO TO TO TO TO TO TO	DLPH TD% LIST LIST LIST LIST LIST LIST LIST LIST	INT	INT% 0.0%	LG	SK/YD	0.0
12/23 Cincinnati 12/31 at Seattle 01/07 at Baltimore TOTALS PASSING: DATE OPP. 09/10 San Francisco 09/18 Cleveland 09/24 at Las Vegas 10/01 at Houston 10/02 at LA. Rams 10/29 Jacksonville 11/02 Tennessee 11/12 Green Bay 11/19 at Cleveland 11/26 at Cincinnati 11/27 Arizona 12/07 New England 12/16 at Indianapolis 12/23 Cincinnati 12/31 at Seattle 01/07 at Baltimore TOTALS PASSING: 09/18 Cleveland 09/24 at Las Vegas 10/01 San Francisco 09/18 Cleveland 09/24 at Las Vegas 10/01 at Houston 10/07 Baltimore	ATT	CMP 0	VDS 0	CMP% 0.0%	V/A 0.0	MASS Y/C ON I ON I ON I ON I ON I ON I ON I ON I	ON RUDOO TO NACTIVE NACTIVE NACTIVE NACTIVE NACTIVE NACTIVE NACTIVE NACTIVE NACTIVE NACTIVE NACTIVE NACTIVE NACTIVE NACTIVE NACTIVE NACTIVE THE NACTIVE THE NACTIVE THE THE THE THE THE THE THE THE THE TH	DLPH TD% LIST LIST LIST LIST LIST LIST LIST LIST	INT O O	INT% 0.0% INT%	LG	SK/YD O/O SK/YD	0.0
12/23 Cincinnati	ATT 0	0 CMP	0 YDS	0.0% CMP%	V/A 0.0 V/A 3.6	MASS Y/G ON II ON	ON RUDO TO TO NACTIVE NACTIVE NACTIVE NACTIVE NACTIVE NACTIVE NACTIVE NACTIVE NACTIVE NACTIVE TO TO TO TO TO TO TO TO TO TO TO TO TO	DLPH TD% LIST LIST LIST LIST LIST LIST LIST LIST	0 NT	0.0%	r. r.	0/0 SK/VD	0.0 RATE
12/23 Cincinnati 12/31 at Seattle 01/07 at Baltimore TOTALS PASSING: DATE OPP. 09/10 San Francisco 09/18 Cleveland 09/24 at Las Vegas 10/01 at Houston 10/02 at L.A. Rams 10/29 Jacksonville 11/02 Tennessee 11/12 Green Bay 11/19 at Cleveland 11/26 at Cincinnati 12/03 Arizona 12/07 New England 12/16 at Indianapolis 12/23 Cincinnati 12/31 at Seattle 01/07 at Baltimore TOTALS PASSING: DATE OPP. 09/10 San Francisco 09/24 at Las Vegas 10/12 Green Bay 11/19 Baltimore TOTALS PASSING: DATE OPP. 09/10 San Francisco 09/24 at Las Vegas 10/07 at Baltimore 10/08 Baltimore 10/08 Baltimore 10/08 Baltimore	ATT	CMP 0	VDS 0	CMP% 0.0%	V/A 0.0	MASS Y/C ON I ON I ON I ON I ON I ON I ON I ON I	ON RUDO TO NACTIVE NAC	DLPH TD% LIST LIST LIST LIST LIST LIST LIST LIST	INT O O	INT% 0.0% INT%	LG	SK/YD O/O SK/YD	0.0
12/23 Cincinnati	ATT 0	0 CMP	0 YDS	0.0% CMP%	V/A 0.0 V/A 3.6	MASS Y/C ON I ON I ON I ON I ON I ON I ON I ON I	ON RUDGE TO NACTIVE NACTIVE NACTIVE NACTIVE NACTIVE NACTIVE NACTIVE NACTIVE NACTIVE NACTIVE NACTIVE NACTIVE NACTIVE TO TF PLAY (NOI TF	DLPH TD\$ LIST LIST LIST LIST LIST LIST LIST LIST	0 NT	0.0%	r. r.	0/0 SK/VD	0.0 RATE
12/23 Cincinnati 12/31 at Seattle 01/07 at Baltimore TOTALS PASSING: DATE OPP. 09/10 San Francisco 09/18 Cleveland 09/24 at Las Vegas 10/01 at Houston 10/02 at L.A. Rams 10/29 Jacksonville 11/12 Green Bay 11/19 at Cleveland 11/26 at Cincinnati 12/03 Arizona 12/07 New England 12/16 at Indianapolis 12/23 Cincinnati 12/31 at Seattle 01/07 at Baltimore TOTALS PASSING: DATE OPP. 09/10 San Francisco 09/18 Cleveland 09/24 at Las Vegas 10/09 at Houston 10/08 Baltimore 10/09 Baltimore 10/09 Jacksonville 11/02 Tennessee	ATT 0	0 CMP	0 YDS	0.0% CMP%	V/A 0.0 V/A 3.6	MASS Y/C ON I ON I ON I ON I ON I ON I ON I ON I	ON RUDO TO NACTIVE NACTIVE NACTIVE NACTIVE NACTIVE NACTIVE NACTIVE NACTIVE NACTIVE NACTIVE NACTIVE NACTIVE NACTIVE NACTIVE NACTIVE O TICHT TPLAY (NO TICHT TP	DLPH TD% LIST LIST LIST LIST LIST LIST LIST LIST	0 NT	0.0%	r. r.	0/0 SK/VD	0.0 RATE
12/23 Cincinnati	ATT 0	0 CMP	0 YDS	0.0% CMP%	V/A 0.0 V/A 3.6	MASS Y/C ON I ON I ON I ON I ON I ON I ON I ON I	ON RUDO TO TO NACTIVE NACTIVE NACTIVE NACTIVE NACTIVE NACTIVE NACTIVE NACTIVE NACTIVE NACTIVE NACTIVE NACTIVE NACTIVE TPLAY (NO) TPL	DLPH TD\$ LIST LIST LIST LIST LIST LIST LIST LIST	0 NT	0.0%	r. r.	0/0 SK/VD	0.0 RATE

DID NOT PLAY (NON-INJURY)

5.9%

2.9%

3.6%

0

0.0%

2.9%

3.6%

26

25t

at Cincinnati

New England

Cincinnati at Seattle

at Baltimore

at Indianapolis

Arizona

11

51

84

117

463

64.7%

62.9%

60.7%

6.9

5.4

5.5

10.6

8.6

9.1

11/26

12/03

12/07 12/16

12/23

01/07

TOTALS

0/0

2/8

4/23

104.3

74.7

72.7

RUSHING:		CAL	/IN AUST	IN III			NA	JEE HAR	RIS			CONN	IOR HEY	VARD	
DATE OPP.	NO.	YDS	AVG	LG	TD	NO.	YDS	AVG	LG	TD	NO.	YDS	AVG	LG	TD
09/10 San Francisco	0	0	0.0		0	6	31	5.2	24	0	0	0	0.0		0
09/18 Cleveland	1	-2	-2.0	-2	0	10	43	4.3	21	0	0	0	0.0	-	0
09/24 at Las Vegas	0	0	0.0	-	0	19	65	3.4	17	0	1	0	0.0	-	0
10/01 at Houston	1	5	5.0	5	0	14	71	5.1	23	0	0	0	0.0		0
10/08 Baltimore	0	0	0.0		0	14	37	2.6	8	0	0	0	0.0		0
10/22 at L.A. Rams	1	1	1.0	1	0	14	53	3.8	10	1	0	0	0.0		0
10/29 Jacksonville	2	10	5.0	10	0	7	13	1.9	3	0	0	0	0.0	-	0
11/02 Tennessee	2	10	5.0	8	0	16	69	4.3	25	1	0	0	0.0	-	0
11/12 Green Bay	1	6	6.0	6	0	16	82	5.1	24	1	0	0	0.0		0
11/19 at Cleveland	0	0	0.0		0	12	35	2.9	17	0	0	0	0.0		0
11/26 at Cincinnati	0	0	0.0	-	0	15	99	6.6	22	1	0	0	0.0	-	0
12/03 Arizona	0	0	0.0		0	16	63	3.9	11	0	0	0	0.0		0
12/07 New England	1	12	12.0	12	0	12	29	2.4	7	0	0	0	0.0		0
12/16 at Indianapolis															
12/23 Cincinnati															
12/31 at Seattle															
01/07 at Baltimore															
TOTALS	9	42	4.7	12	0	171	690	4.0	25	4	1	0	0.0		0

RUSHIN			GEO	RGE PICK	ENS			KEN	INY PICK	ETT			MIT	CH TRUB	ISKY	
DATE	OPP.	NO.	YDS	AVG	LG	TD	NO.	YDS	AVG	LG	TD	NO.	YDS	AVG	LG	TD
09/10	San Francisco	0	0	0.0		0	1	4	4.0	4	0				N-INJURY)	
09/18	Cleveland	0	0	0.0		0	4	-6	-1.5	-1	0		DID NOT I	PLAY (NOI	N-INJURY)	
09/24	at Las Vegas	0	0	0.0	-	0	3	11	3.7	10	0		DID NOT I	PLAY (NO	N-INJURY)	
10/01	at Houston	0	0	0.0		0	2	9	4.5	8	0	0	0	0.0		0
10/08	Baltimore	1	16	16.0	16	0	6	-6	-1.0	2	0		DID NOT I	PLAY (NO	V-INJURY)	
10/22	at L.A. Rams	0	0	0.0		0	8	0	0.0	2	1		DID NOT I	PLAY (NOI	N-INJURY)	
10/29	Jacksonville	0	0	0.0	-	0	1	10	10.0	10	0	3	18	6.0	8	0
11/02	Tennessee	0	0	0.0	-	0	1	-1	-1.0	-1	0		DID NOT I	PLAY (NO	N-INJURY)	
11/12	Green Bay	0	0	0.0	-	0	4	16	4.0	11	0		DID NOT I	PLAY (NO	N-INJURY)	
11/19	at Cleveland	1	-1	-1.0	-1	0	4	9	2.3	5	0		DID NOT I	PLAY (NO	N-INJURY)	
11/26	at Cincinnati	0	0	0.0		0	5	5	1.0	5	0		DID NOT I	PLAY (NOI	N-INJURY)	
12/03	Arizona	0	0	0.0	-	0	3	3	1.0	2	0	3	5	1.7	6	0
12/07	New England	0	0	0.0		0			INACTIVE			8	30	3.8	15	1
12/16	at Indianapolis															
12/23	Cincinnati															
12/31	at Seattle															
01/07	at Baltimore															
TOTALS	S	2	15	7.5	16	0	42	54	1.3	11	1	14	53	3.8	15	1

RUSHIN	<u>\G:</u>		JAY	LEN WAR	REN	
DATE	OPP.	NO.	YDS	AVG	LG	TD
09/10	San Francisco	3	6	2.0	3	0
09/18	Cleveland	6	20	3.3	8	0
09/24	at Las Vegas	8	29	3.6	11	0
10/01	at Houston	8	29	3.6	18	0
10/08	Baltimore	9	40	4.4	16	0
10/22	at L.A. Rams	6	32	5.3	13t	1
10/29	Jacksonville	5	19	3.8	8	0
11/02	Tennessee	11	88	8.0	22	0
11/12	Green Bay	15	101	6.7	20	1
11/19	at Cleveland	9	129	14.3	74t	1
11/26	at Cincinnati	13	49	3.8	9	0
12/03	Arizona	9	59	6.6	18	0
12/07	New England	7	11	1.6	7	0
12/16	at Indianapolis					
12/23	Cincinnati					
12/31	at Seattle					
01/07	at Baltimore					
TOTAL	S	109	612	5.6	74T	3

						~~~~	.0000000								
RECEIVING: DATE OPP.	NO.	YDS	/IN AUST	IN III LG	TD	NO.	YDS MI	LES BOYK	(IN LG	TD	NO.	PAT YDS	FREIERM	UTH LG	TD
09/10 San Francisco	6	37	6.2	13	0	0	0	0.0		0	1	3	3.0	3t	1
09/18 Cleveland	1	10	10.0	10	0	1	5	5.0	5	0	1	2	2.0	2	0
09/24 at Las Vegas	2	72	36.0	72t	1	0	0	0.0		0	3	41	13.7	14	1
10/01 at Houston	3	24	8.0	12	0	0	0	0.0	-	0	3	7	2.3 INACTIVE	9	0
10/08 Baltimore 10/22 at L.A. Rams	0	0	0.0	-	0	0	0	0.0	-	0			JRED RESI		
10/22 at L.A. Rams 10/29 Jacksonville	2	19	9.5	12	0	0	0	0.0	-	0			JRED RESI		
11/02 Tennessee	0	0	0.0		0	1	6	6.0	6	0			JRED RESI		
11/12 Green Bay	1	3	3.0	3	0	0	0	0.0	-	0		INJ	JRED RESI	RVE	
11/19 at Cleveland	0	0	0.0		0	0	0	0.0		0	1	7	7.0	7	0
11/26 at Cincinnati	1	5	5.0	5	0	0	0	0.0		0	9	120	13.3	29	0
12/03 Arizona	1	10	10.0	10	0	0	0	0.0		0	3	29	9.7	12	0
12/07 New England	0	. 0	0.0	-	0	0	0	0.0		0	3	18	6.0	7	0
12/16 at Indianapolis															
12/23 Cincinnati															
12/31 at Seattle															
01/07 at Baltimore TOTALS	17	180	10.6	72T	1	2	11	5.5	6	0	24	227	9.5	29	2
TOTALS	17	100	10.0	/21	-		- ''	3.3	- 0		24	221	9.0	29	
RECEIVING:		NA	JEE HARI	RIS			CON	OR HEYV	VARD			DION	ITAE JOHI	NSON	
DATE OPP.	NO.	YDS	AVG	LG	TD	NO.	YDS	AVG	LG	TD	NO.	YDS	AVG	LG	TD
09/10 San Francisco	2	2	1.0	4	0	2	19	9.5	11	0	3	48	16.0	26	0
09/18 Cleveland	1	0	0.0		0	0	0	0.0	-	0		/A/ //	JRED RESI	רטויר	
09/24 at Las Vegas 10/01 at Houston	0	32	0.0 32.0	32	0	0	0	0.0	-	0			JRED RESI		
10/01 at Houston 10/08 Baltimore	1	32	32.0	3	0	3	23	7.7	12	0			JRED RESI		
10/22 at L.A. Rams	3	15	5.0	- 8	0	2	23	11.5	12	0	5	79	15.8	39	0
10/29 Jacksonville	5	42	8.4	13	0	5	24	4.8	9	0	8	85	10.6	16	0
11/02 Tennessee	2	7	3.5	4	0	2	16	8.0	11	0	7	90	12.9	32	1
11/12 Green Bay	3	14	4.7	8	0	3	32	10.7	13	0	1	17	17.0	17	0
11/19 at Cleveland	1	1	1.0	1	0	0	0	0.0		0	2	16	8.0	7	0
11/26 at Cincinnati	0	0	0.0	-	0	2	11	5.5	10	0	4	50	12.5	39	0
12/03 Arizona	2	14	7.0	10	0	0	0	0.0		0	4	33	8.3	26	1
12/07 New England	3	19	6.3	14	0	2	15	7.5	10	0	3	57	19.0	25t	1
12/16 at Indianapolis															
10/00 0: :	_														
12/23 Cincinnati															
12/31 at Seattle															
12/31 at Seattle 01/07 at Baltimore	24	149	6.2	32	0	21	163	7.8	13	0	37	475	12.8	39	3
12/31 at Seattle	24	149	6.2	32	0	21	163	7.8	13	0	37	475	12.8	39	3
12/31 at Seattle 01/07 at Baltimore TOTALS  RECEIVING:	24	149	Y MCFAR	LAND JR.			GUNN	ER OLSZE	EWSKI				RGE PICK	<u>ENS</u>	
12/31 at Seattle 01/07 at Baltimore TOTALS  RECEIVING: DATE OPP.	NO.	ANTHON' YDS	Y MCFAR AVG	LAND JR. LG	TD	21 No.	GUNN YDS	ER OLSZE AVG	EWSKI LG	0 TD	NO.	GEO YDS	RGE PICK	ENS LG	TD
12/31 at Seattle 01/07 at Baltimore TOTALS  RECEIVING: DATE OPP. 09/10 San Francisco		ANTHON	Y MCFAR	LAND JR.		NO.	GUNN YDS ON I	ER OLSZE AVG NACTIVE	EWSKI LG	TD	<b>NO.</b> 5	GEO YDS 36	RGE PICK AVG 7.2	ENS LG 9	<b>TD</b> 0
12/31 at Seattle 01/07 at Baltimore TOTALS  RECEIVING: DATE OPP. 09/10 San Francisco 09/18 Cleveland	NO.	ANTHON' YDS 11	Y MCFAR AVG 5.5	LAND JR. LG 6	TD		GUNN YDS ON I	ER OLSZE AVG NACTIVE :	LIST		NO. 5	GEC YDS 36 127	7.2 31.8	ENS LG 9 71t	<b>TD</b> 0 1
12/31 at Seattle 01/07 at Baltimore TOTALS  RECEIVIG: DATE OPP. 09/10 San Francisco 09/18 Cleveland 09/24 at Las Vegas	NO.	ANTHON' YDS 11	Y MCFAR AVG	LAND JR. LG 6	TD	NO.	GUNN YDS ON I	ER OLSZE AVG NACTIVE	LIST	TD	NO. 5 4	GEO YDS 36 127 75	7.2 31.8 18.8	ENS LG 9 71t 32	TD 0 1
12/31 at Seattle 01/07 at Baltimore TOTALS  RECEIVING: DATE OPP. 09/10 San Francisco 09/18 Cleveland	NO.	ANTHON' YDS 11 INJU	Y MCFAR AVG 5.5	LAND JR. LG 6	TD	NO.	GUNN YDS ON I	ER OLSZE AVG NACTIVE 0.0 NACTIVE	LIST	TD	NO. 5 4 4 3	GEC YDS 36 127	7.2 31.8	ENS LG 9 71t	<b>TD</b> 0 1
12/31 at Seattle 01/07 at Baltimore TOTALS  RECEIVING: DATE OPP. 09/10 San Francisco 09/18 Cleveland 09/24 at Las Vegas 10/01 at Houston	NO. 2	ANTHON' YDS 11  INJU INJU INJU ORESERVE	Y MCFAR AVG 5.5 IRED RESI IRED RESI IRED RESI - DESIGN	LAND JR.  LG  6  ERVE ERVE ERVE ATED FOR	TD 0	NO.	GUNN YDS ON I O ON I	ER OLSZE AVG NACTIVE 0.0 NACTIVE	LIST LIST LIST LIST LIST	<b>TD</b> 0	NO. 5 4	GEO YDS 36 127 75 25	7.2 31.8 18.8 8.3	ENS LG 9 71t 32 17	TD 0 1 0
12/31 at Seattle 01/07 at Baltimore TOTALS  RECEIVING: DATE OPP. 09/10 San Francisco 09/18 Cleveland 09/24 at Las Vegas 10/01 at Houston 10/08 Baltimore 10/22 at L.A. Rams 10/29 Jacksonville	NO. 2 INJURED	ANTHON' YDS 11  INJU INJU INJU ORESERVE	Y MCFAR AVG 5.5 IRED RESI IRED RESI IRED RESI - DESIGN - DESIGN	LAND JR.  LG 6 ERVE ERVE ERVE ATED FOR	TD 0 RETURN RETURN	NO.	GUNN YDS ON I O ON I	AVG NACTIVE 0.0 NACTIVE NACTIVE 0.0 ON ANY T	LIST LIST LIST LIST LIST	<b>TD</b> 0	NO. 5 4 4 3 6 5	7DS 36 127 75 25 130 107 22	7.2 31.8 18.8 8.3 21.7 21.4 22.0	ENS LG 9 71t 32 17 41t	TD 0 1 0 0 1 0
12/31 at Seattle 01/07 at Baltimore TOTALS  BECEIVING: DATE OPP. 09/10 San Francisco 09/18 Cleveland 09/24 at Las Vegas 10/01 at Houston 10/02 at L.A. Rams 10/29 Jacksonville 11/02 Tennessee	NO. 2 INJURED INJURED INJURED	ANTHON' YDS 11  INJU INJU INJU O RESERVE O RESERVE	Y MCFAR AVG 5.5 IRED RESI IRED RESI	LAND JR.  LG 6 ERVE ERVE ERVE ATED FOR	TD 0 RETURN RETURN RETURN	NO.	GUNN YDS ON I O ON I	ROLSZE AVG NACTIVE 0.0 NACTIVE 0.0 ON ANY T Giants Giants	LIST LIST LIST LIST LIST	<b>TD</b> 0	NO. 5 4 4 3 6 5	GEC YDS 36 127 75 25 130 107 22 -1	7.2 31.8 18.8 8.3 21.7 21.4 22.0	ENS 9 71t 32 17 41t 31 22t 2	TD 0 1 0 0 1 0 1 0
12/31 at Seattle 01/07 at Baltimore TOTALS  RECEIVING: DATE OPP. 09/10 San Francisco 09/18 Cleveland 09/24 at Las Vegas 10/01 at Houston 10/08 Baltimore 10/22 at L.A. Rams 10/29 Jacksonville 11/02 Tennessee 11/12 Green Bay	INJURED INJURED INJURED 0	ANTHON' YDS 11 INJU INJU INJU O RESERVE O RESERVE 0	Y MCFAR AVG 5.5 IRED RESI IRED RESI - DESIGN. - DESIGN. - DESIGN. 0.0	LAND JR. LG 6 ERVE ERVE ERVE ATED FOR ATED FOR ATED FOR	TD 0 RETURN RETURN RETURN 0	NO.	GUNN YDS ON I O ON I	AVG NACTIVE 0.0 NACTIVE 0.0 NACTIVE 0.0 ON ANY T Giants Giants	LIST LIST LIST LIST LIST	<b>TD</b> 0	NO. 5 4 4 3 6 5 1 2 3	960 708 36 127 75 25 130 107 22 -1 45	7.2 31.8 18.8 8.3 21.7 21.4 22.0 -0.5	ENS LG 9 71t 32 17 41t 31 22t 2	TD 0 1 0 0 1 1 0 0 0 0 0 0 0 0 0 0 0 0 0
12/31 at Seattle 01/07 at Baltimore TOTALS  RECEIVING: DATE OPP. 09/10 San Francisco 09/18 Cleveland 09/24 at Las Vegas 10/01 at Houston 10/08 Baltimore 10/22 at La Rams 10/29 Jacksonville 11/02 Tennessee 11/12 Green Bay	NO. 2 INJURED INJURED INJURED	ANTHON' YDS 11  INJU INJU INJU INJU O RESERVE O RESERVE 0 0	Y MCFAR AVG 5.5 IRED RESI IRED RESI - DESIGN. - DESIGN. - DESIGN. 0.0 0.0	LAND JR. LG 6 6 ERVE ERVE ATED FOR ATED FOR	TD 0 RETURN RETURN RETURN	NO.	GUNN YDS ON I O ON I	AVG NACTIVE 0.0 NACTIVE 0.0 NACTIVE 0.0 ON ANY T Giants Giants Giants Giants	LIST LIST LIST LIST LIST	<b>TD</b> 0	NO. 5 4 4 3 6 5 1 2 3 4 4	960 705 36 127 75 25 130 107 22 -1 45 38	7.2 31.8 18.8 8.3 21.7 21.4 22.0 -0.5 15.0 9.5	ENS LG 9 71t 32 17 41t 31 22t 2 28 14	TD 0 1 0 0 1 0 0 0 0 0 0 0
12/31   at Seattle   01/07   at Baltimore   TOTALS	INJURED INJURED INJURED 0	ANTHON' YDS 11  INJU INJU ORESERVE ORESERVE O ON I	Y MCFAR AVG 5.5  IRED RESI IRED RESI IRED RESI IRED RESIGN DESIGN DESIGN. 0.0 0.0  NACTIVE	LAND JR. LG 6 ERVE ERVE ERVE ATED FOR ATED FOR LIST	TD 0 RETURN RETURN RETURN 0	NO.	GUNN YDS ON I O ON I	AVG NACTIVE 0.0 NACTIVE 0.0 NACTIVE 0.0 ON ANY T Giants Giants Giants Giants Giants Giants	LIST LIST LIST LIST LIST	<b>TD</b> 0	NO. 5 4 4 3 6 5 1 2 3 4 3 3	75 36 127 75 25 130 107 22 -1 45 38 58	7.2 31.8 18.8 8.3 21.7 21.4 22.0 -0.5 15.0 9.5	ENS LG 9 71t 32 17 41t 31 22t 2 28 14 43	TD 0 1 0 0 1 0 0 0 0 0 0 0 0
12/31 at Seattle 01/07 at Baltimore TOTALS  RECEIVING: DATE OPP. 09/10 San Francisco 09/18 Cleveland 09/24 at Las Vegas 10/01 at Houston 10/02 at L.A. Rams 10/29 Jacksonville 11/02 Tennessee 11/12 Green Bay 11/19 at Cleveland 11/26 at Cincinnati 11/203 Arizona	INJURED INJURED INJURED 0	ANTHON' YDS 11  INJU INJU ORESERVE ORESERVE O ON I	Y MCFAR AVG 5.5  IRED RESI IRED RESI IRED RESIGN - DESIGN - DESIGN 0.0 0.0  NACTIVE	LAND JR. LG 6 ERVE ERVE ERVE ATED FOR ATED FOR LIST LIST	TD 0 RETURN RETURN RETURN 0	NO.	GUNN YDS ON I O ON I	AVG NACTIVE 0.0 NACTIVE 0.0 NACTIVE 0.0 ON ANY T Giants Giants Giants Giants Giants Giants Giants Giants	LIST LIST LIST LIST LIST	<b>TD</b> 0	NO. 5 4 4 3 6 5 1 2 3 4 3 4	75 36 127 75 25 130 107 22 -1 45 38 58	7.2 31.8 18.8 8.3 21.7 21.4 22.0 -0.5 15.0 9.5 19.3 21.5	ENS LG 9 71t 32 17 41t 31 22t 2 28 14 43 38	TD 0 1 1 0 0 1 1 0 0 0 0 0 0 0 0 0 0 0
12/31 at Seattle 01/07 at Baltimore TOTALS  RECEIVING: DATE OPP. 09/10 San Francisco 09/18 Cleveland 09/24 at Las Vegas 10/01 at Houston 10/08 Baltimore 11/02 at La. A Rams 10/29 Jacksonville 11/02 Tennessee 11/12 Green Bay 11/19 at Cleveland 11/26 at Cincinnati 11/2/03 Arizona 12/07 New England	INJURED INJURED INJURED 0	ANTHON' YDS 11  INJU INJU ORESERVE ORESERVE O ON I	Y MCFAR AVG 5.5  IRED RESI IRED RESI IRED RESI IRED RESIGN DESIGN DESIGN. 0.0 0.0  NACTIVE	LAND JR. LG 6 ERVE ERVE ERVE ATED FOR ATED FOR LIST LIST	TD 0 RETURN RETURN RETURN 0	NO.	GUNN YDS ON I O ON I	AVG NACTIVE 0.0 NACTIVE 0.0 NACTIVE 0.0 ON ANY T Giants Giants Giants Giants Giants Giants	LIST LIST LIST LIST LIST	<b>TD</b> 0	NO. 5 4 4 3 6 5 1 2 3 4 3 3	75 36 127 75 25 130 107 22 -1 45 38 58	7.2 31.8 18.8 8.3 21.7 21.4 22.0 -0.5 15.0 9.5	ENS LG 9 71t 32 17 41t 31 22t 2 28 14 43	TD 0 1 0 0 1 0 0 0 0 0 0 0 0
12/31 at Seattle 01/07 at Baltimore TOTALS  RECEIVING: DATE OPP. 09/10 San Francisco 09/18 Cleveland 09/24 at Las Vegas 10/01 at Houston 10/02 at L.A. Rams 10/29 Jacksonville 11/02 Tennessee 11/12 Green Bay 11/19 at Cleveland 11/203 Arizona 12/07 New England 12/10 at Indianapolis	INJURED INJURED INJURED 0	ANTHON' YDS 11  INJU INJU ORESERVE ORESERVE O ON I	Y MCFAR AVG 5.5  IRED RESI IRED RESI IRED RESIGN - DESIGN - DESIGN 0.0 0.0  NACTIVE	LAND JR. LG 6 ERVE ERVE ERVE ATED FOR ATED FOR LIST LIST	TD 0 RETURN RETURN RETURN 0	NO.	GUNN YDS ON I O ON I	AVG NACTIVE 0.0 NACTIVE 0.0 NACTIVE 0.0 ON ANY T Giants Giants Giants Giants Giants Giants Giants Giants	LIST LIST LIST LIST LIST	<b>TD</b> 0	NO. 5 4 4 3 6 5 1 2 3 4 3 4	75 36 127 75 25 130 107 22 -1 45 38 58	7.2 31.8 18.8 8.3 21.7 21.4 22.0 -0.5 15.0 9.5 19.3 21.5	ENS LG 9 71t 32 17 41t 31 22t 2 28 14 43 38	TD 0 1 1 0 0 1 1 0 0 0 0 0 0 0 0 0 0 0
12/31 at Seattle 01/07 at Baltimore TOTALS  RECEIVING: DATE OPP. 09/10 San Francisco 09/18 Cleveland 09/24 at Las Vegas 10/01 at Houston 10/02 at L.A. Rams 10/29 Jacksonville 11/02 Tennessee 11/12 Green Bay 11/19 at Cleveland 11/26 at Cincinnati 12/03 Arizona 12/07 New England 12/16 at Indianapolis 12/23 Cincinnati	INJURED INJURED INJURED 0	ANTHON' YDS 11  INJU INJU ORESERVE ORESERVE O ON I	Y MCFAR AVG 5.5  IRED RESI IRED RESI IRED RESIGN - DESIGN - DESIGN 0.0 0.0  NACTIVE	LAND JR. LG 6 ERVE ERVE ERVE ATED FOR ATED FOR LIST LIST	TD 0 RETURN RETURN RETURN 0	NO.	GUNN YDS ON I O ON I	AVG NACTIVE 0.0 NACTIVE 0.0 NACTIVE 0.0 ON ANY T Giants Giants Giants Giants Giants Giants Giants Giants	LIST LIST LIST LIST LIST	<b>TD</b> 0	NO. 5 4 4 3 6 5 1 2 3 4 3 4	75 36 127 75 25 130 107 22 -1 45 38 58	7.2 31.8 18.8 8.3 21.7 21.4 22.0 -0.5 15.0 9.5 19.3 21.5	ENS LG 9 71t 32 17 41t 31 22t 2 28 14 43 38	TD 0 1 1 0 0 1 1 0 0 0 0 0 0 0 0 0 0 0
12/31 at Seattle 01/07 at Baltimore TOTALS  RECEIVING: DATE OPP. 09/10 San Francisco 09/18 Cleveland 09/24 at Las Vegas 10/01 at Houston 10/02 at L.A. Rams 10/29 Jacksonville 11/02 Tennessee 11/12 Green Bay 11/19 at Cleveland 11/203 Arizona 12/07 New England 12/10 at Indianapolis	INJURED INJURED INJURED 0	ANTHON' YDS 11  INJU INJU ORESERVE ORESERVE O ON I	Y MCFAR AVG 5.5  IRED RESI IRED RESI IRED RESIGN - DESIGN - DESIGN 0.0 0.0  NACTIVE	LAND JR. LG 6 ERVE ERVE ERVE ATED FOR ATED FOR LIST LIST	TD 0 RETURN RETURN RETURN 0	NO.	GUNN YDS ON I O ON I	AVG NACTIVE 0.0 NACTIVE 0.0 NACTIVE 0.0 ON ANY T Giants Giants Giants Giants Giants Giants Giants Giants	LIST LIST LIST LIST LIST	<b>TD</b> 0	NO. 5 4 4 3 6 5 1 2 3 4 3 4	75 36 127 75 25 130 107 22 -1 45 38 58	7.2 31.8 18.8 8.3 21.7 21.4 22.0 -0.5 15.0 9.5 19.3 21.5	ENS LG 9 71t 32 17 41t 31 22t 2 28 14 43 38	TD 0 1 1 0 0 1 1 0 0 0 0 0 0 0 0 0 0 0
12/31 at Seattle 01/07 at Baltimore TOTALS  RECEIVING: 09/10 San Francisco 09/18 Cleveland 09/24 at Las Vegas 10/01 at Houston 10/08 Baltimore 11/02 at La. Rams 10/29 Jacksonville 11/02 Tennessee 11/19 at Cleveland 11/16 at Cincinnati 11/2/03 Arizona 12/07 New England 12/16 at Indianapolis 12/13 at Seattle	INJURED INJURED INJURED 0	ANTHON' YDS 11  INJU INJU ORESERVE ORESERVE O ON I	Y MCFAR AVG 5.5  IRED RESI IRED RESI IRED RESIGN - DESIGN - DESIGN 0.0 0.0  NACTIVE	LAND JR. LG 6 ERVE ERVE ERVE ATED FOR ATED FOR LIST LIST	TD 0 RETURN RETURN RETURN 0	NO.	GUNN YDS ON I O ON I	AVG NACTIVE 0.0 NACTIVE 0.0 NACTIVE 0.0 ON ANY T Giants Giants Giants Giants Giants Giants Giants Giants	LIST LIST LIST LIST LIST	<b>TD</b> 0	NO. 5 4 4 3 6 5 1 2 3 4 3 4	75 36 127 75 25 130 107 22 -1 45 38 58	7.2 31.8 18.8 8.3 21.7 21.4 22.0 -0.5 15.0 9.5 19.3 21.5	ENS LG 9 71t 32 17 41t 31 22t 2 28 14 43 38	TD 0 1 1 0 0 1 1 0 0 0 0 0 0 0 0 0 0 0
12/31   at Seattle	INJURED INJURED O 0	ANTHON YDS 11  INJU INJU O RESERVE O RESERVE O O O IN IN IN IN IN IN IN IN IN IN IN IN IN	Y MCFAR AVG 5.5 IRED RESI IRED RESI IRED RESIGN - DESIGN - DESIGN 0.0 0.0 NACTIVE INACTIVE	LAND JR. LG 6 6 ERVE ERVE ATED FOR ATED FOR LIST LIST	RETURN RETURN RETURN 0	NO. 1	GUNN YDS ON I O ON I O NOT	ROLSZE AVG NACTIVE 0.0 NACTIVE 0.0 ON ANY T Giants Giants Giants Giants Giants Giants Giants Giants On ANY T On ANY T On ANY T On ANY T On ANY T On ANY T On ANY T On ANY T On ANY T On ANY T On ANY T On ANY T On ANY T On ANY T On ANY T On ANY T On ANY T On ANY T On ANY T On ANY T On ANY T On ANY T On ANY T On ANY T On ANY T On ANY T On ANY T On ANY T On ANY T On ANY T On ANY T On ANY T On ANY T On ANY T ON ANY T ON ANY T ON ANY T ON ANY T ON ANY T ON ANY T ON ANY T ON ANY T ON ANY T ON ANY T ON ANY T ON ANY T ON ANY T ON ANY T ON ANY T ON ANY T ON ANY T ON ANY T ON ANY T ON ANY T ON ANY T ON ANY T ON ANY T ON ANY T ON ANY T ON ANY T ON ANY T ON ANY T ON ANY T ON ANY T ON ANY T ON ANY T ON ANY T ON ANY T ON ANY T ON ANY T ON ANY T ON ANY T ON ANY T ON ANY T ON ANY T ON ANY T ON ANY T ON ANY T ON ANY T ON ANY T ON ANY T ON ANY T ON ANY T ON ANY T ON ANY T ON ANY T ON ANY T ON ANY T ON ANY T ON ANY T ON ANY T ON ANY T ON ANY T ON ANY T ON ANY T ON ANY T ON ANY T ON ANY T ON ANY T ON ANY T ON ANY T ON ANY T ON ANY T ON ANY T ON ANY T ON ANY T ON ANY T ON ANY T ON ANY T ON ANY T ON ANY T ON ANY T ON ANY T ON ANY T ON ANY T ON ANY T ON ANY T ON ANY T ON ANY T ON ANY T ON ANY T ON ANY T ON ANY T ON ANY T ON ANY T ON ANY T ON ANY T ON ANY T ON ANY T ON ANY T ON ANY T ON ANY T ON ANY T ON ANY T ON ANY T ON ANY T ON ANY T ON ANY T ON ANY T ON ANY T ON ANY T ON ANY T ON ANY T ON ANY T ON ANY T ON ANY T ON ANY T ON ANY T ON ANY T ON ANY T ON ANY T ON ANY T ON ANY T ON ANY T ON ANY T ON ANY T ON ANY T ON ANY T ON ANY T ON ANY T ON ANY T ON ANY T ON ANY T ON ANY T ON ANY T ON ANY T ON ANY T ON ANY T ON ANY T ON ANY T ON ANY T ON ANY T ON ANY T ON ANY T ON ANY T ON ANY T ON ANY T ON ANY T ON ANY T ON ANY T ON ANY T ON ANY T ON ANY T ON ANY T ON ANY T ON ANY T ON ANY T ON ANY T ON ANY T ON ANY T ON ANY T ON ANY T ON ANY T ON ANY T ON ANY T ON ANY T ON ANY T ON ANY T ON ANY T ON ANY T ON ANY T ON ANY T ON ANY T ON ANY T ON ANY T ON ANY T ON ANY T ON ANY T ON ANY T ON ANY T ON ANY T ON ANY T ON ANY T ON ANY T ON ANY T ON ANY T ON	LIST LIST	TD 0	NO. 5 4 4 3 6 5 1 2 3 4 3 4 5	9E0 YDS 36 127 75 25 130 107 22 -1 45 38 58 86 19	7.2 31.8 18.8 8.3 21.7 21.4 22.0 -0.5 15.0 9.5 19.3 21.5 3.8	ENS LG 9 71t 32 17 41t 31 22t 2 28 14 43 38 7	TD 0 1 0 0 1 0 0 0 0 0 0 0 0 0 0 0 0 0 0
12/31 at Seattle 01/07 at Baltimore TOTALS  RECEIVING: DATE OPP. 09/10 San Francisco 09/18 Cleveland 09/24 at Las Yegas 10/01 at Houston 10/22 at L.A. Rams 10/29 Jacksonville 11/02 Tennessee 11/12 Green Bay 11/19 at Cleveland 11/26 at Cincinnati 12/03 Arizona 12/07 New England 12/16 at Indianapolis 12/23 Cincinnati 12/31 at Seattle 01/07 at Baltimore TOTALS  RECEIVING:	INJURED INJURED O O	ANTHON' YDS 11  INJU INJU INJU ORESERVE ORESERVE OO ON I ON I	Y MCFAR AVG 5.5  RED RESI RED RESI RED RESI RED RESI RED RESI RED RESI RED RESI RED RESI RED RESI RED RESI RED RESI RED RESI RED RESI RED RESI RED RESI RED RESI RED RESI RED RESI RED RESI RED RESI RED RESI RED RESI RED RESI	LAND JR. LG 6 6 ERVE ERVE ATED FOR ATED FOR ATED FOR LIST LIST	TD 0  RETURN RETURN 0 0 0	NO. 1 0	GUNN YDS ON I O ON I O NOT	ROLSZE AVG NACTIVE 0.0 NACTIVE 0.0 ON ANY 1 Giants Giants Giants Giants Giants Giants Giants On the control of the control of the control of the control of the control of the control of the control of the control of the control of the control of the control of the control of the control of the control of the control of the control of the control of the control of the control of the control of the control of the control of the control of the control of the control of the control of the control of the control of the control of the control of the control of the control of the control of the control of the control of the control of the control of the control of the control of the control of the control of the control of the control of the control of the control of the control of the control of the control of the control of the control of the control of the control of the control of the control of the control of the control of the control of the control of the control of the control of the control of the control of the control of the control of the control of the control of the control of the control of the control of the control of the control of the control of the control of the control of the control of the control of the control of the control of the control of the control of the control of the control of the control of the control of the control of the control of the control of the control of the control of the control of the control of the control of the control of the control of the control of the control of the control of the control of the control of the control of the control of the control of the control of the control of the control of the control of the control of the control of the control of the control of the control of the control of the control of the control of the control of the control of the control of the control of the control of the control of the control of the control of the control of the control of the control of the control of the control of the control of the control of the control of	LIST LIST LIST FEAM	0 0	NO. 5 4 4 3 6 5 1 2 3 4 4 3 4 5	9E0 YDS 36 127 75 25 130 107 22 -1 45 38 58 86 19	7.2 31.8 18.8 8.3 21.7 21.4 22.0 -0.5 15.0 9.5 19.3 21.5 3.8	ENS LG 9 71t 32 17 41t 31 22t 2 28 14 43 38 7	TD 0 1 0 0 1 0 1 0 0 0 0 0 0 0 0 0 0 0 0
12/31 at Seattle 01/07 at Baltimore TOTALS  RECEIVING: DATE OPP. 09/10 San Francisco 09/18 Cleveland 09/24 at Las Vegas 10/01 at Houston 10/08 Baltimore 10/02 at L.A. Rams 10/29 Jacksonville 11/02 Tennessee 11/10 Tennessee 11/12 Green Bay 11/19 at Cleveland 11/26 at Cincinnati 12/07 New England 12/16 at Indianapolis 12/13 at Seattle 01/07 at Baltimore TOTALS  DATE OPP.	INJURED INJURED O O O O	ANTHON YDS 11  INJU INJU INJU INJU INJU INJU INJU INJ	Y MCFAR AVG AVG AVG AVG AVG AVG AVG AVG AVG AVG	LAND JR. LG 6 6 ERVE ERVE ERVE ATED FOR ATED FOR LIST LIST LIST LIST LIST LIST LIST LIST	RETURN O O TD	NO. 1 0 1 NO.	GUNN YDS ON I 0 ON I ON I O NOT	ROLSZE AVG AVG NACTIVE 0.0 NACTIVE 0.0 ON ANY T Giants Giants Giants Giants Giants Giants On AVG ON AVG ON AVG ON AVG ON AVG ON AVG ON AVG ON AVG ON AVG ON AVG ON AVG ON AVG ON AVG ON AVG ON AVG ON AVG ON AVG ON AVG ON AVG ON AVG ON AVG ON AVG ON AVG ON AVG ON AVG ON AVG ON AVG ON AVG ON AVG ON AVG ON AVG ON AVG ON AVG ON AVG ON AVG ON AVG ON AVG ON AVG ON AVG ON AVG ON AVG ON AVG ON AVG ON AVG ON AVG ON AVG ON AVG ON AVG ON AVG ON AVG ON AVG ON AVG ON AVG ON AVG ON AVG ON AVG ON AVG ON AVG ON AVG ON AVG ON AVG ON AVG ON AVG ON AVG ON AVG ON AVG ON AVG ON AVG ON AVG ON AVG ON AVG ON AVG ON AVG ON AVG ON AVG ON AVG ON AVG ON AVG ON AVG ON AVG ON AVG ON AVG ON AVG ON AVG ON AVG ON AVG ON AVG ON AVG ON AVG ON AVG ON AVG ON AVG ON AVG ON AVG ON AVG ON AVG ON AVG ON AVG ON AVG ON AVG ON AVG ON AVG ON AVG ON AVG ON AVG ON AVG ON AVG ON AVG ON AVG ON AVG ON AVG ON AVG ON AVG ON AVG ON AVG ON AVG ON AVG ON AVG ON AVG ON AVG ON AVG ON AVG ON AVG ON AVG ON AVG ON AVG ON AVG ON AVG ON AVG ON AVG ON AVG ON AVG ON AVG ON AVG ON AVG ON AVG ON AVG ON AVG ON AVG ON AVG ON AVG ON AVG ON AVG ON AVG ON AVG ON AVG ON AVG ON AVG ON AVG ON AVG ON AVG ON AVG ON AVG ON AVG ON AVG ON AVG ON AVG ON AVG ON AVG ON AVG ON AVG ON AVG ON AVG ON AVG ON AVG ON AVG ON AVG ON AVG ON AVG ON AVG ON AVG ON AVG ON AVG ON AVG ON AVG ON AVG ON AVG ON AVG ON AVG ON AVG ON AVG ON AVG ON AVG ON AVG ON AVG ON AVG ON AVG ON AVG ON AVG ON AVG ON AVG ON AVG ON AVG ON AVG ON AVG ON AVG ON AVG ON AVG ON AVG ON AVG ON AVG ON AVG ON AVG ON AVG ON AVG ON AVG ON AVG ON AVG ON AVG ON AVG ON AVG ON AVG ON AVG ON AVG ON AVG ON AVG ON AVG ON AVG ON AVG ON AVG ON AVG ON AVG ON AVG ON AVG ON AVG ON AVG ON AVG ON AVG ON AVG ON AVG ON AVG ON AVG ON AVG ON AVG ON AVG ON AVG ON AVG ON AVG ON AVG ON AVG ON AVG ON AVG ON AVG ON AVG ON AVG ON AVG ON AVG ON AVG ON AVG ON AVG ON AVG ON AVG ON AVG ON AVG ON AVG ON AVG ON AVG ON AVG ON AVG ON AVG ON AVG ON AVG ON AVG ON AVG ON AVG ON AVG ON AVG ON AVG ON AVG ON AVG ON AVG ON AVG ON AVG ON AVG ON AVG ON AVG ON AVG ON AVG ON AVG ON	LIST LIST	TD 0 0 0 TD	NO. 5 4 4 3 6 5 1 2 3 4 4 5	9E0 YDS 36 127 75 25 130 107 22 -1 45 38 58 86 19	PRGE PICK AVG 7.2 31.8 18.8 8.3 21.7 21.4 22.0 -0.5 15.0 9.5 19.3 21.5 3.8	ENS LG 9 71t 32 17 41t 31 22t 2 8 14 43 38 7	TD 0 0 1 0 0 0 0 0 0 0 0 0 0 0 0 0 0 0 0
12/31   at Seattle	INJURED INJURED O O	ANTHON' YDS 11  INJU INJU INJU ORESERVE ORESERVE OO ON I ON I	Y MCFAR AVG 5.5  RED RESI RED RESI RED RESI RED RESI RED RESI RED RESI RED RESI RED RESI RED RESI RED RESI RED RESI RED RESI RED RESI RED RESI RED RESI RED RESI RED RESI RED RESI RED RESI RED RESI RED RESI RED RESI RED RESI	LAND JR. LG 6 6 ERVE ERVE ATED FOR ATED FOR ATED FOR LIST LIST	TD 0  RETURN RETURN 0 0 0	NO. 1 0	GUNN YDS ON I O ON I O NOT	ROLSZE AVG NACTIVE 0.0 NACTIVE 0.0 ON ANY 1 Giants Giants Giants Giants Giants Giants Giants On the control of the control of the control of the control of the control of the control of the control of the control of the control of the control of the control of the control of the control of the control of the control of the control of the control of the control of the control of the control of the control of the control of the control of the control of the control of the control of the control of the control of the control of the control of the control of the control of the control of the control of the control of the control of the control of the control of the control of the control of the control of the control of the control of the control of the control of the control of the control of the control of the control of the control of the control of the control of the control of the control of the control of the control of the control of the control of the control of the control of the control of the control of the control of the control of the control of the control of the control of the control of the control of the control of the control of the control of the control of the control of the control of the control of the control of the control of the control of the control of the control of the control of the control of the control of the control of the control of the control of the control of the control of the control of the control of the control of the control of the control of the control of the control of the control of the control of the control of the control of the control of the control of the control of the control of the control of the control of the control of the control of the control of the control of the control of the control of the control of the control of the control of the control of the control of the control of the control of the control of the control of the control of the control of the control of the control of the control of the control of the control of the control of the control of	LIST LIST LIST LIST LIST LIST LIST LIST	0 0	NO. 5 4 4 3 6 5 1 2 3 4 4 3 4 5	9E0 YDS 36 127 75 25 130 107 22 -1 45 38 58 86 19	7.2 31.8 18.8 8.3 21.7 21.4 22.0 -0.5 15.0 9.5 19.3 21.5 3.8	ENS LG 9 71t 32 17 41t 31 22t 2 28 14 43 38 7	TD 0 1 0 0 1 0 1 0 0 0 0 0 0 0 0 0 0 0 0
12/31 at Seattle 01/07 at Baltimore TOTALS  RECEIVING: DATE OPP. 09/10 San Francisco 09/18 Cleveland 09/24 at Las Vegas 10/01 at Houston 10/08 Baltimore 10/02 at L.A. Rams 10/29 Jacksonville 11/02 Tennessee 11/10 Tennessee 11/12 Green Bay 11/19 at Cleveland 11/26 at Cincinnati 12/07 New England 12/16 at Indianapolis 12/13 at Seattle 01/07 at Baltimore TOTALS  DATE OPP.	INJURED INJURED O O O	ANTHON YDS 11  INJU INJU INJU INJU INJU INJU INJU INJ	Y MCFAR AVG AVG 5.5 S.5 RRED RESIGN RED RESIGN RED RESIGN - DESIGN 0.0 0.0 NACTIVE NACTIVE 5.5 N ROBINS AVG 12.8	LAND JR. LG 6 6 ERVE ERVE ERVE ATED FOR ATED FOR LIST LIST LIST 6 6 SON II LG 31	RETURN 0 0 0 RETURN 0 0 0	1 0 1 1 NO.	GUNN YDS ON I 0 ON I ON I 0 NOT	ROLSZE AVG NACTIVE 0.0 NACTIVE 0.0 NACTIVE 0.0 ON ANY T Giants Giants Giants Giants Giants Giants Giants Giants Ciants Ci	LG LIST	0 0 0	NO. 5 4 4 3 6 5 1 2 3 4 4 5	767  DARNE  GEC  GEC  GEC  GEC  GEC  GEC  GEC  G	7.2 31.8 18.8 8.3 21.7 21.4 22.0 -0.5 15.0 9.5 19.3 21.5 3.8	ENS LG 9 71t 32 17 41t 31 22t 28 14 43 38 7 71T NNGTON LG	TD 0 1 1 0 0 1 1 0 0 0 0 0 0 0 0 0 0 0 0
12/31 at Seattle 01/07 at Baltimore TOTALS  RECEIVING: DATE OPP. 09/10 San Francisco 09/18 Cleveland 09/24 at Las Yegas 10/01 at Houston 10/22 at La. Rams 10/29 Jacksonville 11/02 Tennessee 11/12 Green Bay 11/19 at Cleveland 11/26 at Cincinnati 12/03 Arizona 12/07 New England 11/2/16 at Indianapolis 12/23 Cincinnati 12/31 at Seattle 01/07 at Baltimore TOTALS  RECEIVING: DATE OPP. DATE OPP. D9/10 San Francisco 09/18 Cleveland	NO. 2  INJURED INJURED O 0 0  NO. 5 2	ANTHON YDS 11  INJU INJU INJU O RESERVE O RESERVE O ON I ON I  ALLE YDS 64 12	Y MCFAR AVG AVG S.5 SIRED RESIGN RED RESIGN O.0 O.0 O.0 NACTIVE S.5 S.5 N ROBINS AVG 12.8 6.0	LAND JR. LG 6 6 ERVE ERVE ERVE ATED FOR ATED FOR LIST LIST LIST LIST LIST LIST T 1 1 1 1 1 1 1 1 1 1 1 1 1 1 1 1 1 1	RETURN 0 0 0 TO 0 0 0 0 0 0 0 0 0 0 0 0 0 0 0	NO. 1 0 0 1 1 1 NO. 5 4	GUNN YDS ON I O ON I O ON I O NOT O NOT O O O O O O O O O O O O O O	ER OLSZE AVG AVG NACTIVE 0.0 NACTIVE 0.0 NACTIVE Giants Giants Giants Giants Giants Giants Giants AVG 2.4 16.5 7.7	LIST LIST	0 0 0	NO. 5 4 4 3 6 5 5 1 2 2 3 4 4 5 5 5 5 1 4 9 1 1 1 1 1 1 1 1 1 1 1 1 1 1 1 1 1	GEC YOS 36 127 75 130 107 22 130 107 45 38 86 19 DARNE YOS 0 0 0	7.2 31.8 18.8 8.3 21.7 21.4 22.0 -0.5 15.0 9.5 19.3 21.5 3.8	ENS LG 9 71t 32 17 41t 31 22t 22 28 14 43 38 7	TD 0 0 1 1 0 0 0 0 0 0 0 0 0 0 0 0 0 0 0
12/31 at Seattle 01/07 at Baltimore TOTALS  RECEIVING: DATE OPP. 09/10 San Francisco 09/18 Cleveland 09/24 at Las Vegas 10/01 at Houston 10/22 at L.A. Rams 10/29 Jacksonville 11/02 Tennessee 11/19 Tennessee 11/19 at Cleveland 11/26 at Cincinnati 12/03 Arizona 12/07 New England 12/16 at Indianapolis 12/31 at Seattle 01/07 at Baltimore TOTO7 at Baltimore TOTO7 at Baltimore TOTO7 San Francisco 09/18 Cleveland 09/18 at Las Vegas	INJURED INJURED O O O S S S S S S S S S S S S S S S S	ANTHON YDS 11  INJU INJU INJU INJU INJU INJU INJU INJ	Y MCFAR AVG 5.5  IRED RESSIGN - DESIGN 0.0 0.0 NACTIVE 5.5  N ROBINS - AVG 12.8 6.0 6.0	LAND JR., LG 6 6 6 CERVE ERRVE ERRVE ATED FOR LIST LIST LIST 17 8	TD 0 0 RETURN CETURN 0 0 0 0 TD 0 0 0 0 0 0 0 0 0 0 0 0 0 0	NO. 1 1 1 NO. 5 4 4 3 3	©UNIN TYPS ON I O ON I O NOT ON I O NOT ON I O NOT ON I O NOT ON I O NOT ON I O NOT ON I O NOT ON I O NOT ON I O NOT ON I O NOT ON I O NOT ON I O NOT ON I O NOT ON I O NOT ON I O NOT ON I O NOT ON I O NOT ON I O NOT ON I O NOT ON I O NOT ON I O NOT ON I O NOT ON I O NOT ON I O NOT ON I O NOT ON I O NOT ON I O NOT ON I O NOT ON I O NOT ON I O NOT ON I O NOT ON I O NOT ON I O NOT ON I O NOT ON I O NOT ON I O NOT ON I O NOT ON I O NOT ON I O NOT ON I O NOT ON I O NOT ON I O NOT ON I O NOT ON I O NOT ON I O NOT ON I O NOT ON I O NOT ON I O NOT ON I O NOT ON I O NOT ON I O NOT ON I O NOT ON I O NOT ON I O NOT ON I O NOT ON I O NOT ON I O NOT ON I O NOT ON I O NOT ON I O NOT ON I O NOT ON I O NOT ON I O NOT ON I O NOT ON I O NOT ON I O NOT ON I O NOT ON I O NOT ON I O NOT ON I O NOT ON I O NOT ON I O NOT ON I O NOT ON I O NOT ON I O NOT ON I O NOT ON I O NOT ON I O NOT ON I O NOT ON I O NOT ON I O NOT ON I O NOT ON I O NOT ON I O NOT ON I O NOT ON I O NOT ON I O NOT ON I O NOT ON I O NOT ON I O NOT ON I O NOT ON I O NOT ON I O NOT ON I O NOT ON I O NOT ON I O NOT ON I O NOT ON I O NOT ON I O NOT ON I O NOT ON I O NOT ON I O NOT ON I O NOT ON I O NOT ON I O NOT ON I O NOT ON I O NOT ON I O NOT ON I O NOT ON I O NOT ON I O NOT ON I O NOT ON I O NOT ON I O NOT ON I O NOT ON I O NOT ON I O NOT ON I O NOT ON I O NOT ON I O NOT ON I O NOT ON I O NOT ON I O NOT ON I O NOT ON I O NOT ON I O NOT ON I O NOT ON I O NOT ON I O NOT ON I O NOT ON I O NOT ON I O NOT ON I O NOT ON I O NOT ON I O NOT ON I O NOT ON I O NOT ON I O NOT ON I O NOT ON I O NOT ON I O NOT ON I O NOT ON I O NOT ON I O NOT ON I O NOT ON I O NOT ON I O NOT ON I O NOT ON I O NOT ON I O NOT ON I O NOT ON I O NOT ON I O NOT ON I O NOT ON I O NOT ON I O NOT ON I O NOT ON I O NOT ON I O NOT ON I O NOT ON I O NOT ON I O NOT ON I O NOT ON I O NOT ON I O NOT ON I O NOT ON I O NOT ON I O NOT ON I O NOT ON I O NOT ON I O NOT ON I O NOT ON I O NOT ON I O NOT ON I O NOT ON I O NOT ON I O NOT O NOT O NOT O NOT ON I O NOT O NOT O NOT O NOT O NOT O NOT O NOT O NOT O NOT O NO	ER OLSZE AUG NACTIVE O. O. O. O. O. O. O. O. O. O. O. O. O.	LIST LIST LIST LIST GEAM	0 0 0	NO. 5 4 4 3 3 6 5 5 1 2 2 3 3 4 4 5 5 NO. 0 0 0 0 0 0	GECC YUS 36 127 75 25 1300 107 22 -1 1 45 38 86 19 767 767 DARNE YUS 0 0 0 0	RGE PICK AVC 7.2 31.8 8.3 21.7 21.4 22.0 -0.5 15.0 15.7 15.7 15.7 15.7 15.7 15.7 10.0 0.0	LG 9 71t 32 17 41t 31 22t 22 8 14 43 38 7 71T NGTON LG	TD 0 0 1 1 0 0 0 0 0 0 0 0 0 0 0 0 0 0 0

				МО	NT	RA۱	VIU	S AD	AMS	SR							ı	(WO	NΑ	LEXA	NDE	R								KEE	ANU	BEN	TON				
					TI	FL												TFL												TFL							
DATE OPP.	S	A	TK	TF	L 1			SKY	INT	FR	FF	PR	PD	S	A	TK	TFL	. Y		SKY	INT	FR	FF	PR	PD	S		TK	TFL	Υ		SKY	INT	FR	FF	PR	PD
09/10 San Francisco	0	2	2	0	) (	)	0.0	0.0	0	0	0	0	0	7	1	8	0	0	0.0	0.0	0	0	0	0	0	1	2	3	0	0	0.0	0.0	0	0	0	0	0
09/18 Cleveland	1	2	3	0	) (	)	0.0	0.0	0	0	1	0	0	8	1	9	1	1	0.0	0.0	0	0	0	0	0	0	2	2	0	0	0.0	0.0	0	0	0	0	0
09/24 at Las Vegas	1	1	2	0	) (	)	0.0	0.0	0	0	0	0	0	5	2	7	0	0	0.0	0.0	0	0	0	1	0	1	0	1	1	9	1.0	9.0	0	0	0	1	0
10/01 at Houston	2	2	4	0	) (	)	0.0	0.0	0	0	0	0	0	1	3	4	1	2	0.0	0.0	0	0	0	0	0	2	2	4	0	0	0.0	0.0	0	0	1	0	0
10/08 Baltimore	0	2	2	0	) (	)	0.0	0.0	0	0	0	0	0	6	0	6	3	9	1.0	3.0	0	0	0	1	0	1	2	3	0	0	0.0	0.0	0	0	0	1	0
10/22 at L.A. Rams	3	1	4	1	-	1	0.0	0.0	0	0	0	0	0	1	2	3	0	0	0.0	0.0	0	0	0	0	0	0	0	0	0	0	0.0	0.0	0	0	0	2	0
10/29 Jacksonville	3	1	4	1	- 3	3	0.0	0.0	0	0	0	0	0	2	0	2	0	0	0.0	0.0	0	0	1	0	0	0	1	1	0	0	0.0	0.0	0	0	0	0	0
11/02 Tennessee	0	1 4 1 3 0.0 0.0 0 0 0 0 0 0 0 0 0 0 0 0 0 0 0											0	2	0	2	0	0	0.0	0.0	1	0	0	0	1	2	0	2	0	0	0.0	0.0	0	0	0	0	0
11/12 Green Bay					0.	N IN	VAC	TIVE	LIST					0	0	0	0	0	0.0	0.0	0	0	0	0	0	3	3	6	0	0	0.0	0.0	0	0	0	2	1
11/19 at Cleveland					0.	N IN	VAC	TIVE	LIST									INJ	JREL	RESE	RVE					2	2	4	0	0	0.0	0.0	0	0	0	0	0
11/26 at Cincinnati					0.	N IN	VAC	TIVE	LIST									INJ	JREL	RESE	RVE					1	1	2	0	0	0.0	0.0	0	0	0	0	0
12/03 Arizona					0.	N IN	VAC	TIVE	LIST									INJ	JREL	RESE	RVE					1	1	2	0	0	0.0	0.0	0	0	1	0	1
12/07 New England	1	1	2	0	) (	)	0.0	0.0	0	0	0	0	0					INJ	JREL	RESE	RVE					0	1	1	0	0	0.0	0.0	0	0	0	0	0
12/16 at Indianapolis																																					
12/23 Cincinnati	Т																																				
12/31 at Seattle																																					
01/07 at Baltimore																																					
TOTALS	11	12	23	2		1	0.0	0.0	0	0	1	0	0	32	9	41	5	12	1.0	3.0	1	0	1	2	1	14	17	31	1	9	1.0	9.0	0	0	2	6	2

				B.A	INIKA	ше	ITZP/	TDI	CK								MAD	INI	S GOL	DEN									MI	CK I	IERB	IG.				
				141	TFL		IIZFA	I	UK								TFL	I KU	3 GOL	DEN									TFL		ILKD					_
DATE OPP.	s		TK	TFI			SKY	INT	FR		PR	PD	s		ΤK	TFL	Υ	SK	SKY	INT	FR		PR	PD			ΤK	TFL	Υ		SKY	INT	FR		PR	PD
09/10 San Francisco	3	1	4	0	0	0.0	0.0	0	0	0	0	0	3	0	3	0	0	0.0	0.0	0	0	0	0	0	0	1	1	0	0	0.0	0.0	0	0	0	0	0
09/18 Cleveland	5	1	6	0	0	0.0	0.0	0	0	0	0	2	1	1	2	1	3	1.0	3.0	0	0	0	1	0	2	1	3	0	0	0.0	0.0	0	0	0	0	0
09/24 at Las Vegas	7	4	11	0	0	0.0	0.0	0	0	0	0	0	1	1	2	1	6	1.0	6.0	0	0	0	1	0	0	0	0	0	0	0.0	0.0	0	0	0	0	0
10/01 at Houston	7	4	11	0	0	0.0	0.0	0	0	0	0	0	0	0	0	0	0	0.0	0.0	0	0	0	0	0	0	0	0	0	0	0.0	0.0	0	0	0	0	0
10/08 Baltimore	7	2	9	0	0	0.0	0.0	0	0	0	0	0	0	0	0	0	0	0.0	0.0	0	0	0	1	0	0	0	0	0	0	0.0	0.0	0	0	0	0	0
10/22 at L.A. Rams	6	5	11	0	0	0.0	0.0	0	0	0	0	0	0	0	0	0	0	0.0	0.0	0	0	0	0	0	2	0	2	1	6	1.0	6.0	0	0	0	1	0
10/29 Jacksonville	2	0	2	0	0	0.0	0.0	0	0	0	0	0	3	0	3	0	0	0.0	0.0	0	0	0	0	0	1	0	1	1	0	0.0	0.0	0	0	1	0	0
11/02 Tennessee						İΝΑ	CTIVE						1	0	1	1	7	1.0	7.0	0	0	0	1	0	0	0	0	0	0	0.0	0.0	0	0	0	0	0
11/12 Green Bay					ON	INAC	CTIVE	LIST					0	0	0	0	0	0.0	0.0	0	0	0	0	0	0	0	0	0	0	0.0	0.0	0	0	0	0	0
11/19 at Cleveland					ON.	INAC	CTIVE	LIST					0	0	0	0	0	0.0	0.0	0	0	0	0	0	0	1	1	0	0	0.0	0.0	0	0	0	0	0
11/26 at Cincinnati					ON	INAC	CTIVE	LIST					0	0	0	0	0	0.0	0.0	0	0	0	0	0	1	0	1	1	9	1.0	9.0	0	0	0	1	0
12/03 Arizona	4	1	5	0	0	0.0	0.0	0	0	0	0	0	0	0	0	0	0	0.0	0.0	0	0	0	1	0	1	0	1	1	2	0.0	0.0	0	0	0	0	0
12/07 New England	2	3	5	1	1	0.0	0.0	0	0	0	0	0						İΝΑ	CTIVE						4	2	6	1	1	0.0	0.0	0	0	0	0	0
12/16 at Indianapolis																																				
12/23 Cincinnati																																				
12/31 at Seattle																																				
01/07 at Baltimore																																				
TOTALS	43	21	64	1	1	0.0	0.0	0	0	0	0	2	9	2	11	3	16	3.0	16.0	0	0	0	5	0	11	5	16	5	18	2.0	15.0	0	0	1	2	0

				С	AME	RON	HEY	WAF	2D								ALE	ΧН	IGHSN	ІІТН									COL	E HC	LCO	MB				
				Ĭ	TFL	Τ											TFL	T											TFL							
DATE OPP.	S	Α	TK	TFL	. Y	SK	SKY	INT	FR	FF	PR	PD	S	A	TK	TFL	Υ	SI	SKY	INT	FR	FF	PR	PD	S	A	TK	TFL	Υ	SK	SKY	INT	FR	FF	PR I	PD
09/10 San Francisco	0	0	0	0	0		0.0	0	0	0	1	0	4	3	7	1	1	0.0	0.0	0	0	0	0	0	2	3	5	0	0	0.0	0.0	0	0	1	0	0
09/18 Cleveland							RESE						5	2	7	1	0	1.0	0 4.0	1	0	1	2	1	3	5	8	1	0	0.0	0.0	0	0	1	0	0
09/24 at Las Vegas							RESE						0	0	0	0	0	0.0	0.0	0	0	0	2	0	5	0	5	1	0	0.0	0.0	0	0	0	0	1
10/01 at Houston							RESE						0	3	3	0	0	0.0	0.0	0	0	0	3	0	4	3	7	0	0	0.0	0.0	0	0	0	0	0
10/08 Baltimore					INJ	JRED	RESE	RVE					1	1	2	0	0	1.0	0.8	0	0	1	0	0	8	1	9	1	1	0.0	0.0	0	0	0	1	1
10/22 at L.A. Rams					INJ	JRED	RESE	RVE					2	0	2	0	0	0.0	0.0	0	0	0	0	0	3	5	8	1	2	0.0	0.0	0	0	0	0	0
10/29 Jacksonville					INJ	JRED	RESE	RVE					3	1	4	1	4	0.	5 3.5	0	0	0	1	0	6	4	10	0	0	0.0	0.0	0	1	0	0	0
11/02 Tennessee	4	2	6	1	8	0.0	0.0	0	0	0	0	0	2	2	4	2	12	2.1	0 12.0	0	0	0	5	0	0	2	2	0	0	0.0	0.0	0	0	0	1	0
11/12 Green Bay	2	1	3	1	0	0.0	0.0	0	0	0	0	0	1	2	3	0	0	0.0	0.0	0	0	0	1	1					INJL	JRED .	RESE	RVE				
11/19 at Cleveland	5	0	5	1	0	0.0	0.0	0	0	0	0	0	2	4	6	0	0	0.0	0.0	0	0	0	0	0					INJL	JRED .	RESE	RVE				
11/26 at Cincinnati	3	1	4	1	6	1.0	6.0	0	0	0	1	0	0	1	1	0	0	0.0	0.0	0	0	0	0	0					INJL	JRED .	RESE	RVE				
12/03 Arizona	1	0	1	0	0	0.0	0.0	0	0	0	0	0	5	3	8	2	9	1.3	5 10.0	0	0	0	2	0					INJL	JRED .	RESE	RVE				
12/07 New England	5	1	6	1	8	1.0	8.0	0	0	0	1	0	2	0	2	0	0	0.0	0.0	0	0	0	0	0					INJL	JRED .	RESE	RVE				
12/16 at Indianapolis																																				
12/23 Cincinnati																																				
12/31 at Seattle																																				
01/07 at Baltimore																																				
TOTALS	20	5	25	5	22	2.0	14.0	0	0	0	3	0	27	22	49	7	26	6.0	0 37.5	1	0	2	16	2	31	23	54	4	3	0.0	0.0	0	1	2	2	2

					-	DAM	ONT	AE K	A 7EI								-	MILE	c v	LLEB	DEV	u .								DEA	IARV	INLL	EAL				
					_	TFL		AE N	AZE									TFL		LLED	REV	<u> </u>								TFL		IN L	AL				
DATE	OPP.	s		тк	TFL			SKY	INT	FR		PR	PD	s		тк				SKY	INT	FR		PR	PD			ΤK	TFL		SK	SKY	INT	FR	FF	PR I	D
09/10	San Francisco	3	1	4	0	0	0.0	0.0	0	0	0	0	0	0	0	0	0	0	0.0	0.0	0	0	0	0	0	2	1	3	1	0	0.0	0.0	0	0	0	1	0
09/18	Cleveland	6	0	6	0	0	0.0	0.0	0	1	0	0	0	0	0	0	0	0	0.0	0.0	0	0	0	0	0	2	1	3	1	2	1.0	2.0	0	0	0	1	0
09/24	at Las Vegas	2	0	2	0	0	0.0	0.0	0	0	0	0	0	0	0	0	0	0	0.0	0.0	0	0	0	0	0	2	0	2	0	0	0.0	0.0	0	0	0	0	0
10/01	at Houston	3	0	3	0	0	0.0	0.0	0	0	0	0	0	0	0	0	0	0	0.0	0.0	0	0	0	0	0	2	0	2	0	0	0.0	0.0	0	0	0	0	1
10/08	Baltimore	1	2	3	0	0	0.0	0.0	0	1	0	0	0	0	0	0	0	0	0.0	0.0	0	0	0	0	0					ON	NACT	IVE L	IST				
10/22	at L.A. Rams	4	3	7	0	0	0.0	0.0	0	0	0	0	0	0	0	0	0	0	0.0	0.0	0	0	0	0	0	0	2	2	0	0	0.0	0.0	0	0	0	0	0
10/29	Jacksonville	5	0	5	0	0	0.0	0.0	1	0	0	0	1	2	0	2	1	1	0.0	0.0	0	0	0	0	0	1	0	1	0	0	0.0	0.0	0	0	0	0	0
11/02	Tennessee	3	1	4	0	0	0.0	0.0	0	0	0	0	0	0	0	0	0	0	0.0	0.0	0	0	0	0	0	1	1	2	0	0	0.0	0.0	0	0	0	0	0
11/12	Green Bay	4	1	5	0	0	0.0	0.0	1	0	0	0	1	0	0	0	0	0	0.0	0.0	0	0	0	0	0	0	0	0	0	0	0.0	0.0	0	0	0	0	0
11/19	at Cleveland	3	2	5	0	0	0.0	0.0	0	0	0	0	0	1	0	1	0	0	0.0	0.0	0	0	0	0	0	0	0	0	0	0	0.0	0.0	0	0	0	0	0
11/26	at Cincinnati	2	3	5	0	0	0.0	0.0	0	0	0	0	1	0	0	0	0	0	0.0	0.0	0	0	0	0	0	0	0	0	0	0	0.0	0.0	0	0	0	0	0
12/03	Arizona	3	1	4	0	0	0.0	0.0	0	0	0	0	0	0	0	0	0	0	0.0	0.0	0	0	0	0	0	0	0	0	0	0	0.0	0.0	0	0	0	0	0
12/07	New England	3	0	3	0	0	0.0	0.0	0	0	0	0	0	0	0	0	0	0	0.0	0.0	0	0	0	0	0						INAC	TIVE					
12/16	at Indianapolis																																				$\neg$
12/23	Cincinnati																																				
12/31	at Seattle																																				П
01/07	at Baltimore																																				
TOTAL	S	42	14	56	0	0	0.0	0.0	2	2	0	0	3	3	0	3	1	1	0.0	0.0	0	0	0	0	0	10	5	15	2	2	1.0	2.0	0	0	0	2	1

		_																			-		-													
				Į.			OUD	RM	LK						_				U NE	AL_										RY O	GUN.	JOB		_	_	
					TFL			l	_								TFL						١					L	TFL			l		_		
DATE OPP.	8	<u> </u>	TK	II	L Y	SK			FK	H		PD	S			TFL	Y		SKY	_		FF		PD	S		IK	TFL	Υ		SKY	_		<u> ++</u>	PR	
09/10 San Francisco	0	_1	1	0	0	0.0	0.0	0	0	0	0	2	2	3	5	0	0	0.0	0.0	0	0	0	0	0	2	0	2	0	0	0.0	0.0	0	0	0	0	0
09/18 Cleveland	0	0	0	0	0	0.0	0.0	0	0	0	0	0	4	2	6	0	0	0.0	0.0	0	0	0	0	1	3	1	4	1	7	1.0	7.0	0	1	0	2	0
09/24 at Las Vegas	0	0	0	0	0	0.0	0.0	0	0	0	0	0	2	2	4	0	0	0.0	0.0	0	0	0	0	0	0	1	1	0	0	0.0	0.0	0	0	0	0	0
10/01 at Houston	1	0	1	0	0	0.0	0.0	0	0	0	0	0	2	2	4	1	5	0.0	0.0	0	0	0	0	0	2	2	4	0	0	0.0	0.0	0	0	0	0	0
10/08 Baltimore	0	2	2	0	0	0.0	0.0	0	0	0	0	0	5	0	5	0	0	0.0	0.0	0	0	0	0	0	1	0	1	0	0	0.0	0.0	0	0	1	0	0
10/22 at L.A. Rams	0	0	0	0	0	0.0	0.0	0	0	0	0	0	4	0	4	0	0	0.0	0.0	0	0	0	0	0	2	2	4	1	6	1.0	6.0	0	0	0	1	0
10/29 Jacksonville	1	1	2	0	0	0.0	0.0	0	0	0	0	0	7	0	7	0	0	0.0	0.0	0	1	0	0	0	3	2	5	0	0	0.0	0.0	0	0	0	0	0
11/02 Tennessee	0	2	2	0	0	0.0	0.0	0	0	0	0	0	3	4	7	0	0	0.0	0.0	0	0	0	0	0	3	2	5	0	0	0.0	0.0	0	0	0	1	0
11/12 Green Bay	2	0	2	0	0	0.0	0.0	0	0	0	0	0	4	4	8	0	0	0.0	0.0	1	0	0	0	1	0	1	1	0	0	0.0	0.0	0	0	0	0	0
11/19 at Cleveland	0	1	1	0	0	0.0	0.0	0	0	0	0	0							OT PL						0	1	1	0	0	0.0	0.0	0	0	0	1	0
11/26 at Cincinnati	0	0	0	0	0	0.0	0.0	0	0	0	0	0							) RES						0	0	0	0	0	0.0	0.0	0	0	0	1	1
12/03 Arizona	2	1	3	0	0	0.0	0.0	0	0	0	0	0					INJ	UREL	) RES	ERVE					0	3	3	0	0	0.0	0.0	0	0	0	0	1
12/07 New England	0	0	0	0	0	0.0	0.0	0	0	0	0	0					INJ	UREL	) RES	ERVE					0	2	2	0	0	0.0	0.0	0	0	0	0	0
12/16 at Indianapolis																																				
12/23 Cincinnati																																				
12/31 at Seattle																																				
01/07 at Baltimore																																				
TOTALS	6	8	14	0	0	0.0	0.0	0	0	0	0	2	33	17	50	1	5	0.0	0.0	1	1	0	0	2	16	17	33	2	13	2.0	13.0	0	1	1	6	2

																																						_
					_			CKI	PETE	RSO	N										ORTE	R JF	₹.										H RIL	EY				
																			TFL												TFL							
DATE OPP.		S	Α	TK	TF	L	Y	SK	SKY	INT	FR	FF	PR	PD	S	A	T	TF	L Y	SI	SKY	IN.	T F	≀ FF	PR	PD	S	Α	TK	TFL	Υ	SK	SKY	INT	FR	FF.	PR P	D
09/10 San Fra	ncisco	0	2	2	0	)	0	0.0	0.0	0	0	0	0	2	1	0	1	0	0	0.0	0.0	0	0	0	0	0	0	0	0	0	0	0.0	0.0	0	0	0	0 (	0
09/18 Clevelar	nd	2	0	2	0	)	0	0.0	0.0	0	0	0	0	1	0	0	0	0	0	0.0	0.0	0	0	0	0	1	1	0	1	1	2	1.0	2.0	0	0	0	1 (	0
09/24 at Las V	/egas	4	1	5	0	)	0	0.0	0.0	1	0	0	0	1	2	0	2	0	0	0.0	0.0	0	0	0	0	0	0	0	0	0	0	0.0	0.0	0	0	0	0 (	0
10/01 at Hous	ton	3	2	5	0	)	0	0.0	0.0	0	0	0	0	1	0	0	0	0	0	0.0	0.0	0	0	0	0	0	0	0	0	0	0	0.0	0.0	0	0	0	0 (	0
10/08 Baltimo	re	1	0	1	0	)	0	0.0	0.0	0	0	0	0	1	0	2	2	0	0	0.0	0.0	1	0	0	0	1	0	0	0	0	0	0.0	0.0	0	0	0	0 (	0
10/22 at L.A. F	Rams	3	0	3	0	)	0	0.0	0.0	0	0	0	0	0	2	1	3	0	0	0.0	0.0	0	0	0	0	1	0	0	0	0	0	0.0	0.0	0	0	0	0 (	0
10/29 Jackson	nville	2	0	2	0	)	0	0.0	0.0	0	0	0	0	0	4	1	5	0	0	0.0	0.0	0	0	0	0	0	0	0	0	0	0	0.0	0.0	0	0	0	0 (	0
11/02 Tenness	see	3	0	3	0	)	0	0.0	0.0	0	0	0	0	1	3	0	3	0	0	0.0	0.0	0	0	0	0	1	0	0	0	0	0	0.0	0.0	0	0	0	0 (	0
11/12 Green B	lay	2	0	2	0	)	0	0.0	0.0	0	0	0	0	1	3	1	4	1	5	0.0	0.0	0	0	0	0	0	2	1	3	1	5	0.0	0.0	0	0	0	0 (	0
11/19 at Cleve	eland	3	0	3	0	)	0	0.0	0.0	0	0	0	0	1	5	1	6	0	0	0.0	0.0	0	0	0	0	1					INJ	UREL	) RESE	RVE				П
11/26 at Cinci	nnati	1	1	2	0	)	0	0.0	0.0	0	0	0	0	1	1	1	2	0	0	0.0	0.0	0	0	0	0	1					INJ	UREC	) RESE	RVE				
12/03 Arizona	l	0	0	0	0	)	)	0.0	0.0	0	0	0	0	0	2	2	4	0	0	0.0	0.0	0	0	0	0	0					INJ	UREC	RESE	RVE				П
12/07 New En	gland	3	0	3	0	)	0	0.0	0.0	0	0	0	0	0	4	0	4	0	0	0.0	0.0	0	0	0	0	1					INJ	UREC	RESE	RVE				
12/16 at India	napolis														Г																							
12/23 Cincinna	ati																																					
12/31 at Seatt	le														Г																							
01/07 at Baltin	more														Г																							
TOTALS		27	6	33	0	)	0	0.0	0.0	1	0	0	0	10	2	7 9	36	1	5	0.0	0.0	1	0	0	0	7	3	1	4	2	7	1.0	2.0	0	0	0	1 (	0

				E	LAN	DON	ROB	ERT	S								MAF	RKF	ROBINS	SON									DA	RIU	RUS	SH.				
DATE OPP.			тк		TFL		SKY	INIT	-		DD.				TV	TFL	TFL		( SKY	INIT			DD.	DD.	٠		TV	TFL	TFL		SKY	шт			DD.	
09/10 San Francisco	6		Ω	2	2	0.0		0	0	0	0	0	0	Λ	0	0	0		0.0	0	0	0	0	0	•	А	IK	ITL			efs	1141	FK	•	PK	4
09/18 Cleveland	2	0	2	0	0		0.0	0	0	0	-	0	0	n	n	0	0	-	0.0	0	0	0	0	0						Chi						-
09/24 at Las Vegas	1	2	3	0	0		0.0	0	0	0	-	0	2	0	2	0	0		0.0	0	0	0	0	0							efs					
10/01 at Houston	5	_	10	1	0		0.0	0	0	0	-	0	0	0	0	0	0	-	0.0	0	0	0	0	0							efs			_		_
10/08 Baltimore	5	_	8	0	0		0.0	0	0	0	0	0	0	0	0	0	0		0.0	0	0	0	0	0						Chi	efs					
10/22 at L.A. Rams	3		3	0	0		0.0	0	0	0	0	0	0	0	0	0	0		0.0	0	0	0	0	0					ON	NAC	TIVE L	IST		_		
10/29 Jacksonville	4	_	5	1	6		9.5	0	0	0	-	0	0	0	0	0	0	-	0.0	0	0	0	0	0			ı	DID I	IOT	PLAY	(NON	I-INJ	URY)			
11/02 Tennessee	4	5	9	1	1	0.0	0.0	0	0	0	0	0	0	0	0	0	0	0.0	0.0	0	0	0	0	0	2	1	3	0	0	0.0	0.0	0	0	0	0	1
11/12 Green Bay	6	2	8	1	2	0.0	0.0	0	0	0	0	1	2	1	3	0	0	0.0	0.0	0	0	0	0	0					ON	NAC	TIVE L	IST				
11/19 at Cleveland	11	4	15	2	4	0.0	0.0	0	0	0	0	0	0	0	0	0	0	0.0	0.0	0	0	0	0	0					ON I	NAC	TIVE L	IST		_		П
11/26 at Cincinnati	4	2	6	1	6	0.0	0.0	0	0	0	0	0	0	0	0	0	0	0.0	0.0	0	0	0	0	0	0	0	0	0	0	0.0	0.0	0	0	0	0	0
12/03 Arizona	1	2	3	0	0	0.0	0.0	0	0	0	0	0	4	3	7	0	0	0.0	0.0	0	0	0	0	0					ON I	NAC	TIVE I	IST				
12/07 New England	2	4	6	1	10	1.0	10.0	0	0	0	1	1	1	0	1	0	0	0.0	0.0	0	0	0	0	0	0	0	0	0	0	0.0	0.0	0	0	0	0	0
12/16 at Indianapolis																																				
12/23 Cincinnati																																				
12/31 at Seattle																																				
01/07 at Baltimore																																				
TOTALS	54	32	86	10	31	2.5	19.5	0	0	0	5	2	9	4	13	0	0	0.0	0.0	0	0	0	0	0	2	1	3	0	0	0.0	0.0	0	0	0	0	1

				C	HAN	DON	SUL	LIVA	N							TR	ENT	ON	THO	MPS	ON								MY	KAL	WAL	KER				
					TFL			Ι									TFL												TFL		SK					
DATE OPP.	8	A			. Ү		SKY						8	<u>A</u>	IK	IHL			K SKY		FK	#	PK	PU	8	<u> </u>	IK	IHL		SK			FR	Ht.	PK I	עץ
09/10 San Francisco	0		0	0	0		0.0	0	0	0	0	0							OT PL												ROS					
09/18 Cleveland	2	2	4	0	0	0.0	0.0	0	0	0	0	1							OT PL										N0		ROS	TER				
09/24 at Las Vegas	0	0	0	0	0	0.0	0.0	0	0	0	0	0					DI	D N	OT PL	ΑY										Rai	ders					
10/01 at Houston	0	2	2	0	0	0.0	0.0	0	0	0	0	0					DI	D N	OT PL	ΑY										Rai	ders					
10/08 Baltimore	2	0	2	0	0	0.0	0.0	0	0	1	0	0					DI	D N	OT PL	AY										Rai	ders					
10/22 at L.A. Rams	1	0	1	0	0	0.0	0.0	0	0	0	0	0					DI	D N	OT PL	AY										Rai	ders					_
10/29 Jacksonville	0	2	2	0	0	0.0	0.0	0	0	0	0	0					DI	DΝ	OT PL	AY																
11/02 Tennessee	0	0	0	0	0	0.0	0.0	0	0	0	0	0					DI	DΝ	OT PL	ΑY																
11/12 Green Bay	0	0	0	0	0	0.0	0.0	0	0	0	0	1	0	0	0	0	0	0.	0.0	0	0	0	0	0												
11/19 at Cleveland	1	1	2	0	0	0.0	0.0	1	0	0	0	2	5	1	6	0	0	0.	0.0	0	0	0	0	2												
11/26 at Cincinnati	1	0	1	0	0	0.0	0.0	0	0	0	0	0	5	0	5	0	0	0.	0.0	1	0	0	0	1												
12/03 Arizona	0	0	0	0	0	0.0	0.0	0	0	0	0	0	2	1	3	0	0	0.	0.0	0	0	0	0	0	7	3	10	1	0	0.0	0.0	0	0	0	0	0
12/07 New England	0	0	0	0	0	0.0	0.0	0	0	0	0	0	1	0	1	0	0	0.	0.0	0	0	0	0	0												
12/16 at Indianapolis																																				
12/23 Cincinnati																																				
12/31 at Seattle																																				
01/07 at Baltimore																																				
TOTALS	7	7	14	0	0	0.0	0.0	1	0	1	0	4	13	2	15	0	0	0.	0.0	1	0	0	0	3	7	3	10	1	0	0.0	0.0	0	0	0	0	0

					- 1.0	1/1.1	VALL	OF											WATT										ADI	MON	I WA	TTC	-			
					TFI		VALL	ACE									TFL	I.J.	NAII										TFL	NUI	I WA	115				
DATE OPP.		٨	тк	TEI			( SKY	IMT	ED	EE	DD	DN	s	Α	тк	TEI	ILL A	sĸ	SKY	INT	ED	EE	DD	PD	s	٨	TK			CK.	SKY	INT	ED	EE	DD	PN.
09/10 San Francisco	2	1	3	n	0		0.0	0	Ω	Ω	0	0	5	0	5	1	9		17.0		1	2	5	1	ŭ	-					TIVE			•	•	-
09/18 Cleveland	5	0	5	0	0		0.0	0	0	0	0	0	2	2	4	2	8	1.0		0	1	0	4	1	2	0	2	0	0	n n	0.0	0	0	0	0	0
09/24 at Las Vegas	4	2	6	0	n		0.0	2	0	0	0	4	2	0	2	2	16	2.0			n	n	3	0	0	0	0	0	0		0.0	0	0	0	0	0
10/01 at Houston	4	0	1	0	0		0.0	0	0	0	0		1	1	2	0	0	0.0		0	'n	0	1	0	0	0	0	0	0		0.0	0	0	0	0	0
10/01 de riodstoil	3	0	3	0	0		0.0	-	0	0	0	1	2	0	2	2	15	2.0		-	1	n	2	2	0	1	1	0	0		0.0	0	0	0	0	0
10/00 buildings	0	3	3	0	0		0.0	-	0	0	0	0	0	1	1	0	0	0.0		1	÷.	0	0	1	0	0	'n	0	0	-	0.0	0	0	0	0	0
10/22 dre.A. Rullis	-	_	_	-			CTIVE		-	_	0	_	1	1	2	0	0	0.5	4.0	0	0	0	1	1	0	2	2	0	0		4.0	-	0		2	0
11/02 Tennessee	0	0	0	0	0		0.0	-	0	0	0	2	2	2	4	1	8	1.0		0	0	0	2	0	U			U			CTIVE		U	U		U
11/12 Green Bay	1	0	1	0	0		0.0	0	0	0	0		7	1	8	1	6	1.0		0	0	0	2	0	0	0	0	0	0		0.0	0	0	0	0	0
11/19 at Cleveland	0	0	<u>'</u>	0	0	-	0.0	0	0	0	0	0	4	2	6	2	6	1.0		0	0	0	3	0	0	3	3	0	0	-	0.0	0	0	0	0	0
11/26 at Cincinnati	0	0	0	0	0		0.0	0	0	0	0	1	5	0	5	1	9	2.0		-	0	1	2	0	0	0	٥	0	0		0.0	0	0	0	0	0
12/03 Arizona	2	0	2	0	0		0.0	0	0	0	0	0	3	3	6	1	2	0.5	3.0	0	0	-	2	1	1	1	0	0	0		0.0	0	0	0	0	0
	2	_		-	0			+-	0		-					1				-	0	0	-	1	1	1		0	0			+	_	_	-	_
12/07 New England	-	0	- 1	0	0	U.	0.0	0	0	0	0	0	3	2	5	1		0.0	0.0	0	0	0	0	0	0			0	0	U.U	0.0	0	0	0	0	0
12/16 at Indianapolis																																	_	_	_	_
12/23 Cincinnati																																				
12/31 at Seattle																																		_	_	
01/07 at Baltimore				_		_		_			_																								_	
TOTALS	22	6	28	0	0	0.	0.0	2	0	0	0	10	37	15	52	14	80	14.0	93.0	1	3	3	27	7	3	8	11	0	0	0.5	4.0	0	0	0	2	0

<b>FUMBLE RETURNS:</b>			COLE	HOLC	OMB			DAMO	NTAE	KAZEE			KE	ANU NI	AL			LARR'	Y OGUI	JOBI	
DATE OPP.		NO.	YDS	AVG	LG	TD	NO.	YDS	AVG	LG	TD	NO.	YDS	AVG	LG	TD	NO.	YDS	AVG	LG	TD
09/10 San Francisc	0	0	0	0.0	-	0	0	0	0.0		0	0	0	0.0		0	0	0	0.0	-	0
09/18 Cleveland		0	0	0.0	-	0	1	0	0.0	-	0	0	0	0.0		0	1	0	0.0	-	0
09/24 at Las Vegas		0	0	0.0	-	0	0	0	0.0		0	0	0	0.0		0	0	0	0.0	-	0
10/01 at Houston		0	0	0.0	-	0	0	0	0.0		0	0	0	0.0		0	0	0	0.0	-	0
10/08 Baltimore		0	0	0.0	-	0	1	1	1.0	1	0	0	0	0.0		0	0	0	0.0	-	0
10/22 at L.A. Rams		0	0	0.0	-	0	0	0	0.0	-	0	0	0	0.0	-	0	0	0	0.0	-	0
10/29 Jacksonville		1	0	0.0	-	0	0	0	0.0	-	0	1	0	0.0		0	0	0	0.0	-	0
11/02 Tennessee		0	0	0.0	-	0	0	0	0.0	-	0	0	0	0.0		0	0	0	0.0	-	0
11/12 Green Bay				RED RES			0	0	0.0		0	0	0	0.0		0	0	0	0.0	-	0
11/19 at Cleveland				RED RES			0	0	0.0	-	0			NOT P			0	0	0.0	-	0
11/26 at Cincinnati			INJUI	RED RES	ERVE		0	0	0.0	-	0		INJUI	RED RES	ERVE		0	0	0.0	-	0
12/03 Arizona			INJU	RED RES	ERVE		0	0	0.0	-	0		INJUI	RED RES	ERVE		0	0	0.0	-	0
12/07 New England			INJU	RED RES	ERVE		0	0	0.0		0		INJUI	RED RES	ERVE		0	0	0.0	-	0
12/16 at Indianapo	is																				
12/23 Cincinnati																					
12/31 at Seattle																					
01/07 at Baltimore																					
TOTALS		1	0	0.0		0	2	1	0.5	1	0	1	0	0.0		0	1	0	0.0		0

<b>FUMBL</b>	E RETURNS:		L	J. WA1	Ι	
DATE	OPP.	NO.	YDS	AVG	LG	TD
09/10	San Francisco	1	0	0.0	-	0
09/18	Cleveland	1	16	16.0	16t	1
09/24	at Las Vegas	1	0	0.0	-	0
10/01	at Houston	0	0	0.0	-	0
10/08	Baltimore	1	18	18.0	18	0
10/22	at L.A. Rams	0	0	0.0	-	0
10/29	Jacksonville	0	0	0.0	-	0
11/02	Tennessee	0	0	0.0	-	0
11/12	Green Bay	0	0	0.0	-	0
11/19	at Cleveland	0	0	0.0	-	0
11/26	at Cincinnati	0	0	0.0	-	0
12/03	Arizona	0	0	0.0	-	0
12/07	New England	0	0	0.0	-	0
12/16	at Indianapolis					
12/23	Cincinnati					
12/31	at Seattle					
01/07	at Baltimore					
TOTAL	S	4	34	8.5	18	1

INTER	CEPTION RETURNS:		KWON	ALEX/	NDER			ALEX	HIGHS	MITH			DAMO	NTAE	(AZEE			KE	ANU NE	AL	
DATE	OPP.	NO.	YDS	AVG	LG	TD	NO.	YDS	AVG	LG	TD	NO.	YDS	AVG	LG	TD	NO.	YDS	AVG	LG	TD
09/10	San Francisco	0	0	0.0	-	0	0	0	0.0	-	0	0	0	0.0	-	0	0	0	0.0		0
09/18	Cleveland	0	0	0.0	-	0	1	30	30.0	30t	1	0	0	0.0	-	0	0	0	0.0	-	0
09/24	at Las Vegas	0	0	0.0	-	0	0	0	0.0		0	0	0	0.0	-	0	0	0	0.0	-	0
10/01	at Houston	0	0	0.0		0	0	0	0.0		0	0	0	0.0	-	0	0	0	0.0		0
10/08	Baltimore	0	0	0.0		0	0	0	0.0		0	0	0	0.0	-	0	0	0	0.0		0
10/22	at L.A. Rams	0	0	0.0	-	0	0	0	0.0	-	0	0	0	0.0	-	0	0	0	0.0		0
10/29	Jacksonville	0	0	0.0	-	0	0	0	0.0		0	1	7	7.0	7	0	0	0	0.0	-	0
11/02	Tennessee	1	0	0.0	-	0	0	0	0.0	-	0	0	0	0.0	-	0	0	0	0.0	-	0
11/12	Green Bay	0	0	0.0	-	0	0	0	0.0	-	0	1	30	30.0	30	0	1	32	32.0	32	0
11/19	at Cleveland			RED RES			0	0	0.0	-	0	0	0	0.0	-	0			NOT PL		
11/26	at Cincinnati		INJUR	RED RES	ERVE		0	0	0.0		0	0	0	0.0	-	0		INJUI	RED RES	ERVE	
12/03	Arizona		INJU	RED RES	ERVE		0	0	0.0	-	0	0	0	0.0	-	0		INJUI	RED RES	ERVE	
12/07	New England		INJUF	RED RES	ERVE		0	0	0.0		0	0	0	0.0	-	0		INJUI	RED RES	ERVE	
12/16	at Indianapolis																				
12/23	Cincinnati																				
12/31	at Seattle																				
01/07	at Baltimore																				
TOTAL	S	1	0	0.0		0	1	30	30.0	30T	1	2	37	18.5	30	0	1	32	32.0	32	0

INTER	CEPTION RETURNS:		ATDIC	K PET	EDCOI			INEV	PORTE	D ID		_	HAND	ON SU	LIVAI	u .	TI	DENTO	N THO	MDCO	M
DATE	OPP.	NO.	YDS	AVG	LG	TD	NO.	YDS	AVG	LG.	TD	NO.	YDS	AVG	LG	TD	NO.	YDS	AVG	LG	TD
09/10	San Francisco	0	0	0.0		0	0	0	0.0		0	0	0	0.0	-	0			NOT P		
09/18	Cleveland	0	0	0.0	_	0	0	0	0.0	_	0	0	0	0.0	_	0		DID	NOT P	AY	
09/24	at Las Vegas	1	0	0.0	-	0	0	0	0.0	-	0	0	0	0.0	-	0		DID	NOT P	AY	
10/01	at Houston	0	0	0.0	-	0	0	0	0.0	-	0	0	0	0.0	-	0		DID	NOT P	AY	
10/08	Baltimore	0	0	0.0	-	0	1	0	0.0	-	0	0	0	0.0	-	0		DID	NOT P	.AY	
10/22	at L.A. Rams	0	0	0.0	-	0	0	0	0.0	-	0	0	0	0.0	-	0		DID	NOT P	AY	
10/29	Jacksonville	0	0	0.0	-	0	0	0	0.0		0	0	0	0.0	-	0		DID	NOT P	.AY	
11/02	Tennessee	0	0	0.0	-	0	0	0	0.0		0	0	0	0.0	-	0		DID	NOT P	AY	
11/12	Green Bay	0	0	0.0	-	0	0	0	0.0	-	0	0	0	0.0	-	0	0	0	0.0	-	0
11/19	at Cleveland	0	0	0.0	-	0	0	0	0.0		0	1	0	0.0	-	0	0	0	0.0	-	0
11/26	at Cincinnati	0	0	0.0	-	0	0	0	0.0	-	0	0	0	0.0	-	0	1	6	6.0	6	0
12/03	Arizona	0	0	0.0	-	0	0	0	0.0		0	0	0	0.0	-	0	0	0	0.0	-	0
12/07	New England	0	0	0.0	-	0	0	0	0.0	-	0	0	0	0.0	-	0	0	0	0.0	-	0
12/16	at Indianapolis																				
12/23	Cincinnati																				
12/31	at Seattle																				
01/07	at Baltimore																				
TOTAL	S	1	0	0.0		0	1	0	0.0		0	1	0	0.0		0	1	6	6.0	6	0

INTERCEPTION RETURNS:		LEV	WALL	ACE			T.	J. WA1	т	
DATE OPP.	NO.	YDS	AVG	LG	TD	NO.	YDS	AVG	LG	TD
09/10 San Francisco	0	0	0.0		0	0	0	0.0	-	0
09/18 Cleveland	0	0	0.0		0	0	0	0.0		0
09/24 at Las Vegas	2	0	0.0		0	0	0	0.0	-	0
10/01 at Houston	0	0	0.0		0	0	0	0.0	-	0
10/08 Baltimore	0	0	0.0		0	0	0	0.0	-	0
10/22 at L.A. Rams	0	0	0.0		0	1	24	24.0	24	0
10/29 Jacksonville		ON IN	IACTIVE	LIST		0	0	0.0	-	0
11/02 Tennessee	0	0	0.0		0	0	0	0.0	-	0
11/12 Green Bay	0	0	0.0		0	0	0	0.0	-	0
11/19 at Cleveland	0	0	0.0		0	0	0	0.0		0
11/26 at Cincinnati	0	0	0.0		0	0	0	0.0	-	0
12/03 Arizona	0	0	0.0		0	0	0	0.0		0
12/07 New England	0	0	0.0		0	0	0	0.0	-	0
12/16 at Indianapolis										
12/23 Cincinnati										
12/31 at Seattle										
01/07 at Baltimore										
TOTALS	2	0	0.0		0	1	24	24.0	24	0

	CAL	VIN AUSTI	N III	M	ILES BOYK	IN	N	IICK HERBI	G	CON	NOR HEYW	/ARD
DATE OPP.	TKL	AST	TOT	TKL	AST	TOT	TKL	AST	TOT	TKL	AST	TOT
09/10 San Francisco	0	0	0	0	0	0	0	0	0	0	0	0
09/18 Cleveland	0	0	0	0	0	0	0	0	0	0	0	0
09/24 at Las Vegas	0	0	0	0	0	0	0	0	0	0	0	0
10/01 at Houston	0	0	0	0	0	0	1	0	1	0	0	0
10/08 Baltimore	0	0	0	0	0	0	0	0	0	0	0	0
10/22 at L.A. Rams	0	0	0	0	0	0	1	0	1	0	0	0
10/29 Jacksonville	0	0	0	1	0	1	0	1	1	0	0	0
11/02 Tennessee	0	0	0	1	0	1	0	0	0	1	0	1
11/12 Green Bay	0	0	0	0	1	1	0	0	0	0	0	0
11/19 at Cleveland	0	0	0	0	0	0	1	0	1	0	0	0
11/26 at Cincinnati	0	0	0	0	0	0	0	0	0	0	0	0
12/03 Arizona	0	0	0	0	0	0	0	0	0	0	0	0
12/07 New England	0	0	0	0	0	0	1	0	1	0	0	0
12/16 at Indianapolis												
12/23 Cincinnati												
12/31 at Seattle												
01/07 at Baltimore												
TOTALS	0	0	0	2	1	3	4	1	5	1	0	1

		MIL	ES KILLEB	REW	CHR	ISTIAN KU	JNTZ	PAT	RICK PETE	RSON	J/	MES PIERI	₹E
DATE	OPP.	TKL	AST	TOT	TKL	AST	TOT	TKL	AST	TOT	TKL	AST	TOT
09/10	San Francisco	1	1	2	2	0	2	0	0	0	0	0	0
09/18	Cleveland	0	0	0	0	0	0	0	0	0	0	0	0
09/24	at Las Vegas	2	0	2	0	0	0	0	0	0	0	0	0
10/01	at Houston	1	0	1	0	0	0	0	0	0	0	0	0
10/08	Baltimore	1	0	1	0	1	1	0	0	0	0	1	1
10/22	at L.A. Rams	0	0	0	0	0	0	0	0	0	0	0	0
10/29	Jacksonville	1	0	1	0	1	1	0	0	0	1	0	1
11/02	Tennessee	0	0	0	0	0	0	0	0	0	0	0	0
11/12	Green Bay	0	0	0	0	0	0	0	0	0	3	0	3
11/19	at Cleveland	1	0	1	0	0	0	0	0	0	0	0	0
11/26	at Cincinnati	1	0	1	0	0	0	0	0	0	0	0	0
12/03	Arizona	2	0	2	0	0	0	0	0	0	1	1	2
12/07	New England	0	0	0	0	0	0	0	0	0		INACTIVE	
12/16	at Indianapolis												
12/23	Cincinnati												
12/31	at Seattle												
01/07	at Baltimore												
TOTAL	.S	10	1	11	2	2	4	0	0	0	5	2	7

	JOI	EY PORTER	JR.	Е	LIJAH RILE	Υ	MA	RK ROBINS	SON	CHAI	IDON SULL	.IVAN
DATE OPP.	TKL	AST	TOT	TKL	AST	TOT	TKL	AST	TOT	TKL	AST	TOT
09/10 San Francisco	0	0	0	0	1	1	0	0	0	0	0	0
09/18 Cleveland	0	0	0	0	0	0	0	0	0	0	0	0
09/24 at Las Vegas	0	0	0	0	0	0	2	0	2	0	0	0
10/01 at Houston	0	1	1	0	1	1	0	0	0	0	0	0
10/08 Baltimore	0	0	0	0	0	0	0	0	0	0	0	0
10/22 at L.A. Rams	0	0	0	0	0	0	0	0	0	0	0	0
10/29 Jacksonville	0	0	0	0	0	0	0	0	0	0	0	0
11/02 Tennessee	0	0	0	0	0	0	1	0	1	1	0	1
11/12 Green Bay	0	0	0	0	0	0	0	0	0	1	0	1
11/19 at Cleveland	0	0	0	INJ	URED RESE	RVE	0	1	1	0	0	0
11/26 at Cincinnati	0	0	0	INJ	URED RESE	RVE	0	0	0	0	0	0
12/03 Arizona	0	0	0	INJ	URED RESE	RVE	0	1	1	0	0	0
12/07 New England	0	0	0	INJ	URED RESE	RVE	0	0	0	0	0	0
12/16 at Indianapolis												
12/23 Cincinnati												
12/31 at Seattle												
01/07 at Baltimore												
TOTALS	0	1	1	0	2	2	3	2	5	2	0	2

		Ri	OD WILLIAI	AS.
DATE	OPP.	TKL	AST	TOT
09/10	San Francisco			
09/18	Cleveland			
09/24	at Las Vegas			
10/01	at Houston			
10/08	Baltimore	0	0	0
10/22	at L.A. Rams	0	0	0
10/29	Jacksonville	1	0	1
11/02	Tennessee	0	0	0
11/12	Green Bay	1	0	1
11/19	at Cleveland	1	0	1
11/26	at Cincinnati	0	0	0
12/03	Arizona	0	1	1
12/07	New England	0	0	0
12/16	at Indianapolis			
12/23	Cincinnati			
12/31	at Seattle			
01/07	at Baltimore			
TOTALS		3	1	4

<b>PUNTING</b>	<u>G:</u>				PRESSLEY	HARVIN III			
DATE C	OPP.	NO.	YDS	AVG	ТВ	IN 20	LG	NET	BLK
09/10 S	San Francisco	6	254	42.3	0	1	57	35.5	0
09/18 C	Cleveland	7	320	45.7	2	4	61	40.0	0
09/24 a	at Las Vegas	6	323	53.8	0	3	63	46.5	0
10/01 a	at Houston				ON INAC	TIVE LIST			
10/08 B	Baltimore				ON INAC	TIVE LIST			
10/22 a	at L.A. Rams	5	218	43.6	0	2	55	43.6	0
10/29 J	Jacksonville	6	257	42.8	0	0	52	37.2	0
11/02 T	Tennessee	4	200	50.0	0	3	62	48.3	0
11/12 G	Green Bay	5	224	44.8	0	3	56	42.4	0
11/19 a	at Cleveland	9	355	39.4	0	4	48	35.3	0
11/26 a	at Cincinnati	4	172	43.0	2	2	59	33.0	0
12/03 A	Arizona	4	179	44.8	0	2	49	38.8	0
12/07 N	New England	6	267	44.5	1	1	53	41.2	0
12/16 a	at Indianapolis								
12/23 C	Cincinnati								
12/31 a	at Seattle								
01/07 a	at Baltimore								
TOTALS		62	2,769	44.7	5	25	63	39.8	0

FIELD GOALS:					CHRIS E	BOSWELL				
DATE OPP.	0-19	20-29	30-39	40-49	50+	TOTAL	FGM	FGA	PCT	LG
09/10 San Francisco	0/0	0/0	0/0	0/0	0/0	0/0	0	0	0.0%	0
09/18 Cleveland	0/0	0/0	0/0	0/0	2/2	2/2	2	2	100.0%	52
09/24 at Las Vegas	0/0	0/0	0/0	2/2	1/1	3/3	3	3	100.0%	57
10/01 at Houston	0/0	1/1	1/1	0/0	0/0	2/2	2	2	100.0%	35
10/08 Baltimore	0/0	1/1	0/0	2/2	0/0	3/3	3	3	100.0%	43
10/22 at L.A. Rams	0/0	0/0	0/0	0/0	1/1	1/1	1	1	100.0%	53
10/29 Jacksonville	0/0	1/1	0/0	0/0	0/1	1/2	1	2	50.0%	22
11/02 Tennessee	0/0	1/1	1/1	0/0	0/0	2/2	2	2	100.0%	30
11/12 Green Bay	0/0	0/0	1/1	2/2	0/0	3/3	3	3	100.0%	49
11/19 at Cleveland	0/0	1/1	0/0	0/0	0/0	1/1	1	1	100.0%	28
11/26 at Cincinnati	0/0	0/0	2/2	1/1	0/0	3/3	3	3	100.0%	41
12/03 Arizona	0/0	1/1	0/0	0/1	0/0	1/2	1	2	50.0%	29
12/07 New England	0/0	0/0	0/0	0/0	1/1	1/1	1	1	100.0%	56
12/16 at Indianapolis										
12/23 Cincinnati										
12/31 at Seattle										
01/07 at Baltimore										
TOTALS	0/0	6/6	5/5	7/8	5/6	23/25	23	25	92.0%	57

KICKOFF RETURNS:		ANTH	ONY MC	FARLA	ND JR			GU	NNER O	LSZEW	ISKI			G	EORGE	PICKEN	IS	
DATE OPP.	NO.	YDS	AVG	LG	FC	TD	NO.	YDS	AVG	LG	FC	TD	NO.	YDS	AVG	LG	FC	TD
09/10 San Francisco	3	91	30.3	34	0	0			ON INAC	TIVE LIS	T		0	0	0.0	0	0	0
09/18 Cleveland							1	0	0.0	0	0	0	0	0	0.0	0	0	0
09/24 at Las Vegas		- 1	NJURED	RESERV	Έ				ON INAC	TIVE LIS	T		0	0	0.0	0	0	0
10/01 at Houston		1	NJURED	RESERV	Έ			-	ON INAC	TIVE LIS	T		0	0	0.0	0	0	0
10/08 Baltimore		- 1	NJURED	RESERV	Έ		1	24	24.0	24	0	0	0	0	0.0	0	0	0
10/22 at L.A. Rams	INJURI	ED RESE	RVE - DE	SIGNATI	D FOR	RETURN		٨	IOT ON A	NY TEA	М		0	0	0.0	0	0	0
10/29 Jacksonville	INJURI	ED RESE	RVE - DE	SIGNATI	D FOR	RETURN			Gia	nts			0	0	0.0	0	0	0
11/02 Tennessee	INJURI	ED RESE	RVE - DE	SIGNATI	ED FOR	RETURN			Gia	nts			0	0	0.0	0	0	0
11/12 Green Bay	3	73	24.3	37	0	0			Gia	nts			0	0	0.0	0	0	0
11/19 at Cleveland	0	0	0.0	0	1	0			Gia	nts			0	0	0.0	0	0	0
11/26 at Cincinnati		-	ON INAC	TIVE LIS	T				Gia	nts			1	7	7.0	7	0	0
12/03 Arizona			ON INAC	TIVE LIS	T				Gia	nts			0	0	0.0	0	0	0
12/07 New England			INAC	TIVE					Gia	nts			0	0	0.0	0	0	0
12/16 at Indianapolis																		
12/23 Cincinnati																		
12/31 at Seattle																		
01/07 at Baltimore																		
TOTALS	6	164	27.3	37	1	0	2	24	12.0	24	0	0	1	7	7.0	7	0	0

PUNT RETURNS:			CALVIN A	AUSTIN III					GUNNER O	LSZEWSKI		
DATE OPP.	NO.	YDS	AVG	LG	FC	TD	NO.	YDS	AVG	LG	FC	TD
09/10 San Francisco	1	2	2.0	2	0	0			ON INACT	TIVE LIST		
09/18 Cleveland	1	14	14.0	14	2	0	0	0	0.0	0	0	0
09/24 at Las Vegas	2	5	2.5	5	1	0			ON INACT	TIVE LIST		
10/01 at Houston	2	9	4.5	7	0	0			ON INACT	TIVE LIST		
10/08 Baltimore	0	0	0.0	0	0	0	1 8 8.0 8 1 0					0
10/22 at L.A. Rams	3	14	4.7	6	0	0	NOT ON ANY TEAM					
10/29 Jacksonville	0	0	0.0	0	1	0	Giants					
11/02 Tennessee	2	13	6.5	12	1	0			Gia	nts		
11/12 Green Bay	2	20	10.0	14	2	0			Gia	nts		
11/19 at Cleveland	3	51	17.0	21	1	0			Gia	nts		
11/26 at Cincinnati	3	2	0.7	5	1	0			Gia	nts		
12/03 Arizona	1	11	11.0	11	0	0			Gia	nts		
12/07 New England	3	10	3.3	5	1	0			Gia	nts		
12/16 at Indianapolis												
12/23 Cincinnati												
12/31 at Seattle												
01/07 at Baltimore												
TOTALS	23	151	6.6	21	10	0	1	8	8.0	8	1	0



New England Patriots 21, Pittsburgh Steelers 18 66,376  **Acrisure Stadium Dec** 7, 2023



New England Patriots ...... 7 21 14 0 0 18 Pittsburgh Steelers ...... 3 7 0 8

			SCORING DRIVES		
TEAM	QTR	TIME	SCORING PLAY	N	PIT
Patriots	1	11:12	E.Elliott 11 yd. pass from B.Zappe (C.Ryland kick) (8-75, 3:4	8) 7	0
Steelers	1	06:39	C.Boswell 56 yd. Field Goal (7-31, 4:33)	7	3
Patriots	2	14:14	H.Henry 8 yd. pass from B.Zappe (C.Ryland kick) (2-11, 0:33	3)	1 3
Patriots	2	07:38	H.Henry 24 yd. pass from B.Zappe (C.Ryland kick) (4-59, 2:1	LO) 2:	L 3
Steelers	2	02:50	D.Johnson 25 yd. pass from M.Trubisky (C.Boswell kick) (8-7	75, 4:48)	L 10
Steelers	4	11:44	M.Trubisky 1 yd. run (M.Trubisky-P.Freiermuth pass) (4-26, 1	:39) 2	l 18
		NEW EN	CLAND DATRIOTS	DITTEDIIDCU CTEELEDE	

Steelers 4	11:44	IVI. I ru	ubisky	1 ya. r	un (IV	ı.ıru	DISKY-I	P.Freieri	mutn	pass) (4-26, 1:39)							21	18
	NEW EN	GLANI	D PAT	RIOTS							PITTSB	URG	H STEE	LERS				
PASSING	ATT	CP '	YDS	SK/YD	TD	LG	INT	RTG		PASSING	ATT	CP	YDS	SK/YD	TD	LG	INT	RTG
Bailey Zappe	28		240	2/18	3	37	1	115.2		Mitch Trubisky	35	22	190	2/8	1	25t	1	74.7
TOTAL	28	19	240	2/18	3	37	1	115.2		Connor Heyward	1	0	0	0/0	0	0	0	39.6
										TOTAL	36	22	190	2/8	1	25T	1	72.7
RUSHING		ATT	YD	S	AVG		LG	TD		RUSHING		ATT	YE	S	AVG		LG	TD
Ezekiel Elliott		22	6	8	3.1		12	0		Mitch Trubisky		8	3	0	3.8		15	1
Bailey Zappe		3	1	3	4.3		11	0		Najee Harris		12	2	9	2.4		7	0
TOTAL		25	8	1	3.2		12	0		Calvin Austin III		1	1	2	12.0		12	0
										Jaylen Warren		7	1	1	1.6		7	0
										TOTAL		28	8	2	2.9		15	1
RECEIVING		NO	YDS	6	AVG		LG	TD		RECEIVING		NO	YD:	3	AVG		LG	TD
Ezekiel Elliott		7	72	2	10.3		16	1		George Pickens		5	19	9	3.8		7	0
JuJu Smith-Schuster	r	4	90	) :	22.5		37	0		Jaylen Warren		4	29	9	7.3		12	0
Hunter Henry		3	40	)	13.3		24t	2		Diontae Johnson		3	5	7 1	19.0	2	25t	1
Tyquan Thornton		3	17	7	5.7		11	0		Najee Harris		3	19	9	6.3		14	0
Ty Montgomery II		1	17	7	17.0		17	0		Pat Freiermuth		3	18	3	6.0		7	0
Pharaoh Brown		1	4		4.0		4	0		Connor Heyward		2	1	5	7.5		10	0
TOTAL		19	240	)	12.6		37	3		Allen Robinson II		1	2:	1 2	21.0		21	0
										Darnell Washington		1	1:		12.0		12	0
										TOTAL		22	190	)	8.6	2	25T	1
TOP DEFENSE	TC	T S	OLO	AST	S	CK	YDS	INT		TOP DEFENSE	TO	T	SOL0	AST	SC	K	YDS	INT
Jahlani Tavai	1	4	8	6	0	.0	0.0	0		Cameron Heyward		6	5	1	1.	0	8.0	0
Kyle Dugger		7	4	3	0	.5	3.5	0		Nick Herbig		6	4	2	0.	0	0.0	0
Jalen Mills		7	4	3	0	.0	0.0	0		Elandon Roberts		6	2	4	1.	0 :	10.0	0
FIELD GOALS		FGM/I	FGA	PE	RCEN	T	R	ESULTS		FIELD GOALS		FGM	/FGA	PE	RCEN	T	RE	SULTS
	No	Field								Chris Boswell			1-1		100.	0		56G
										TOTAL			1-1		100.	0		

Team Statistics	Patriots	Steelers
First Downs	14	18
3rd-Down Eff. (Made/Att/Pct)	4/13/31%	3/14/21%
4th-Down Eff. (Made/Att/Pct)	0/0/0%	1/3/33%
Total Net Yards	303	264
Total Plays	55	66
Yards Per Play	5.5	4.0
Rushes/Net Yards	25/81	28/82
Net Passing	222	182
Pass Attempts/Completions	28/19	36/22
Had Intercepted	1	1
Sacked/Yards Lost	2/18	2/8
Punts/Average	9/43.9	6/44.5
Penalties/Yards	7/59	1/5
Fumbles/Lost	0/0	1/0
Possession Time	27:41	32:19



# **WEEK 13** Arizona Cardinals 24, Pittsburgh Steelers 10 66,436 **Acrisure Stadium Dec 3, 2023**



Arizona Cardinals	. 3	7	7	7 —	24
Pittsburgh Steelers	. 3	0	0	7 —	10

									SCORI	ING DRIVES								
TEAM	QTR	TIME	S	CORING	PLAY												ARI	I PIT
Steelers	1	12:01		.Boswe													0	3
Cardinals	1	05:44		1.Prater													3	3
Cardinals	2	00:15								M.Prater kick) (15-99, 4:36)							10	
Cardinals	3	07:18								1, 3:11)							17	
Cardinals	4	08:28								3, 2:08)							24	
Steelers	4	04:25	D	.Johnso	n 2 yc	. pass	s fron	n M.T	rubisky	(C.Boswell kick) (10-75, 4:0	3)						24	10
		ARIZON	VA C	ARDIN.	ALS						PITTSBU	JRG	H STEE	LERS				
PASSING		ATT	CP	YDS	SK/YD	TD	LG	INT	RTG	PASSING	ATT	CP	YDS	SK/YD	TD	LG	INT	RTG
Kyler Murray		23	13	145	2/13		21	0	89.9	Mitch Trubisky	17	11	117	0/0	1	26	0	104.3
TOTAL		23	13	145	2/13	1	21	0	89.9	Kenny Pickett	10	7	70	0/0	0	38	0	89.6
										TOTAL	27	18	187	0/0	1	38	0	98.8
RUSHING		Д	TT	YDS	6	AVG		LG	TD	RUSHING		ATT	YD	S	AVG		LG	TD
James Conner			25	109		4.2		29	2			16	6	3	3.9		11	0
Michael Carter			4	25		6.3		19	0			9	5	9	6.6		18	0
Kyler Murray			9	20		2.2		9	0	Mitch Trubisky		3		5	1.7		6	0
TOTAL			38	150	)	3.9		29	2			3		3	1.0		2	0
										TOTAL		31	13	0	4.2		18	0
RECEIVING		N	10	YDS		AVG		LG	TD			NO	YDS		AVG		LG	TD
Trey McBride			8	89		11.1		17	1			4	86		21.5		38	0
Geoff Swaim			2	10		5.0		9	0			4	33		8.3		26	1
Elijah Higgins			1	21		21.0		21	0	Pat Freiermuth		3	29		9.7		12	0
Greg Dortch			1	19		19.0		19	0			3	19	-	6.3		8	0
Rondale Moore			1	6		6.0		6	0	Najee Harris		2	14		7.0		10	0
TOTAL		1	L3	145		11.2		21	1			1	10		10.0		10	0
										Jaylen Warren		1 18	-4		-4.0		-4 38	0
										TOTAL		18	18	1	10.4		38	1
TOP DEFENSE		TOT		SOL0	AST	SC		YDS	INT	TOP DEFENSE	TO	-	SOLO	AST	SC		YDS	
Josh Woods		12		5	7	0.		0.0	0	Mykal Walker	10		7	3		.0	0.0	
Budda Baker		8		6	2	0.	-	0.0	0			8	5	3		.5	10.0	
Jalen Thompsor	1	7	7	4	3	0.	.0	0.0	0	Mark Robinson		7	4	3	0	.0	0.0	0
FIELD GOALS		1	FGM/	/FGA	PE	RCEN	Т	RE	SULTS	FIELD GOALS	F	FGM/	/FGA	PER	CENT			ESULTS
Matt Prater				1-1		100.	0		51G	Chris Boswell			1-2		50.0		29G	, 45WR
TOTAL				1-1		100.	0			TOTAL			1-2		50.0			

Team Statistics	Cardinals	Steelers
First Downs	18	18
3rd-Down Eff. (Made/Att/Pct)	10/17/59%	4/11/36%
4th-Down Eff. (Made/Att/Pct)	0/0/0%	0/1/0%
Total Net Yards	282	317
Total Plays	63	58
Yards Per Play	4.5	5.5
Rushes/Net Yards	38/150	31/130
Net Passing	132	187
Pass Attempts/Completions	23/13	27/18
Had Intercepted	0	0
Sacked/Yards Lost	2/13	0/0
Punts/Average	5/50.4	4/44.8
Penalties/Yards	6/51	9/77
Fumbles/Lost	2/0	2/1
Possession Time	29:17	30:43



Pittsburgh Steelers 16, Cincinnati Bengals 10 65,090 ⊕ Paycor Stadium ⊕ Nov 26, 2023



10

Pittsburgh Steelers ....... 0 3 7 6 — 16 Cincinnati Bengals ...... 0 7 0 3 — 10

			SCORING DRIVES		
TEAM	QTR	TIME	SCORING PLAY	PIT	CIN
Steelers	2	12:39	C.Boswell 41 yd. Field Goal (8-66, 3:44)	3	0
Bengals	2	10:30	D.Sample 11 yd. pass from J.Browning (E.McPherson kick) (4-53, 2:09)	3	7
Steelers	3	01:34	N.Harris 5 yd. run (C.Boswell kick) (14-79, 7:50)	10	7
Steelers	4	08:03	C.Boswell 34 yd. Field Goal (10-62, 5:07)	13	7
Steelers	4	02:51	C.Boswell 33 yd. Field Goal (7-52, 3:07)	16	7
Bengals	4	02:04	E.McPherson 47 yd. Field Goal (5-47, 0:47)	16	10
		PITTSBU	IRGH STEELERS CINCINNATI BENGALS		

	PITTSBU	RGH	I STEE	LERS						CINCI	TANN	I BENC	ALS				
PASSING	ATT	СР	YDS	SK/YD	TD	LG	INT	RTG	PASSING	ATT	CP	YDS	SK/YD	TD		INT	RTG
Kenny Pickett	33	24	278	2/10	0	43	0	97.8	Jake Browning	26	19	227	4/30	1	39	1	96.2
TOTAL	33	24	278	2/10	0	43	0	97.8	TOTAL	26	19	227	4/30	1	39	1	96.2
RUSHING	Д	TT	YD	S i	AVG		LG	TD	RUSHING		ATT	YD	S	AVG	L	.G	TD
Najee Harris		15	9	9	6.6		22	1	Joe Mixon		8	1	.6	2.0		4	0
Jaylen Warren		13	4	9	3.8		9	0	Jake Browning		3		9	3.0		6	0
Kenny Pickett		5		5	1.0		5	0	TOTAL		11	2	5	2.3		6	0
TOTAL		33	15	3	4.6		22	1									
RECEIVING	N	10	YD:		AVG		LG	TD	RECEIVING		NO	YDS		AVG		_G	TD
Pat Freiermuth		9	120		3.3		29	0	Ja'Marr Chase		4	81		0.3	3	31	0
Diontae Johnson		4	50		2.5		39	0	Tanner Hudson		4	18		4.5		6	0
George Pickens		3	58		9.3		43	0	Tyler Boyd		3	23		7.7		LO	0
Jaylen Warren		3	13		4.3		15	0	Joe Mixon		2	44		2.0	3	39	0
Connor Heyward		2	1:		5.5		10	0	Irv Smith Jr.		2	8		4.0		6	0
Allen Robinson II		1	1:		1.0		11	0	Trenton Irwin		1	25		5.0		25	0
Darnell Washington		1	10		0.0		10	0	Andrei Iosivas		1	16		6.0		L6	0
Calvin Austin III		1			5.0		5	0	Drew Sample		1	11		1.0	1	1t	1
TOTAL	2	24	278	3 1	1.6		43	0	Mitchell Wilcox		1	1		1.0		1	0
									TOTAL		19	227	7 1	1.9	3	39	1
TOP DEFENSE	T01		SOLO	AST	SCI		YDS	INT	TOP DEFENSE	TO		SOLO	AST	SCI		YDS	INT
Elandon Roberts	6		4	2	0.0		0.0	0	Logan Wilson		.0	6	4	0.0		0.0	0
Trenton Thompson	5		5	0	0.0		0.0	1	Mike Hilton		8	8	0	0.0		0.0	0
T.J. Watt	5	5	5	0	2.0	0	15.0	0	Jordan Battle		8	3	5	0.0	)	0.0	0
FIELD GOALS	FG	M/F0	GA	PERCEN	IT		RE	SULTS	FIELD GOALS		FGM	/FGA	PEI	RCENT		RE	SULTS
Chris Boswell		3	3-3	100.	0	410	G, 340	a, 33G	Evan McPherson			1-1		100.0	)		47G
TOTAL		3	3-3	100.	0				TOTAL			1-1		100.0	)		

Team Statistics	Steelers	Bengals
First Downs	22	10
3rd-Down Eff. (Made/Att/Pct)	8/17/47%	2/10/20%
4th-Down Eff. (Made/Att/Pct)	0/0/0%	0/0/0%
Total Net Yards	421	222
Total Plays	68	41
Yards Per Play	6.2	5.4
Rushes/Net Yards	33/153	11/25
Net Passing	268	197
Pass Attempts/Completions	33/24	26/19
Had Intercepted	0	1
Sacked/Yards Lost	2/10	4/30
Punts/Average	4/43.0	6/41.8
Penalties/Yards	5/55	5/36
Fumbles/Lost	1/1	1/0

37:17

22:43

Possession Time



Pittsburgh Steelers 10, Cleveland Browns 13 67,919 ③ Cleveland Browns Stadium ④ Nov 19, 2023



Pittsburgh Steelers	0	0	7	3 —	10
Cleveland Browns	7	3	0	3 <b>—</b>	13

TEAM	QTR	TIM	ΙE	SCO	RING F	LAY											Р	ΊΤ	CLE
Browns	1	04:3	35	J.Fo	rd 1 yd	. run	(D.Ho	pkin:	s kick) (7	7-50	3:49)						(	0	7
Browns	2	00:0	05	D.He	opkins	25 yo	I. Fiel	d Go	al (17-77	7, 5:	24)						(	0	10
Steelers	3	14:1	10	J.Wa	arren 7	4 yd.	run (0	C.Bos	swell kicl	k) (2	75, 0:50)						- 7	7	10
Steelers	4	07:4		C.Bo	swell:	28 yd	. Field	d Goa	al (13-62	, 7::	LO)							.0	10
Browns	4	00:0	)2	D.H	opkins	34 yo	l. Fiel	d Go	al (8-48,	1:1	6)						1	.0	13
	P	TTSBUF	RGH S	STEEL	ERS							CLEVE	LANI	) BROV	INS				
PASSING					SK/YD	TD	LG	INT	RTG		PASSING	ATT	CP	YDS	SK/VD	TD	LG	INT	RTG
Kenny Pickett				106	3/29	0	14	0	62.5		Dorian Thompson-	43	24	165	1/2	0	18	1	54.9
TOTAL				106	3/29	0	14	0	62.5		Robinson	43	24	100	1/2	U	10	1	54.9
101/12					0/ 20				02.0		TOTAL	43	24	165	1/2	0	18	1	54.9
RUSHING		AT	т	YDS		AVG		LG	TD		RUSHING		ATT	YD		AVG		LG	TD
Javlen Warren			9	129		4.3		'4t	1		Kareem Hunt		12	30		3.0		16	C
Naiee Harris		13		35		2.9		17	0		Jerome Ford		12	3.		2.6		13	1
Kenny Pickett			4	9		2.3		5	0		Dorian Thompson-		3	20		6.7		9	Ċ
George Pickens			1	-1		1.0		-1	0		Robinson		•			0		•	·
TOTAL		20		172		6.6	7	4T	1		Cedric Tillman		1		3	8.0		8	0
101712		_	•			0.0	•		-		Pierre Strong Jr.		1	:	1	1.0		1	0
											TOTAL		29	9	6	3.3		16	1
RECEIVING		NO	)	YDS		AVG		-G	TD		RECEIVING		NO	YDS		AVG		LG	TD
George Pickens		4	4	38		9.5		14	0		David Nioku		7	56		8.0		18	0
Allen Robinson II		3	3	20		6.7	- 1	L1	0		Elijah Moore		6	60		10.0		15	0
Jaylen Warren		3	3	16		5.3	- 1	L4	0		Amari Cooper		4	34		8.5		11	0
Diontae Johnson		2	2	16		8.0		7	0		Kareem Hunt		3	1		0.3		5	0
Darnell Washingto	n	- 1	1	8		8.0		8	0		Jerome Ford		2	8		4.0		5	0
Pat Freiermuth			1	7		7.0		7	0		Pierre Strong Jr.		1	4		4.0		4	0
Najee Harris			1	1		1.0		1	0		Cedric Tillman		1	2		2.0		2	0
TOTAL		15	5	106		7.1	:	14	0		TOTAL		24	165		6.9		18	0
TOP DEFENSE		тот	SC	OLO	AST	SC	K '	YDS	INT		TOP DEFENSE	то	т	SOLO	AST	SCI	(	YDS	INT
Flandon Roberts		15	-	11	4	0.		0.0			Jeremiah Owusu-		7	6	1	0.0		0.0	
Joey Porter Jr.		6		5	1	0.		0.0	0		Koramoah		-	Ü	-	٥.٠	-	0.0	
Trenton Thompson	1	6		5	1	0.		0.0	0		Grant Delpit		6	6	0	0.0	)	0.0	0
		·		-	_	٠.			-		Ogbo Okoronkwo		5	4	1	1.0	)	11.0	0

Team Statistics	Steelers	Browns
First Downs	12	20
3rd-Down Eff. (Made/Att/Pct)	3/14/21%	4/17/24%
4th-Down Eff. (Made/Att/Pct)	1/1/100%	1/1/100%
Total Net Yards	249	259
Total Plays	57	73
Yards Per Play	4.4	3.5
Rushes/Net Yards	26/172	29/96
Net Passing	77	163
Pass Attempts/Completions	28/15	43/24
Had Intercepted	0	1
Sacked/Yards Lost	3/29	1/2
Punts/Average	9/39.4	8/47.5
Penalties/Yards	6/46	1/10
Fumbles/Lost	0/0	0/0
Possession Time	28:33	31:27

RESULTS

28G

FIELD GOALS

Dustin Hopkins TOTAL

PERCENT 100.0 100.0

FGM/FGA

1-1 1-1

FIELD GOALS

Chris Boswell TOTAL

FGM/FGA 2-2 2-2

PERCENT

100.0 100.0

RESULTS

25G, 34G



Green Bay Packers 19, Pittsburgh Steelers 23 67,617 ⊕ Acrisure Stadium ⊕ Nov 12, 2023



			SCORING DRIVES			
TEAM	QTR	TIME	SCORING PLAY		GB	PIT
Steelers	1	10:01	N.Harris 4 yd. run (C.Boswell kick) (9-75, 4:59)		0	7
Packers	1	04:42	R.Doubs 8 yd. pass from J.Love (A.Carlson kick) (10-69, 5:19)		7	7
Steelers	2	14:12	J.Warren 16 yd. run (C.Boswell kick) (11-60, 5:30)		7	14
Steelers	2	08:08	C.Boswell 42 yd. Field Goal (8-30, 4:58)		7	17
Packers	2	04:14	J.Reed 35 yd. pass from J.Love (kick blocked) (7-87, 3:54)		13	17
Packers	3	09:08	A.Carlson 31 yd. Field Goal (11-31, 5:52)		16	17
Packers	3	03:04	A.Carlson 28 yd. Field Goal (9-68, 4:06)		19	17
Steelers	3	01:05	C.Boswell 49 yd. Field Goal (5-35, 1:59)		19	20
Steelers	4	05:14	C.Boswell 35 yd. Field Goal (8-49, 4:10)		19	23
		CDEEN	NAV DACKEDS	DITTERIIDEU CTEELEDE		

	GREEN	BAY	/ PACK	ERS				
PASSING	ATT	CP	YDS	SK/YI	D TD	LG	INT	RTG
Jordan Love	40	21	289	1/6		46	2	71.8
TOTAL	40	21	289	1/0	6 2	46	2	71.8
RUSHING		ATT	YD	s	AVG		LG	TD
A I Dillon	•	9	7	-	7.8		40	0
Aaron Jones		13	3		2.7		9	0
Jordan Love		2	1		5.5		8	0
TOTAL		24	11	6	4.8		40	0
RECEIVING	- 1	OV	YDS	;	AVG		LG	TD
Jayden Reed		5	84	ļ	16.8		46	1
Aaron Jones		4	19	)	4.8		12	0
Dontayvion Wicks		3	51		17.0		32	0
Romeo Doubs		3	31		10.3		20	1
Luke Musgrave		2	64		32.0		36	0
Christian Watson		2	23		11.5		14	0
AJ Dillon		1	11		11.0		11	0
Tucker Kraft		1	6		6.0		6	0
TOTAL		21	289	•	13.8		46	2
TOP DEFENSE	то	Т	SOLO	AST	SC	K	YDS	INT
Rudy Ford	10	)	7	3	0.	0	0.0	0
Isaiah McDuffie	10	)	7	3	0.	0	0.0	0
Jonathan Owens		3	7	1	0.	0	0.0	0
FIELD GOALS		FGM,	/FGA	PE	RCENT		RE	SULTS
Anders Carlson	2-2 100.0 31G,				G, 28G			
TOTAL			2-2		100.0	1		

							19	23
	PITTSBU	JRGI	H STEE	LERS				
PASSING	ATT	CP	YDS	SK/YD	TD	LG	INT	RTG
Kenny Pickett	23	14	126	1/7	. 0	28	0	75.6
TOTAL	23	14	126	1/7	0	28	0	75.6
RUSHING		ATT	YI	os	AVG		LG	TD
Jaylen Warren		15	10	)1	6.7		20	1
Najee Harris		16	8	32	5.1		24	1
Kenny Pickett		4	1	L6	4.0		11	0
Calvin Austin III		1		6	6.0		6	0
TOTAL		36	20	05	5.7		24	2
RECEIVING		NO	YD	S	AVG		LG	TD
George Pickens		3	4	5	15.0		28	0
Connor Heyward		3	3	2	10.7		13	0
Najee Harris		3	1		4.7		8	0
Jaylen Warren		2		9	4.5		6	0
Diontae Johnson		1	1	7	17.0		17	0
Darnell Washington		1		6	6.0		6	0
Calvin Austin III		1		3	3.0		3	0
TOTAL		14	12	6	9.0		28	0
		_						
TOP DEFENSE	TO		SOLO	AST	SC		YDS	INT
T.J. Watt		8	7	1		.0	6.0	0
Elandon Roberts		8	6	2	-	.0	0.0	0
Keanu Neal	,	8	4	4	0	.0	0.0	1
FIELD GOALS	FC	M/F		PERCE				SULTS
Chris Boswell			3-3	100		420	a, 490	i, 35G
TOTAL		;	3-3	100	0.0			

Team Statistics	<b>Packers</b>	Steelers
First Downs	17	21
3rd-Down Eff. (Made/Att/Pct)	8/16/50%	4/13/31%
4th-Down Eff. (Made/Att/Pct)	2/2/100%	1/1/100%
Total Net Yards	399	324
Total Plays	65	60
Yards Per Play	6.1	5.4
Rushes/Net Yards	24/116	36/205
Net Passing	283	119
Pass Attempts/Completions	40/21	23/14
Had Intercepted	2	0
Sacked/Yards Lost	1/6	1/7
Punts/Average	4/44.8	5/44.8
Penalties/Yards	5/32	3/27
Fumbles/Lost	2/0	0/0
Possession Time	29:27	30:33



Tennessee Titans 16, Pittsburgh Steelers 20 65,969 **③** Acrisure Stadium **⑤** Nov 2, 2023



Tennessee Titans ...... 3 3 10 3 3 20 Pittsburgh Steelers ...... 7

			SCORING DRIVES		
TEAM	QTR	TIME	SCORING PLAY	TEN	PIT
Steelers	1	10:11	N.Harris 10 yd. run (C.Boswell kick) (10-78, 4:49)	0	7
Titans	1	02:48	N.Folk 36 yd. Field Goal (14-72, 7:23)	3	7
Titans	2	06:35	D.Henry 2 yd. run (N.Folk kick) (11-73, 6:26)	10	7
Steelers	2	01:16	C.Boswell 29 yd. Field Goal (10-65, 5:19)	10	10
Titans	2	00:00	N.Folk 36 yd. Field Goal (8-57, 1:16)	13	10
Steelers	3	05:41	C.Boswell 30 yd. Field Goal (15-75, 8:17)	13	13
Titans	3	00:19	N.Folk 48 yd. Field Goal (9-45, 5:22)	16	13
Steelers	4	04:02	D.Johnson 3 yd. pass from K.Pickett (C.Boswell kick) (11-92, 5:11)	16	20

Steelers 4	04:02	D.Johnson					.Boswell kick) (11-92, 5:11)							16	20
	TENNES	SEE TITAI	NS					PITTSBU	JRGI	H STEEL	ERS				
PASSING	ATT C	P YDS	SK/YD	TD L	G INT	RTG	PASSING	ATT	CP	YDS :	SK/YD	TD	LG	INT	RTG
Will Levis	39 2		4/27	0 2		66.4	Kenny Pickett	30	19	160	0/0	1	32	0	88.2
TOTAL	39 2	2 262	4/27	0 2	9 1	66.4	TOTAL	30	19	160	0/0	1	32	0	88.2
RUSHING	ATI				LG	TD	RUSHING		ATT	YDS		AVG		LG	TD
Derrick Henry	17	75	5 4	.4	15	1	Jaylen Warren		11	88	3	8.0		22	0
Tyjae Spears	5	18	3 3	.6	8	0	Najee Harris		16	69	9	4.3		25	1
Treylon Burks	1		5 5	.0	5	0	Calvin Austin III		2	10	)	5.0		8	0
DeAndre Hopkins	1		5 5	.0	5	0	Kenny Pickett		1	-1	L	-1.0		-1	0
Will Levis	1	. 2	2 2	.0	2	0	TOTAL		30	166	6	5.5		25	1
TOTAL	25	105	5 4	.2	15	1									
RECEIVING	NO	YDS	A\	/G	LG	TD	RECEIVING	- 1	NO	YDS		AVG		LG	TD
Kyle Philips	4	68	17	.0	24	0	Diontae Johnson		7	90	1	L2.9		32	1
DeAndre Hopkins	4	60	15	.0	29	0	Jaylen Warren		3	25		8.3		9	0
Tyjae Spears	4	4	1	.0	8	0	Connor Heyward		2	16		8.0		11	0
Chig Okonkwo	3	28	9	.3	12	0	Najee Harris		2	7		3.5		4	0
Derrick Henry	3	27	' 9	.0	23	0	George Pickens		2	-1		-0.5		2	0
Treylon Burks	2	23	11	.5	21	0	Allen Robinson II		1	10	1	L0.0		10	0
Chris Moore	1	29	29	.0	29	0	Darnell Washington		1	7		7.0		7	0
Nick Westbrook-Ikhine	1	23		.0	23	0	Miles Boykin		1	6		6.0		6	0
TOTAL	22	262	11	.9	29	0	TOTAL		19	160		8.4		32	1
TOP DEFENSE	TOT	SOLO	AST	SCK	YDS	INT	TOP DEFENSE	TO	Т	SOLO	AST	SCI		YDS	INT
Azeez Al-Shaair	10	2	8	0.0	0.0	0	Elandon Roberts		9	4	5	0.0		0.0	0
Amani Hooker	7	6	1	0.0	0.0	0	Keanu Neal		7	3	4	0.0		0.0	0
Jeffery Simmons	7	4	3	0.0	0.0	0	Cameron Heyward		6	4	2	0.0	)	0.0	0
FIELD GOALS	FGM,	FGA F	PERCENT		RE	SULTS	FIELD GOALS		FGM.	/FGA	PER	CENT		RE	SULTS
Nick Folk	,	3-3	100.0	3	6G, 360		Chris Boswell			2-2		100.0			, 30G
TOTAL		3-3	100.0		.,		TOTAL			2-2		100.0			

Team Statistics	Titans	Steelers
First Downs	23	22
3rd-Down Eff. (Made/Att/Pct)	3/13/23%	6/12/50%
4th-Down Eff. (Made/Att/Pct)	1/2/50%	0/0/0%
Total Net Yards	340	326
Total Plays	68	60
Yards Per Play	5.0	5.4
Rushes/Net Yards	25/105	30/166
Net Passing	235	160
Pass Attempts/Completions	39/22	30/19
Had Intercepted	1	0
Sacked/Yards Lost	4/27	0/0
Punts/Average	3/57.0	4/50.0
Penalties/Yards	7/51	10/80
Fumbles/Lost	0/0	0/0
Possession Time	31:09	28:51



Jacksonville Jaguars 20, Pittsburgh Steelers 10 67,225 ⊕ Acrisure Stadium ⊕ Oct 29, 2023



10

			SCORING DRIVES		
TEAM	QTR	TIME	SCORING PLAY	JAX	PIT
Jaguars	1	10:47	B.McManus 50 yd. Field Goal (6-21, 3:16)	3	0
Jaguars	1	05:54	B.McManus 51 yd. Field Goal (7-36, 3:29)	6	0
Steelers	2	03:59	C.Boswell 22 yd. Field Goal (12-93, 6:16)	6	3
Jaguars	2	01:04	B.McManus 38 yd. Field Goal (9-43, 2:55)	9	3
Jaguars	3	05:05	T.Etienne 56 yd. pass from T.Lawrence (T.Etienne run) (2-56, 0:13)	17	3
Steelers	3	00:53	G.Pickens 22 yd. pass from M.Trubisky (C.Boswell kick) (8-75, 4:12)	17	10
Jaguars	4	04:35	B.McManus 37 yd. Field Goal (7-40, 4:45)	20	10
		JACKSON	IVILLE JAGUARS PITTSBURGH STEELERS		

	JACKSOI	VVIL	LE JA	GUAR	S					PITTSB	URG	H STEI	ELERS				
PASSING	ATT	СР	YDS	SK/YI	D TD	LG	INT	RTG	PASSING	ATT	CP	YDS	SK/YD	TD	LG	INT	RTG
Trevor Lawrence	32	24	292	3/2:	l 1	56t	1	100.0	Mitch Trubisky	27	15	138	2/15	1	22t	2	51.2
TOTAL	32	24	292	3/2:	L 1	56T	1	100.0	Kenny Pickett	16	10	73	1/5	0	16	0	73.2
									TOTAL	43	25	211	3/20	1	22T	2	59.4
RUSHING	A	ATT	Y	os	AV	3	LG	TD	RUSHING		ATT	ΥI	os	AVG		LG	TD
Travis Etienne Jr.		24		79	3.3	3	13	0	Jaylen Warren		5	1	L9	3.8		8	0
Trevor Lawrence		1		10	10.0	)	10	0	Mitch Trubisky		3	1	L8	6.0		8	0
Tank Bigsby		3		9	3.0	)	9	0	Najee Harris		7	1	L3	1.9		3	0
D'Ernest Johnson		2		8	4.0	)	4	0	Calvin Austin III		2	1	LO	5.0		10	0
TOTAL		30	1	06	3.	5	13	0	Kenny Pickett		1		LO	10.0		10	0
									TOTAL		18	7	70	3.9		10	0
RECEIVING	1	10	YE	S	AVG		LG	TD	RECEIVING		NO	YD	S	AVG		LG	TD
Evan Engram		LO	8	8	8.8		34	0	Diontae Johnson		8	8	5 1	0.6		16	0
Calvin Ridley		6	8	3	13.8		27	0	Najee Harris		5	4	2	8.4		13	0
Christian Kirk		4	4	6	11.5		29	0	Connor Heyward		5	2	4	4.8		9	0
Travis Etienne Jr.		3	7	0	23.3		56t	1	Jaylen Warren		4	1	9	4.8		11	0
Luke Farrell		1		5	5.0		5	0	Calvin Austin III		2	1	9	9.5		12	0
TOTAL	- 2	24	29	2	12.2		56T	1	George Pickens		1	2	2 2	22.0		22t	1
									TOTAL		25	21	1	8.4	2	22T	1
TOP DEFENSE	TO	Т	SOLO	AS	T S	CK	YDS	INT	TOP DEFENSE	TC	T	SOLO	AST	SC	K	YDS	INT
Foyesade Oluokun	1:	1	9		2	0.0	0.0	0	Cole Holcomb	1	.0	6	4	0.	.0	0.0	0
Devin Lloyd	9	9	7		2 (	0.0	0.0	0	Keanu Neal		7	7	0	0.	.0	0.0	0
Andrew Wingard	(	3	5		1	0.0	0.0	1	Damontae Kazee		5	5	0	0.	.0	0.0	1
FIELD GOALS	FGM/F	GA F	PERCE	NT			R	ESULTS	FIELD GOALS		FGM/	FGA	PER	CENT		RE	SULTS
Brandon McManus		4-4	100	.0	50	G, 51	G, 38	G, 37G	Chris Boswell		,	1-2		50.0		22G,	61WR
TOTAL		4-4	100	.0					TOTAL			1-2		50.0			

Team Statistics	Jaguars	Steelers
First Downs	20	17
3rd-Down Eff. (Made/Att/Pct)	6/13/46%	3/12/25%
4th-Down Eff. (Made/Att/Pct)	0/0/0%	0/2/0%
Total Net Yards	377	261
Total Plays	65	64
Yards Per Play	5.8	4.1
Rushes/Net Yards	30/106	18/70
Net Passing	271	191
Pass Attempts/Completions	32/24	43/25
Had Intercepted	1	2
Sacked/Yards Lost	3/21	3/20
Punts/Average	3/43.7	6/42.8
Penalties/Yards	6/72	6/52
Fumbles/Lost	2/2	2/0
Possession Time	34:16	25:44



Pittsburgh Steelers 24, Los Angeles Rams 17 73,471 ③ SoFi Stadium ③ Oct 22, 2023



Pittsburgh Steelers	0	3	7	14	—	24
Los Angeles Rams	0	9	8	0	_	17

			SCORING DRIVES		
TEAM	QTR	TIME	SCORING PLAY	PIT	LAR
Steelers	2	14:51	C.Boswell 53 yd. Field Goal (8-22, 3:44)	3	0
Rams	2	05:56	B.Maher 41 yd. Field Goal (8-38, 4:11)	3	3
Rams	2	00:17	T.Atwell 31 yd. pass from M.Stafford (kick failed, wl) (8-88, 3:29)	3	9
Steelers	3	13:19	K.Pickett 1 yd. run (C.Boswell kick) (3-7, 1:25)	10	9
Rams	3	08:57	D.Henderson 1 yd. run (M.Stafford-C.Kupp pass) (9-75, 4:22)	10	17
Steelers	4	13:49	J.Warren 13 yd. run (C.Boswell kick) (5-59, 2:33)	17	17
Steelers	4	07:20	N.Harris 3 yd. run (C.Boswell kick) (10-80, 5:16)	24	17

	DITTODU	DOL	ATER	LEDA						100.4	HAT	LEO DA	110				
	PITTSBU	KGH	SIEE	LEKS						LUS A	NGŁ	LES RA	IMS				
PASSING	ATT	СР	YDS	SK/YD	TD	LG	INT	RTG	PASSING	ATT	СР	YDS	SK/YD	TD	LG	INT	RTG
Kenny Pickett	25	17	230	2/16	0	39	0	97.1	Matthew Stafford	29	14	231	2/12	1	36	1	72.6
TOTAL	25	17	230	2/16	0	39	0	97.1	TOTAL	29	14	231	2/12	1	36	1	72.6
RUSHING	A	TT	YD:	S /	AVG		LG	TD	RUSHING		ATT	YD	S .	AVG	- 1	_G	TD
Najee Harris		L4	53	3	3.8		10	1	Royce Freeman		12	6	6	5.5	1	L5	0
Jaylen Warren		6	32	2	5.3		13t	1	Darrell Henderson Jr.		18	6	1	3.4	1	16	1
Calvin Austin III		1		1	1.0		1	0	Matthew Stafford		1		8	8.0		8	0
Kenny Pickett		8	(	)	0.0		2	1	TOTAL		31	13	5	4.4	:	16	1
TOTAL	- :	29	80	6	3.0	1	L3T	3									
RECEIVING	N	0	YDS		AVG		LG	TD	RECEIVING		NO	YDS		AVG		LG	TD
George Pickens		5	107		21.4		31	0	Puka Nacua		8	154		9.3		36	0
Diontae Johnson		5	79	9 1	L5.8		39	0	Cooper Kupp		2	29	) 1	4.5	- :	24	0
Najee Harris		3	15	5	5.0		8	0	Tutu Atwell		1	3:	1 3	1.0	3	1t	1
Connor Heyward		2	23	3 1	L1.5		12	0	Tyler Higbee		1			7.0		7	0
Allen Robinson II		1	7		7.0		7	0	Darrell Henderson Jr.		1			5.0		5	0
Jaylen Warren		1	-1		-1.0		-1	0	Brycen Hopkins		1			5.0		5	0
TOTAL	1	.7	230	) :	13.5		39	0	TOTAL		14	231	L 1	.6.5	;	36	1
TOP DEFENSE	TOT		SOLO	AST	SC		YDS	INT	TOP DEFENSE	TO	-	SOL0	AST	SCK		YDS	INT
Minkah Fitzpatrick	11		6	5	0.		0.0	0	Michael Hoecht		7	4	3	2.0		.6.0	0
Cole Holcomb	8		3	5	0.		0.0	0	Quentin Lake		6	4	2	0.0		0.0	0
Damontae Kazee	7		4	3	0.	0	0.0	0	Russ Yeast		6	2	4	0.0	)	0.0	0
FIELD GOALS		GM/	FGΔ	PFI	RCEN'	т	PE	SULTS	FIELD GOALS	FGM/	FGA F	PERCEN	т			DF.	SULTS
Chris Boswell		G.11/	1-1		100.0	-	ILL	53G	Brett Maher	. (111)	1-3	33.		53	RIII 4		51WL
TOTAL			1-1		100.0	_		550	TOTAL		1-3	33.	-	٥.	,,,,	т± <b>а</b> ,	STAAF
											_ 0	55.	-				

Team Statistics	Steelers	Rams
First Downs	17	19
3rd-Down Eff. (Made/Att/Pct)	4/12/33%	9/16/56%
4th-Down Eff. (Made/Att/Pct)	1/1/100%	0/0/0%
Total Net Yards	300	354
Total Plays	56	62
Yards Per Play	5.4	5.7
Rushes/Net Yards	29/86	31/135
Net Passing	214	219
Pass Attempts/Completions	25/17	29/14
Had Intercepted	0	1
Sacked/Yards Lost	2/16	2/12
Punts/Average	5/43.6	4/52.0
Penalties/Yards	8/76	5/40
Fumbles/Lost	1/0	0/0
Possession Time	28.14	31:46



# WEEK 5 Baltimore Ravens 10, Pittsburgh Steelers 17 67,272 ③ Acrisure Stadium ③ Oct 8, 2023

Baltimore Ravens ...... 7 0 3 Pittsburgh Steelers ..... 0 0

			SCORING DRIVES		
TEAM	QTR	TIME	SCORING PLAY	BAL	PIT
Ravens	1	06:15	J.Hill 14 yd. run (J.Tucker kick) (7-59, 2:57)	7	0
Ravens	2	12:23	J.Tucker 23 yd. Field Goal (15-64, 7:22)	10	0
Steelers	2	03:16	C.Boswell 43 yd. Field Goal (7-26, 2:15)	10	3
Steelers	4	11:12	Punt blocked by M.Killebrew out of bounds in end zone for a Safety	10	5
Steelers	4	07:10	C.Boswell 25 yd. Field Goal (9-49, 4:02)	10	8
Steelers	4	01:17	G.Pickens 41 yd. pass from K.Pickett (pass failed) (8-80, 2:49)	10	14
Steelers	4	00:49	C.Boswell 42 yd. Field Goal (4-6, 0:13)	10	17

	BALTII	<b>MOR</b>	E RAV	ENS				
PASSING	ATT	СР	YDS	SK/YD	TD	LG	INT	RTG
Lamar Jackson	38	22	236	4/26	0	30	1	65.2
TOTAL	38	22	236	4/26	0	30	1	65.2
RUSHING	A	TΤ	YD	S	AVG		LG	TD
Gus Edwards		12		8	4.0		11	0
Lamar Jackson		6		5	7.5		26	0
Justice Hill		7	3	2	4.6		14t	1
TOTAL		25	12	5	5.0		26	1
RECEIVING	1	10	YD	S	AVG		LG	TD
Mark Andrews		6	6	5	10.8		16	0
Zay Flowers		5	7	3	14.6		29	0
Nelson Agholor		4	6	4	16.0		30	0
Justice Hill		4	1	3	3.3		10	0
Odell Beckham Jr.		2	1	3	6.5		7	0
Rashod Bateman		1		8	8.0		8	0
TOTAL	:	22	23	6	10.7		30	0
TOP DEFENSE	TO [*]	Г	SOLO	AST	SC	K	YDS	INT
Roquan Smith	11	L	7	4	0.	0	0.0	0
Patrick Queen	8	3	2	6	0.	5	4.0	0
Justin Madubuike		5	3	2	0.	5	4.0	0
FIELD GOALS		FGM/	/FGA	PE	RCEN	Т	RE	SULTS
Justin Tucker			1-1		100.0	0		23G
TOTAL			1-1		100.0	0		

					_	_		
	PITTSBU	RGH S	TEELI	ERS				
PASSING	ATT	CP YE	S S	K/YD	TD	LG	INT	RTG
Kenny Pickett	32	18 22		3/22	1	41t	0	88.5
TOTAL	32	18 22	24	3/22	1	41T	0	88.5
RUSHING	Д	П	YDS		AVG		LG	TD
Jaylen Warren		9	40		4.4		16	0
Najee Harris		14	37		2.6		8	0
George Pickens		1	16	1	16.0		16	0
Kenny Pickett		6	-6		-1.0		2	0
TOTAL		30	87		2.9		16	0
RECEIVING	N	0	YDS		AVG		LG	TD
George Pickens		6	130		1.7		41t	1
Allen Robinson II		5	29		5.8		10	0
Jaylen Warren		3	39	1	3.0		23	0
Connor Heyward		3	23		7.7		12	0
Najee Harris		1	3		3.0		3	0
TOTAL	1	.8	224	1	2.4	4	IT.	1
TOP DEFENSE	TO	SO.		AST	SC	1/	YDS	INIT
Cole Holcomb	101		8	A51	0.		0.0	INT
	9		7	2	0.	-	0.0	0
Minkah Fitzpatrick Flandon Roberts	8		5	3	0.	-	0.0	0
Elandon Roberts		•	5	3	0.	U	0.0	U
FIELD GOALS	FG	M/FGA	Р	ERCEN	IT		RE	SULTS
Chris Boswell		3-3		100.	.0	43G	, 250	, 42G
TOTAL		3-3		100.	.0			

Team Statistics	Ravens	Steelers
First Downs	19	17
3rd-Down Eff. (Made/Att/Pct)	5/14/36%	6/15/40%
4th-Down Eff. (Made/Att/Pct)	0/2/0%	0/0/0%
Total Net Yards	335	289
Total Plays	67	65
Yards Per Play	5.0	4.4
Rushes/Net Yards	25/125	30/87
Net Passing	210	202
Pass Attempts/Completions	38/22	32/18
Had Intercepted	1	0
Sacked/Yards Lost	4/26	3/22
Punts/Average	5/30.8	6/42.8
Penalties/Yards	2/20	3/30
Fumbles/Lost	4/2	1/1
Possossion Timo	20:14	20.46



# **WEEK 4**Pittsburgh Steelers 6, Houston Texans 30 71,399 ⊕ NRG Stadium ⊕ Oct 1, 2023



			SCORING DRIVES		
TEAM	QTR	TIME	SCORING PLAY	PIT	HOU
Texans	1	08:55	N.Collins 2 yd. pass from C.Stroud (K.Fairbairn kick) (12-69, 6:05)	0	7
Texans	1	01:20	K.Fairbairn 36 yd. Field Goal (9-27, 3:26)	0	10
Texans	2	12:09	K.Fairbairn 38 yd. Field Goal (7-48, 2:43)	0	13
Texans	2	00:00	K.Fairbairn 39 yd. Field Goal (5-57, 0:41)	0	16
Steelers	3	09:31	C.Boswell 35 yd. Field Goal (10-58, 5:29)	3	16
Steelers	3	05:47	C.Boswell 23 yd. Field Goal (7-41, 2:53)	6	16
Texans	4	10:50	D.Schultz 6 yd. pass from D.Singletary (K.Fairbairn kick) (10-58, 5:20)	6	23
Texans	4	03:39	N.Collins 52 yd. pass from C.Stroud (K.Fairbairn kick) (11-86, 6:24)	6	30
		DITTED	HDCH CTELEDO		

rexans 4	+	03:39	N.C	iollins 5	52 ya. p	ass tr	om C	.Stro	ua (K.Fa	airbairn kick) (11-86, 6:24)							ю	30
		PITTSBI	JRGI	H STEE	LERS						HOU	STO	N TEX	ANS				
PASSING		ATT	CP	YDS	SK/YD	TD	LG	INT	RTG	PASSING	ATT	CP	YDS	SK/YD	TD	LG	INT	RTG
Kenny Pickett		23	15	114	3/21	. 0	32	1	59.0	C.J. Stroud	30	16	306	0/0	2	52t	0	111.2
Mitch Trubisky		5	3	18	0/0		8	0	67.1	Devin Singletary	1		6	0/0	1	6t	0	131.2
TOTAL		28	18	132	3/21	. 0	32	1	60.4	TOTAL	31	17	312	0/0	3	52T	0	122.0
RUSHING			ATT	YD	S	AVG		LG	TD	RUSHING		ATT	Y	DS	AVG	i	LG	TD
Najee Harris			14	7	1	5.1		23	0	Dameon Pierce		24		81	3.4	ļ	13	0
Jaylen Warren			8	2	9	3.6		18	0	Devin Singletary		7		25	3.6	;	9	0
Kenny Pickett			2		9	4.5		8	0	C.J. Stroud		4		16	4.0	)	11	0
Calvin Austin III			1		5	5.0		5	0	Tank Dell		2		13	6.5	,	7	0
TOTAL			25	11	.4	4.6		23	0	Mike Boone		1		4	4.0	)	4	0
										TOTAL		38	1	.39	3.7	'	13	0
RECEIVING			NO	YD	S	AVG		LG	TD	RECEIVING		NO	YI	S	AVG		LG	TD
Jaylen Warren			6	2	6	4.3		7	0	Nico Collins		7	16	88	24.0		52t	2
George Pickens			3	2	5	8.3		17	0	Dalton Schultz		3	4	12	14.0		29	1
Calvin Austin III			3	2	4	8.0		12	0	Robert Woods		3	2	26	8.7		13	0
Pat Freiermuth			3		7	2.3		9	0	Dameon Pierce		1	2	27	27.0		27	0
Najee Harris			1	3:	2	32.0		32	0	John Metchie III		1	- 2	22	22.0		22	0
Darnell Washingto	on		1	10	0	10.0		10	0	Tank Dell		1		L6	16.0		16	0
Allen Robinson II			1		3	8.0		8	0	Devin Singletary		1		L1	11.0		11	0
TOTAL			18	13:	2	7.3		32	0	TOTAL		17	3:	L2	18.4		52T	3
TOP DEFENSE		то	Т	SOLO	AST	SC	K	YDS	INT	TOP DEFENSE	TC	T	SOLO	AST	S	CK	YDS	INT
Minkah Fitzpatrick	k	1:	1	7	4	0.	0	0.0	0	Christian Harris	1	.2	5	7	- (	0.0	0.0	0
Elandon Roberts		10	0	5	5	0.	0	0.0	0	Henry To'oTo'o		7	3	4	(	0.0	0.0	0
Cole Holcomb			7	4	3	0.	0	0.0	0	Grayland Arnold		6	5	1	-	0.0	0.0	0
FIELD GOALS			FGM.	/FGA	PEI	RCENT		RE	SULTS	FIELD GOALS	F	GM/F	FGA	PERCI	ENT		R	ESULTS
Chris Boswell			,	2-2		100.0		350	a. 23G	Ka'imi Fairbairn			3-3		0.0	36	G. 38	G, 39G
TOTAL				2-2		100.0			,	TOTAL			3-3		0.0		,	.,

Team Statistics	Steelers	Texans
First Downs	12	24
3rd-Down Eff. (Made/Att/Pct)	6/14/43%	6/12/50%
4th-Down Eff. (Made/Att/Pct)	0/1/0%	0/1/0%
Total Net Yards	225	451
Total Plays	56	69
Yards Per Play	4.0	6.5
Rushes/Net Yards	25/114	38/139
Net Passing	111	312
Pass Attempts/Completions	28/18	31/17
Had Intercepted	1	0
Sacked/Yards Lost	3/21	0/0
Punts/Average	5/47.6	3/38.0
Penalties/Yards	2/18	8/63
Fumbles/Lost	2/0	2/0
Possession Time	27:25	22.25



Pittsburgh Steelers 23, Las Vegas Raiders 18 62,541 → Allegiant Stadium → Sep 24, 2023



Pittsburgh Steelers 7	6	10	0	_	23
Las Vegas Raiders 7	C	0	11	_	18

		- <b>G</b> u3 I	uit		••••		••••	• • • •			·	·				_			
									SCOR	ING DRIVES									
TEAM	QTR	TIME	SCOF	RING PL	AY													PIT	r LV
Raiders	1	07:04								Carlson kick) (7-74								0	7
Steelers	1	06:12								well kick) (3-75, 0:	:52)							7	7
Steelers	2			swell 4														10	
Steelers	2			swell 4														13	
Steelers	3	09:28		swell 5														16	
Steelers	3	03:56								.Boswell kick) (6-8								23	
Raiders	4	05:41								aroppolo-M.Mayer ı	pass) (11-80	0, 5:51)						23	
Raiders	4	02:22	D.Ca	ırlson 2	6 yd. Fi	eld G	oal (9	9-44, 2	2:13)									23	18
		PITTSI	BURG	ih stei	LERS							LAS V	EGA:	S RAID	ERS				
PASSING		ATI	СР	YDS	SK/YD	TD	LG	INT	RTG	PASSING		ATT	CP	YDS	SK/YD	TD	LG	INT	RTG
Kenny Pick	ett	28			1/7	2	72t		108.5	Jimmy Garo	nnolo	44	28	324	4/31	2	32t		72.5
TOTAL		28			1/7		72T	0	108.5	TOTAL	ррого	44	28	324	4/31	2	32T		72.5
RUSHING			ATT	YI		AVG		LG	TD	RUSHING			ATT		os	AVG		LG	TD
Najee Harri			19		35	3.4		17	0	Josh Jacobs			17	- 6	32	3.6		10	C
Jaylen Warr			8		29	3.6		11	0	Jimmy Garo	ppolo		2		7	3.5		7	C
Kenny Picke			3	- :	L1	3.7		10	0	TOTAL			19	•	69	3.6		10	(
Connor Hey	ward		1		0	0.0		0	0										
TOTAL			31	10	05	3.4	٠	17	0										
RECEIVING			NO	YD	S	AVG		LG	TD	RECEIVING		1	NO	YD	S	AVG		LG	TD
George Pick	kens		4	7	5	18.8		32	0	Davante Ad	ams		13	17	2 :	13.2		32t	2
Allen Robin	son II		4	2	4	6.0		8	0	Jakobi Meye	ers		7	8	5 :	12.1		18	(
Pat Freierm	uth		3	4	1	13.7		14	1	Josh Jacobs	3		3	1	8	6.0		6	(
Jaylen Warr	en		3	2		7.7		16	0	Hunter Rent	frow		2	1		8.5		10	(
Calvin Aust	in III		2	7.		36.0		72t	1	Ameer Abdu	ıllah		2	1		8.0		13	(
TOTAL			16	23	5	14.7		72T	2		ırter		1	1		16.0		16	(
										TOTAL			28	32	4	11.6		32T	2
TOP DEFEN	SE	Т	ОТ	SOLO	AST	S	CK	YDS	INT	TOP DEFENS	SE	то	T	SOLO	AST	SC	CK	YDS	IN
Minkah Fitz			11	7	4	(	0.0	0.0	0	Divine Deab			8	4	4	0	.0	0.0	(
Kwon Alexa			7	5	2	(	0.0	0.0					7	6	1	0	.0	0.0	Ċ
Levi Wallac	е		6	4	2	(	0.0	0.0		Marcus Pet			6	5	1	0	.0	0.0	(
FIELD GOAL	c		CM /	FC A	PERCE	NIT			ESULTS	FIELD GOAL	c		FOR	/FGA		RCEN	IT.	DE	SULTS
Chris Bosw			FGM/	3-3	100		42			Daniel Carls			rulvi	1-1	PE	100.		RE	260
CHIIS BOSW	eli			3-3	100		43	u, 42	G, 57G	TOTAL	5011			1-1		100.			266
TOTAL				3-3	10	0.0				IUIAL				1-1		T00.	U		

Team Statistics	Steelers	Raiders
First Downs	17	19
3rd-Down Eff. (Made/Att/Pct)	6/15/40%	4/13/31%
4th-Down Eff. (Made/Att/Pct)	0/0/0%	1/2/50%
Total Net Yards	333	362
Total Plays	60	67
Yards Per Play	5.6	5.4
Rushes/Net Yards	31/105	19/69
Net Passing	228	293
Pass Attempts/Completions	28/16	44/28
Had Intercepted	0	3
Sacked/Yards Lost	1/7	4/31
Punts/Average	6/53.8	5/52.4
Penalties/Yards	6/45	7/60
Fumbles/Lost	0/0	1/0
Possession Time	30:03	29:57



# WEEK 2 Cleveland Browns 22, Pittsburgh Steelers 26 67,576 ③ Acrisure Stadium ⑤ Sep 18, 2023



Cleveland Browns ...... 3 22 11 8 3 26 Pittsburgh Steelers ...... 7 9

	SCORING DRIVES									
TEAM	QTR	TIME	SCORING PLAY	CLE	PIT					
Steelers	1	14:51	A.Highsmith 30 yd. interception return (C.Boswell kick)	0	7					
Browns	1	08:46	D.Hopkins 43 yd. Field Goal (11-50, 6:05)	3	7					
Browns	2	14:02	J.Ford 3 yd. pass from D.Watson (J.Ford run) (4-23, 1:06)	9	7					
Steelers	2	09:11	C.Boswell 52 yd. Field Goal (4-5, 1:20)	11	10					
Steelers	2	06:05	G.Pickens 71 yd. pass from K.Pickett (run failed) (4-82, 1:36)	11	16					
Browns	2	00:22	D.Hopkins 55 yd. Field Goal (7-38, 2:24)	14	16					
Steelers	3	11:47	C.Boswell 50 yd. Field Goal (9-44, 3:13)	14	19					
Browns	3	10:01	P.Strong 1 yd. run (D.Watson run) (4-75, 1:46)	22	19					
Steelers	4	06:58	T.Watt 16 yd. fumble return (C.Boswell kick)	22	26					

Steelers 4	00.00		.vva.tt 1	LO yu. i	ullible	5 1610	IIII (C.	Doswell	nich)								22	20
	CLEVE	LAND	BROV	VNS							PITTSB	URG	H STEI	LERS				
PASSING	ATT	СР	YDS	SK/YD	TD	LG	INT	RTG		PASSING	ATT	СР	YDS	SK/YD	TD	LG	INT	RTG
Deshaun Watson	40	22	235	6/25	1	29	1	70.3		Kenny Pickett	30	15	222	2/22	1	71t	1	71.8
TOTAL	40	22	235	6/25	1	29	1	70.3		TOTAL	30	15	222	2/22	1	71T	1	71.8
RUSHING	A	ATT	YD	S	AVG		LG	TD		RUSHING		ATT	YI	os	AVG		LG	TD
Jerome Ford		16	10	6	6.6		69	0		Najee Harris		10		13	4.3		21	0
Nick Chubb		10	6	4	6.4		20	0		Jaylen Warren		6		20	3.3		8	0
Deshaun Watson		6	2	2	3.7		12	0		Calvin Austin III		1		-2	-2.0		-2	0
Elijah Moore		1		5	5.0		5	0		Kenny Pickett		4		-6	-1.5		-1	0
Pierre Strong Jr.		2		1	0.5		1t	1		TOTAL		21		55	2.6		21	0
TOTAL		35	19	8	5.7		69	1										
RECEIVING	1	10	YDS	6	AVG		LG	TD		RECEIVING		NO	YD	S	AVG		LG	TD
Amari Cooper		7	90	)	12.9		23	0		George Pickens		4	12	7	31.8		71t	1
David Njoku		4	48	3	12.0		29	0		Jaylen Warren		4	6	6	16.5		30	0
Elijah Moore		3	36	3	12.0		16	0		Allen Robinson II		2	1	2	6.0		7	0
David Bell		3	27	7	9.0		14	0		Calvin Austin III		1	1	0	10.0		10	0
Jerome Ford		3	25	5	8.3		14	1		Miles Boykin		1		5	5.0		5	0
Donovan Peoples-Jones		1	7	7	7.0		7	0		Pat Freiermuth		1		2	2.0		2	0
Jordan Akins		1	2	2	2.0		2	0		Najee Harris		1		0	0.0		0	0
TOTAL	- :	22	235	5	10.7		29	1		Gunner Olszewski		1		0	0.0		0	0
										TOTAL		15	22	2	14.8		71T	1
TOP DEFENSE	TO	г	SOLO	AST	SC		YDS	INT		TOP DEFENSE	TO	TC	SOLO	AST	SC		YDS	INT
Grant Delpit	6	3	4	2	0	.0	0.0	1		Kwon Alexander		9	8	1	0	.0	0.0	0
Denzel Ward	5	5	5	0	0	.0	0.0	0		Cole Holcomb		8	3	5	0	.0	0.0	0
Jeremiah Owusu- Koramoah	4	1	4	0	0	.0	0.0	0		Alex Highsmith		7	5	2	1	.0	4.0	1
FIELD GOALS	FGM/F	GA P	ERCEN	Т			RE	SULTS		FIELD GOALS		FGM	/FGA	PE	RCEN'	Г	RE	SULTS
Dustin Hopkins		2-3	66.			43G.	43WI	. 55G		Chris Boswell			2-2		100.0		520	a, 50G
TOTAL		2-3	66.0			,		,		TOTAL			2-2		100.0			,

Team Statistics	Browns	Steelers
-----------------	--------	----------

First Downs	20	9
3rd-Down Eff. (Made/Att/Pct)	5/16/31%	4/14/29%
4th-Down Eff. (Made/Att/Pct)	0/2/0%	0/0/0%
Total Net Yards	408	255
Total Plays	81	53
Yards Per Play	5.0	4.8
Rushes/Net Yards	35/198	21/55
Net Passing	210	200
Pass Attempts/Completions	40/22	30/15
Had Intercepted	1	1
Sacked/Yards Lost	6/25	2/22
Punts/Average	5/47.6	7/45.7
Penalties/Yards	8/81	5/31
Fumbles/Lost	4/3	1/1
Possession Time	35:28	24:32



San Francisco 49ers 30, Pittsburgh Steelers 7 67,679 ⊕ Acrisure Stadium ⊕ Sep 10, 2023



SCORING DRIVES							
TEAM	QTR	TIME	SCORING PLAY	SF	PIT		
49ers	1	09:29	B.Aiyuk 8 yd. pass from B.Purdy (J.Moody kick) (7-54, 3:46)	6	0		
49ers	1	04:38	J.Moody 41 yd. Field Goal (6-25, 3:22)	10	0		
49ers	2	13:30	B.Aiyuk 19 yd. pass from B.Purdy (J.Moody kick) (9-68, 4:35)	17	0		
49ers	2	08:22	J.Moody 32 yd. Field Goal (7-37, 3:55)	20	0		
Steelers	2	00:10	P.Freiermuth 3 yd. pass from K.Pickett (C.Boswell kick) (12-95, 1:25)	20	7		
49ers	3	14:02	C.McCaffrey 65 yd. run (J.Moody kick) (2-75, 0:58)	27	7		
49ers	4	05:30	J.Moody 40 yd. Field Goal (9-29, 4:38)	30	7		

	SAN FR	ANC	ISCO 4	19ERS							PITTSB	URGI	ł STEE	LERS				
PASSING	ATT	CP	YDS	SK/YD	TD	LG	INT	RTG		PASSING	ATT	CP	YDS	SK/YD	TD	LG	INT	RTG
Brock Purdy	29	19	220	3/17	2	23	0	111.3		Kenny Pickett	46	31	232	5/34	1	31	2	68.4
TOTAL	29	19	220	3/17	2	23	0	111.3		TOTAL	46	31	232	5/34	1	31	2	68.4
RUSHING		ATT	YE	S	AVG		LG	TD		RUSHING		ATT	YE	S	AVG		LG	TD
Christian McCaffrey	nristian McCaffrey 22 15		52	6.9		65t	1		Najee Harris		6 31		1	5.2		24	0	
Brock Purdy	ock Purdy 3		2	20 6.7		17		0		Jaylen Warren		3		6	2.0		3	0
Elijah Mitchell		5	1	.0	2.0		4	0		Kenny Pickett		1		4	4.0		4	0
Deebo Samuel		2		8	4.0		5	0		TOTAL		10		41 4.1			24	0
Sam Darnold	Darnold 2 -2		-2	-1.0		-1	0	0										
TOTAL		34	18	88	5.5		65T	1										
RECEIVING	- 1	NO	YD		AVG		LG	TD		RECEIVING		NO	YD		AVG		LG	TD
Brandon Aiyuk	yuk 8 129		9	16.1		23	2 Calvin Austin III			6	3	7	6.2		13	0		
Deebo Samuel		5	5	5	11.0		22	0		Allen Robinson II		5	64 1		12.8		31	0
George Kittle		3	3 19 6.3 11		0		George Pickens		5 36		6	7.2		9	0			
Christian McCaffrey		3	17		5.7		7 0			Jaylen Warren		5		12 2.4			9	0
TOTAL		19 220		0	11.6 2		23	2		Diontae Johnson		3	4		16.0		26	0
										Connor Heyward		2	1		9.5		11	0
										Anthony McFarland Jr.		2	1		5.5		6	0
										Najee Harris		2		2	1.0		4	0
										Pat Freiermuth		1		3	3.0		3t	1
										TOTAL		31	23	2	7.5		31	1
TOP DEFENSE	то	Т	SOLO	AST	S	CK	YDS	INT		TOP DEFENSE	TO	T	SOLO	AST	SC	K	YDS	INT
Deommodore Lenoir	1	0	8	2	0	.0	0.0	0		Kwon Alexander		8	7	1	0.	0	0.0	0
Fred Warner		8	5	3	0	.0	0.0	0		Elandon Roberts		8	6	2	0.	0	0.0	0
Dre Greenlaw		6	3	3	0	.0	0.0	0		Alex Highsmith		7	4	3	0.	0	0.0	0

Team Statistics	49ers	Steelers
First Downs	22	15
3rd-Down Eff. (Made/Att/Pct)	6/13/46%	5/15/33%
4th-Down Eff. (Made/Att/Pct)	1/1/100%	1/3/33%
Total Net Yards	391	239
Total Plays	66	61
Yards Per Play	5.9	3.9
Rushes/Net Yards	34/188	10/41
Net Passing	203	198
Pass Attempts/Completions	29/19	46/31
Had Intercepted	0	2
Sacked/Yards Lost	3/17	5/34
Punts/Average	3/44.7	6/42.3
Penalties/Yards	11/85	6/60
Fumbles/Lost	3/1	0/0
Possession Time	37:23	22:37

FIELD GOALS

RESULTS

41G, 32G, 40G

FIELD GOALS

Jake Moody

TOTAL

FGM/FGA

3-3

PERCENT

100.0

100.0

FGM/FGA

No Field Goals

PERCENT

RESULTS

### THE LAST TIME THE STEELERS/OPPONENT

#### **Overtime Game Won**

By Steelers - Pittsburgh 23, Cincinnati 20, 09/11/22 By Opponent - Chicago 23, Pittsburgh 17, 09/24/17

Home - Pittsburgh 16, Detroit 16, 11/14/21 Away - Pittsburgh 21, at Cleveland 21, 09/09/18

By Steelers - Pittsburgh 27, St. Louis 0, 12/24/11 By Opponent - Jacksonville 9, Pittsburgh 0, 09/18/06

### **Kickoff Returned for a TD**

By Steelers – JuJu Smith Schuster (96 yards) vs. Cleveland, 12/31/17 By Opponent – Jacoby Jones (108 yards) vs. Baltimore, 11/02/14

#### **Punt Returned for a TD**

By Steelers - Diontae Johnson (85 yards) vs. Arizona, 12/08/19 By Opponent - Desmond King II vs. L.A. Chargers, 12/12/18

#### **Intercepted Pass Returned for a TD**

By Steelers – Alex Highsmith (30 yards) vs. Cleveland, 09/18/23 By Opponent – Mike Hilton (24 yards) at Cincinnati, 11/28/21

#### **Fumble Returned for a TD**

By Steelers - T.J. Watt (16 yards) vs. Cleveland, 09/18/23 By Opponent – Denzel Ward (0 yards) at Cleveland, 09/22/22

By Steelers – Miles Killebrew vs. New England, 12/07/23 By Opponent – Javorius Allen at Baltimore, 11/06/16

#### **Blocked Punt for a TD**

By Steelers – Ulysees Gilbert III (8 yards) at Buffalo, 09/12/21 By Opponent – Chris Moore (14 yards) at Baltimore, 11/06/16

### **Blocked Field Goal**

By Steelers - Cam Heyward at Buffalo, 10/09/22 By Opponent - Calais Campbell vs. Baltimore, 12/11/22

### **Blocked Field Goal for a TD**

By Steelers — Bob O'Neill (73 yards) vs. Chicago Cardinals, 10/13/57 By Opponent – Chris Moore (14 yards) at Baltimore, 11/06/16

By Steelers – Patrick Peterson vs. Green Bay, 11/12/23 By Opponent - Tyrone Crawford at Dallas, 11/08/20



Minkah Fitzpatrick Intercepted Pass for a TD 09/11/22 at Cincinnati

#### Safety Scored

By Steelers - vs. Baltimore (Miles Killebrew blocked punt out of endzone), 10/08/23

By Opponent — at Baltimore Rayens (Devlin Hodges called for intentional grounding in the endzone), 12/29/19

### Two 100-Yard Rushers in Same Game

By Steelers - at Carolina (Le'Veon Bell 147, LeGarrette Blount 118),

By Opponent - None

#### 200 Yards Rushing

By Steelers - Le'Veon Bell (236 yards) at Buffalo, 12/11/16 By Opponent – Dalvin Cook (205 yards) at Minnesota, 12/09/21

#### 300 Yards Passing

By Steelers - Kenny Pickett (327 vards) at Cincinnati, 10/09/22 By Opponent – Jimmy Garoppolo (324 yards) at Las Vegas, 09/24/23

#### 400 Yards Passing

By Steelers – Ben Roethlisberger (402 yards) at Denver, 11/25/18 By Opponent – Josh Allen (424 yards) at Buffalo, 10/09/22

#### 500 Yards Passing

By Steelers – Ben Roethlisberger (506 yards) vs. Baltimore, 12/10/17 By Opponent - None

#### 200 Yards Receiving

By Steelers - Markus Wheaton (201 yards) at Seattle, 11/29/15 By Opponent – A.J. Green (224 yards) at Cincinnati, 12/07/14

#### **Four TD Passes**

By Steelers – Ben Roethlisberger vs. Cincinnati, 11/15/20 By Opponent – Joe Burrow vs. Cincinnati, 11/20/22

# Five TD Passes

By Steelers – Ben Roethlisberger vs. Carolina, 11/8/18 By Opponent - Russell Wilson at Seattle, 11/29/15

By Steelers – Ben Roethlisberger vs. Baltimore, 11/2/14 By Opponent – Patrick Mahomes vs. Kansas City, 9/16/18

### Three TD Receptions

By Steelers - Chase Claypool vs. Philadelphia, 10/11/20 By Opponent – Samajie Perine vs. Cincinnati, 11/20/22

#### **Four TD Receptions**

By Steelers - Roy Jefferson vs. Atlanta, 11/3/68 By Opponent – Don Beebe at Buffalo, 9/8/91

#### Three TDs Rushing

By Steelers - Le'Veon Bell at Buffalo, 12/11/16 By Opponent - Arlen Harris vs. St. Louis, 10/26/03

### **Four Field Goals**

By Steelers - Matthew Wright at Atlanta, 12/04/22 By Opponent - Justin Tucker vs. Baltimore, 09/30/18

#### Five Field Goals

By Steelers – Chris Boswell at Cincinnati, 10/22/17 By Opponent - Matt Prater at Detroit, 10/29/17

# THE LAST TIME THE STEELERS/OPPONENT

### Six Field Goals

By Steelers - Chris Boswell at Cincinnati, 12/18/16 By Opponent - Todd Peterson vs. Seattle, 09/26/99

#### Three Interceptions

By Steelers - Darren Perry at Cleveland, 09/11/94 By Opponent – Dick Anderson (4) at Miami, 12/03/73

#### **Four Interceptions**

By Steelers - Jack Butler vs. Washington, 12/13/53 By Opponent – Dick Anderson at Miami, 12/03/73

#### **Three Sacks**

By Steelers - T.J. Watt vs. San Francisco, 09/10/23 By Opponent – Drake Jackson vs. San Francisco, 09/10/23

#### Four Sacks

By Steelers - T.J. Watt vs. Cleveland, 01/03/22 By Opponent - Alfred Williams vs. Cincinnati, 10/16/94

By Steelers - Joe Greene at Houston, 12/10/72

By Opponent - None

### **Gained 500 Yards of Total Offense**

By Steelers – 527 (75 rush, 452 pass) at Denver, 11/25/18 By Opponent – 552 (120 rush, 432 pass) at Buffalo, 10/09/22

#### **Limited Team to Under 100 Yards of Total Offense**

By Steelers - 98 (81 rush, 17 pass), 10/29/06 at Oakland By Opponent - 53 (36 rush, 17 pass), 9/10/89 vs. Cleveland

### Three Interceptions (TEAM)

By Steelers - at Las Vegas, 09/25/23 By Opponent - vs. Baltimore, 12/11/22

#### Four Interceptions (TEAM)

By Steelers - at Cincinnati, 09/11/22 By Opponent - vs. N.Y. Jets, 10/02/22

### **Five Interceptions (TEAM)**

By Steelers: 12/05/93 vs. New England By Opponent: 10/08/17 vs. Jacksonville

### Five Takeaways (TEAM)

By Steelers - (5) at Cincinnati (4 INT, 1 FUM), 09/11/22 By Opponent - (5) vs. Buffalo (4 INT, 1 FUM), 12/15/19

#### Six Takeaways (TEAM)

By Steelers - (7) at Tennessee (3 INT, 4 FUM), 09/19/10 By Opponent - (6) at Cleveland (4 INT, 2 FUM), 09/09/18

# **Two 100-Yard Receivers in Same Game**

By Steelers – at New Orleans (Brown 185, Smith-Schuster 115), 12/23/18

By Opponent – at Buffalo (Davis 171, Diggs 102), 10/09/22

#### **100 Yards Rushing**

By Steelers - vs. Arizona (31-130), 12/03/23 By Opponent - vs. Arizona (38-150), 12/03/23

# 200 Yards Rushing

By Steelers: vs. Green Bay (36-205), 11/12/23 By Opponent: vs. Baltimore (42-215), 12/11/22

#### 100-Yard Rusher and 100-Yard Receiver

By Steelers - Denver (Najee Harris 122, Claypool 130), 10/10/2021 By Opponent – vs. San Francisco (McCaffrey 152, Aiyuk 129), 09/10/23

#### 100-Yard Rusher and Two 100-Yard Receivers

By Steelers – at Cincinnati (Conner 111, Smith-Schuster 111, Brown 105) 10/07/18

By Opponent – at New England (Ridley 115, Gronkowski 143, Dobson 130), 11/03/13

#### 100-Yard Rusher, 300-Yard Passer and 100-Yard Receiver

By Steelers – at Cleveland (Conner 135, Roethlisberger 335, Smith-Schuster 119), 09/09/18

By Opponent – vs. Dallas (Elliott 114, Prescott 319, Bryant 116), 01/13/16

#### 100-Yard Rusher, 300-Yard Passer and Two 100-Yard Receivers

By Steelers – at Cincinnati (Conner 111, Smith-Schuster 111, Brown 105, Roethlisberger 369), 10/14/18

By Opponent – at New England (Ridley 115, Brady 432, Gronkowski 143, Dobson 130), 11/03/13

### 100-Yard Rusher and 300-Yard Passer

By Steelers – vs. Indianapolis (D. Williams 134, Roethlisberger 364), 12/06/15

By Opponent – at New England (Ridley 115, Brady 432), 11/03/13

#### 100-Yard Receiver and 300-Yard Passe

By Steelers – vs. Cincinnati (Najee Harris 116, Roethlisberger 318),

By Opponent – at Houston (Collins 172, Stroud 324), 10/01/23

### Two 100-Yard Receivers and 300-Yard Passer

By Steelers – at New Orleans (Brown 185, Smith-Schuster 115, Roethlisberger 462), 12/23/18

By Opponent – at Buffalo (Davis 171, Diggs 102, Allen 424), 10/09/22

# 100-Yard Rusher, 100-Yard Receiver,

# 200-Yard Receiver and 400-Yard Passer

By Steelers: vs. Atlanta (Zereoue 123, Burress 253, Ward 139, Maddox 473), 11/10/02

By Opponent - None

### 100-Yard Rusher, Two 100-Yard Receivers and 400-Yard Passer

By Steelers: vs. Atlanta (Zereoue 123, Burress 253, Ward 139, Maddox 473), 11/10/02

By Opponent: at New England (Ridley 115, Gronkowski 143, Dobson 130, Brady 432), 11/03/13

### Three 100-Yard Receivers and 300-Yard Passer

By Steelers: vs. Chicago Cardinals (Orr 205, McClairen 139, Tracy 106, Layne 409), 12/13/58

By Opponent - at St. Louis (D. Williams 114, Conrad 133, Smith 105, Hart 353), 11/10/68

### Three Rushing Touchdowns

By Steelers - at L.A. Rams (Pickett 1, Warren 1, Harris 1), 10/22/23 By Opponent – at Cincinnati (Mixon 2, Burrow 1), 11/28/21

#### **Four Rushing Touchdowns**

By Steelers – Detroit (Bettis 3, Roethlisberger 1), 01/01/06 By Opponent – at San Diego (McGee 2, Anderson 1, Spencer 1), 12/8/85

# THE LAST TIME THE STEELERS/OPPONENT.

### **Five Rushing Touchdowns**

By Steelers – at Kansas City (Bettis 2, Stewart 2, Pegram 1), 11/03/96 By Opponent – at Cleveland (Hanulak 3, Morrison 1, Reynolds 1), 12/12/54

# Three Touchdown Passes

By Steelers - at L.A. Chargers (Roethlisberger 3), 11/21/21 By Opponent – at L.A. Chargers (Herbert 3), 11/21/21

#### **Four Touchdown Passes**

By Steelers - vs. Cincinnati (Roethlisberger 4), 11/15/20 By Opponent - vs. Cincinnati (Burrow 4), 11/20/22

#### **Five Touchdown Passes**

By Steelers - vs. Carolina (Roethlisberger 5), 11/08/18 By Opponent – at Seattle (Wilson 5), 11/29/15

#### Six Touchdown Passes

By Steelers - vs. Baltimore (Roethlisberger 6), 11/02/14 By Opponent – vs. Kansas City (Mahomes 6), 09/16/18

By Steelers - vs. Cleveland (6-25), 09/18/23 By Opponent - vs. New Orleans (6-37), 11/13/22

By Steelers - at Cincinnati (7-39), 9/11/22 By Opponent - at Cleveland (8-60), 12/20/09

#### **Eight or more Sacks**

By Steelers - vs. Cleveland (9-46), 01/03/22 By Opponent – at Cleveland (8-60), 12/20/09

#### Two Opponent Fumble Recoveries

By Steelers – vs. Jaquars (Holcomb 1, Neal 1), 10/29/23 By Opponent – at New Orleans (Okafor 1, Davis 1), 12/23/18

### **Three Opponent Fumble Recoveries**

By Steelers – vs. Cleveland (Kazee 1, Ogunjobi 1, Watt 1), 09/18/23 By Opponent – at Cleveland (Schobert 2, Peppers 1), 9/9/18

#### **Shutout on Road**

By Steelers - at Cleveland (41-0), 12/24/05 By Opponent - at Baltimore (0-27), 11/26/06

#### **Shutout at Home**

By Steelers - vs. St. Louis (27-0), 12/24/11 By Opponent - vs. Baltimore (0-16), 9/3/00

### **Overtime Win away from Pittsburgh**

By Steelers - at Cincinnati (23-20), 9/11/22 By Opponent - at Dallas (27-24), 12/16/12

### Overtime Win in Pittsburgh

By Steelers - vs. Seattle (23-20), 10/17/21 By Opponent – vs. Baltimore (23-20), 10/1/15

By Steelers - vs. Atlanta (41-17), 10/17/18 By Opponent – at Cincinnati (41-10), 11/28/21

By Steelers - vs. Carolina (52-21), 11/8/18 By Opponent – at New England (55-31), 11/3/13

### Two-Point Conversion

By Steelers – vs. Cleveland (Pickett - Johnson pass), 1/8/23 By Opponent - vs. Jaguars (Etienne run), 10/29/23

#### Missed Point-After-Touchdown Attempt

By Steelers — vs. Chicago (Chris Boswell missed kick), 11/8/21 By Opponent – at L.A. Rams (Brett Maher missed kick), 10/22/23